

Susan lannuzzi


Contents

Unit 1 Vocabulary and language practice Phonics Phonics practice	1 2 3	Unit 7 Vocabulary Vocabulary practice Phonics Phonics practice	24 25 26 27
Unit 2 Vocabulary Vocabulary practice Phonics Phonics practice	4 5 6 7	Unit 8 Vocabulary Vocabulary practice Phonics Phonics practice	28 29 30 31
Unit 3 Vocabulary Vocabulary practice Phonics Phonics practice	8 9 10 11	Unit 9 Vocabulary Vocabulary practice Phonics Phonics practice	32 33 34 35
Unit 4 Vocabulary Vocabulary practice Phonics Phonics practice	12 13 14 15	Unit 10 Vocabulary Vocabulary practice Phonics Phonics practice	36 37 38 39
Unit 5		Mid-year Review	40
Vocabulary Vocabulary practice Phonics Phonics practice	16 17 18 19	Final Review Numbers 10–20	42 44
Unit 6 Vocabulary Vocabulary practice Phonics Phonics practice	20 21 22 23	Cut-outs Animal mask Plate Fruit bowl Fruit	45 46 47 48




1 Say and match. Colour.


Hello. I'm Tess. Hello. I'm Baz. Hello. I'm Adam. Hello. I'm Pat. Hello. I'm Jig.




ant



alligator

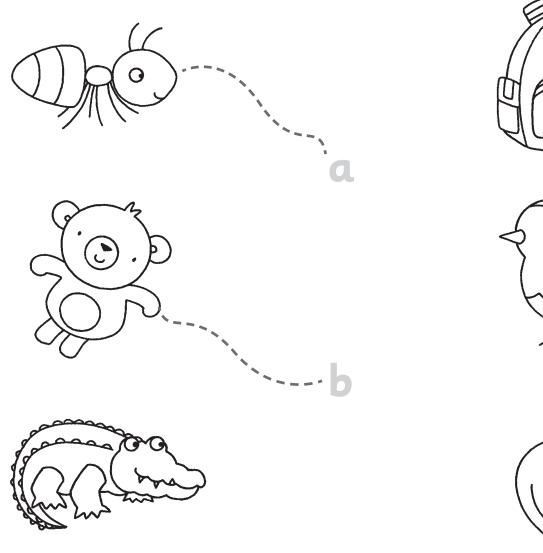


bag





bear

1 Match and say.



2 Trace.

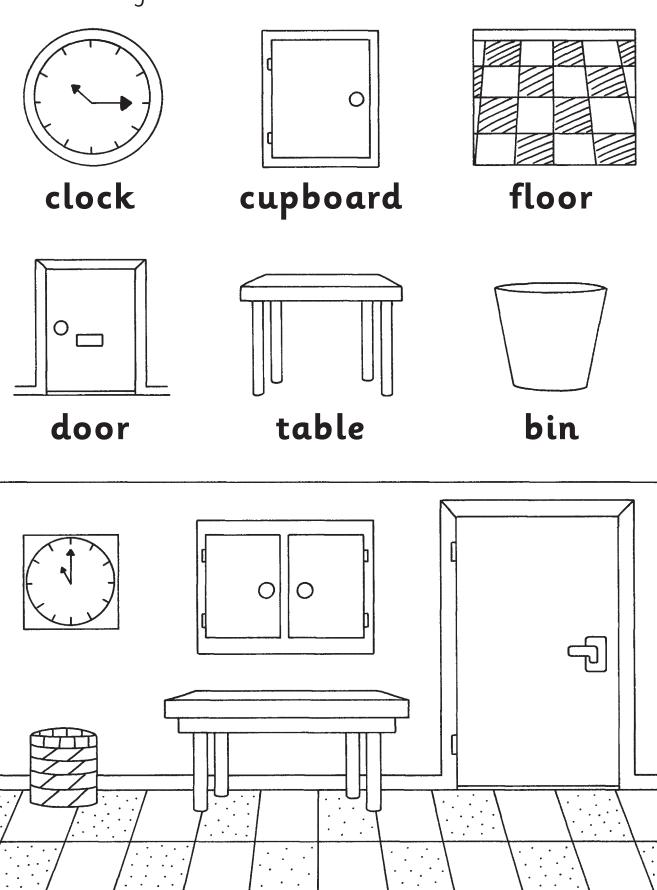






bag

1 Match and say. Colour.





1 Look and circle. Ask and answer.


What's this?

It's a

window.








COW

cup

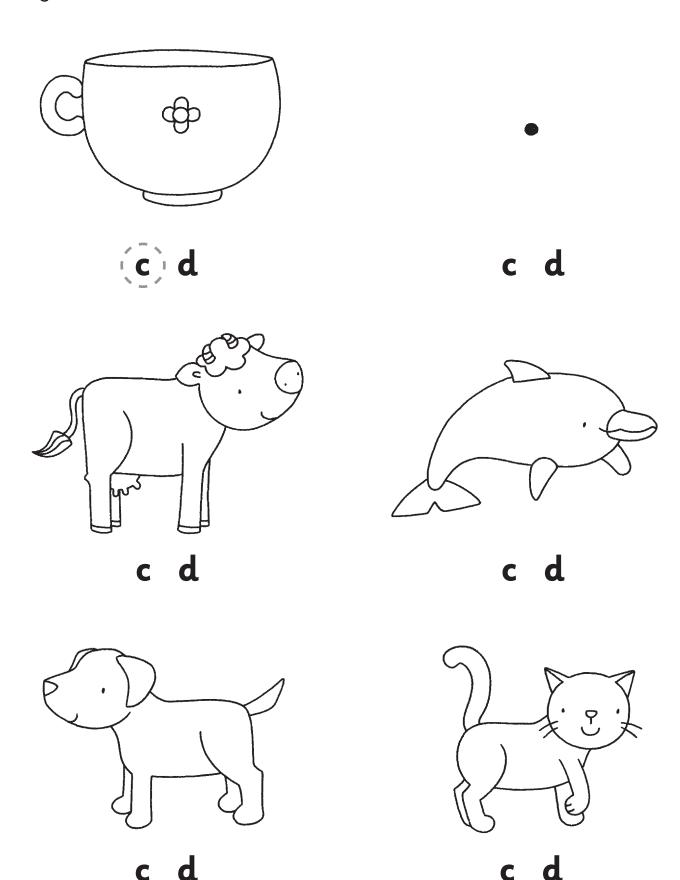
•



dot


dolphin


1 Say and circle. Colour.



3

1 Say and find. Circle.





1 Look and say. Circle.



This is my puzzle.







This is my train.







This is my bicycle.







This is my doll.



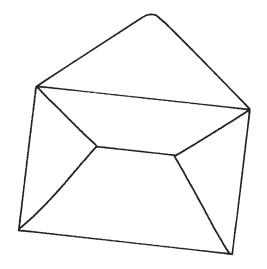




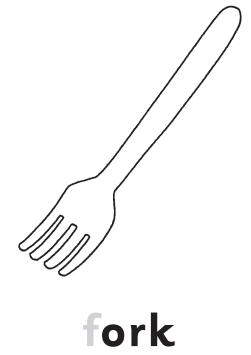
This is my ball.








envelope




3

elbow

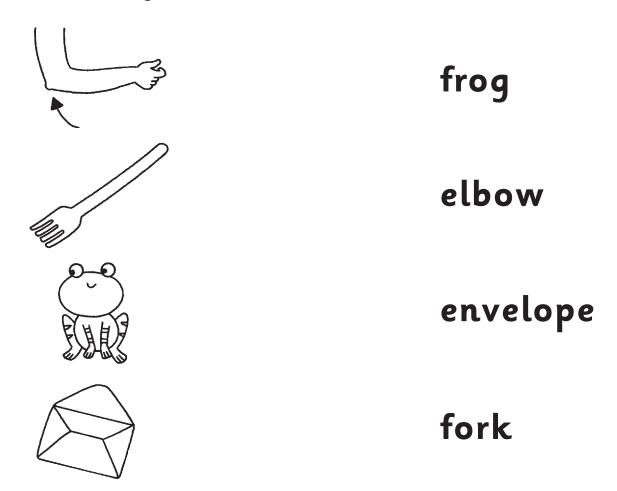


frog

1 Trace and say. Circle.




2 Match and say.






Say and circle.

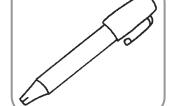


notebook











pen











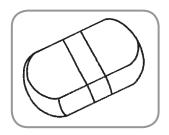









crayon










rubber



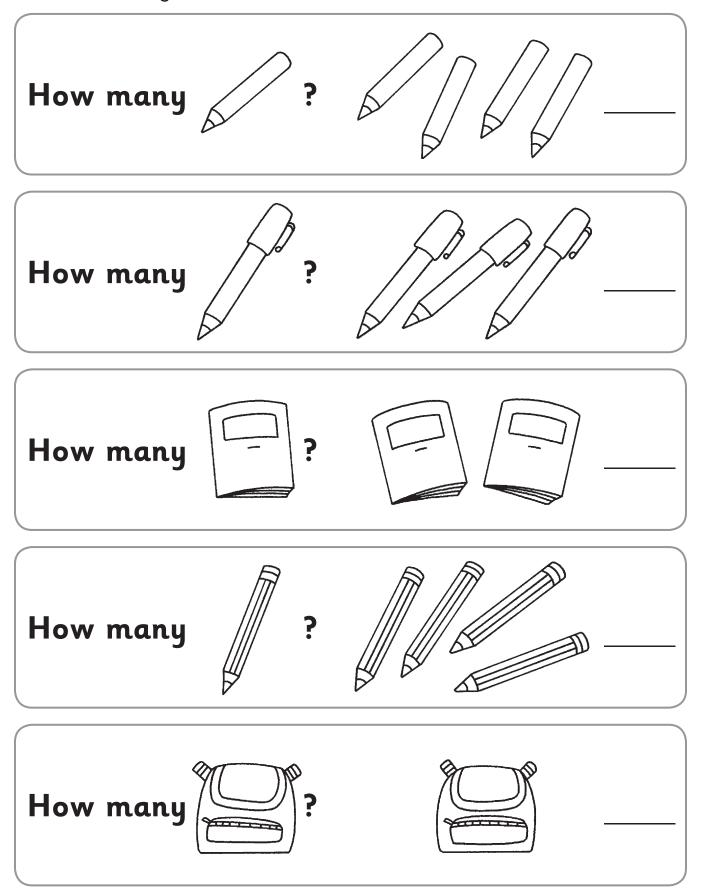
bag









1 Count and say.

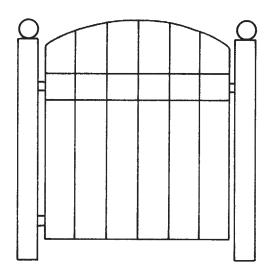




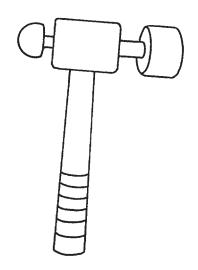
glove



hippo




gate



hammer

1 Trace and say. Circle.



5

1 Say and count.




stars ____

diamonds _____

___ squares

___ rectangles

___ triangles



1 Say and colour.

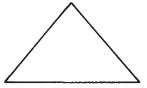
It's a star. It's blue.



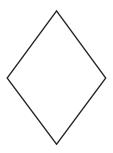
It's a heart. It's yellow.




It's a triangle. It's red.

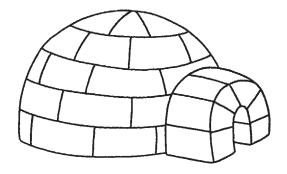


It's a diamond. It's green.




It's a square. It's orange.







igloo




ink




jam



jacket




kangaroo




key

1 Say and match. Trace.




2 Say and trace.

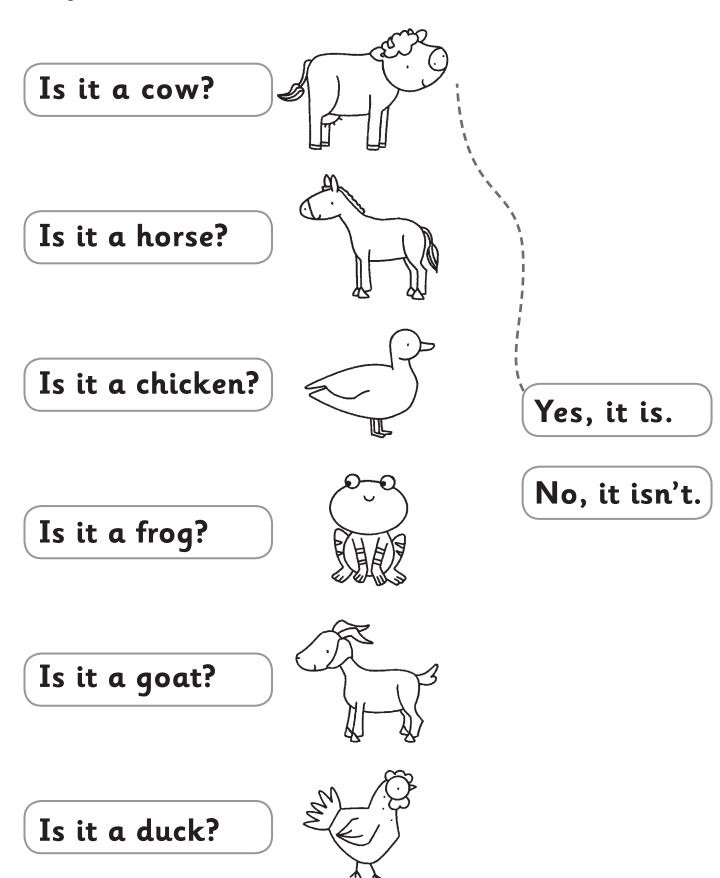





1 Match and say.



1 Say and match.






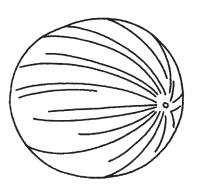
lamp



lollipop




milk



melon




nail




neck

1 Say and circle.



2 Say and trace.




1 Find and say. Colour.



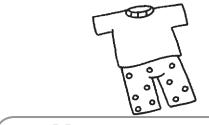
blue dress



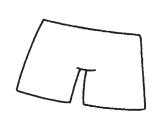
red hat




green shirt



yellow pyjamas




orange shorts



1 Look and circle. Colour.





blue

is it? What colour are they?



orange

What colour are they?



yellow

What colour are they?




green

is it? What colour are they?




red


is it? What colour are they?



orange



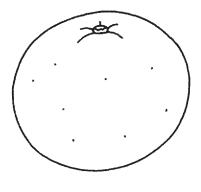
onion




pear



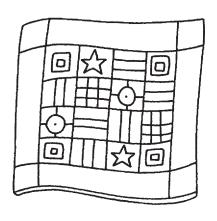
quill



orange




pot



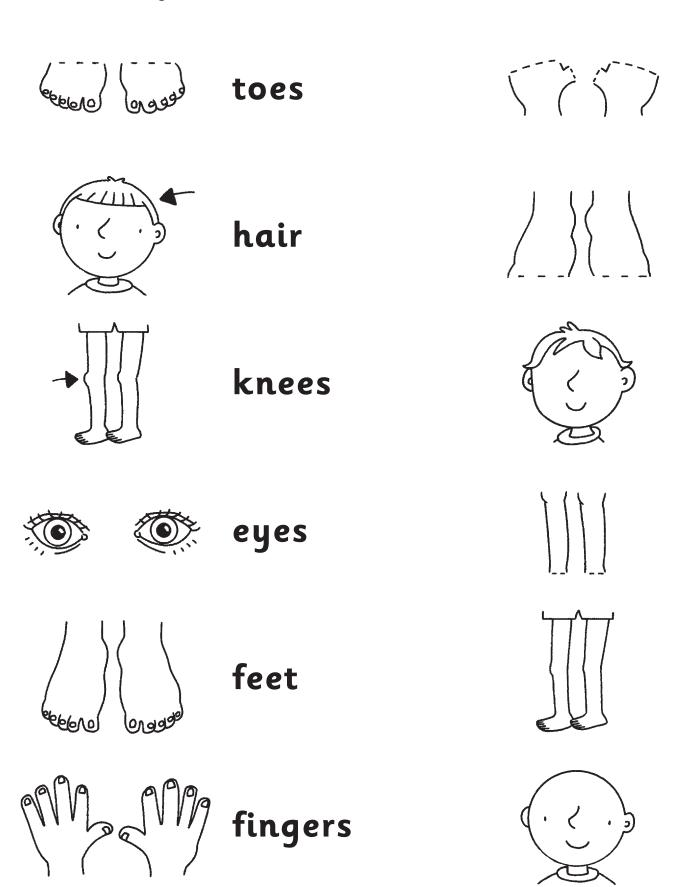
quilt

1 Trace and say. Circle.






1 Match and say.



1 Look and circle. Say.



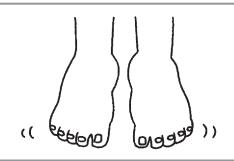
I've got 2 toes.




I've got 10 hands. fingers.




I've got 2 arms.




I've got 10 eyes.



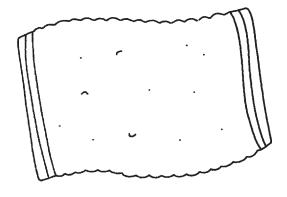
I've got 2 heads. arms.




ring



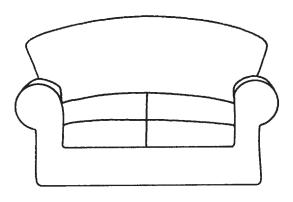
soap




towel



rocket




sofa




turtle

1 Say and match. Trace.



2 Say and trace.





1 Look and say. Find.



uncle



dad



grandpa




aunt




mum



cousin



1 Look and say. Circle.



He is my grandpa.







She is my uncle.







He is my aunt.







They are my cousins.



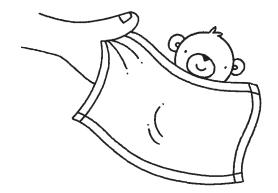




They are my mum and dad.








under



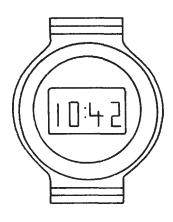
umbrella



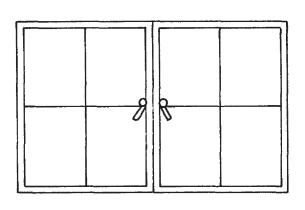
vest



violin

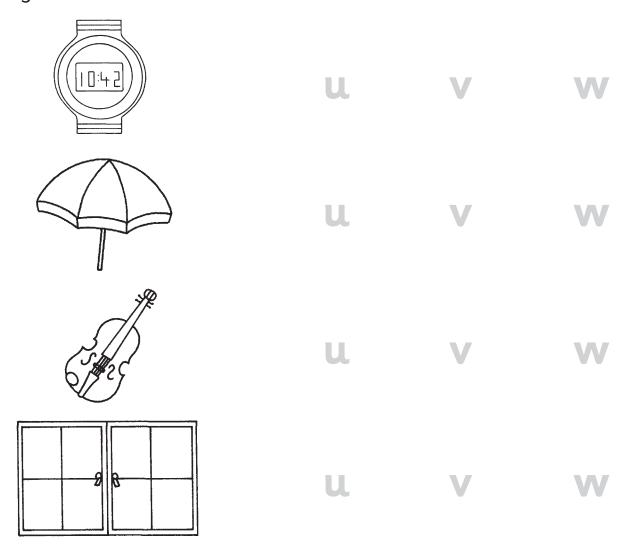


watch




window


1 Say and circle.



2 Say and trace.



1 Match and say.



1 Look and circle. Say.



I like cake.



I don't like cake.



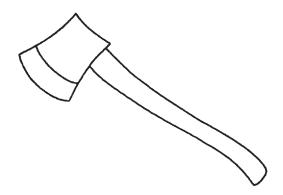
I like ice cream.



I don't like pizza.




ice cream. I like juice. 1 Say and trace. Colour.




axe




x-ray



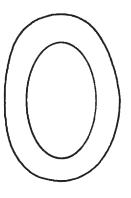
yak



yarn




zebra



zero

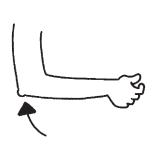
1 Trace and say. Circle.







Mid-year Review

1 Say and match. Trace.





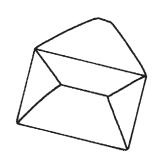















2 Look and circle.

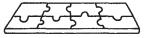
puzzle

heart

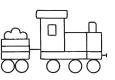
bicycle

floor


train













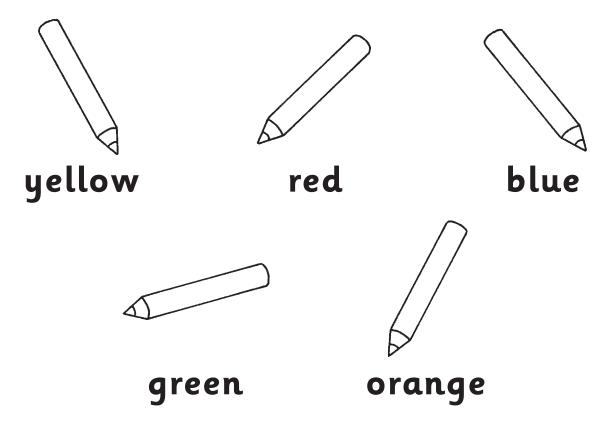




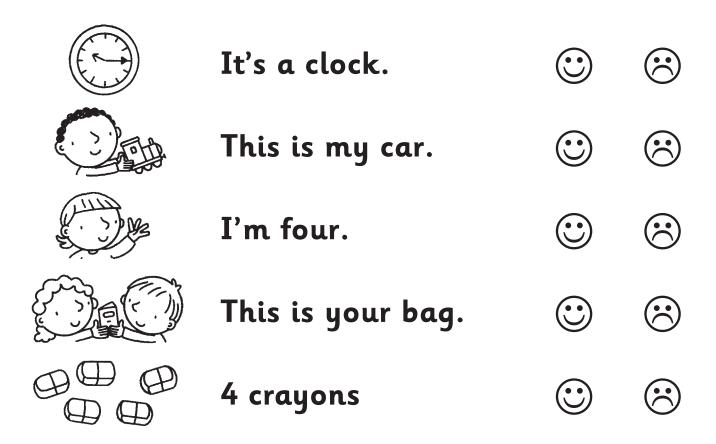




3 Colour.




4 Look and circle. Say.



Final Review


1 Write the letter.

lnortvwy



2 Trace and match.

hat cow dress star



3 Look and say. Circle.



I've got 2 eyes.







I've got ten arms.







She is my grandpa.







I like pizza.







I don't like juice.





4 Look and circle.

He's my uncle.



I don't like cake.



I've got 2 knees.



Numbers 10-20

1 Trace the missing numbers.

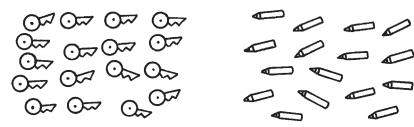
10 11 12 13


14 15 16


17 18 19 20

2 Count. Write the number.

0	0	0	0
	9	0	8
		0	



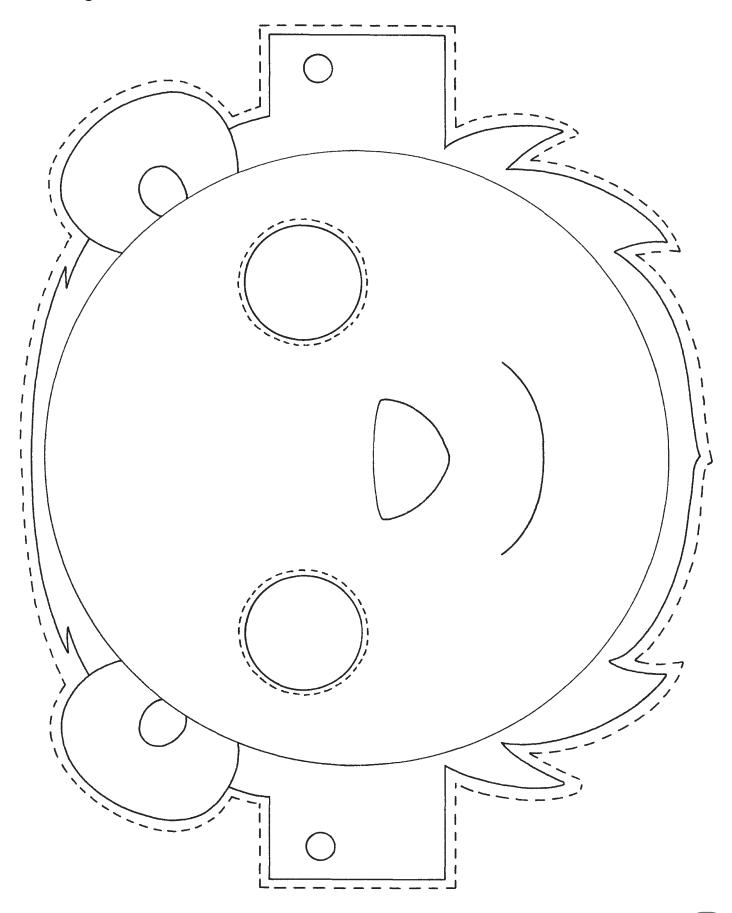





000	888
_	600
606	6 6



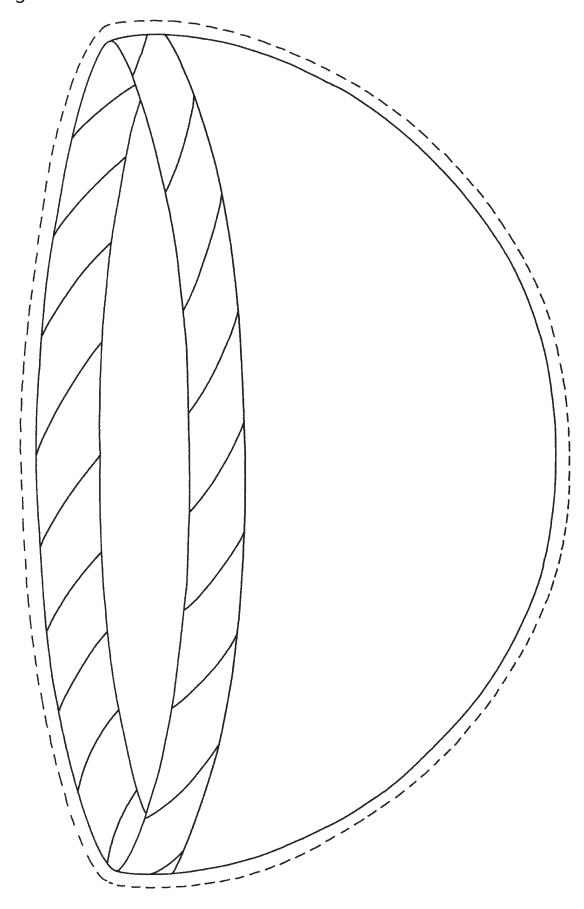
Make your lion mask.




Draw food on your plate.



Colour your fruit bowl.



Put your fruit in your fruit bowl.





Great Clarendon Street, Oxford, ox2 6DP, United Kingdom

Oxford University Press is a department of the University of Oxford. It furthers the University's objective of excellence in research, scholarship, and education by publishing worldwide. Oxford is a registered trade mark of Oxford University Press in the UK and in certain other countries

© Oxford University Press 2013

The moral rights of the author have been asserted First published in 2013 2017 2016 2015 2014 2013 10 9 8 7 6 5 4 3 2 1

All rights reserved. No part of this publication may be reproduced, stored in a retrieval system, or transmitted, in any form or by any means, without the prior permission in writing of Oxford University Press, or as expressly permitted by law, by licence or under terms agreed with the appropriate reprographics rights organization. Enquiries concerning reproduction outside the scope of the above should be sent to the ELT Rights Department, Oxford University Press, at the address above

You must not circulate this work in any other form and you must impose this same condition on any acquirer

Links to third party websites are provided by Oxford in good faith and for information only. Oxford disclaims any responsibility for the materials contained in any third party website referenced in this work

Photocopying

The Publisher grants permission for the photocopying of those pages marked 'photocopiable' according to the following conditions. Individual purchasers may make copies for their own use or for use by classes that they teach. School purchasers may make copies for use by staff and students, but this permission does not extend to additional schools or branches

Under no circumstances may any part of this book be photocopied for resale

ISBN: 978 o 19 443233 7

ACKNOWLEDGEMENTS

Main illustrations: Cathy Hughes

Other illustrations: Paul Gibbs p.1

The publishers advise that project work involving cutting and sticking should be carried out under the supervision of an adult.

OXFORD UNIVERSITY PRESS



YUNUNU OIID com/olt/firstfriond