Linear Programming and Network Flows

Fourth Edition

MOKHTAR S. BAZARAA John J. Jarvis Hanif D. Sherali

WILEY

This page intentionally left blank

Linear Programming and Network Flows This page intentionally left blank

Linear Programming and Network Flows

Fourth Edition

Mokhtar S. Bazaraa

Agility Logistics Atlanta, Georgia

John J. Jarvis

Georgia Institute of Technology School of Industrial and Systems Engineering Atlanta, Georgia

Hanif D. Sherali

Virginia Polytechnic Institute and State University Grado Department of Industrial and Systems Engineering Blacksburg, Virginia



A John Wiley & Sons, Inc., Publication

Copyright © 2010 by John Wiley & Sons, Inc. All rights reserved.

Published by John Wiley & Sons, Inc., Hoboken, New Jersey. Published simultaneously in Canada.

No part of this publication may be reproduced, stored in a retrieval system, or transmitted in any form or by any means, electronic, mechanical, photocopying, recording, scanning, or otherwise, except as permitted under Section 107 or 108 of the 1976 United States Copyright Act, without either the prior written permission of the Publisher, or authorization through payment of the appropriate per-copy fee to the Copyright Clearance Center, Inc., 222 Rosewood Drive, Danvers, MA 01923, (978) 750-8400, fax (978) 750-4470, or on the web at www.copyright.com. Requests to the Publisher for permission should be addressed to the Permissions Department, John Wiley & Sons, Inc., 111 River Street, Hoboken, NJ 07030, (201) 748-6011, fax (201) 748-6008, or online at http://www.wiley.com/go/permission.

Limit of Liability/Disclaimer of Warranty: While the publisher and author have used their best efforts in preparing this book, they make no representations or warranties with respect to the accuracy or completeness of the contents of this book and specifically disclaim any implied warranties of merchantability or fitness for a particular purpose. No warranty may be created or extended by sales representatives or written sales materials. The advice and strategies contained herein may not be suitable for your situation. You should consult with a professional where appropriate. Neither the publisher nor author shall be liable for any loss of profit or any other commercial damages, including but not limited to special, incidental, consequential, or other damages.

For general information on our other products and services or for technical support, please contact our Customer Care Department within the United States at (800) 762-2974, outside the United States at (317) 572-3993 or fax (317) 572-4002.

Wiley also publishes its books in a variety of electronic formats. Some content that appears in print may not be available in electronic format. For information about Wiley products, visit our web site at www.wiley.com.

Library of Congress Cataloging-in-Publication Data:

Bazaraa, M. S. Linear programming and network flows / Mokhtar S. Bazaraa, John J. Jarvis, Hanif D.
Sherali. — 4th ed. p. cm. Includes bibliographical references and index. ISBN 978-0-470-46272-0 (cloth)
I. Linear programming. 2. Network analysis (Planning) I. Jarvis, John J. II. Sherali, Hanif D., 1952– III. Title. T57.74.B39 2010
519.7'2—dc22

Printed in the United States of America.

10 9 8 7 6 5 4 3

Dedicated to Our Parents

This page intentionally left blank

CONTENTS

ONE: INTRODUCTION 1 1.1 The Linear Programming Modeling and Examples 7 1.3 Geometric Solution 18 1.4 The Requirement Space 22 1.5 Notation 27 Exercises 29 Notes and References. 42 TWO: LINEAR ALGEBRA, CONVEX ANALYSIS, AND POLYHEDRAL SETS 45 2.1 Vectors 45 5 2.3 Simultaneous Linear Equations 61 2.4 Convex Sets and Convex Functions. 64 2.5 Polyhedral Sets and Polyhedral Cones 70 2.6 Extreme Points, Faces, Directions, and Extreme 71 2.7 Representation of Polyhedral Sets: Geometric Insights 71 2.7 Representation of Polyhedral Sets: Geometric Insights 71 2.7 Representation of the Simplex Method 103 3.1 Extreme Points and Optimality 91 3.2 Basic Feasible Solutions 94 3.3 Key to the Simplex Method 104 3.4 Geometric Motivation of the Simplex Method 108 <td< th=""><th>Preface</th><th>••••••</th><th></th><th>xi</th></td<>	Preface	••••••		xi					
1.2 Linear Programming Modeling and Examples 7 1.3 Geometric Solution 18 1.4 The Requirement Space 29 Notes and References 29 Notes and References 42 TWO: LINEAR ALGEBRA, CONVEX ANALYSIS, AND POLYHEDRAL SETS 45 2.1 Vectors 2.3 Simultaneous Linear Equations 2.4 Convex Sets and Convex Functions. 2.5 Polyhedral Sets and Polyhedral Cones 2.6 Extreme Points, Faces, Directions, and Extreme Directions of Polyhedral Sets: Geometric Insights 71 2.7 Representation of Polyhedral Sets 82 Notes and References 90 THREE: THE SIMPLEX METHOD 91 3.1 Extreme Points and Optimality 91 3.2 Basic Feasible Solutions 94 3.3 Key to the Simplex Method 104 3.5 Algebra of the Simplex Method 104 3.6 Termination: Optimality and Unboundedness 114 3.7 The Simplex Method in Tableau Format 125	ONE:	INTRODUCTION							
1.2 Linear Programming Modeling and Examples 7 1.3 Geometric Solution 18 1.4 The Requirement Space 29 Notes and References 29 Notes and References 42 TWO: LINEAR ALGEBRA, CONVEX ANALYSIS, AND POLYHEDRAL SETS 45 2.1 Vectors 2.3 Simultaneous Linear Equations 2.4 Convex Sets and Convex Functions. 2.5 Polyhedral Sets and Polyhedral Cones 2.6 Extreme Points, Faces, Directions, and Extreme Directions of Polyhedral Sets: Geometric Insights 71 2.7 Representation of Polyhedral Sets 82 Notes and References 90 THREE: THE SIMPLEX METHOD 91 3.1 Extreme Points and Optimality 91 3.2 Basic Feasible Solutions 94 3.3 Key to the Simplex Method 104 3.5 Algebra of the Simplex Method 104 3.6 Termination: Optimality and Unboundedness 114 3.7 The Simplex Method in Tableau Format 125		1.1	The Linear Programming Problem	1					
1.3 Geometric Solution 18 1.4 The Requirement Space 22 1.5 Notation 27 Exercises 29 Notes and References 42 TWO: LINEAR ALGEBRA, CONVEX ANALYSIS, AND POLYHEDRAL SETS 45 2.1 Vectors 45 2.2 Matrices 51 2.3 Simultaneous Linear Equations 61 2.4 Convex Stest and Convex Functions. 64 2.5 Polyhedral Sets and Polyhedral Cones. 70 2.6 Extreme Points, Faces, Directions, and Extreme 71 2.7 Representation of Polyhedral Sets: Geometric Insights 71 2.7 Representation of Polyhedral Sets: Geometric Insights 71 2.7 Representation of the Simplex Method 90 3.1 Extreme Points and Optimality 91 3.2 Basic Feasible Solutions 94 3.3 Key to the Simplex Method 103 3.4 Geometric Motivation of the Simplex Method 103 3.4 Geometric Motivation of the Simplex Method 104		1.2	Linear Programming Modeling and Examples	7					
1.4 The Requirement Space 22 1.5 Notation 27 Exercises 29 Notes and References 42 TWO: LINEAR ALGEBRA, CONVEX ANALYSIS, AND POLYHEDRAL SETS 45 2.1 Vectors 45 2.2 Matrices 51 2.3 Simultaneous Linear Equations 64 2.5 Polyhedral Sets and Convex Functions, and Extreme 70 2.6 Extreme Points, Faces, Directions, and Extreme 71 2.7 Representation of Polyhedral Sets 75 Exercises 82 82 Notes and References 90 THREE: THE SIMPLEX METHOD 91 3.1 Extreme Points and Optimality 91 3.2 Basic Feasible Solutions 94 3.3 Key to the Simplex Method 108 3.6 Termination: Optimality and Unboundedness 114 3.7 The Simplex Method 108 3.6 Termination: Optimality and Unboundedness 114 3.7 The Simplex Method 125									
1.5 Notation 27 Exercises 29 Notes and References 42 TWO: LINEAR ALGEBRA, CONVEX ANALVSIS, AND POLYHEDRAL SETS 45 2.1 Vectors 2.3 Simultaneous Linear Equations 2.4 Convex Sets and Convex Functions 2.4 Convex Sets and Polyhedral Cones 2.5 Polyhedral Sets and Polyhedral Sets 2.6 Extreme Points, Faces, Directions, and Extreme Directions of Polyhedral Sets 66 2.7 Representation of Polyhedral Sets 75 Exercises Notes and References 90 3.1 Extreme Points and Optimality 91 3.2 Basic Feasible Solutions 94 3.3 Key to the Simplex Method 103 3.4 Geometric Motivation of the Simplex Method 104 3.5 Algebra of the Simplex Method 20 3.8 The Simplex Method in Tableau Format 25 3.9 Block Pivoting 134 42 The Two-Phase Method 151 4.1 The linitial Ba		1.4							
Exercises 29 Notes and References 42 TWO: LINEAR ALGEBRA, CONVEX ANALVSIS, AND POLYHEDRAL SETS 45 2.1 Vectors 2.2 Matrices 2.3 Simultaneous Linear Equations 61 2.4 2.5 Polyhedral Sets and Polyhedral Cones 2.6 Extreme Points, Faces, Directions, and Extreme Directions of Polyhedral Sets. Geometric Insights 71 2.7 Representation of Polyhedral Sets POL Polyhedral Sets and Optimality 91 3.1 Extreme Points, Faces, Directions, and Extreme Directions of Polyhedral Sets 75 Exercises 82 Notes and References 90 THREE: THE SIMPLEX METHOD 91 3.1 Extreme Points and Optimality 91 3.2 Basic Feasible Solutions 94 3.3 Key to the Simplex Method 103 3.4 Geometric Motivation of the Simplex Method 104 3.5 Algebra of the Simplex Method 104 3.6 Termination: Optimality and Unbounded									
Notes and References. 42 TWO: LINEAR ALGEBRA, CONVEX ANALYSIS, AND POLYHEDRAL SETS 45 2.1 Vectors. 45 2.2 Matrices 51 2.3 Simultaneous Linear Equations 61 2.4 Convex Sets and Convex Functions. 64 2.5 Polyhedral Sets and Polyhedral Cones. 70 2.6 Extreme Points, Faces, Directions, and Extreme Directions of Polyhedral Sets: Geometric Insights 71 2.7 Representation of Polyhedral Sets. 66 82 Notes and References. 90 91 3.1 Extreme Points and Optimality 91 3.1 Extreme Points and Optimality 91 3.2 Basic Feasible Solutions 94 3.3 Key to the Simplex Method 103 3.4 Geometric Motivation of the Simplex Method 103 3.4 Geometric Motivation of the Simplex Method 104 3.5 Algebra of the Simplex Method 104 3.5 The Simplex Method 104 3.6 Termination: Optimality and Unboundedness 114 3.7 The Simplex Method 125 <t< td=""><td></td><td>110</td><td></td><td></td></t<>		110							
POLYHEDRAL SETS 45 2.1 Vectors 45 2.2 Matrices 51 2.3 Simultaneous Linear Equations 61 2.4 Convex Sets and Convex Functions 64 2.5 Polyhedral Sets and Polyhedral Cones 70 2.6 Extreme Points, Faces, Directions, and Extreme 71 2.7 Representation of Polyhedral Sets 75 Exercises 82 82 Notes and References 90 THREE: THE SIMPLEX METHOD 91 3.1 Extreme Points and Optimality 91 3.2 Basic Feasible Solutions 94 3.3 Key to the Simplex Method 103 3.4 Geometric Motivation of the Simplex Method 104 3.5 Algebra of the Simplex Method 120 3.8 The Simplex Method in Tableau Format 125 3.9 Block Pivoting 134 Exercises 135 Notes and References 145 4.1 The Initial Basic Feasible Solution 151 4.1 14 3.7 The Simplex Meth									
2.1 Vectors	TWO:	LINEAR	ALGEBRA, CONVEX ANALYSIS, AND						
2.2 Matrices 51 2.3 Simultaneous Linear Equations 61 2.4 Convex Sets and Convex Functions 64 2.5 Polyhedral Sets and Polyhedral Cones 70 2.6 Extreme Points, Faces, Directions, and Extreme 70 2.6 Extreme Points, Faces, Directions, and Extreme 71 2.7 Representation of Polyhedral Sets 75 Exercises 80 90 THREE: THE SIMPLEX METHOD 91 3.1 Extreme Points and Optimality 91 3.2 Basic Feasible Solutions 94 3.3 Key to the Simplex Method 103 3.4 Geometric Motivation of the Simplex Method 104 3.5 Algebra of the Simplex Method 108 3.6 Termination: Optimality and Unboundedness 114 3.7 The Simplex Method in Tableau Format 125 3.9 Block Pivoting 135 Notes and References 144 144 3.7 The Simplex Method 151 4.2 The Vivoting 135 9		POLYH	EDRAL SETS	45					
2.3 Simultaneous Linear Equations 61 2.4 Convex Sets and Convex Functions 64 2.5 Polyhedral Sets and Polyhedral Cones 70 2.6 Extreme Points, Faces, Directions, and Extreme Directions of Polyhedral Sets: Geometric Insights 71 2.7 Representation of Polyhedral Sets 75 Exercises 82 Notes and References 90 THREE: THE SIMPLEX METHOD 91 3.1 Extreme Points and Optimality 91 3.2 Basic Feasible Solutions 94 3.3 Key to the Simplex Method 103 3.4 Geometric Motivation of the Simplex Method 104 3.5 Algebra of the Simplex Method 108 3.6 Termination: Optimality and Unboundedness 114 3.7 The Simplex Method in Tableau Format 120 3.8 The Simplex Method 120 3.9 Block Pivoting 134 Exercises 135 134 FOUR: STARTING SOLUTION AND CONVERGENCE 151 4.1 The Initial Basic Feasible Solution 151		2.1	Vectors	45					
2.4 Convex Sets and Convex Functions. 64 2.5 Polyhedral Sets and Polyhedral Cones. 70 2.6 Extreme Points, Faces, Directions, and Extreme Directions of Polyhedral Sets. 71 2.7 Representation of Polyhedral Sets. 75 Exercises. 82 Notes and References. 90 THREE: THE SIMPLEX METHOD 91 3.1 Extreme Points and Optimality 91 3.2 Basic Feasible Solutions 94 3.3 Key to the Simplex Method 103 3.4 Geometric Motivation of the Simplex Method 103 3.4 Geometric Motivation of the Simplex Method 108 3.6 Termination: Optimality and Unboundedness 114 3.7 The Simplex Method in Tableau Format 120 3.8 The Simplex Method 120 3.9 Block Pivoting 134 Exercises 135 134 Exercises 135 148 FOUR: STARTING SOLUTION AND CONVERGENCE 151 4.1 The Initial Basic Feasible Solution 151 4.2		2.2	Matrices	51					
2.4 Convex Sets and Convex Functions. 64 2.5 Polyhedral Sets and Polyhedral Cones. 70 2.6 Extreme Points, Faces, Directions, and Extreme Directions of Polyhedral Sets. 71 2.7 Representation of Polyhedral Sets. 75 Exercises. 82 Notes and References. 90 THREE: THE SIMPLEX METHOD 91 3.1 Extreme Points and Optimality 91 3.2 Basic Feasible Solutions 94 3.3 Key to the Simplex Method 103 3.4 Geometric Motivation of the Simplex Method 103 3.4 Geometric Motivation of the Simplex Method 108 3.6 Termination: Optimality and Unboundedness 114 3.7 The Simplex Method in Tableau Format 120 3.8 The Simplex Method 120 3.9 Block Pivoting 134 Exercises 135 134 Exercises 135 148 FOUR: STARTING SOLUTION AND CONVERGENCE 151 4.1 The Initial Basic Feasible Solution 151 4.2		2.3	Simultaneous Linear Equations	61					
2.6 Extreme Points, Faces, Directions, and Extreme Directions of Polyhedral Sets: Geometric Insights 71 2.7 Representation of Polyhedral Sets 75 Exercises 82 Notes and References 90 THREE: THE SIMPLEX METHOD 91 3.1 Extreme Points and Optimality 91 3.2 Basic Feasible Solutions 94 3.3 Key to the Simplex Method 103 3.4 Geometric Motivation of the Simplex Method 104 3.5 Algebra of the Simplex Method 108 3.6 Termination: Optimality and Unboundedness 114 3.7 The Simplex Method 120 3.8 The Simplex Method in Tableau Format 125 3.9 Block Pivoting 134 Exercises 135 134 FOUR: STARTING SOLUTION AND CONVERGENCE 151 4.1 The Initial Basic Feasible Solution 151 4.2 The Two-Phase Method 165 4.4 How Big Should Big-M Be? 172 4.5 The Big-M Method 165		2.4	Convex Sets and Convex Functions	64					
2.6 Extreme Points, Faces, Directions, and Extreme Directions of Polyhedral Sets: Geometric Insights 71 2.7 Representation of Polyhedral Sets 75 Exercises 82 Notes and References 90 THREE: THE SIMPLEX METHOD 91 3.1 Extreme Points and Optimality 91 3.2 Basic Feasible Solutions 94 3.3 Key to the Simplex Method 103 3.4 Geometric Motivation of the Simplex Method 104 3.5 Algebra of the Simplex Method 108 3.6 Termination: Optimality and Unboundedness 114 3.7 The Simplex Method 120 3.8 The Simplex Method in Tableau Format 125 3.9 Block Pivoting 134 Exercises 135 134 FOUR: STARTING SOLUTION AND CONVERGENCE 151 4.1 The Initial Basic Feasible Solution 151 4.2 The Two-Phase Method 165 4.4 How Big Should Big-M Be? 172 4.5 The Big-M Method 165		2.5	Polyhedral Sets and Polyhedral Cones	70					
Directions of Polyhedral Sets: Geometric Insights712.7Representation of Polyhedral Sets75Exercises82Notes and References90THREE:THE SIMPLEX METHOD3.1Extreme Points and Optimality3.2Basic Feasible Solutions3.4Geometric Motivation of the Simplex Method3.5Algebra of the Simplex Method3.6Termination: Optimality and Unboundedness3.7The Simplex Method3.8The Simplex Method3.9Block Pivoting3.9Block Pivoting4.1The Initial Basic Feasible Solution4.3The Big-M Method4.4How Big Should Big-M Be?4.5The Single Artificial Variable Technique4.6Degeneracy, Cycling, and Stalling4.7Validation of Cycling Prevention Rules4.8FOVE:SPECIAL SIMPLEX IMPLEMENTATIONS ANDOPTIMALITY CONDITIONS2015.1The Revised Simplex Method201		2.6	Extreme Points, Faces, Directions, and Extreme						
2.7 Representation of Polyhedral Sets 75 Exercises 82 Notes and References 90 THREE: THE SIMPLEX METHOD 91 3.1 Extreme Points and Optimality 91 3.2 Basic Feasible Solutions 94 3.3 Key to the Simplex Method 103 3.4 Geometric Motivation of the Simplex Method 104 3.5 Algebra of the Simplex Method 108 3.6 Termination: Optimality and Unboundedness 114 3.7 The Simplex Method 120 3.8 The Simplex Method in Tableau Format 125 3.9 Block Pivoting 134 Exercises 135 Notes and References 148 FOUR: STARTING SOLUTION AND CONVERGENCE 151 4.1 The Initial Basic Feasible Solution 151 4.2 The Two–Phase Method 154 4.3 The Big-M Method 165 4.4 How Big Should Big-M Be? 172 4.5 The Single Artificial Variable Technique 173 4.6 Degeneracy, Cycling, and				71					
Exercises 82 Notes and References 90 THREE: THE SIMPLEX METHOD 91 3.1 Extreme Points and Optimality 91 3.2 Basic Feasible Solutions 94 3.3 Key to the Simplex Method 103 3.4 Geometric Motivation of the Simplex Method 104 3.5 Algebra of the Simplex Method 108 3.6 Termination: Optimality and Unboundedness 114 3.7 The Simplex Method 120 3.8 The Simplex Method in Tableau Format 120 3.9 Block Pivoting 134 Exercises 135 134 Exercises 135 148 FOUR: STARTING SOLUTION AND CONVERGENCE 151 4.1 The Initial Basic Feasible Solution 151 4.2 The Two–Phase Method 154 4.3 The Big-M Method 165 4.4 How Big Should Big-M Be? 173 4.6 Degeneracy, Cycling, and Stalling 173 4.6 Degeneracy, Cycling Prevention Rules 182		2.7							
Notes and References90THREE:THE SIMPLEX METHOD913.1Extreme Points and Optimality913.2Basic Feasible Solutions943.3Key to the Simplex Method1033.4Geometric Motivation of the Simplex Method1043.5Algebra of the Simplex Method1083.6Termination: Optimality and Unboundedness1143.7The Simplex Method1203.8The Simplex Method in Tableau Format1253.9Block Pivoting134Exercises135Notes and References148FOUR:STARTING SOLUTION AND CONVERGENCE1514.1The Initial Basic Feasible Solution1514.2The Woo-Phase Method1654.4How Big Should Big-M Be?1724.5The Single Artificial Variable Technique1734.6Degeneracy, Cycling, and Stalling1754.7Validation of Cycling Prevention Rules182Exercises198FIVE:SPECIAL SIMPLEX IMPLEMENTATIONS AND201OPTIMALITY CONDITIONS2015.1The Revised Simplex Method201									
3.1 Extreme Points and Optimality 91 3.2 Basic Feasible Solutions 94 3.3 Key to the Simplex Method 103 3.4 Geometric Motivation of the Simplex Method 104 3.5 Algebra of the Simplex Method 108 3.6 Termination: Optimality and Unboundedness 114 3.7 The Simplex Method 120 3.8 The Simplex Method in Tableau Format 125 3.9 Block Pivoting 134 Exercises 135 134 FOUR: STARTING SOLUTION AND CONVERGENCE 151 4.1 The Initial Basic Feasible Solution 151 4.2 The Two–Phase Method 154 4.3 The Big–M Method 165 4.4 How Big Should Big–M Be? 172 4.5 The Single Artificial Variable Technique 173 4.6 Degeneracy, Cycling, and Stalling 175 4.7 Validation of Cycling Prevention Rules 182 Exercises 187 187 Notes and References 198 FIVE: SPECIAL SIMPLEX IM									
3.1 Extreme Points and Optimality 91 3.2 Basic Feasible Solutions 94 3.3 Key to the Simplex Method 103 3.4 Geometric Motivation of the Simplex Method 104 3.5 Algebra of the Simplex Method 108 3.6 Termination: Optimality and Unboundedness 114 3.7 The Simplex Method 120 3.8 The Simplex Method in Tableau Format 125 3.9 Block Pivoting 134 Exercises 135 134 FOUR: STARTING SOLUTION AND CONVERGENCE 151 4.1 The Initial Basic Feasible Solution 151 4.2 The Two–Phase Method 154 4.3 The Big–M Method 165 4.4 How Big Should Big–M Be? 172 4.5 The Single Artificial Variable Technique 173 4.6 Degeneracy, Cycling, and Stalling 175 4.7 Validation of Cycling Prevention Rules 182 Exercises 187 187 Notes and References 198 FIVE: SPECIAL SIMPLEX IM	THREE:	THE SIMPLEX METHOD91							
3.2 Basic Feasible Solutions 94 3.3 Key to the Simplex Method 103 3.4 Geometric Motivation of the Simplex Method 104 3.5 Algebra of the Simplex Method 108 3.6 Termination: Optimality and Unboundedness 114 3.7 The Simplex Method 120 3.8 The Simplex Method in Tableau Format 125 3.9 Block Pivoting 134 Exercises 135 134 Exercises 135 148 FOUR: STARTING SOLUTION AND CONVERGENCE 151 4.1 The Initial Basic Feasible Solution 151 4.2 The Two-Phase Method 165 4.3 The Big-M Method 165 4.4 How Big Should Big-M Be? 172 4.5 The Single Artificial Variable Technique 173 4.6 Degeneracy, Cycling, and Stalling 175 4.7 Validation of Cycling Prevention Rules 182 Exercises 187 Notes and References 198 FIVE: SPECIAL SIMPLEX IMPLEMENTATIONS AND 201 <			Extreme Points and Ontimality	91					
3.3 Key to the Simplex Method 103 3.4 Geometric Motivation of the Simplex Method 104 3.5 Algebra of the Simplex Method 108 3.6 Termination: Optimality and Unboundedness 114 3.7 The Simplex Method 120 3.8 The Simplex Method in Tableau Format 125 3.9 Block Pivoting 134 Exercises 135 Notes and References 148 FOUR: STARTING SOLUTION AND CONVERGENCE 151 4.1 The Initial Basic Feasible Solution 151 4.2 The Two-Phase Method 165 4.3 The Big-M Method 165 4.4 How Big Should Big-M Be? 172 4.5 The Single Artificial Variable Technique 173 4.6 Degeneracy, Cycling, and Stalling 173 4.6 Degeneracy, Cycling Prevention Rules 182 FIVE: SPECIAL SIMPLEX IMPLEMENTATIONS AND 198 FIVE: SPECIAL SIMPLEX IMPLEMENTATIONS AND 201 5.1 The Revised Simplex Method 201			Basic Feasible Solutions	94					
3.4 Geometric Motivation of the Simplex Method 104 3.5 Algebra of the Simplex Method 108 3.6 Termination: Optimality and Unboundedness 114 3.7 The Simplex Method 120 3.8 The Simplex Method in Tableau Format 125 3.9 Block Pivoting 134 Exercises 135 Notes and References 148 FOUR: STARTING SOLUTION AND CONVERGENCE 151 4.1 The Initial Basic Feasible Solution 151 4.2 The Two-Phase Method 154 4.3 The Big-M Method 165 4.4 How Big Should Big-M Be? 172 4.5 The Single Artificial Variable Technique 173 4.6 Degeneracy, Cycling, and Stalling 175 4.7 Validation of Cycling Prevention Rules 182 Exercises 187 Notes and References 198 FIVE: SPECIAL SIMPLEX IMPLEMENTATIONS AND 201 5.1 The Revised Simplex Method 201									
3.5 Algebra of the Simplex Method 108 3.6 Termination: Optimality and Unboundedness 114 3.7 The Simplex Method 120 3.8 The Simplex Method in Tableau Format 125 3.9 Block Pivoting 134 Exercises 135 134 FOUR: STARTING SOLUTION AND CONVERGENCE 151 4.1 The Initial Basic Feasible Solution 151 4.2 The Two-Phase Method 154 4.3 The Big-M Method 165 4.4 How Big Should Big-M Be? 172 4.5 The Single Artificial Variable Technique 173 4.6 Degeneracy, Cycling, and Stalling 175 4.7 Validation of Cycling Prevention Rules 182 Exercises 187 Notes and References 198 FIVE: SPECIAL SIMPLEX IMPLEMENTATIONS AND 201 5.1 The Revised Simplex Method 201									
3.6 Termination: Optimality and Unboundedness 114 3.7 The Simplex Method 120 3.8 The Simplex Method in Tableau Format 125 3.9 Block Pivoting 134 Exercises 135 134 FOUR: STARTING SOLUTION AND CONVERGENCE 151 4.1 The Initial Basic Feasible Solution 151 4.2 The Two-Phase Method 154 4.3 The Big-M Method 165 4.4 How Big Should Big-M Be? 172 4.5 The Single Artificial Variable Technique 173 4.6 Degeneracy, Cycling, and Stalling 175 4.7 Validation of Cycling Prevention Rules 182 Exercises 187 Notes and References 198 FIVE: SPECIAL SIMPLEX IMPLEMENTATIONS AND 201 5.1 The Revised Simplex Method 201									
3.7 The Simplex Method 120 3.8 The Simplex Method in Tableau Format 125 3.9 Block Pivoting 134 Exercises 135 Notes and References 148 FOUR: STARTING SOLUTION AND CONVERGENCE 151 4.1 The Initial Basic Feasible Solution 151 4.2 The Two-Phase Method 154 4.3 The Big-M Method 165 4.4 How Big Should Big-M Be? 172 4.5 The Single Artificial Variable Technique 173 4.6 Degeneracy, Cycling, and Stalling 175 4.7 Validation of Cycling Prevention Rules 182 Exercises 187 Notes and References 198 FIVE: SPECIAL SIMPLEX IMPLEMENTATIONS AND 201 5.1 The Revised Simplex Method 201		+	Termination: Optimality and Unboundedness	114					
3.8 The Simplex Method in Tableau Format 125 3.9 Block Pivoting 134 Exercises 135 Notes and References 148 FOUR: STARTING SOLUTION AND CONVERGENCE 151 4.1 The Initial Basic Feasible Solution 151 4.2 The Two–Phase Method 154 4.3 The Big–M Method 165 4.4 How Big Should Big–M Be? 172 4.5 The Single Artificial Variable Technique 173 4.6 Degeneracy, Cycling, and Stalling 175 4.7 Validation of Cycling Prevention Rules 182 Exercises 187 187 Notes and References 198 198 FIVE: SPECIAL SIMPLEX IMPLEMENTATIONS AND 201 5.1 The Revised Simplex Method 201		÷ · ·							
3.9 Block Pivoting 134 Exercises 135 Notes and References 148 FOUR: STARTING SOLUTION AND CONVERGENCE 151 4.1 The Initial Basic Feasible Solution 151 4.2 The Two-Phase Method 154 4.3 The Big-M Method 165 4.4 How Big Should Big-M Be? 172 4.5 The Single Artificial Variable Technique 173 4.6 Degeneracy, Cycling, and Stalling 175 4.7 Validation of Cycling Prevention Rules 182 Exercises 187 187 Notes and References 198 198 FIVE: SPECIAL SIMPLEX IMPLEMENTATIONS AND 201 5.1 The Revised Simplex Method 201									
Exercises 135 Notes and References 148 FOUR: STARTING SOLUTION AND CONVERGENCE 151 4.1 The Initial Basic Feasible Solution 151 4.2 The Two-Phase Method 154 4.3 The Big-M Method 165 4.4 How Big Should Big-M Be? 172 4.5 The Single Artificial Variable Technique 173 4.6 Degeneracy, Cycling, and Stalling 175 4.7 Validation of Cycling Prevention Rules 182 Exercises 187 188 FIVE: SPECIAL SIMPLEX IMPLEMENTATIONS AND 00 OPTIMALITY CONDITIONS 201 201 5.1 The Revised Simplex Method 201			Plack Pivoting	123					
Notes and References		5.9							
FOUR: STARTING SOLUTION AND CONVERGENCE. 151 4.1 The Initial Basic Feasible Solution 151 4.2 The Two-Phase Method 154 4.3 The Big-M Method 165 4.4 How Big Should Big-M Be? 172 4.5 The Single Artificial Variable Technique 173 4.6 Degeneracy, Cycling, and Stalling 175 4.7 Validation of Cycling Prevention Rules 182 Exercises 187 Notes and References 198 FIVE: SPECIAL SIMPLEX IMPLEMENTATIONS AND 201 5.1 The Revised Simplex Method 201									
4.1 The Initial Basic Feasible Solution 151 4.2 The Two-Phase Method 154 4.3 The Big-M Method 165 4.4 How Big Should Big-M Be? 172 4.5 The Single Artificial Variable Technique 173 4.6 Degeneracy, Cycling, and Stalling 175 4.7 Validation of Cycling Prevention Rules 182 Exercises 187 188 FIVE: SPECIAL SIMPLEX IMPLEMENTATIONS AND 0PTIMALITY CONDITIONS 201 5.1 The Revised Simplex Method 201									
4.2 The Two-Phase Method 154 4.3 The Big-M Method 165 4.4 How Big Should Big-M Be? 172 4.5 The Single Artificial Variable Technique 173 4.6 Degeneracy, Cycling, and Stalling 175 4.7 Validation of Cycling Prevention Rules 182 Exercises 187 Notes and References 198 FIVE: SPECIAL SIMPLEX IMPLEMENTATIONS AND 201 5.1 The Revised Simplex Method 201	FOUR:	STARTI	ING SOLUTION AND CONVERGENCE	151					
4.3 The Big-M Method		4.1	The Initial Basic Feasible Solution	151					
4.4 How Big Should Big-M Be? 172 4.5 The Single Artificial Variable Technique 173 4.6 Degeneracy, Cycling, and Stalling 175 4.7 Validation of Cycling Prevention Rules 182 Exercises 187 Notes and References 198 FIVE: SPECIAL SIMPLEX IMPLEMENTATIONS AND 201 5.1 The Revised Simplex Method 201		4.2	The Two–Phase Method	154					
4.5 The Single Artificial Variable Technique 173 4.6 Degeneracy, Cycling, and Stalling 175 4.7 Validation of Cycling Prevention Rules 182 Exercises 187 Notes and References 198 FIVE: SPECIAL SIMPLEX IMPLEMENTATIONS AND 201 5.1 The Revised Simplex Method 201		4.3	The Big– <i>M</i> Method	165					
4.5 The Single Artificial Variable Technique 173 4.6 Degeneracy, Cycling, and Stalling 175 4.7 Validation of Cycling Prevention Rules 182 Exercises 187 Notes and References 198 FIVE: SPECIAL SIMPLEX IMPLEMENTATIONS AND 201 5.1 The Revised Simplex Method 201		4.4							
4.6 Degeneracy, Cycling, and Stalling		4.5	The Single Artificial Variable Technique						
4.7 Validation of Cycling Prevention Rules		4.6							
Exercises 187 Notes and References 198 FIVE: SPECIAL SIMPLEX IMPLEMENTATIONS AND OPTIMALITY CONDITIONS 201 5.1 The Revised Simplex Method 201		4.7							
FIVE: SPECIAL SIMPLEX IMPLEMENTATIONS AND OPTIMALITY CONDITIONS									
OPTIMALITY CONDITIONS			Notes and References	198					
OPTIMALITY CONDITIONS	FIVE:	SPECIA	L SIMPLEX IMPLEMENTATIONS AND						
5.1 The Revised Simplex Method201									
			The Revised Simplex Method	201					

	5.3	Farkas' Lemma via the Simplex Method	
	5.4	The Karush-Kuhn-Tucker Optimality Conditions	237
		Exercises	243
		Notes and References	
SIX:	DUAL	ITY AND SENSITIVITY ANALYSIS	259
~~~~	6.1	Formulation of the Dual Problem	
	6.2	Primal–Dual Relationships	
	6.3	Economic Interpretation of the Dual	270
	6.4	The Dual Simplex Method	277
	6.5	The Primal–Dual Method	
	6.6	Finding an Initial Dual Feasible Solution: The	205
	0.0	Artificial Constraint Technique	203
	6.7	Sensitivity Analysis	205
	6.8	Parametric Analysis	
	0.0	Exercises	
		Notes and References	
		Notes and References	
ODUDN	THE D	FOOMDOGITION BRINGIBLE	220
SEVEN:		ECOMPOSITION PRINCIPLE	
	7.1	The Decomposition Algorithm	
	7.2	Numerical Example	
	7.3	Getting Started	
	7.4	The Case of an Unbounded Region X	
	7.5	Block Diagonal or Angular Structure	361
	7.6	Duality and Relationships with other	
		Decomposition Procedures	
		Exercises	
		Notes and References	391
EIGHT:		LEXITY OF THE SIMPLEX ALGORITHM	
	AND P	OLYNOMIAL-TIME ALGORITHMS	
	8.1	Polynomial Complexity Issues	
	8.2	Computational Complexity of the Simplex Algorithm	
	8.3	Khachian's Ellipsoid Algorithm	401
	8.4	Karmarkar's Projective Algorithm	402
	8.5	Analysis of Karmarkar's Algorithm: Convergence,	
		Complexity, Sliding Objective Method, and Basic	
		Optimal Solutions	417
	8.6	Affine Scaling, Primal–Dual Path Following, and	
		Predictor-Corrector Variants of Interior Point Methods	428
		Exercises	435
		Notes and References	448
NINE:	MININ	1AL-COST NETWORK FLOWS	453
	9.1	The Minimal Cost Network Flow Problem	
	9.2	Some Basic Definitions and Terminology	
	1.2		455
		from Graph Theory	
	9.3	from Graph Theory Properties of the A Matrix	
		from Graph Theory Properties of the A Matrix Representation of a Nonbasic Vector in	459
	9.3 9.4	from Graph Theory Properties of the A Matrix Representation of a Nonbasic Vector in Terms of the Basic Vectors	459 465
	9.3 9.4 9.5	from Graph Theory Properties of the A Matrix Representation of a Nonbasic Vector in Terms of the Basic Vectors The Simplex Method for Network Flow Problems	459 465 466
	9.3 9.4 9.5 9.6	from Graph Theory Properties of the A Matrix Representation of a Nonbasic Vector in Terms of the Basic Vectors The Simplex Method for Network Flow Problems An Example of the Network Simplex Method	459 465 466 475
	9.3 9.4 9.5	from Graph Theory Properties of the A Matrix Representation of a Nonbasic Vector in Terms of the Basic Vectors The Simplex Method for Network Flow Problems	459 465 466 475 475

	9.9	The Simplex Tableau Associated with a Network	
		Flow Problem	481
	9.10	List Structures for Implementing the Network	
		Simplex Algorithm	482
	9.11	Degeneracy, Cycling, and Stalling	488
	9.12	Generalized Network Problems	494
		Exercises	497
		Notes and References	511
TEN:	тне те	RANSPORTATION AND ASSIGNMENT PROBLEMS	513
	10.1	Definition of the Transportation Problem	
	10.2	Properties of the A Matrix	
	10.3	Representation of a Nonbasic Vector in Terms	
		of the Basic Vectors	
	10.4	The Simplex Method for Transportation Problems	
	10.5	Illustrative Examples and a Note on Degeneracy	
	10.6	The Simplex Tableau Associated with a Transportation	
	10.0	Tableau	535
	10.7	The Assignment Problem: (Kuhn's) Hungarian	
		Algorithm	535
	10.8	Alternating Path Basis Algorithm for Assignment Problem	s544
	10.9	A Polynomial-Time Successive Shortest Path	
		Approach for Assignment Problems	546
	10.10	The Transshipment Problem	551
		Exercises	552
		Notes and References	564
ELEVEN:	THE OI	UT-OF-KILTER ALGORITHM	567
	11.1	The Out–of–Kilter Formulation of a Minimal	
		Cost Network Flow Problem	567
	11.2		
	11.2	Strategy of the Out-of-Kilter Algorithm	573
	11.3	Strategy of the Out–of–Kilter Algorithm Summary of the Out–of–Kilter Algorithm	573 586
	11.3 11.4	Strategy of the Out–of–Kilter Algorithm Summary of the Out–of–Kilter Algorithm An Example of the Out–of–Kilter Algorithm	573 586 587
	11.3 11.4 11.5	Strategy of the Out–of–Kilter Algorithm Summary of the Out–of–Kilter Algorithm An Example of the Out–of–Kilter Algorithm A Labeling Procedure for the Out–of–Kilter Algorithm	573 586 587 589
	11.3 11.4 11.5 11.6	Strategy of the Out–of–Kilter Algorithm Summary of the Out–of–Kilter Algorithm An Example of the Out–of–Kilter Algorithm A Labeling Procedure for the Out–of–Kilter Algorithm Insight into Changes in Primal and Dual Function Values .	573 586 587 589 591
	11.3 11.4 11.5	Strategy of the Out–of–Kilter Algorithm Summary of the Out–of–Kilter Algorithm An Example of the Out–of–Kilter Algorithm A Labeling Procedure for the Out–of–Kilter Algorithm Insight into Changes in Primal and Dual Function Values . Relaxation Algorithms	573 586 587 589 591 593
	11.3 11.4 11.5 11.6	Strategy of the Out–of–Kilter Algorithm Summary of the Out–of–Kilter Algorithm An Example of the Out–of–Kilter Algorithm A Labeling Procedure for the Out–of–Kilter Algorithm Insight into Changes in Primal and Dual Function Values . Relaxation Algorithms Exercises	573 586 587 589 591 593 595
	11.3 11.4 11.5 11.6 11.7	Strategy of the Out-of-Kilter Algorithm Summary of the Out-of-Kilter Algorithm An Example of the Out-of-Kilter Algorithm A Labeling Procedure for the Out-of-Kilter Algorithm Insight into Changes in Primal and Dual Function Values . Relaxation Algorithms Exercises Notes and References.	573 586 587 589 591 593 595
TWELVE:	11.3 11.4 11.5 11.6 11.7 MAXIM	Strategy of the Out–of–Kilter Algorithm Summary of the Out–of–Kilter Algorithm An Example of the Out–of–Kilter Algorithm A Labeling Procedure for the Out–of–Kilter Algorithm Insight into Changes in Primal and Dual Function Values . Relaxation Algorithms Exercises Notes and References	573 586 587 589 591 593 595 605
TWELVE:	11.3 11.4 11.5 11.6 11.7 MAXIM FLOW,	Strategy of the Out-of-Kilter Algorithm Summary of the Out-of-Kilter Algorithm An Example of the Out-of-Kilter Algorithm A Labeling Procedure for the Out-of-Kilter Algorithm Insight into Changes in Primal and Dual Function Values . Relaxation Algorithms Exercises Notes and References <b>1AL FLOW, SHORTEST PATH, MULTICOMMODITY</b> <b>AND NETWORK SYNTHESIS PROBLEMS</b>	573 586 587 589 591 593 595 605
TWELVE:	11.3 11.4 11.5 11.6 11.7 <b>MAXIN</b> FLOW, 12.1	Strategy of the Out-of-Kilter Algorithm Summary of the Out-of-Kilter Algorithm An Example of the Out-of-Kilter Algorithm A Labeling Procedure for the Out-of-Kilter Algorithm Insight into Changes in Primal and Dual Function Values . Relaxation Algorithms Exercises Notes and References <b>1AL FLOW, SHORTEST PATH, MULTICOMMODITY</b> <b>AND NETWORK SYNTHESIS PROBLEMS</b> The Maximal Flow Problem	573 586 587 589 591 593 605 607 607
TWELVE:	11.3 11.4 11.5 11.6 11.7 <b>MAXIN</b> <b>FLOW</b> , 12.1 12.2	Strategy of the Out-of-Kilter Algorithm Summary of the Out-of-Kilter Algorithm An Example of the Out-of-Kilter Algorithm A Labeling Procedure for the Out-of-Kilter Algorithm Insight into Changes in Primal and Dual Function Values . Relaxation Algorithms Exercises Notes and References <b>1AL FLOW, SHORTEST PATH, MULTICOMMODITY</b> <b>AND NETWORK SYNTHESIS PROBLEMS</b> The Maximal Flow Problem The Shortest Path Problem	573 586 587 589 591 593 605 607 607
TWELVE:	11.3 11.4 11.5 11.6 11.7 <b>MAXIN</b> FLOW, 12.1	Strategy of the Out-of-Kilter Algorithm Summary of the Out-of-Kilter Algorithm An Example of the Out-of-Kilter Algorithm A Labeling Procedure for the Out-of-Kilter Algorithm Insight into Changes in Primal and Dual Function Values . Relaxation Algorithms Exercises Notes and References <b>1AL FLOW, SHORTEST PATH, MULTICOMMODITY</b> <b>AND NETWORK SYNTHESIS PROBLEMS</b> The Maximal Flow Problem The Shortest Path Problem Polynomial-Time Shortest Path Algorithms for Networks	573 586 587 591 593 605 607 607 619
TWELVE:	11.3 11.4 11.5 11.6 11.7 <b>MAXIN</b> FLOW, 12.1 12.2 12.3	Strategy of the Out-of-Kilter Algorithm Summary of the Out-of-Kilter Algorithm An Example of the Out-of-Kilter Algorithm A Labeling Procedure for the Out-of-Kilter Algorithm Insight into Changes in Primal and Dual Function Values . Relaxation Algorithms Exercises Notes and References <b>1AL FLOW, SHORTEST PATH, MULTICOMMODITY</b> <b>AND NETWORK SYNTHESIS PROBLEMS</b> The Maximal Flow Problem The Shortest Path Problem Polynomial-Time Shortest Path Algorithms for Networks Having Arbitrary Costs	573 586 587 591 593 605 607 607 607 619
TWELVE:	11.3 11.4 11.5 11.6 11.7 <b>MAXIN</b> FLOW, 12.1 12.2 12.3 12.4	Strategy of the Out-of-Kilter Algorithm Summary of the Out-of-Kilter Algorithm An Example of the Out-of-Kilter Algorithm A Labeling Procedure for the Out-of-Kilter Algorithm Insight into Changes in Primal and Dual Function Values . Relaxation Algorithms Exercises Notes and References <b>1AL FLOW, SHORTEST PATH, MULTICOMMODITY</b> <b>AND NETWORK SYNTHESIS PROBLEMS</b> The Maximal Flow Problem The Shortest Path Problem Polynomial-Time Shortest Path Algorithms for Networks Having Arbitrary Costs Multicommodity Flows	573 586 587 591 593 605 607 607 607 619
TWELVE:	11.3 11.4 11.5 11.6 11.7 <b>MAXIN</b> FLOW, 12.1 12.2 12.3	Strategy of the Out-of-Kilter Algorithm Summary of the Out-of-Kilter Algorithm An Example of the Out-of-Kilter Algorithm A Labeling Procedure for the Out-of-Kilter Algorithm Insight into Changes in Primal and Dual Function Values . Relaxation Algorithms Exercises Notes and References <b>1AL FLOW, SHORTEST PATH, MULTICOMMODITY</b> <b>AND NETWORK SYNTHESIS PROBLEMS</b> The Maximal Flow Problem The Shortest Path Problem Polynomial-Time Shortest Path Algorithms for Networks Having Arbitrary Costs Multicommodity Flows Characterization of a Basis for the Multicommodity	573 586 587 599 593 605 605 607 607 619 635 639
TWELVE:	11.3 11.4 11.5 11.6 11.7 <b>MAXIN</b> FLOW, 12.1 12.2 12.3 12.4 12.5	Strategy of the Out-of-Kilter Algorithm Summary of the Out-of-Kilter Algorithm An Example of the Out-of-Kilter Algorithm A Labeling Procedure for the Out-of-Kilter Algorithm Insight into Changes in Primal and Dual Function Values . Relaxation Algorithms Exercises Notes and References <b>1AL FLOW, SHORTEST PATH, MULTICOMMODITY</b> <b>AND NETWORK SYNTHESIS PROBLEMS</b> The Maximal Flow Problem The Shortest Path Problem Polynomial-Time Shortest Path Algorithms for Networks Having Arbitrary Costs Multicommodity Flows Characterization of a Basis for the Multicommodity Minimal-Cost Flow Problem	573 586 587 599 593 595 605 607 607 619 635 639 649
TWELVE:	11.3 11.4 11.5 11.6 11.7 <b>MAXIN</b> FLOW, 12.1 12.2 12.3 12.4	Strategy of the Out-of-Kilter Algorithm Summary of the Out-of-Kilter Algorithm An Example of the Out-of-Kilter Algorithm A Labeling Procedure for the Out-of-Kilter Algorithm Insight into Changes in Primal and Dual Function Values . Relaxation Algorithms Exercises Notes and References <b>1AL FLOW, SHORTEST PATH, MULTICOMMODITY</b> <b>AND NETWORK SYNTHESIS PROBLEMS</b> The Maximal Flow Problem The Shortest Path Problem Polynomial-Time Shortest Path Algorithms for Networks Having Arbitrary Costs Multicommodity Flows Characterization of a Basis for the Multicommodity Minimal-Cost Flow Problem Synthesis of Multiterminal Flow Networks	573 586 587 593 593 605 605 607 619 619 635 639 649 654
TWELVE:	11.3 11.4 11.5 11.6 11.7 <b>MAXIN</b> FLOW, 12.1 12.2 12.3 12.4 12.5	Strategy of the Out-of-Kilter Algorithm Summary of the Out-of-Kilter Algorithm An Example of the Out-of-Kilter Algorithm A Labeling Procedure for the Out-of-Kilter Algorithm Insight into Changes in Primal and Dual Function Values . Relaxation Algorithms Exercises Notes and References <b>1AL FLOW, SHORTEST PATH, MULTICOMMODITY</b> <b>AND NETWORK SYNTHESIS PROBLEMS</b> The Maximal Flow Problem The Shortest Path Problem Polynomial-Time Shortest Path Algorithms for Networks Having Arbitrary Costs Multicommodity Flows Characterization of a Basis for the Multicommodity Minimal-Cost Flow Problem Synthesis of Multiterminal Flow Networks Exercises	573 586 587 589 591 593 605 605 607 619 619 635 639 649 654 663
	11.3 11.4 11.5 11.6 11.7 <b>MAXIN</b> FLOW, 12.1 12.2 12.3 12.4 12.5 12.6	Strategy of the Out–of–Kilter Algorithm Summary of the Out–of–Kilter Algorithm An Example of the Out–of–Kilter Algorithm A Labeling Procedure for the Out–of–Kilter Algorithm Insight into Changes in Primal and Dual Function Values . Relaxation Algorithms Exercises Notes and References	573 586 587 589 591 593 605 605 607 619 635 639 649 654 654 678
TWELVE: BIBLIOGR	11.3 11.4 11.5 11.6 11.7 <b>MAXIN</b> FLOW, 12.1 12.2 12.3 12.4 12.5 12.6	Strategy of the Out-of-Kilter Algorithm Summary of the Out-of-Kilter Algorithm An Example of the Out-of-Kilter Algorithm A Labeling Procedure for the Out-of-Kilter Algorithm Insight into Changes in Primal and Dual Function Values . Relaxation Algorithms Exercises Notes and References <b>1AL FLOW, SHORTEST PATH, MULTICOMMODITY</b> <b>AND NETWORK SYNTHESIS PROBLEMS</b> The Maximal Flow Problem The Shortest Path Problem Polynomial-Time Shortest Path Algorithms for Networks Having Arbitrary Costs Multicommodity Flows Characterization of a Basis for the Multicommodity Minimal-Cost Flow Problem Synthesis of Multiterminal Flow Networks Exercises	573 586 587 589 591 593 605 605 607 619 635 639 639 649 654 638 681

This page intentionally left blank

### PREFACE

Linear Programming deals with the problem of minimizing or maximizing a linear function in the presence of linear equality and/or inequality constraints. Since the development of the simplex method by George B. Dantzig in 1947, linear programming has been extensively used in the military, industrial, governmental, and urban planning fields, among others. The popularity of linear programming can be attributed to many factors including its ability to model large and complex problems, and the ability of the users to solve such problems in a reasonable amount of time by the use of effective algorithms and modern computers.

During and after World War II, it became evident that planning and coordination among various projects and the efficient utilization of scarce resources were essential. Intensive work by the United States Air Force team SCOOP (Scientific Computation of Optimum Programs) began in June 1947. As a result, the simplex method was developed by George B. Dantzig by the end of the summer of 1947. Interest in linear programming spread quickly among economists, mathematicians, statisticians, and government institutions. In the summer of 1949, a conference on linear programming was held under the sponsorship of the Cowles Commission for Research in Economics. The papers presented at that conference were later collected in 1951 by T. C. Koopmans into the book *Activity Analysis of Production and Allocation*.

Since the development of the simplex method, many researchers and practitioners have contributed to the growth of linear programming by developing its mathematical theory, devising efficient computational methods and codes, exploring new algorithms and new applications, and by their use of linear programming as an aiding tool for solving more complex problems, for instance, discrete programs, nonlinear programs, combinatorial problems, stochastic programming problems, and problems of optimal control.

This book addresses linear programming and network flows. Both the general theory and characteristics of these optimization problems, as well as effective solution algorithms, are presented. The simplex algorithm provides considerable insight into the theory of linear programming and yields an efficient algorithm in practice. Hence, we study this method in detail in this text. Whenever possible, the simplex algorithm is specialized to take advantage of the problem structure, such as in network flow problems. We also present Khachian's ellipsoid algorithm and Karmarkar's projective interior point algorithm, both of which are polynomial-time procedures for solving linear programming problems. The latter algorithm has inspired a class of interior point methods that compare favorably with the simplex method, particularly for general large-scale, sparse problems, and is therefore described in greater detail. Computationally effective interior point algorithms in this class, including affine scaling methods, primal-dual path-following procedures, and predictorcorrector techniques, are also discussed. Throughout, we first present the fundamental concepts and the algorithmic techniques, then illustrate these by numerical examples, and finally provide further insights along with detailed mathematical analyses and justification. Rigorous proofs of the results are given without the theorem-proof format. Although some readers might find this unconventional, we believe that the format and mathematical level adopted in this book will provide an insightful and engaging discussion for readers who may either wish to learn the techniques and know how to use them, as well as for those who wish to study the theory and the algorithms at a more rigorous level.

The book can be used both as a reference and as a textbook for advanced undergraduate students and first-year graduate students in the fields of industrial engineering, management, operations research, computer science, mathematics, and other engineering disciplines that deal with the subjects of linear programming and network flows. Even though the book's material requires some mathematical maturity, the only prerequisite is linear algebra and elementary calculus. For the convenience of the reader, pertinent results from linear algebra and convex analysis are summarized in Chapter 2.

This book can be used in several ways. It can be used in a two-course sequence on linear programming and network flows, in which case all of its material could be easily covered. The book can also be utilized in a one-semester course on linear programming and network flows. The instructor may have to omit some topics at his or her discretion. The book can also be used as a text for a course on either linear programming or network flows.

Following the introductory first chapter, the second chapter presents basic results on linear algebra and convex analysis, along with an insightful, geometrically motivated study of the structure of polyhedral sets. The remainder of the book is organized into two parts: linear programming and networks flows. The linear programming part consists of Chapters 3 to 8. In Chapter 3 the simplex method is developed in detail, and in Chapter 4 the initiation of the simplex method by the use of artificial variables and the problem of degeneracy and cycling along with geometric concepts are discussed. Chapter 5 deals with some specializations of the simplex method and the development of optimality criteria in linear programming. In Chapter 6 we consider the dual problem, develop several computational procedures based on duality, and discuss sensitivity analysis (including the tolerance approach) and parametric analysis (including the determination of shadow prices). Chapter 7 introduces the reader to the decomposition principle and large-scale optimization. The equivalence of several decomposition techniques for linear programming problems is exhibited in this chapter. Chapter 8 discusses some basic computational complexity issues, exhibits the worst-case exponential behavior of the simplex algorithm, and presents Karmarkar's polynomial-time algorithm along with a brief introduction to various interior point variants of this algorithm such as affine scaling methods, primal-dual path-following procedures, and predictor-corrector techniques. These variants constitute an arsenal of computationally effective approaches that compare favorably with the simplex method for large, sparse, generally structured problems. Khachian's polynomial-time ellipsoid algorithm is presented in the Exercises.

The part on network flows consists of Chapters 9 to 12. In Chapter 9 we study the principal characteristics of network structured linear programming problems and discuss the specialization of the simplex algorithm to solve these problems. A detailed discussion of list structures, useful from a terminology as well as from an implementation viewpoint, is also presented. Chapter 10 deals

with the popular transportation and assignment network flow problems. Although the algorithmic justifications and some special techniques rely on the material in Chapter 9, it is possible to study Chapter 10 separately if one is simply interested in the fundamental properties and algorithms for transportation and assignment problems. Chapter 11 presents the out–of–kilter algorithm along with some basic ingredients of primal–dual and relaxation types of algorithms for network flow problems. Finally, Chapter 12 covers the special topics of the maximal flow problem (including polynomial–time variants), the shortest path problem (including several efficient polynomial–time algorithms for this ubiquitous problem), the multicommodity minimal–cost flow problem, and a network synthesis or design problem. The last of these topics complements, as well as relies on, the techniques developed for the problems of *analysis*, which are the types of problems considered in the remainder of this book.

In preparing revised editions of this book, we have followed two principal objectives. Our first objective was to offer further concepts and insights into linear programming theory and algorithmic techniques. Toward this end, we have included detailed geometrically motivated discussions dealing with the structure of polyhedral sets, optimality conditions, and the nature of solution algorithms and special phenomena such as cycling. We have also added examples and remarks throughout the book that provide insights, and improve the understanding of, and correlate, the various topics discussed in the book. Our second objective was to update the book to the state-of-the-art while keeping the exposition transparent and easy to follow. In keeping with this spirit, several topics have now been included, such as cycling and stalling phenomena and their prevention (including special approaches for network flow problems), numerically stable implementation techniques and empirical studies dealing with the simplex algorithm, the tolerance approach to sensitivity analysis, the equivalence of the Dantzig-Wolfe decomposition, Benders' partitioning method, and Lagrangian relaxation techniques for linear programming problems, computational complexity issues, the worst-case behavior of the simplex method, Khachian's and Karmarkar's polynomial-time algorithms for linear programming problems, various other interior point algorithms such as the affine scaling, primal-dual path-following, and predictorcorrector methods, list structures for network simplex implementations, a successive shortest path algorithm for linear assignment problems, polynomialtime scaling strategies (illustrated for the maximal flow problem), polynomialtime partitioned shortest path algorithms, and the network synthesis or design problem, among others. The writing style enables the instructor to skip several of these advanced topics in an undergraduate or introductory-level graduate course without any loss of continuity. Also, several new exercises have been added, including special exercises that simultaneously educate the reader on some related advanced material. The notes and references sections and the bibliography have also been updated.

We express our gratitude once again to Dr. Jeff Kennington, Dr. Gene Ramsay, Dr. Ron Rardin, and Dr. Michael Todd for their many fine suggestions during the preparation of the first edition; to Dr. Robert N. Lehrer, former director of the School of Industrial and Systems Engineering at the Georgia Institute of Technology, for his support during the preparation of this first edition; to Mr. Carl H. Wohlers for preparing its bibliography; and to Mrs. Alice Jarvis, Mrs. Carolyn Piersma, Miss Kaye Watkins, and Mrs. Amelia Williams for their typing assistance. We also thank Dr. Faiz Al–Khayyal, Dr. Richard Cottle, Dr. Joanna Leleno, Dr. Craig Tovey, and Dr. Hossam Zaki among many others for their helpful comments in preparing this manuscript. We are grateful to Dr. Suleyman Tufekci, and to Drs. Joanna Leleno and Zhuangyi Liu for, respectively, preparing the first and second versions of the solutions manual. A special thanks to Dr. Barbara Fraticelli for her painstaking reading and feedback on the third edition of this book, and for her preparation of the solutions manual for the present (fourth) edition, and to Ki-Hwan Bae for his assistance with editing the bibliography. Finally, our deep appreciation and gratitude to Ms. Sandy Dalton for her magnificent single–handed feat at preparing the entire electronic document (including figures) of the third and fourth editions of this book.

> Mokhtar S. Bazaraa John J. Jarvis Hanif D. Sherali

# **ONE: INTRODUCTION**

Linear programming is concerned with the optimization (minimization or maximization) of a linear function while satisfying a set of linear equality and/or inequality constraints or restrictions. The linear programming problem was first conceived by George B. Dantzig around 1947 while he was working as a mathematical advisor to the United States Air Force Comptroller on developing a mechanized planning tool for a time-staged deployment, training, and logistical supply program. Although the Soviet mathematician and economist L. V. Kantorovich formulated and solved a problem of this type dealing with organization and planning in 1939, his work remained unknown until 1959. Hence, the conception of the general class of linear programming problems is usually credited to Dantzig. Because the Air Force refers to its various plans and schedules to be implemented as "programs," Dantzig's first published paper addressed this problem as "Programming in a Linear Structure." The term "linear programming" was actually coined by the economist and mathematician T. C. Koopmans in the summer of 1948 while he and Dantzig strolled near the Santa Monica beach in California.

In 1949 George B. Dantzig published the "simplex method" for solving linear programs. Since that time a number of individuals have contributed to the field of linear programming in many different ways, including theoretical developments, computational aspects, and exploration of new applications of the subject. The simplex method of linear programming enjoys wide acceptance because of (1) its ability to model important and complex management decision problems, and (2) its capability for producing solutions in a reasonable amount of time. In subsequent chapters of this text we shall consider the simplex method and its variants, with emphasis on the understanding of the methods.

In this chapter, we introduce the linear programming problem. The following topics are discussed: basic definitions in linear programming, assumptions leading to linear models, manipulation of the problem, examples of linear problems, and geometric solution in the feasible region space and the requirement space. This chapter is elementary and may be skipped if the reader has previous knowledge of linear programming.

#### **1.1 THE LINEAR PROGRAMMING PROBLEM**

We begin our discussion by formulating a particular type of linear programming problem. As will be seen subsequently, any general linear programming problem may be manipulated into this form.

#### **Basic Definitions**

Consider the following linear programming problem. Here,  $c_1x_1 + c_2x_2 + \cdots + c_nx_n$  is the *objective function* (or *criterion function*) to be minimized and will be denoted by z. The coefficients  $c_1, c_2, \ldots, c_n$  are the (known) *cost coefficients* and

 $x_1, x_2, ..., x_n$  are the *decision variables* (variables, structural variables, or activity levels) to be determined.

The inequality  $\sum_{j=1}^{n} a_{ij} x_j \ge b_i$  denotes the *i*th *constraint* (or restriction or functional, structural, or technological constraint). The coefficients  $a_{ij}$  for i = 1, ..., m, j = 1, ..., n are called the *technological coefficients*. These technological coefficients form the *constraint matrix* **A**.

$$\mathbf{A} = \begin{bmatrix} a_{11} & a_{12} & \dots & a_{1n} \\ a_{21} & a_{22} & \dots & a_{2n} \\ \vdots & \vdots & & \vdots \\ a_{m1} & a_{m2} & \dots & a_{mn} \end{bmatrix}.$$

The column vector whose *i*th component is  $b_i$ , which is referred to as the *right*-hand-side vector, represents the minimal requirements to be satisfied. The constraints  $x_1, x_2, ..., x_n \ge 0$  are the *nonnegativity constraints*. A set of values of the variables  $x_1, ..., x_n$  satisfying all the constraints is called a *feasible point* or a *feasible solution*. The set of all such points constitutes the *feasible region* or the *feasible space*.

Using the foregoing terminology, the linear programming problem can be stated as follows: Among all feasible solutions, find one that minimizes (or maximizes) the objective function.

#### Example 1.1

Consider the following linear problem:

In this case, we have two decision variables  $x_1$  and  $x_2$ . The objective function to be minimized is  $2x_1 + 5x_2$ . The constraints and the feasible region are illustrated in Figure 1.1. The optimization problem is thus to find a point in the feasible region having the smallest possible objective value.

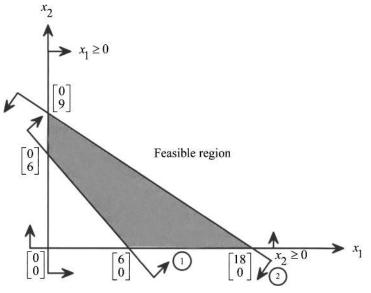


Figure 1.1. Illustration of the feasible region.

#### **Assumptions of Linear Programming**

To represent an optimization problem as a linear program, several assumptions that are implicit in the linear programming formulation discussed previously are needed. A brief discussion of these assumptions is given next.

- Proportionality. Given a variable x_j, its contribution to cost is c_jx_j and its contribution to the *i*th constraint is a_{ij}x_j. This means that if x_j is doubled, say, so is its contribution to cost and to each of the constraints. To illustrate, suppose that x_j is the amount of activity j used. For instance, if x_j = 10, then the cost of this activity is 10c_j. If x_j = 20, then the cost is 20c_j, and so on. This means that no savings (or extra costs) are realized by using more of activity j; that is, there are no economies or returns to scale or discounts. Also, no setup cost for starting the activity is realized.
- 2. Additivity. This assumption guarantees that the total cost is the sum of the individual costs, and that the total contribution to the *i*th restriction is the sum of the individual contributions of the individual activities. In other words, there are no substitution or interaction effects among the activities.
- 3. *Divisibility*. This assumption ensures that the decision variables can be divided into any fractional levels so that non-integral values for the decision variables are permitted.
- 4. Deterministic. The coefficients  $c_j$ ,  $a_{ij}$ , and  $b_i$  are all known deterministically. Any probabilistic or stochastic elements inherent in

demands, costs, prices, resource availabilities, usages, and so on are all assumed to be approximated by these coefficients through some deterministic equivalent.

It is important to recognize that if a linear programming problem is being used to model a given situation, then the aforementioned assumptions are implied to hold, at least over some anticipated operating range for the activities. When Dantzig first presented his linear programming model to a meeting of the Econometric Society in Wisconsin, the famous economist H. Hotelling critically remarked that in reality, the world is indeed nonlinear. As Dantzig recounts, the well–known mathematician John von Neumann came to his rescue by countering that the talk was about "Linear" Programming and was based on a set of postulated axioms. Quite simply, a user may apply this technique if and only if the application fits the stated axioms.

Despite the seemingly restrictive assumptions, linear programs are among the most widely used models today. They represent several systems quite satisfactorily, and they are capable of providing a large amount of information besides simply a solution, as we shall see later, particularly in Chapter 6. Moreover, they are also often used to solve certain types of nonlinear optimization problems via (successive) linear approximations and constitute an important tool in solution methods for linear discrete optimization problems having integer-restricted variables.

#### **Problem Manipulation**

Recall that a linear program is a problem of minimizing or maximizing a linear function in the presence of linear inequality and/or equality constraints. By simple manipulations the problem can be transformed from one form to another equivalent form. These manipulations are most useful in linear programming, as will be seen throughout the text.

#### **INEQUALITIES AND EQUATIONS**

An inequality can be easily transformed into an equation. To illustrate, consider the constraint given by  $\sum_{j=1}^{n} a_{ij} x_j \ge b_i$ . This constraint can be put in an equation form by subtracting the nonnegative *surplus* or *slack variable*  $x_{n+i}$  (sometimes denoted by  $s_i$ ) leading to  $\sum_{j=1}^{n} a_{ij} x_j - x_{n+i} = b_i$  and  $x_{n+i} \ge 0$ . Similarly, the constraint  $\sum_{j=1}^{n} a_{ij} x_j \le b_i$  is equivalent to  $\sum_{j=1}^{n} a_{ij} x_j + x_{n+i} = b_i$  and  $x_{n+i} \ge 0$ . Also, an equation of the form  $\sum_{j=1}^{n} a_{ij} x_j = b_i$  can be transformed into the two inequalities  $\sum_{j=1}^{n} a_{ij} x_j \le b_i$  and  $\sum_{j=1}^{n} a_{ij} x_j \ge b_i$ , although this is not the practice.

#### NONNEGATIVITY OF THE VARIABLES

For most practical problems the variables represent physical quantities, and hence must be nonnegative. The simplex method is designed to solve linear programs where the variables are nonnegative. If a variable  $x_j$  is unrestricted in sign, then it can be replaced by  $x'_j - x''_j$  where  $x'_j \ge 0$  and  $x''_j \ge 0$ . If  $x_1,...,x_k$  are some k variables that are all unrestricted in sign, then only one additional variable x'' is needed in the equivalent transformation:  $x_j = x'_j - x''$  for j = 1, ..., k, where  $x'_j \ge 0$  for j = 1,...,k, and  $x'' \ge 0$ . (Here, -x'' plays the role of representing the most negative variable, while all the other variables  $x_j$  are  $x'_j$  above this value.) Alternatively, one could solve for each unrestricted variable in terms of the other variables using any equation in which it appears, eliminate this variable from the problem by substitution using this equation, and then discard this equation from the problem. However, this strategy is seldom used from a data management and numerical implementation viewpoint. Continuing, if  $x_j \ge \ell_j$ , then the new variable  $x'_j = x_j - \ell_j$  is automatically nonnegative. Also, if a variable  $x_j$  is restricted such that  $x_j \le u_j$ , where we might possibly have  $u_j \le 0$ , then the substitution  $x'_i = u_j - x_j$  produces a nonnegative variable  $x'_j$ .

#### MINIMIZATION AND MAXIMIZATION PROBLEMS

Another problem manipulation is to convert a maximization problem into a minimization problem and conversely. Note that over any region,

maximum 
$$\sum_{j=1}^{n} c_j x_j = -\text{minimum } \sum_{j=1}^{n} -c_j x_j$$
.

Hence, a maximization (minimization) problem can be converted into a minimization (maximization) problem by multiplying the coefficients of the objective function by -1. After the optimization of the new problem is completed, the objective value of the old problem is -1 times the optimal objective value of the new problem.

#### **Standard and Canonical Formats**

From the foregoing discussion, we have seen that any given linear program can be put in different equivalent forms by suitable manipulations. In particular, two forms will be useful. These are the standard and the canonical forms. A linear program is said to be in *standard format* if all restrictions are equalities and all variables are nonnegative. The simplex method is designed to be applied only after the problem is put in standard form. The canonical form is also useful, especially in exploiting duality relationships. A minimization problem is in *canonical form* if all variables are nonnegative and all the constraints are of the  $\geq$  type. A maximization problem is in canonical form if all the variables are nonnegative and all the constraints are of the  $\leq$  type. The standard and canonical forms are summarized in Table 1.1.

#### Linear Programming in Matrix Notation

A linear programming problem can be stated in a more convenient form using matrix notation. To illustrate, consider the following problem:

	M	MINIMIZATION PROBLEM	<b>3LEM</b>		MAXIMIZATION PROBLEM	<b>DBLEM</b>
	Minimize	$\sum_{j=1}^{n} c_{j} x_{j}$		Maximize	$\sum_{j=1}^{n} c_{j} x_{j}$	
STANDARD FORM	subject to	$\sum_{j=1}^n a_{ij} x_j = b_i,$	<i>i</i> = 1,, <i>m</i>	subject to	$\sum_{j=1}^n a_{ij} x_j = b_i ,$	i = 1,, m
		$x_j \ge 0$ ,	<i>j</i> = 1,, <i>n</i> .		$x_j \ge 0$ ,	<i>j</i> = 1,, <i>n</i> .
	Minimize	$\sum_{j=1}^{n} c_{j} x_{j}$		Maximize	$\sum_{j=1}^{n} c_{j} x_{j}$	
CANONICAL FORM	subject to	$\sum_{j=1}^{n} a_{ij} x_j \ge b_i ,$	<i>i</i> = 1,, <i>m</i>	subject to	$\sum_{j=1}^{n} a_{ij} x_j \leq b_i ,$	i = 1,, m
		$x_j \ge 0$ ,	$j = 1, \ldots, n$ .		$x_j \ge 0,$	<i>j</i> = 1,, <i>n</i> .

Table 1.1. Standard and Canonical Forms

Minimize 
$$\sum_{j=1}^{n} c_j x_j$$
  
subject to 
$$\sum_{j=1}^{n} a_{ij} x_j = b_i, \quad i = 1, ..., m$$
$$x_i \ge 0, \quad j = 1, ..., n.$$

Denote the row vector  $(c_1, c_2, ..., c_n)$  by **c**, and consider the following column vectors **x** and **b**, and the  $m \times n$  matrix **A**.

$$\mathbf{x} = \begin{bmatrix} x_1 \\ x_2 \\ \vdots \\ x_n \end{bmatrix} \quad \mathbf{b} = \begin{bmatrix} b_1 \\ b_2 \\ \vdots \\ b_m \end{bmatrix} \quad \mathbf{A} = \begin{bmatrix} a_{11} & a_{12} & \dots & a_{1n} \\ a_{21} & a_{22} & \dots & a_{2n} \\ \vdots & \vdots & & \vdots \\ a_{m1} & a_{m2} & \dots & a_{mn} \end{bmatrix}$$

Then the problem can be written as follows:

The problem can also be conveniently represented via the columns of **A**. Denoting **A** by  $[\mathbf{a}_1, \mathbf{a}_2, ..., \mathbf{a}_n]$  where  $\mathbf{a}_j$  is the *j*th column of **A**, the problem can be formulated as follows:

Minimize 
$$\sum_{j=1}^{n} c_j x_j$$
  
subject to 
$$\sum_{j=1}^{n} \mathbf{a}_j x_j = \mathbf{b}$$
  
$$x_j \ge 0, \quad j = 1, ..., n.$$

#### **1.2 LINEAR PROGRAMMING MODELING AND EXAMPLES**

The modeling and analysis of an operations research problem in general, and a linear programming problem in particular, evolves through several stages. The *problem formulation phase* involves a detailed study of the system, data collection, and the identification of the specific problem that needs to be analyzed (often the encapsulated problem may only be part of an overall system problem), along with the system constraints, restrictions, or limitations, and the objective function(s). Note that in real-world contexts, there frequently already exists an operating solution and it is usually advisable to preserve a degree of *persistency* with respect to this solution, i.e., to limit changes from it (e.g., to limit the number of price changes, or decision option modifications, or changes in percentage resource consumptions, or to limit changing some entity contingent on changing another related entity). Such issues, aside from technological or structural aspects of the problem, should also be modeled into the problem constraints.

The next stage involves the construction of an abstraction or an idealization of the problem through a *mathematical model*. Care must be taken to ensure that the model satisfactorily represents the system being analyzed,

while keeping the model mathematically tractable. This compromise must be made judiciously, and the underlying assumptions inherent in the model must be properly considered. It must be borne in mind that from this point onward, the solutions obtained will be solutions to the model and not necessarily solutions to the actual system unless the model adequately represents the true situation.

The third step is to *derive a solution*. A proper technique that exploits any special structures (if present) must be chosen or designed. One or more optimal solutions may be sought, or only a heuristic or an approximate solution may be determined along with some assessment of its quality. In the case of multiple objective functions, one may seek *efficient* or *Pareto–optimal* solutions, that is, solutions that are such that a further improvement in any objective function value is necessarily accompanied by a detriment in some other objective function value.

The fourth stage is *model testing, analysis, and* (*possibly*) *restructuring.* One examines the model solution and its sensitivity to relevant system parameters, and studies its predictions to various what–if types of scenarios. This analysis provides insights into the system. One can also use this analysis to ascertain the reliability of the model by comparing the predicted outcomes with the expected outcomes, using either past experience or conducting this test retroactively using historical data. At this stage, one may wish to *enrich* the model further by incorporating other important features of the system that have not been modeled as yet, or, on the other hand, one may choose to *simplify* the model.

The final stage is *implementation*. The primary purpose of a model is to interactively aid in the decision-making process. The model should never *replace* the decision maker. Often a "frank-factor" based on judgment and experience needs to be applied to the model solution before making policy decisions. Also, a model should be treated as a "living" entity that needs to be nurtured over time, i.e., model parameters, assumptions, and restrictions should be periodically revisited in order to keep the model current, relevant, and valid.

We describe several problems that can be formulated as linear programs. The purpose is to exhibit the varieties of problems that can be recognized and expressed in precise mathematical terms as linear programs.

#### **Feed Mix Problem**

An agricultural mill manufactures feed for chickens. This is done by mixing several ingredients, such as corn, limestone, or alfalfa. The mixing is to be done in such a way that the feed meets certain levels for different types of nutrients, such as protein, calcium, carbohydrates, and vitamins. To be more specific, suppose that *n* ingredients j = 1, ..., n and *m* nutrients i = 1, ..., m are considered. Let the unit cost of ingredient *j* be  $c_j$  and let the amount of ingredient *j* to be used be  $x_j$ . The cost is therefore  $\sum_{j=1}^{n} c_j x_j$ . If the amount of the final product needed is *b*, then we must have  $\sum_{j=1}^{n} x_j = b$ . Further suppose that  $a_{ij}$  is the amount of nutrient *i* present in a unit of ingredient *j*, and that the acceptable lower and upper limits of nutrient *i* in a unit of the chicken feed are  $\ell'_i$  and  $u'_i$ , respectively. Therefore, we

must have the constraints  $\ell'_i b \leq \sum_{j=1}^n a_{ij} x_j \leq u'_i b$  for i = 1,..., m. Finally, because of shortages, suppose that the mill cannot acquire more than  $u_j$  units of ingredient *j*. The problem of mixing the ingredients such that the cost is minimized and the restrictions are met can be formulated as follows:

$$\begin{array}{rcrcrcrcrc} \text{Minimize} & c_{1}x_{1} & + & c_{2}x_{2} & + \cdots + & c_{n}x_{n} \\ \text{subject to} & x_{1} & + & x_{2} & + \cdots + & x_{n} & = & b \\ & b\ell_{1}' \leq a_{11}x_{1} & + & a_{12}x_{2} & + \cdots + & a_{1n}x_{n} & \leq & bu_{1}' \\ & b\ell_{2}' \leq a_{21}x_{1} & + & a_{22}x_{2} & + \cdots + & a_{2n}x_{n} & \leq & bu_{2}' \\ & \vdots & & \vdots & & \vdots & & \vdots \\ & b\ell_{m}' \leq a_{m1}x_{1} & + & a_{m2}x_{2} & + \cdots + & a_{mn}x_{n} & \leq & bu_{m}' \\ & & & 0 \leq x_{1} & \leq & u_{1} \\ & & & 0 \leq x_{2} & \leq & u_{2} \\ & & & \vdots \\ & & & & 0 \leq x_{n} & \leq & u_{n}. \end{array}$$

#### **Production Scheduling: An Optimal Control Problem**

A company wishes to determine the production rate over the planning horizon of the next T weeks such that the known demand is satisfied and the total production and inventory cost is minimized. Let the known demand rate at time t be g(t), and similarly, denote the production rate and inventory at time t by x(t) and y(t), respectively. Furthermore, suppose that the initial inventory at time 0 is  $y_0$  and that the desired inventory at the end of the planning horizon is  $y_T$ . Suppose that the inventory cost is proportional to the units in storage, so that the inventory cost is given by  $c_1 \int_0^T y(t) dt$  where  $c_1 > 0$  is known. Also, suppose that the production cost is proportional to the rate of production, and is therefore given by  $c_2 \int_0^T x(t) dt$ . Then the total cost is  $\int_0^T [c_1 y(t) + c_2 x(t)] dt$ . Also note that the inventory at any time is given according to the relationship

$$y(t) = y_0 + \int_0^t [x(\tau) - g(\tau)] d\tau$$
, for  $t \in [0, T]$ .

Suppose that no backlogs are allowed; that is, all demand must be satisfied. Furthermore, suppose that the present manufacturing capacity restricts the production rate so that it does not exceed  $b_1$  at any time. Also, assume that the available storage restricts the maximum inventory to be less than or equal to  $b_2$ . Hence, the production scheduling problem can be stated as follows:

Minimize 
$$\int_0^T [c_1 y(t) + c_2 x(t)] dt$$
  
subject to  $y(t) = y_0 + \int_0^t [x(\tau) - g(\tau)] d\tau$ , for  $t \in [0,T]$   
 $y(T) = y_T$   
 $0 \le x(t) \le b_1$ , for  $t \in [0,T]$   
 $0 \le y(t) \le b_2$ , for  $t \in [0,T]$ .

The foregoing model is a linear control problem, where the *control variable* is the production rate x(t) and the *state variable* is the inventory level y(t). The

problem can be approximated by a linear program by discretizing the continuous variables x and y. First, the planning horizon [0, T] is divided into n smaller periods  $[0, \Delta], [\Delta, 2\Delta], ..., [(n - 1)\Delta, n\Delta]$ , where  $n\Delta = T$ . The production rate, the inventory, and the demand rate are assumed constant over each period. In particular, let the production rate, the inventory, and the demand rate in period j be  $x_j$ ,  $y_j$ , and  $g_j$ , respectively. Then, the production scheduling problem can be approximated by the following linear program (why?).

$$\begin{array}{ll} \text{Minimize} & \sum\limits_{j=1}^n (c_1 \Delta) y_j + \sum\limits_{j=1}^n (c_2 \Delta) x_j \\ \text{subject to} & y_j = y_{j-1} + (x_j - g_j) \Delta, \quad j = 1, ..., n \\ & y_n = y_T \\ & 0 \le x_j \le b_1, \qquad j = 1, ..., n \\ & 0 \le y_j \le b_2, \qquad j = 1, ..., n. \end{array}$$

#### **Cutting Stock Problem**

A manufacturer of metal sheets produces rolls of standard fixed width w and of standard length  $\ell$ . A large order is placed by a customer who needs sheets of width w and varying lengths. In particular,  $b_i$  sheets with length  $\ell_i$  and width w for i = 1, ..., m are ordered. The manufacturer would like to cut the standard rolls in such a way as to satisfy the order and to minimize the waste. Because scrap pieces are useless to the manufacturer, the objective is to minimize the number of rolls needed to satisfy the order. Given a standard sheet of length  $\ell$ , there are many ways of cutting it. Each such way is called a *cutting pattern*. The *j*th cutting pattern is characterized by the column vector  $\mathbf{a}_j$  where the *i*th component of  $\mathbf{a}_j$ , namely  $a_{ij}$ , is a nonnegative integer denoting the number of sheets of length  $\ell = 10$  meters and that sheets of lengths 1.5, 2.5, 3.0, and 4.0 meters are needed. The following are typical cutting patterns:

$$\mathbf{a}_1 = \begin{bmatrix} 3\\2\\0\\0 \end{bmatrix}, \qquad \mathbf{a}_2 = \begin{bmatrix} 0\\4\\0\\0 \end{bmatrix}, \qquad \mathbf{a}_3 = \begin{bmatrix} 0\\0\\3\\0 \end{bmatrix}, \dots$$

Note that the vector  $\mathbf{a}_j$  represents a cutting pattern if and only if  $\sum_{i=1}^n a_{ij} \ell_i \le \ell$ and each  $a_{ij}$  is a nonnegative integer. The number of cutting patterns *n* is finite. If we let  $x_j$  be the number of standard rolls cut according to the *j*th pattern, the problem can be formulated as follows:

Minimize 
$$\sum_{j=1}^{n} x_{j}$$
  
subject to 
$$\sum_{j=1}^{n} a_{ij} x_{j} \ge b_{i}, \qquad i = 1,...,m$$
$$x_{j} \ge 0, \qquad j = 1,...,n$$
$$x_{i} \text{ integer}, \qquad j = 1,...,n.$$

If the integrality requirement on the  $x_i$ -variables is dropped, the problem is a

linear program. Of course, the difficulty with this problem is that the number of possible cutting patterns n is very large, and also, it is not computationally feasible to enumerate each cutting pattern and its column  $\mathbf{a}_i$  beforehand. The

decomposition algorithm of Chapter 7 is particularly suited to solve this problem, where a new cutting pattern is generated at each iteration (see also Exercise 7.28). In Section 6.7 we suggest a method for handling the integrality requirements.

#### The Transportation Problem

The Brazilian coffee company processes coffee beans into coffee at *m* plants. The coffee is then shipped every week to *n* warehouses in major cities for retail, distribution, and exporting. Suppose that the unit shipping cost from plant *i* to warehouse *j* is  $c_{ij}$ . Furthermore, suppose that the production capacity at plant *i* is *a_i* and that the demand at warehouse *j* is *b_j*. It is desired to find the production–shipping pattern  $x_{ij}$  from plant *i* to warehouse *j*, *i* = 1,..., *m*, *j* = 1,..., *n*, which minimizes the overall shipping cost. This is the well–known *transportation problem*. The essential elements of the problem are shown in the network of Figure 1.2. The transportation problem can be formulated as the

following linear program:

#### **Capital Budgeting Problem**

A municipal construction project has funding requirements over the next four years of \$2 million, \$4 million, \$8 million, and \$5 million, respectively. Assume that all of the money for a given year is required at the beginning of the year.

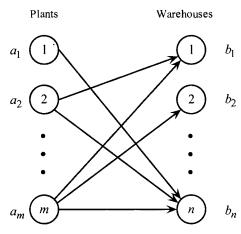


Figure 1.2. The transportation problem.

The city intends to sell exactly enough long-term bonds to cover the project funding requirements, and all of these bonds, regardless of when they are sold, will be paid off (*mature*) on the same date in a distant future year. The long-term bond market interest rates (that is, the costs of selling bonds) for the next four years are projected to be 7 percent, 6 percent, 6.5 percent, and 7.5 percent, respectively. Bond interest paid will commence one year after the project is complete and will continue for 20 years, after which the bonds will be paid off. During the same period, the short-term interest rates on time deposits (that is, what the city can earn on deposits) are projected to be 6 percent, 5.5 percent, and 4.5 percent, respectively (the city will clearly not invest money in short-term deposits during the fourth year). What is the city's optimal strategy for selling bonds and depositing funds in time accounts in order to complete the construction project?

To formulate this problem as a linear program, let  $x_j$ , j = 1,...,4, be the amount of bonds sold at the beginning of each year *j*. When bonds are sold, some of the money will immediately be used for construction and some money will be placed in short-term deposits to be used in later years. Let  $y_j$ , j = 1,...,3, be the

money placed in time deposits at the beginning of year *j*. Consider the beginning of the first year. The amount of bonds sold minus the amount of time deposits made will be used for the funding requirement at that year. Thus, we may write

$$x_1 - y_1 = 2.$$

We could have expressed this constraint as  $\geq$ . However, it is clear in this case that any excess funds will be deposited so that equality is also acceptable.

Consider the beginning of the second year. In addition to bonds sold and time deposits made, we also have time deposits plus interest becoming available from the previous year. Thus, we have

$$1.06y_1 + x_2 - y_2 = 4.$$

#### Introduction

The third and fourth constraints are constructed in a similar manner.

Ignoring the fact that the amounts occur in different years (that is, the time value of money), the unit cost of selling bonds is 20 times the interest rate. Thus, for bonds sold at the beginning of the first year we have  $c_1 = 20(0.07)$ . The other cost coefficients are computed similarly.

Accordingly, the linear programming model is given as follows:

```
Minimize 20(0.07) x_1 + 20(0.06) x_2 + 20(0.065) x_3 + 20(0.075) x_4

subject to x_1 - y_1 = 2

1.06 y_1 + x_2 - y_2 = 4

1.055 y_2 + x_3 - y_3 = 8

1.045 y_3 + x_4 = 5

x_1, x_2, x_3, x_4, y_1, y_2, y_3 \ge 0.
```

#### **Tanker Scheduling Problem**

A shipline company requires a fleet of ships to service requirements for carrying cargo between six cities. There are four specific routes that must be served daily. These routes and the number of ships required for each route are as follows:

ROUTE #	ORIGIN	DESTINATION	NUMBER OF SHIPS PER DAY NEEDED
1	Dhahran	New York	3
2	Marseilles	Istanbul	2
3	Naples	Mumbai	1
4	New York	Marseilles	1

All cargo is compatible, and therefore only one type of ship is needed. The travel time matrix between the various cities is shown.

	NAPLES	MARSEILLES	ISTANBUL	NEW YORK	DHAHRAN	MUMBAI	
Naples	0	1	2	14	7	7	
Marseilles	1	0	3	13	8	8	
Istanbul	2	3	0	15	5	5	t _{ij} matrix (days)
New York	14	13	15	0	17	20	ij matrix (days)
Dhahran	7	8	5	17	0	3	
Mumbai	7	8	5	20	3	0	

It takes one day to off-load and one day to on-load each ship. How many ships must the shipline company purchase?

In addition to nonnegativity restrictions, there are two types of constraints that must be maintained in this problem. First, we must ensure that ships coming off of some route get assigned to some (other) route. Second, we must ensure that each route gets its required number of ships per day. Let  $x_{ij}$  be the number

of ships per day coming off of route *i* and assigned to route *j*. Let  $b_i$  represent the number of ships per day required on route *i*.

To ensure that ships from a given route get assigned to other routes, we write the constraint

$$\sum_{j=1}^{4} x_{ij} = b_i, \qquad i = 1, \dots, 4.$$

To ensure that a given route gets its required number of ships, we write the constraint

$$\sum_{k=1}^{4} x_{ki} = b_i, \qquad i = 1, \dots, 4.$$

Computing the cost coefficients is a bit more involved. Since the objective is to minimize the total number of ships, let  $c_{ii}$  be the number of ships required to

ensure a continuous daily flow of one ship coming off of route *i* and assigned to route *j*. To illustrate the computation of these  $c_{ij}$  -coefficients, consider  $c_{23}$ . It

takes one day to load a ship at Marseilles, three days to travel from Marseilles to Istanbul, one day to unload cargo at Istanbul, and two days to head from Istanbul to Naples—a total of seven days. This implies that seven ships are needed to ensure that one ship will be assigned daily from route 2 to route 3 (why?). In particular, one ship will be on–loading at Marseilles, three ships en route from Marseilles to Istanbul, one ship off–loading at Istanbul, and two ships en route from Istanbul to Naples.

In general,  $c_{ii}$  is given as follows:

- $c_{ii}$  = one day for on-loading + number of days for transit on route i
  - + one day for off-loading
  - + number of days for travel from the destination of route *i* to the origin of route *j*.

Therefore, the tanker scheduling problem can be formulated as follows:

Minimize 
$$36x_{11} + 32x_{12} + 33x_{13} + 19x_{14} + 10x_{21} + 8x_{22} + 7x_{23}$$
  
+ $20x_{24} + 12x_{31} + 17x_{32} + 16x_{33} + 29x_{34} + 23x_{41}$   
+ $15x_{42} + 16x_{43} + 28x_{44}$   
subject to  $\sum_{j=1}^{4} x_{ij} = b_i$ ,  $i = 1, 2, 3, 4$   
 $\sum_{k=1}^{4} x_{ki} = b_i$ ,  $i = 1, 2, 3, 4$   
 $x_{ij} \ge 0$ ,  $i, j = 1, 2, 3, 4$ ,

where  $b_1 = 3$ ,  $b_2 = 2$ ,  $b_3 = 1$ , and  $b_4 = 1$ .

It can be easily seen that this is another application of the transportation problem (it is instructive for the reader to form the origins and destinations of the corresponding transportation problem).

#### **Multiperiod Coal Blending and Distribution Problem**

A southwest Virginia coal company owns several mines that produce coal at different given rates, and having known quality (ash and sulfur content) specifications that vary over mines as well as over time periods at each mine. This coal needs to be shipped to silo facilities where it can be possibly subjected to a beneficiation (cleaning) process, in order to partially reduce its ash and sulfur content to a desired degree. The different grades of coal then need to be blended at individual silo facilities before being shipped to customers in order to satisfy demands for various quantities having stipulated quality specifications. The aim is to determine optimal schedules over a multiperiod time horizon for shipping coal from mines to silos, cleaning and blending the coal at the silos, and distributing the coal to the customers, subject to production capacity, storage, material flow balance, shipment, and quality requirement restrictions, so as to satisfy the demand at a minimum total cost, including revenues due to rebates for possibly shipping coal to customers that is of a better quality than the minimum acceptable specified level.

Suppose that this problem involves i = 1,..., m mines, j = 1,..., J silos, k = 1,..., K customers, and that we are considering  $t = 1,..., T (\ge 3)$  time periods. Let  $p_{it}$  be the production (in tons of coal) at mine *i* during period *t*, and let  $a_{it}$  and  $s_{it}$  respectively denote the ash and sulfur percentage content in the coal produced at mine *i* during period *t*. Any excess coal not shipped must be stored at the site of the mine at a per-period storage cost of  $c_i^M$  per ton at mine *i*, where the capacity of the storage facility at mine *i* is given by  $M_i$ .

Let  $A_{l}$  denote the permissible flow transfer arcs (i, j) from mine *i* to silo *j*, and let  $F_{i}^{1} = \{j : (i, j) \in A_{l}\}$  and  $R_{j}^{1} = \{i : (i, j) \in A_{l}\}$ . The transportation cost per ton from mine *i* to silo *j* is denoted by  $c_{ij}^{1}$ , for each  $(i, j) \in A_{l}$ . Each silo *j* has a storage capacity of  $S_{j}$ , and a per-ton storage cost of  $c_{j}^{S}$ , per period. Assume that at the beginning of the time horizon, there exists an initial amount of  $q_{j}^{0}$  tons of coal stored at silo *j*, having an ash and sulfur percentage content of  $a_{j}^{0}$  and  $s_{j}^{0}$ , respectively. Some of the silos are equipped with beneficiation or cleaning facilities, where any coal coming from mine *i* to such a silo *j* is cleaned at a cost of  $c_{ij}^{B}$  per ton, resulting in the ash and sulfur content being respectively attenuated by a factor of  $\beta_{ij} \in (0,1]$  and  $\gamma_{ij} \in (0,1]$ , and the total weight being thereby attenuated by a factor of  $\alpha_{ij} \in (0,1]$  (hence, for one ton input, the

output is  $\alpha_{ij}$  tons, which is then stored for shipment). Note that for silos that do not have any cleaning facilities, we assume that  $c_{ij}^B = 0$ , and  $\alpha_{ij} = \beta_{ij} = \gamma_{ij} = 1$ .

Let  $A_2$  denote the feasible flow transfer arcs (j, k) from silo j to customer k, and let  $F_i^2 = \{k : (j,k) \in A_2\}$ , and  $R_k^2 = \{j : (j,k) \in A_2\}$ . The transporttation cost per ton from silo j to customer k is denoted by  $c_{ik}^2$ , for each  $(j,k) \in$  $A_2$ . Additionally, if  $t_1$  is the time period for a certain mine to silo shipment (assumed to occur at the beginning of the period), and  $t_2$  is the time period for a continuing silo to customer shipment (assumed to occur at the end of the period), then the shipment lag between the two coal flows is given by  $t_2 - t_1$ . A maximum of a three-period shipment lag is permitted between the coal production at any mine and its ultimate shipment to customers through any silo, based on an estimate of the maximum clearance time at the silos. (Actual shipment times from mines to silos are assumed to be negligible.) The demand placed (in tons of coal) by customer k during period t is given by  $d_{kt}$ , with ash and sulfur percentage contents being respectively required to lie in the intervals defined by the lower and upper limits  $[\ell_{kt}^a, u_{kt}^a]$  and  $[\ell_{kt}^s, u_{kt}^s]$ . There is also a revenue earned of  $r_{kt}$  per-ton per-percentage point that falls below the maximum specified percentage  $u_{kt}^a$  of ash content in the coal delivered to customer k during period t.

To model this problem, we first define a set of principal decision variables as  $y_{ijt}^{k\tau}$  = amount (tons) of coal shipped from mine *i* to silo *j* in period t, with continued shipment to customer k in period  $\tau$  (where  $\tau = t, t + 1, t + 2$ , based on the three-period shipment lag restriction), and  $y_{ik\tau}^0$  = amount (tons) of coal that is in initial storage at silo j, which is shipped to customer k in period  $\tau$  (where  $\tau = 1, 2, 3$ , based on a three period dissipation limit). Controlled by these principal decisions, there are four other auxiliary decision variables defined as follows:  $x_{i\delta}^M =$  slack variable that represents the amount (tons) of coal remaining in storage at mine *i* during period  $\delta$ ;  $x_{i\delta}^S$  = accumulated storage amount (tons) of coal in silo j during period  $\delta$ ;  $z_{k\tau}^{a}$  = percentage ash content in the blended coal that is ultimately delivered to customer k in period  $\tau$ , and  $z_{k\tau}^s =$ percentage sulfur content in the blended coal that is ultimately delivered to customer k in period  $\tau$ . The linear programming model is then given as follows, where the objective function records the transportation, cleaning, and storage costs, along with the revenue term over the horizon  $1, \ldots, T$  of interest. The respective sets of constraints represent the flow balance at the mines, storage capacity restrictions at the mines, flow balance at the silos, storage capacity restrictions at the silos, the dissipation of the initial storage at the silos, the

#### Introduction

demand satisfaction constraints, the ash content identities, the quality bound specifications with respect to the ash content, the sulfur content identities, the quality bound specifications with respect to the sulfur content, and the remaining logical nonnegativity restrictions. (All undefined variables and summation terms are assumed to be zero. Also, see Exercises 1.19–1.21.)

$$\begin{split} \text{Minimize} \quad & \sum_{j=1}^{J} \sum_{i \in R_{j}^{1}} \sum_{k \in F_{j}^{2}} \sum_{t=1}^{T} \sum_{r=t}^{\min\{t+2,T\}} [c_{ij}^{1} + c_{ij}^{B} + c_{jk}^{2}] \\ & + (\tau - t + 1)c_{j}^{S}]y_{ijt}^{k\tau} + \sum_{i=1}^{m} \sum_{\delta=1}^{T} c_{i}^{M} x_{i\delta}^{M} \\ & + \sum_{j=1}^{J} \sum_{k \in F_{j}^{2}} \sum_{\tau=1}^{3} c_{jk}^{2} y_{jk\tau}^{0} + \sum_{j=1}^{J} \sum_{i=1}^{3} c_{j}^{S} [q_{j}^{0} - \sum_{\tau < t} \sum_{k \in F_{j}^{2}} y_{jk\tau}^{0}] \\ & - \sum_{k=1}^{K} \sum_{\tau=1}^{T} (u_{k\tau}^{a} - z_{k\tau}^{a}) d_{k\tau} r_{k\tau} \\ \text{subject to} \quad & \sum_{t=1}^{\delta} p_{it} - \sum_{j \in F_{t}^{1}} \sum_{t=1}^{\delta} \sum_{k \in F_{j}^{2}} \sum_{\tau=t}^{t+2} y_{ijt}^{k\tau} = x_{i\delta}^{M}, \\ & i = 1, ..., m, \delta = 1, ..., T \\ & 0 \le x_{i\delta}^{M} \le M_{i}, \quad i = 1, ..., m, \delta = 1, ..., T \\ & \sum_{i \in R_{j}^{1}} \sum_{k \in F_{j}^{2}} \sum_{t=max\{l, \delta-2\}} \sum_{\tau=0}^{t+2} \alpha_{ij} y_{ijt}^{k\tau} \\ & + [q_{j}^{0} - \sum_{k \in F_{j}^{2}} \sum_{\tau=1}^{\min\{\delta-1,3\}} y_{jk\tau}^{0}] = x_{j\delta}^{S}, \\ & j = 1, ..., J, \delta = 1, ..., T \\ & 0 \le x_{j\delta}^{S} \le S_{j}, \quad j = 1, ..., J, \delta = 1, ..., T \\ & \sum_{k \in F_{j}^{2}} \sum_{\tau=1}^{3} y_{jk\tau}^{0} = q_{j}^{0}, j = 1, ..., J, \delta = 1, ..., T \\ & \sum_{k \in F_{j}^{2}} \sum_{\tau=1}^{3} y_{jk\tau}^{0} = q_{j}^{0}, j = 1, ..., J, \delta = 1, ..., T \\ & \sum_{j \in R_{k}^{2}} \sum_{i \in R_{j}^{1}} \sum_{t=max\{l, \tau-2\}} \alpha_{ij} y_{ijt}^{k\tau} + \sum_{j \in R_{k}^{2}} y_{jk\tau}^{0} = d_{k\tau}, \\ & k = 1, ..., K, \tau = 1, ..., T \\ & z_{k\tau}^{a} d_{k\tau} = \sum_{j \in R_{k}^{2}} \sum_{i \in R_{j}^{1}} \sum_{t=max\{l, \tau-2\}} \alpha_{ij} y_{ijt}^{k\tau} + \sum_{j \in R_{k}^{2}} a_{j}^{0} y_{jk\tau}^{0}, \\ & k = 1, ..., K, \tau = 1, ..., T \\ & k = 1, ..., K, \tau = 1, ..., T \end{cases}$$

$$\begin{split} z_{k\tau}^{s}d_{k\tau} &= \sum_{j \in R_{k}^{2}} \sum_{i \in R_{j}^{1}} \sum_{t=\max\{1,\tau-2\}}^{\tau} s_{it}\gamma_{ij}y_{ijt}^{k\tau} + \sum_{j \in R_{k}^{2}} s_{j}^{0}y_{jk\tau}^{0}, \\ &\quad k = 1, \dots, K, \tau = 1, \dots, T \\ \ell_{k\tau}^{s} &\leq z_{k\tau}^{s} \leq u_{k\tau}^{s}, \ k = 1, \dots, K, \tau = 1, \dots, T \\ y_{ijt}^{k\tau} &\geq 0, (i,j) \in A_{1}, t = 1, \dots, T, k = 1, \dots, K, \ \tau = t, \dots, t + 2, \\ y_{jk\tau}^{0} &\geq 0, (j,k) \in A_{2}, \tau = 1, 2, 3. \end{split}$$

#### **1.3 GEOMETRIC SOLUTION**

We describe here a geometric procedure for solving a linear programming problem. Even though this method is only suitable for very small problems, it provides a great deal of insight into the linear programming problem. To be more specific, consider the following problem:

Note that the feasible region consists of all vectors x satisfying Ax = b and  $x \ge b$ 0. Among all such points, we wish to find a point having a minimal value of cx. Note that points having the same objective value z satisfy the equation  $\mathbf{cx} = z$ , that is,  $\sum_{j=1}^{n} c_j x_j = z$ . Since z is to be minimized, then the plane (line in a two-dimensional space)  $\sum_{j=1}^{n} c_j x_j = z$  must be moved parallel to itself in the direction that minimizes the objective the most. This direction is -c, and hence the plane is moved in the direction of -c as much as possible, while maintaining contact with the feasible region. This process is illustrated in Figure 1.3. Note that as the optimal point  $\mathbf{x}^*$  is reached, the line  $c_1x_1 + c_2x_2 = z^*$ , where  $z^* =$  $c_1 x_1^* + c_2 x_2^*$ , cannot be moved farther in the direction  $-\mathbf{c} = (-c_1, -c_2)$ , because this will only lead to points outside the feasible region. In other words, one cannot move from  $\mathbf{x}^*$  in a direction that makes an acute angle with  $-\mathbf{c}$ , i.e., a direction that reduces the objective function value, while remaining feasible. We therefore conclude that  $\mathbf{x}^*$  is indeed an optimal solution. Needless to say, for a maximization problem, the plane  $\mathbf{cx} = z$  must be moved as much as possible in the direction **c**, while maintaining contact with the feasible region.

The foregoing process is convenient for problems having two variables and is obviously impractical for problems with more than three variables. It is worth noting that the optimal point  $\mathbf{x}^*$  in Figure 1.3 is one of the five corner points that are called *extreme points*. We shall show in Section 3.1 that if a linear program in standard or canonical form has a finite optimal solution, then it has an optimal corner (or extreme) point solution.

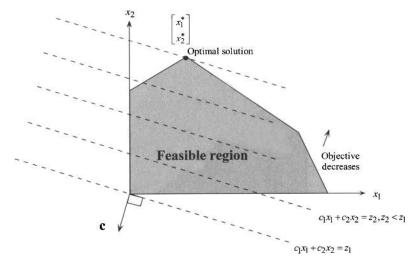


Figure 1.3. Geometric solution.

#### Example 1.2

Minimize	$-x_1$	_	$3x_2$		
subject to	$x_1$	+	$x_2^-$	$\leq$	6
	$-x_1$	+	$2x_2$	$\leq$	8
	$x_{l}$ ,		$x_2^-$	$\geq$	0.

The feasible region is illustrated in Figure 1.4. For example, consider the second constraint. The equation associated with this constraint is  $-x_1 + 2x_2 = 8$ . The gradient or the partial derivative vector of the linear function  $-x_1 + 2x_2$  is  $\begin{bmatrix} -1\\ 2 \end{bmatrix}$ . Hence,  $-x_1 + 2x_2$  increases in any direction making an acute angle with  $\begin{bmatrix} -1\\ 2 \end{bmatrix}$ , and decreases in any direction making an acute  $angle \begin{bmatrix} 1\\ -2 \end{bmatrix}$ . Consequently, the region feasible to  $-x_1 + 2x_2 \le 8$  relative to the equation  $-x_1 + 2x_2 = 8$  is as shown in Figure 1.4 and encompasses points having decreasing values of  $-x_1 + 2x_2$  from the value 8. (Alternatively, this region may be determined relative to the equation  $-x_1 + 2x_2 = 8$  by testing the feasibility of a point, for example, the origin.) Similarly, the region feasible to the first quadrant. The equations  $-x_1 - 3x_2 = z$ , for different values of z, are called the *objective contours* and are represented by dotted lines in Figure 1.4. In particular

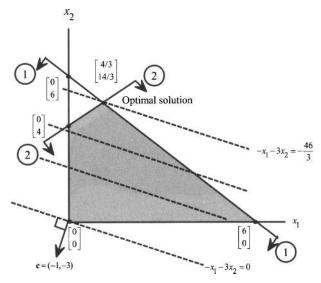


Figure 1.4. Numerical example.

the contour  $-x_1 - 3x_2 = z = 0$  passes through the origin. We move onto lower valued contours in the direction  $-\mathbf{c} = (1, 3)$  as much as possible until the optimal point (4/3, 14/3) is reached.

In this example we had a unique optimal solution. Other cases may occur depending on the problem structure. All possible cases that may arise are summarized below (for a minimization problem).

- 1. Unique Optimal Solution. If the optimal solution is unique, then it occurs at an extreme point. Figures 1.5a and b show a unique optimal solution. In Figure 1.5a the feasible region is *bounded*; that is, there is a ball of finite radius centered at, say, the origin that contains the feasible region. In Figure 1.5b the feasible region is not bounded. In each case, however, a finite unique optimal solution is obtained.
- 2. Alternative Optimal Solutions. This case is illustrated in Figure 1.6. Note that in Figure 1.6a the feasible region is bounded. The two corner points  $\mathbf{x}_1^*$  and  $\mathbf{x}_2^*$  are optimal, as well as any point on the line segment joining them. In Figure 1.6b the feasible region is unbounded but the optimal objective is finite. Any point on the "ray" with vertex  $\mathbf{x}^*$  in Figure 1.6b is optimal. Hence, the optimal solution set is unbounded.

In both cases (1) and (2), it is instructive to make the following observation. Pick an optimal solution  $\mathbf{x}^*$  in Figure 1.5 or 1.6, corner point or not. Draw the normal vectors to the constraints passing through  $\mathbf{x}^*$  pointing in the outward direction with respect to the feasible region. Also, construct the vector  $-\mathbf{c}$  at  $\mathbf{x}^*$ . Note that the

"cone" spanned by the normals to the constraints passing through  $\mathbf{x}^*$  contains the vector  $-\mathbf{c}$ . This is in fact the necessary and sufficient condition for  $\mathbf{x}^*$  to be optimal, and will be formally established later. Intuitively, when this condition occurs, we can see that there is no direction along which a motion is possible that would improve the objective function while remaining feasible. Such a direction would have to make an acute angle with  $-\mathbf{c}$  to improve the objective value and simultaneously make an angle  $\geq 90^\circ$  with respect to each of the normals to the constraints passing through  $\mathbf{x}^*$  in order to maintain feasibility for some step length along this direction.

- feasibility for some step length along this direction. This is impossible at any optimal solution, although it is possible at any nonoptimal solution.
- 3. Unbounded Optimal Objective Value. This case is illustrated in Figure 1.7 where both the feasible region and the optimal objective value are unbounded. For a minimization problem, the plane  $\mathbf{cx} = z$  can be moved in the direction  $-\mathbf{c}$  indefinitely while always intersecting with the feasible region. In this case, the optimal objective value is unbounded (with value  $-\infty$ ) and no optimal solution exists.

Examining Figure 1.8, it is clear that there exists no point  $(x_1, x_2)$  satisfying these inequalities. The problem is said to be *infeasible*, *inconsistent*, or with an *empty feasible region*. Again, we say that *no optimal solution exists* in this case.

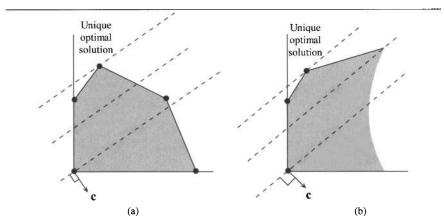


Figure 1.5. Unique optimal solution: (a) Bounded region. (b) Unbounded region.

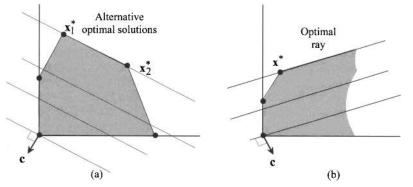


Figure 1.6. Alternative optima: (a) Bounded region. (b) Unbounded region.

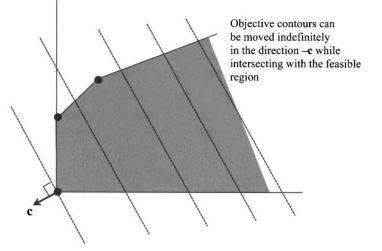


Figure 1.7. Unbounded optimal objective value.

4. *Empty Feasible Region*. In this case, the system of equations and/or inequalities defining the feasible region is *inconsistent*. To illustrate, consider the following problem:

## **1.4 THE REQUIREMENT SPACE**

The linear programming problem can be interpreted and solved geometrically in another space, referred to as the requirement space.

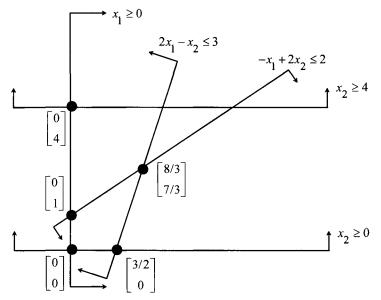


Figure 1.8. An example of an empty feasible region.

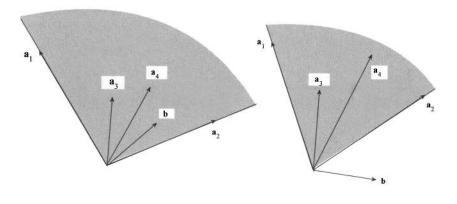
## **Interpretation of Feasibility**

Consider the following linear programming problem in standard form:

where **A** is an  $m \times n$  matrix whose *j*th column is denoted by  $\mathbf{a}_j$ . The problem can be rewritten as follows:

Minimize 
$$\sum_{j=1}^{n} c_j x_j$$
  
subject to  $\sum_{j=1}^{n} \mathbf{a}_j x_j = \mathbf{b}$   
 $x_j \ge 0, \qquad j = 1,...,n$ .

Given the vectors  $\mathbf{a}_1, \mathbf{a}_2, ..., \mathbf{a}_n$ , we wish to find nonnegative scalars  $x_1, x_2, ..., x_n$ such that  $\sum_{j=1}^{n} \mathbf{a}_j x_j = \mathbf{b}$  and such that  $\sum_{j=1}^{n} c_j x_j$  is minimized. Note, however, that the collection of vectors of the form  $\sum_{j=1}^{n} \mathbf{a}_j x_j$ , where  $x_1, x_2, ..., x_n \ge 0$ , is the cone generated by  $\mathbf{a}_1, \mathbf{a}_2, ..., \mathbf{a}_n$  (see Figure 1.9). Thus, the problem has a feasible solution if and only if the vector **b** belongs to this cone. Since the vector **b** usually reflects requirements to be satisfied, Figure 1.9 is referred to as illustrating the *requirement space*.



(a) (b) Figure 1.9. Interpretation of feasibility in the requirement space: (a) Feasible region is not empty. (b) Feasible region is empty.

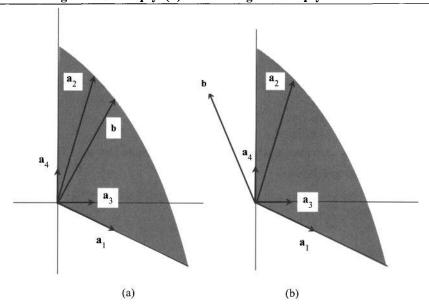


Figure 1.10. Illustration of the requirement space: (a) System 1 is feasible. (b) System 2 is inconsistent.

#### Introduction

#### Example 1.3

System 2:

Consider the following two systems: System 1:

$$2x_{1} + x_{2} + x_{3} = 2$$
  

$$-x_{1} + 3x_{2} + x_{4} = 3$$
  

$$x_{1}, x_{2}, x_{3}, x_{4} \ge 0$$
  

$$2x_{1} + x_{2} + x_{3} = -1$$
  

$$-x_{1} + 3x_{2} + x_{4} = 2$$
  

$$x_{1}, x_{2}, x_{3}, x_{4} \ge 0$$

Figure 1.10 shows the requirement space of both systems. For System 1, the vector **b** belongs to the cone generated by the vectors  $\begin{bmatrix} 2 \\ -1 \end{bmatrix}$ ,  $\begin{bmatrix} 1 \\ 3 \end{bmatrix}$ ,  $\begin{bmatrix} 1 \\ 0 \end{bmatrix}$ , and

 $\begin{bmatrix} 0\\1 \end{bmatrix}$ , and hence admits feasible solutions. For the second system, **b** does not belong to the corresponding cone and the system is then inconsistent.

#### The Requirement Space and Inequality Constraints

We now illustrate the interpretation of feasibility for the inequality case. Consider the following inequality system:

$$\sum_{j=1}^{n} \mathbf{a}_{j} x_{j} \leq \mathbf{b}$$
$$x_{j} \geq 0, \quad j = 1, \dots, n.$$

Note that the collection of vectors  $\sum_{j=1}^{n} \mathbf{a}_{j} x_{j}$ , where  $x_{j} \ge 0$  for j = 1,...,n, is the cone generated by  $\mathbf{a}_{1}, \mathbf{a}_{2}, ..., \mathbf{a}_{n}$ . If a feasible solution exists, then this cone must intersect the collection of vectors that are less than or equal to the requirement vector **b**. Figure 1.11 shows both a feasible system and an infeasible system.

#### Optimality

We have seen that the system  $\sum_{j=1}^{n} \mathbf{a}_{j} x_{j} = \mathbf{b}$  and  $x_{j} \ge 0$  for j = 1,..., n is feasible if and only if **b** belongs to the cone generated by  $\mathbf{a}_{1}, \mathbf{a}_{2}, ..., \mathbf{a}_{n}$ . The variables  $x_{1}, x_{2}, ..., x_{n}$  must be chosen so that feasibility is satisfied and  $\sum_{j=1}^{n} c_{j} x_{j}$  is minimized. Therefore, the linear programming problem can be stated as follows. Find nonnegative  $x_{1}, x_{2}, ..., x_{n}$  such that

$$\begin{bmatrix} c_1 \\ \mathbf{a}_1 \end{bmatrix} x_1 + \begin{bmatrix} c_2 \\ \mathbf{a}_2 \end{bmatrix} x_2 + \dots + \begin{bmatrix} c_n \\ \mathbf{a}_n \end{bmatrix} x_n = \begin{bmatrix} z \\ \mathbf{b} \end{bmatrix},$$

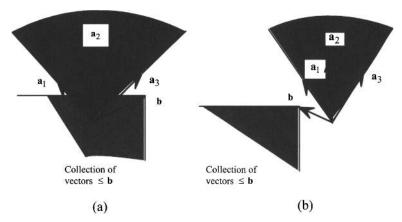


Figure 1.11. Requirement space and inequality constraints: (a) System is feasible. (b) System is infeasible.

where the objective z is to be minimized. In other words we seek to represent the vector  $\begin{bmatrix} z \\ b \end{bmatrix}$ , for the smallest possible z, in the cone spanned by the vectors  $\begin{bmatrix} c_1 \\ a_1 \end{bmatrix}$ ,  $\begin{bmatrix} c_2 \\ a_2 \end{bmatrix}$ ,...,  $\begin{bmatrix} c_n \\ a_n \end{bmatrix}$ . The reader should note that the price we must pay for including the objective function explicitly in the requirement space is to increase the dimensionality from m to m + 1.

## Example 1.4

$$\begin{array}{rcl} \text{Minimize} & -2x_1 & -3x_2\\ \text{subject to} & x_1 & +2x_2 & \leq 2\\ & x_1, & x_2 & \geq 0. \end{array}$$

Add the slack variable  $x_3 \ge 0$ . The problem is then to choose  $x_1, x_2, x_3 \ge 0$  such that

$$\begin{bmatrix} -2\\ 1 \end{bmatrix} x_1 + \begin{bmatrix} -3\\ 2 \end{bmatrix} x_2 + \begin{bmatrix} 0\\ 1 \end{bmatrix} x_3 = \begin{bmatrix} z\\ 2 \end{bmatrix},$$

where z is to be minimized. The cone generated by the vectors  $\begin{bmatrix} -2\\1 \end{bmatrix}$ ,  $\begin{bmatrix} -3\\2 \end{bmatrix}$ , and  $\begin{bmatrix} 0\\1 \end{bmatrix}$  is shown in Figure 1.12. We want to choose a vector  $\begin{bmatrix} z\\2 \end{bmatrix}$  in this cone having a minimal value for z. This gives the optimal solution  $z^* = -4$  with  $x_1^* = 2$  (the multiplier associated with  $\begin{bmatrix} -2\\1 \end{bmatrix}$ ) and  $x_2^* = x_3^* = 0$ .

## Example 1.5

Obviously the optimal objective value is unbounded. We illustrate this fact in the requirement space. Subtracting the slack (or surplus) variable  $x_3 \ge 0$ , the problem can be restated as follows: Find  $x_1$ ,  $x_2$ ,  $x_3 \ge 0$  such that

$$\begin{bmatrix} -2\\ 1 \end{bmatrix} x_1 + \begin{bmatrix} -3\\ 2 \end{bmatrix} x_2 + \begin{bmatrix} 0\\ -1 \end{bmatrix} x_3 = \begin{bmatrix} z\\ 2 \end{bmatrix},$$

and such that z is minimized. The cone generated by  $\begin{bmatrix} -2\\1 \end{bmatrix}$ ,  $\begin{bmatrix} -3\\2 \end{bmatrix}$ , and  $\begin{bmatrix} 0\\-1 \end{bmatrix}$  is shown in Figure 1.13. We want to choose  $\begin{bmatrix} z\\2 \end{bmatrix}$  in this cone having the smallest possible value for z. Note that we can find points of the form  $\begin{bmatrix} z\\2 \end{bmatrix}$  in the cone having an arbitrarily small value for z. Therefore, the objective value z can be driven to  $-\infty$ , or it is unbounded.

## **1.5 NOTATION**

Throughout the text, we shall utilize notation that is, insofar as possible, consistent with generally accepted standards for the fields of mathematics and operations research. In this section, we indicate some of the notation that may require special attention, either because of its infrequency of use in the linear programming literature, or else because of the possibility of confusion with other terms.

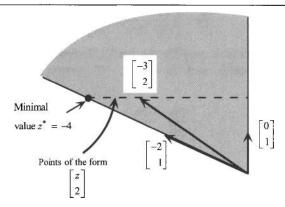
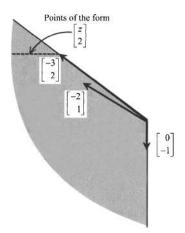


Figure 1.12. Optimal objective value in the requirement space.



#### Figure 1.13. Unbounded optimal objective value in the requirement space.

In Chapter 2, we shall review material on vectors and matrices. We indicate vectors by lowercase, boldface Greek or Roman letters or numerals, such as **a**, **b**, **x**, **1**,  $\lambda$ ; matrices by uppercase, boldface Greek or Roman letters, such as **A**, **B**, **N**,  $\Phi$ ; and all scalars by Greek or Roman letters or numerals that are not boldface, such as *a*, *b*, 1,  $\varepsilon$ . Column vectors are generally denoted by subscripts, such as **a**_j, unless clear in the context. When special emphasis is

required, row vectors are indicated by superscripts, such as  $\mathbf{a}^{i}$ . A superscript t will denote the transpose operation.

In calculus, the partial derivative, indicated by  $\partial z / \partial x$ , represents the rate of change in the variable z with respect to (a unit increase in) the variable x. We shall also utilize the symbol  $\partial z / \partial \mathbf{x}$  to indicate the vector of partial derivatives of z with respect to each element of the vector  $\mathbf{x}$ . That is, if  $\mathbf{x} = (x_1, x_2, ..., x_n)$ , then

$$\frac{\partial z}{\partial \mathbf{x}} = \left(\frac{\partial z}{\partial x_1}, \frac{\partial z}{\partial x_2}, \dots, \frac{\partial z}{\partial x_n}\right).$$

Also, we shall sometimes consider the partial derivative of one vector with respect to another vector, such as  $\partial y / \partial x$ . If  $y = (y_1, y_2, ..., y_m)$  and  $x = (x_1, x_2, ..., x_n)$ , then

-

$$\frac{\partial \mathbf{y}}{\partial \mathbf{x}} = \begin{bmatrix} \frac{\partial y_1}{\partial x_1} & \frac{\partial y_1}{\partial x_2} & \cdots & \frac{\partial y_1}{\partial x_n} \\ \frac{\partial y_2}{\partial x_1} & \frac{\partial y_2}{\partial x_2} & \cdots & \frac{\partial y_2}{\partial x_n} \\ \vdots & \vdots & & \vdots \\ \frac{\partial y_m}{\partial x_1} & \frac{\partial y_m}{\partial x_2} & \cdots & \frac{\partial y_m}{\partial x_n} \end{bmatrix}$$

Note that if z is a function of the vector  $\mathbf{x} = (x_1, x_2, ..., x_n)$ , then  $\partial z / \partial \mathbf{x}$  is called the *gradient* of z.

We shall, when necessary, use (a, b) to refer to the *open interval* a < x < b, and [a, b] to refer to the *closed interval*  $a \le x \le b$ . Finally we shall utilize the standard set operators  $\cup$ ,  $\cap$ ,  $\subset$ , and  $\in$  to refer to union, intersection, set inclusion, and set membership, respectively.

## **EXERCISES**

[1.1] Fred has \$5000 to invest over the next five years. At the beginning of each year he can invest money in one- or two-year time deposits. The bank pays 4 percent interest on one-year time deposits and 9 percent (total) on two-year time deposits. In addition, West World Limited will offer three-year certificates starting at the beginning of the second year. These certificates will return 15 percent (total). If Fred reinvests his money that is available every year, formulate a linear program to show him how to maximize his total cash on hand at the end of the fifth year.

[1.2] A manufacturer of plastics is planning to blend a new product from four chemical compounds. These compounds are mainly composed of three elements: A, B, and C. The composition and unit cost of these chemicals are shown in the following table:

CHEMICAL COMPOUND	1	2	3	4
Percentage A	35	15	35	25
Percentage B	20	65	35	40
Percentage C	40	15	25	30
Cost/kilogram	20	30	20	15

The new product consists of 25 percent element A, at least 35 percent element B, and at least 20 percent element C. Owing to side effects of compounds 1 and 2, they must not exceed 25 percent and 30 percent, respectively, of the content of the new product. Formulate the problem of finding the least costly way of blending as a linear program.

[1.3] An agricultural mill manufactures feed for cattle, sheep, and chickens. This is done by mixing the following main ingredients: corn, limestone, soybeans, and fish meal. These ingredients contain the following nutrients: vitamins, protein, calcium, and crude fat. The contents of the nutrients in standard units for each kilogram of the ingredients are summarized in the following table:

	NUTRIENT UNITS					
INGREDIENT	VITAMINS	PROTEIN	CALCIUM	CRUDE FAT		
Corn	8	10	6	8		
Limestone	6	5	10	6		
Soybeans	10	12	6	6		
Fish meal	4	8	6	9		

The mill is contracted to produce 12, 8, and 9 (metric) tons of cattle feed, sheep feed, and chicken feed. Because of shortages, a limited amount of the ingredients is available—namely, 9 tons of corn, 12 tons of limestone, 5 tons of

soybeans, and 6 tons of fish meal. The price per kilogram of these ingredients is, respectively, \$0.20, \$0.12, \$0.24, and \$0.12. The minimal and maximal units of the various nutrients that are permitted is summarized below for a kilogram of the cattle feed, the sheep feed, and the chicken feed.

			]	NUTRIE	NT UNI	TS		
	VITA	MINS	PROTEIN		CALCIUM		CRUDE FAT	
PRODUCT	MIN	MAX	MIN	MAX	MIN	MAX	MIN	MAX
Cattle feed	6	x	6	x	7	x	4	8
Sheep feed	6	$\infty$	6	$\infty$	6	x	4	6
Chicken feed	4	6	6	x	6	$\infty$	4	5

Formulate this feed-mix problem so that the total cost is minimized.

[1.4] Consider the problem of locating a new machine to an existing layout consisting of four machines. These machines are located at the following coordinates in two-dimensional space:  $\begin{pmatrix} 3\\1 \end{pmatrix}$ ,  $\begin{pmatrix} 0\\-3 \end{pmatrix}$ ,  $\begin{pmatrix} -2\\2 \end{pmatrix}$ , and  $\begin{pmatrix} 1\\4 \end{pmatrix}$ . Let the coordinates of the new machine be  $\begin{pmatrix} x_1\\x_2 \end{pmatrix}$ . Formulate the problem of finding an entirely because a linear program for each of the following energy.

optimal location as a linear program for each of the following cases:

- a. The sum of the distances from the new machine to the four machines is minimized. Use the *street distance* (also known as *Manhattan distance* or *rectilinear* distance); for example, the distance from  $\begin{pmatrix} x_1 \\ x_2 \end{pmatrix}$  to the first machine located at  $\begin{pmatrix} 3 \\ 1 \end{pmatrix}$  is  $|x_1 - 3| + |x_2 - 1|$ .
- b. Because of various amounts of flow between the new machine and the existing machines, reformulate the problem where the sum of the weighted distances is minimized, where the weights corresponding to the four machines are 6, 4, 7, and 2, respectively.
- c. In order to avoid congestion, suppose that the new machine must be located in the square  $\{(x_1, x_2) : -1 \le x_1 \le 2, 0 \le x_2 \le 1\}$ . Form-ulate Parts (a) and (b) with this added restriction.
- d. Suppose that the new machine must be located so that its distance from the first machine does not exceed 2. Formulate the problem with this added restriction.

[1.5] The technical staff of a hospital wishes to develop a computerized menuplanning system. To start with, a lunch menu is sought. The menu is divided into three major categories: vegetables, meat, and dessert. At least one equivalent serving of each category is desired. The cost per serving of some suggested items as well as their content of carbohydrates, vitamins, protein, and fats is summarized below:

## Introduction

	CARBO– HYDRATES	VITAMINS	PROTEIN	FATS	COST IN \$/SERVING
Vegetables					
Peas	1	3	1	0	0.10
Green beans	1	5	2	0	0.12
Okra	1	5	1	0	0.13
Corn	2	6	1	2	0.09
Macaroni	4	2	1	1	0.10
Rice	5	1	1	1	0.07
Meat					
Chicken	2	1	3	1	0.70
Beef	3	8	5	2	1.20
Fish	3	6	6	1	0.63
Dessert					
Orange	1	3	1	0	0.28
Apple	1	2	0	0	0.42
Pudding	1	0	0	0	0.15
Jello	1	0	0	0	0.12

Suppose that the minimal requirements of carbohydrates, vitamins, protein, and fats per meal are respectively 5, 10, 10, and 2.

- a. Formulate the menu–planning problem as a linear program.
- b. Many practical aspects have been left out in the foregoing model. These include planning the breakfast, lunch, and supper menus together, weekly planning so that different varieties of food are used, and special menus for patients on particular diets. Discuss in detail how these aspects can be incorporated in a comprehensive menu–planning system.

[1.6] A cheese firm produces two types of cheese: swiss cheese and sharp cheese. The firm has 60 experienced workers and would like to increase its working force to 90 workers during the next eight weeks. Each experienced worker can train three new employees in a period of two weeks during which the workers involved virtually produce nothing. It takes one man-hour to produce 10 pounds of Swiss cheese and one man-hour to produce 6 pounds of sharp cheese. A work week is 40 hours. The weekly demands (in 1000 pounds) are summarized below:

		WEEK						
CHEESE TYPE	1	2	3	4	5	6	7	8
Swiss cheese	11	12	13	18	14	18	20	20
Sharp cheese	8	8	10	8	12	13	12	12

Suppose that a trainee receives the same full salary as an experienced worker. Further suppose that overaging destroys the flavor of the cheese, so that inventory is limited to one week. How should the company hire and train its new employees so that the labor cost is minimized over this 8-week period? Formulate the problem as a linear program.

[1.7] A company wishes to plan its production of two items with seasonal demands over a 12-month period. The monthly demand of item 1 is 100,000 units during the months of October, November, and December; 10,000 units during the months of January, February, March, and April; and 30,000 units during the remaining months. The demand of item 2 is 50,000 during the months of October through February and 15,000 during the remaining months. Suppose that the unit product cost of items 1 and 2 is \$5.00 and \$8.50, respectively, provided that these were manufactured prior to June. After June, the unit costs are reduced to \$4.50 and \$7.00 because of the installation of an improved manufacturing system. The total units of items 1 and 2 that can be manufactured during any particular month cannot exceed 120,000 for Jan-Sept, and 150,000 for Oct-Dec. Furthermore, each unit of item 1 occupies 2 cubic feet and each unit of item 2 occupies 4 cubic feet of inventory space. Suppose that the maximum inventory space allocated to these items is 150,000 cubic feet and that the holding cost per cubic foot during any month is \$0.20. Formulate the production scheduling problem so that the total cost of production and inventory is minimized.

[1.8] A textile mill produces five types of fabrics. The demand (in thousand vards) over a quarter-year time horizon for these fabrics is 16, 48, 37, 21, and 82, respectively. These five fabrics are woven, finished, and sold in the market at prices 0.9, 0.8, 0.8, 1.2, and 0.6 \$/per yard, respectively. Besides weaving and finishing the fabrics at the mill itself, the fabrics are also purchased woven from outside sources and are then finished at the mill before being sold. If the unfinished fabrics are purchased outside, the costs in \$/per yard for the five fabrics are 0.8, 0.7, 0.75, 0.9, and 0.7, respectively. If produced at the mill itself, the respective costs are 0.6, 0.5, 0.6, 0.7, and 0.3 \$/per yard. There are two types of looms that can produce the fabrics at the mill, that is, there are 10 Dobbie looms and 80 regular looms. The production rate of each Dobbie loom is 4.6, 4.6, 5.2, 3.8, and 4.2 yards per hour for the five fabrics. The regular looms have the same production rates as the Dobbie looms, but they can only produce fabric types 3, 4, and 5. Assuming that the mill operates seven days a week and 24 hours a day, formulate the problem of optimally planning to meet the demand over a quarter-year horizon as a linear program. Is your formulation a transportation problem? If not, reformulate the problem as a transportation problem.

[1.9] A steel manufacturer produces four sizes of I beams: small, medium, large, and extra large. These beams can be produced on any one of three machine types: A, B, and C. The lengths in feet of the I beams that can be produced on the machines per hour are summarized below:

		MACHINE	
BEAM	A	В	C –
Small	350	650	850
Medium	250	400	700
Large	200	350	600
Extra large	125	200	325

Assume that each machine can be used up to 50 hours per week and that the hourly operating costs of these machines are respectively \$30.00, \$50.00, and

\$80.00. Further suppose that 12,000, 6000, 5000, and 7000 feet of the different size I beams are required weekly. Formulate the machine scheduling problem as a linear program.

[1.10] An oil refinery can buy two types of oil: light crude oil and heavy crude oil. The cost per barrel of these types is respectively \$20 and \$15. The following quantities of gasoline, kerosene, and jet fuel are produced per barrel of each type of oil.

	GASOLINE	KEROSENE	JET FUEL
Light crude oil	0.4	0.2	0.35
Heavy crude oil	0.32	0.4	0.2

Note that 5 percent and 8 percent, respectively, of the light and heavy crude oil are lost during the refining process. The refinery has contracted to deliver 1 million barrels of gasoline, 500,000 barrels of kerosene, and 300,000 barrels of jet fuel. Formulate the problem of finding the number of barrels of each crude oil that satisfies the demand and minimizes the total cost as a linear program.

[1.11] A lathe is used to reduce the diameter of a steel shaft whose length is 36 in. from 14 in. to 12 in. The speed  $x_1$  (in revolutions per minute), the depth feed  $x_2$ (in inches per minute), and the length feed  $x_3$  (in inches per minute) must be determined. The duration of the cut is given by  $36/x_2x_3$ . The compression and side stresses exerted on the cutting tool are given by  $30 x_1 + 4500 x_2$  and  $40 x_1 + 4500 x_2$  $5000 x_2 + 5000 x_3$  pounds per square inch, respectively. The temperature (in degrees Fahrenheit) at the tip of the cutting tool is  $200 + 0.5 x_1 + 150(x_2 + x_3)$ . The maximum compression stress, side stress, and temperature allowed are 150,000 psi, 100,000 psi, and 800°F, respectively. It is desired to determine the speed (which must be in the range from 600 rpm to 800 rpm), the depth feed, and the length feed such that the duration of the cut is minimized. In order to use a linear model, the following approximation is made. Since  $36/x_2x_3$  is minimized if and only if  $x_2x_3$  is maximized, it was decided to replace the objective by the maximization of the minimum of  $x_2$  and  $x_3$ . Formulate the problem as a linear model and comment on the validity of the approximation used in the objective function.

[1.12] A television set manufacturing firm has to decide on the mix of color and black-and-white TVs to be produced. A market research indicates that, at most, 2000 units and 4000 units of color and black-and-white TVs can be sold per month. The maximum number of man-hours available is 60,000 per month. A color TV requires 20 man-hours and a black-and-white TV requires 15 man-hours to manufacture. The unit profits of the color and black-and-white TVs are \$60 and \$30, respectively. It is desired to find the number of units of each TV type that the firm must produce in order to maximize its profit. Formulate the problem as a linear program.

[1.13] A production manager is planning the scheduling of three products on four machines. Each product can be manufactured on each of the machines. The unit production costs (in \$) are summarized below.

		MACH	INE	
PRODUCT	1	2	3	4
1	4	4	5	7
2	6	7	5	6
3	12	10	8	11

The time (in hours) required to produce a unit of each product on each of the machines is summarized below.

		MACH	INE	
PRODUCT	1	2	3	4
1	0.3	0.25	0.2	0.2
2	0.2	0.3	0.2	0.25
3	0.8	0.6	0.6	0.5

MACINE

Suppose that 3000, 6000, and 4000 units of the products are required, and that the available machine-hours are 1500, 1200, 1500, and 2000, respectively. Formulate the scheduling problem as a linear program.

[1.14] A furniture manufacturer has three plants that need 500, 700, and 600 tons of lumber weekly. The manufacturer may purchase the lumber from three lumber companies. The first two lumber manufacturers virtually have an unlimited supply and, because of other commitments, the third manufacturer cannot ship more than 500 tons weekly. The first lumber manufacturer uses rail for transportation and there is no limit on the tonnage that can be shipped to the furniture facilities. On the other hand, the last two lumber companies use trucks that limit the maximum tonnage that can be shipped to any of the furniture companies to 200 tons. The following table gives the transportation cost from the lumber companies to the furniture manufacturers (\$ per ton).

LUMBER	FURNITURE FACILITY					
COMPANY	1	2	3			
1	1	3	5			
2	3.5	4	4.8			
3	3.5	3.6	3.2			

Formulate the problem as a linear program.

[1.15] A company manufactures an assembly consisting of a frame, a shaft, and a ball bearing. The company manufactures the shafts and frames but purchases the ball bearings from a ball bearing manufacturer. Each shaft must be processed on a forging machine, a lathe, and a grinder. These operations require 0.6 hour, 0.3 hour, and 0.4 hour per shaft, respectively. Each frame requires 0.8 hour on a forging machine, 0.2 hour on a drilling machine, 0.3 hour on a milling machine, and 0.6 hour on a grinder. The company has 5 lathes, 10 grinders, 20 forging machines, 3 drillers, and 6 millers. Assume that each machine operates a maximum of 4500 hours per year. Formulate the problem of finding the maximum number of assembled components that can be produced as a linear program.

[1.16] A corporation has \$30 million available for the coming year to allocate to its three subsidiaries. Because of commitments to stability of personnel em-

ployment and for other reasons, the corporation has established a minimal level of funding for each subsidiary. These funding levels are \$3 million, \$5 million, and \$8 million, respectively. Owing to the nature of its operation, subsidiary 2 cannot utilize more than \$17 million without major new capital expansion. The corporation is unwilling to undertake such an expansion at this time. Each subsidiary has the opportunity to conduct various projects with the funds it receives. A rate of return (as a percent of investment) has been established for each project. In addition, certain projects permit only limited investment. The data of each project are given below:

SUBSIDIARY	PROJECT	RATE OF RETURN	UPPER LIMIT OF INVESTMENT
	1	7%	\$6 million
1	2	5%	\$5 million
	3	8%	\$9 million
	4	5%	\$7 million
2	5	7%	\$10 million
	6	9%	\$4 million
3	7	10%	\$6 million
	8	8%	\$3 million

Formulate this problem as a linear program.

[1.17] A 10-acre slum in New York City is to be cleared. The officials of the city must decide on the redevelopment plan. Two housing plans are to be considered: low-income housing and middle-income housing. These types of housing can be developed at 20 and 15 units per acre, respectively. The unit costs of the low- and middle-income housing are \$17,000 and \$25,000. The lower and upper limits set by the officials on the number of low-income housing units are 80 and 120. Similarly, the number of middle-income housing market potential is estimated to be 190 (which is less than the sum of the individual market limits due to the overlap between the two markets). The total mortgage committed to the renewal plan is not to exceed \$2.5 million. Finally, it was suggested by the architectural adviser that the number of low-income housing units be at least 50 units greater than one-half the number of the middle-income housing units.

- a. Formulate the minimum cost renewal planning problem as a linear program and solve it graphically.
- b. Resolve the problem if the objective is to maximize the number of houses to be constructed.

**[1.18]** Consider the following problem of launching a rocket to a fixed altitude b in a given time T while expending a minimum amount of fuel. Let u(t) be the acceleration force exerted at time t and let y(t) be the rocket altitude at time t. The problem can be formulated as follows:

Minimize  $\int_0^T |u(t)| dt$ <br/>subject to  $\ddot{y}(t) = u(t) - g$ 

$$y(T) = b$$
  
$$y(t) \ge 0, \quad t \in [0,T],$$

where g is the gravitational force and  $\ddot{y}$  is the second derivative of the altitude y. Discretize the problem and reformulate it as a linear programming problem. In particular, formulate the problem for T = 15, b = 20, and g = 32. (*Hint*: Replace the integration by a proper summation and the differentiation by difference equations. Make the change of variables  $|u_j| = x_j$ ,  $\forall j$ , based on the

discretization, and note that  $x_j \ge u_j$  and  $x_j \ge -u_j$ .)

[1.19] Consider the Multiperiod Coal Blending and Distribution Problem presented in Section 1.2. For the developed model, we have ignored the effect of any production and distribution decisions made prior to period t = 1 that might affect the present horizon problem, and we have also neglected to consider how production decisions during the present horizon might impact demand beyond period T (especially considering the shipment lag phenomenon). Provide a detailed discussion on the impact of such considerations, and suggest appropriate modifications to the resulting model.

**[1.20]** Consider the Multiperiod Coal Blending and Distribution Problem presented in Section 1.2, and assume that the *shipment lag* is zero (but that the initial storage at the silos is still assumed to be dissipated in three periods). Defining the *principal decision variables* as  $y_{ijt}^k$  = amount (tons) of coal shipped from mine *i* through silo *j* to customer *k* during a particular time period *t*, and  $y_{jk\tau}^0$  = amount (tons) of coal that is in initial storage at silo *j*, which is shipped to customer *k* in period  $\tau$  (where  $\tau = 1, 2, 3$ ), and defining all other auxiliary variables as before, reformulate this problem as a linear program. Discuss its size, structure, and assumptions relative to the model formulated in Section 1.2.

**[1.21]** Consider the Multiperiod Coal Blending and Distribution Problem presented in Section 1.2. Suppose that we define the *principal decision variables* as  $y_{ijt}^1$  = amount (tons) of coal shipped from mine *i* to silo *j* in period *t*;  $y_{jkt}^2$  =

amount (tons) of coal shipped from silo j to customer k in period t; and  $y_{ikt}^0 =$ 

amount (tons) of coal that is in initial storage at silo j, which is shipped to customer k in period t (where t = 1, 2, 3), with all other auxiliary decision variables being defined as before. Assuming that coal shipped from any mine ito a silo j will essentially affect the ash and sulfur content at silo j for only three periods as before (defined as the *shipment lag*), derive expressions for the percentage ash and percentage sulfur contents of the coal that would be available for shipment at silo j during each period t, in terms of the foregoing decision variables. Discuss how you might derive some fixed constant estimates for these values. Using these estimated constant values, formulate the coal distribution and blending problem as a linear program in terms of the justmentioned decision variables. Discuss the size, structure, and assumptions of this model relative to the model formulated in Section 1.2. Also, comment on the nature of the resulting model if we used the actual expressions for the ash and sulfur content of coal at each silo j during each period t, in lieu of the constant estimates.

[1.22] A region is divided into *m* residential and central business districts. Each district is represented by a node, and the nodes are interconnected by links representing major routes. People living in the various districts go to their business in the same and/or at other districts so that each node attracts and/or generates a number of trips. In particular, let  $a_{ij}$  be the number of trips

generated at node *i* with final destination at node *j* and let  $b_{ij}$  be the time to travel from node *i* to node *j*. It is desired to determine the routes to be taken by the people living in the region.

- a. Illustrate the problem by a suitable network.
- b. Develop some measures of effectiveness for this *traffic assignment* problem, and for each measure, devise a suitable model.

[1.23] Consider the problem of scheduling court hearings over a planning horizon consisting of n periods. Let  $b_i$  be the available judge-hours in period j,

 $h_{ij}$  be the number of hearings of class *i* arriving in period *j*, and  $a_i$  be the number of judge-hours required to process a hearing of class *i*. It is desired to determine the number of hearings  $x_{ii}$  of class *i* processed in period *j*.

- a. Formulate the problem as a linear program.
- b. Modify the model in Part (a) so that hearings would not be delayed for too long.

[1.24] Consider the following multiperiod, multiproduct Production-Inventory *Problem.* Suppose that we are examining T periods t = 1, ..., T, and some n products i = 1, ..., n. There is an initial inventory of  $y_{i0}$  that is available at hand for each product i, i = 1, ..., n. We need to principally determine the level of production for each product i = 1, ..., n during each of the periods t = 1, ..., T, so as to meet the forecasted demand  $d_{it}$  for each product *i* during each period *t* when it occurs, at a minimal total cost. To take advantage of varying demands and costs, we are permitted to produce excess quantities to be stored for later use. However, each unit of product *i* consumes a storage space  $s_i$ , and incurs a storage cost of  $c_{it}$  during period t, for i = 1, ..., n, t = 1, ..., T. The total storage space anticipated to be available for these *n* products during period *t* is  $S_t$ , t = 1,..., T. Furthermore, each unit of product i requires  $h_i$  hours of labor to produce, where the labor cost per hour when producing a unit of product i during period tis given by  $\ell_{it}$ , for i = 1, ..., n, t = 1, ..., T. The total number of labor hours available to manufacture these n products during period t is given by  $H_t$ . Formulate a linear program to solve this production-inventory control system problem, prescribing production as well as inventory levels for each product over each time period.

**[1.25]** Suppose that there are *m* sources that generate waste and *n* disposal sites. The amount of waste generated at source *i* is  $a_i$  and the capacity of site *j* is  $b_j$ . It is desired to select appropriate transfer facilities from among *K* candidate facilities. Potential transfer facility *k* has a fixed cost  $f_k$ , capacity  $q_k$ , and unit processing cost  $\alpha_k$  per ton of waste. Let  $c_{ik}$  and  $\overline{c}_{kj}$  be the unit shipping costs from source *i* to transfer station *k* and from transfer station *k* to disposal site *j*, respectively. The problem is to choose the transfer facilities and the shipping pattern that minimize the total capital and operating costs of the transfer stations plus the transfer station *k* is selected and 0 otherwise.)

**[1.26]** A governmental planning agency wishes to determine the purchasing sources for fuel for use by n depots from among m bidders. Suppose that the maximum quantity offered by bidder i is  $a_i$  gallons and that the demand of depot j

is  $b_j$  gallons. Let  $c_{ij}$  be the unit delivery cost for bidder *i* to the *j*th depot.

- a. Formulate the problem of minimizing the total purchasing cost as a linear program.
- b. Suppose that a discount in the unit delivery cost is offered by bidder *i* if the ordered quantity exceeds the level  $\alpha_i$ . How would you incorporate this modification in the model developed in Part (a)?

[1.27] The quality of air in an industrial region largely depends on the effluent emission from *n* plants. Each plant can use *m* different types of fuel. Suppose that the total energy needed at plant *j* is  $b_j$  British Thermal Units per day and that  $c_{ij}$  is the effluent emission per ton of fuel type *i* at plant *j*. Further suppose that fuel type *i* costs  $c_i$  dollars per ton and that each ton of this fuel type generates  $\alpha_{ij}$  British Thermal Units at plant *j*. The level of air pollution in the region is not to exceed *b* micrograms per cubic meter. Finally, let  $\gamma_j$  be a meteorological parameter relating emissions at plant *j* to air quality in the region.

- a. Formulate the problem of determining the mix of fuels to be used at each plant.
- b. How would you incorporate technological constraints that prohibit the use of certain mixes of fuel at certain plants?
- c. How could you ensure equity among the plants?

[1.28] For some industry, let p(Q),  $Q \ge 0$ , be an inverse demand curve, that is, p(Q) is the price at which a quantity Q will be demanded. Let f(Q),  $Q \ge 0$ , be a supply or marginal cost curve, that is, f(Q) is the price at which the industry is willing to supply Q units of the product. Consider the problem of determining a (perfect competition) equilibrium price and production quantity  $p^*$  and  $Q^*$  for  $p(\cdot)$  and  $f(\cdot)$  of the type shown in Figure 1.14 via the intersection of these

supply and demand curves. Note that  $Q^*$  is obtainable by finding that Q, which maximizes the area under the demand curve minus the area under the supply curve. Now, suppose that  $f(\cdot)$  is not available directly, but being a marginal cost curve, is given implicitly by

$$\int_0^Q f(x) \, dx = \min\{\mathbf{cy}: \mathbf{Ay} = \mathbf{b}, \, \mathbf{\alpha} \, \mathbf{y} = Q, \, \mathbf{y} \ge 0\},$$

where A is  $m \times n$ ,  $\alpha$  and c are  $1 \times n$ , and y is an *n*-vector representing a set of production activities. Further, suppose that the demand curve  $p(\cdot)$  is approximated using the steps shown in the figure. (Let there be s steps used, each of height  $H_i$  and width  $W_i$  for i = 1, ..., s.) With this approximation, formulate the problem of determining the *price-quantity equilibrium* as a linear program.

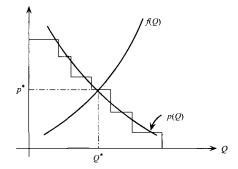


Figure 1. 14. Supply demand equilibrium for Exercise 1.28

**[1.29]** Consider the following *two-stage stochastic program with recourse*. Suppose that in a time-stage process, we need to make some immediate decision ("here and now") that is represented by the decision variable vector  $\mathbf{x} \ge \mathbf{0}$ . (For example,  $\mathbf{x}$  might represent some investment or production decisions.) This decision must satisfy the constraints  $A\mathbf{x} = \mathbf{b}$ . Subsequent to this, a random demand vector  $\mathbf{d}$ , say, will be realized according to some probability distribution. Based on the initial decision  $\mathbf{x}$  and the realization  $\mathbf{d}$ , we will need to make a recourse decision  $\mathbf{y} \ge \mathbf{0}$  (e.g., some subsequent additional production decisions), such that the constraint  $\mathbf{D}\mathbf{x} + \mathbf{E}\mathbf{y} = \mathbf{d}$  is satisfied. The total objective cost for this pair of decisions is given by  $\mathbf{c}_1\mathbf{x} + \mathbf{c}_2\mathbf{y}$ . Assume that the random demand vector  $\mathbf{d}$  can take on a discrete set of possible values  $\mathbf{d}_1$ ,  $\mathbf{d}_2$ , ...,  $\mathbf{d}_q$  with respective known

probabilities 
$$p_1, p_2, ..., p_q$$
, where  $\sum_{r=1}^{q} p_r = 1$ ,  $p_r > 0$ ,  $\forall r = 1, ..., q$ . (Accord-

ingly, note that each realization  $\mathbf{d}_r$  will prompt a corresponding recourse decision  $\mathbf{y}_r$ .) Formulate the problem of minimizing the total expected cost subject to the initial and recourse decision constraints as a linear programming problem. Do you observe any particular structure in the overall constraint coefficient matrix with respect to the possible nonzero elements? (Chapter 7 explores ways for solving such problems.)

[1.30] Consider the following linear programming problem.

Minimize  $x_1 - 2x_2 - 3x_3$ subject to  $-x_1 + 3x_2 + x_3 \le 13$   $x_1 + 2x_2 + 3x_3 \ge 12$   $2x_1 - x_2 + x_3 = 4$   $x_1, x_2$  unrestricted  $x_3 \le -3.$ 

a. Reformulate the problem so that it is in standard format.

b. Reformulate the problem so that it is in canonical format.

c. Convert the problem into a maximization problem.

[1.31] Consider the following problem:

Maximize	$x_1$	_	$x_2$		
subject to	$-x_1$	+	$3x_2$	$\leq$	0
-	$-3x_{1}$	÷	$2x_2$	$\geq$	-3
	$x_1$ ,		$\bar{x_2}$	≥	0.

- a. Sketch the feasible region in the  $(x_1, x_2)$  space.
- b. Identify the regions in the  $(x_1, x_2)$  space where the slack variables  $x_3$  and  $x_4$ , say, are equal to zero.
- c. Solve the problem geometrically.
- d. Draw the requirement space and interpret feasibility.

**[1.32]** Consider the feasible region sketched in Figure 1.5*b*. Geometrically, identify conditions on the objective gradient vector  $\mathbf{c}$  for which the different points in the feasible region will be optimal and identify the vectors  $\mathbf{c}$  for which no optimum exists. (Assume a minimization problem.)

[1.33] Sketch the feasible region of the set  $\{x: Ax \le b\}$  where A and b are as given below. In each case, state whether the feasible region is empty or not and whether it is bounded or not.

a. 
$$\mathbf{A} = \begin{bmatrix} 1 & 1 \\ 2 & -1 \\ 0 & 1 \end{bmatrix}$$
  $\mathbf{b} = \begin{bmatrix} 4 \\ 6 \\ 2 \end{bmatrix}$   
b.  $\mathbf{A} = \begin{bmatrix} -1 & 0 \\ 0 & -1 \\ 2 & 3 \\ 1 & -1 \end{bmatrix}$   $\mathbf{b} = \begin{bmatrix} 0 \\ 0 \\ 6 \\ 5 \end{bmatrix}$   
c.  $\mathbf{A} = \begin{bmatrix} 1 & 1 \\ -1 & -2 \\ -1 & 0 \end{bmatrix}$   $\mathbf{b} = \begin{bmatrix} 5 \\ -12 \\ 0 \end{bmatrix}$ 

[1.34] Consider the following problem:

Maximize	$3x_1$	+	$x_2$		
subject to	$-x_1$	+	$2x_{2}^{-}$	$\leq$	0
	-		$x_2$	$\leq$	4.

- a. Sketch the feasible region.
- b. Verify that the problem has an unbounded optimal solution value.

[1.35] Consider the following problem:

Maximize	$2x_1$	+	$3x_2$		
subject to	$x_1$	+	$\bar{x_2}$	$\leq$	2
-	$4x_{1}$	+	$6x_2$	$\leq$	9
	$x_1$ ,		$x_2^-$	$\geq$	0.

- a. Sketch the feasible region.
- b. Find two alternative optimal extreme (corner) points.
- c. Find an infinite class of optimal solutions.

[1.36] Consider the following problem:

Maximize	$-x_1$	_	$x_2$	÷	$2x_{3}$	+	$x_4$		
subject to	$2x_1$	+	$x_2^-$	+	$x_3$	+	$x_4$	$\geq$	6
	$x_1$	+	$2x_{2}^{-}$	_	$2x_{3}^{2}$	+	$x_4$	$\leq$	4
	$x_1$ ,		$x_{2}^{-}$ ,		<i>x</i> ₃ ,		$x_4$	≥	0.

- a. Introduce slack variables and draw the requirement space.
- b. Interpret feasibility in the requirement space.
- c. You are told that an optimal solution can be obtained by having at most two positive variables while all other variables are set at zero. Utilize this statement and the requirement space to find an optimal solution.
- [1.37] Consider the following problem:

Maximize	$3x_1$	+	$6x_2$		
subject to	$-x_1$	+	$2x_2$	$\leq$	2
-	$-2x_{1}$	+	$x_2^{-}$	$\leq$	0
	$x_1$	+	$2x_{2}^{-}$	$\leq$	4
	$x_1$ ,		$\bar{x_2}$	$\geq$	0.

- a. Graphically identify the set of all alternative optimal solutions to this problem.
- b. Suppose that a secondary priority objective function seeks to maximize  $-3x_1 + x_2$  over the set of alternative optimal solutions identified in Part (a). What is the resulting solution obtained?
- c. What is the solution obtained if the priorities of the foregoing two objective functions is reversed?

[1.38] Consider the problem: Minimize **cx** subject to  $Ax \ge b$ ,  $x \ge 0$ . Suppose that one component of the vector **b**, say  $b_i$ , is increased by one unit to  $b_i + 1$ .

- a. What happens to the feasible region?
- b. What happens to the optimal objective value?

**[1.39]** From the results of the previous problem, assuming  $\partial z^* / \partial b_i$  exists, is it  $\leq 0, = 0, \text{ or } \geq 0$ ?

[1.40] Solve Exercises 1.38 and 1.39 if the restrictions  $Ax \ge b$  are replaced by  $Ax \le b$ .

[1.41] Consider the problem: Minimize cx subject to  $Ax \ge b$ ,  $x \ge 0$ . Suppose that a new constraint is added to the problem.

- a. What happens to the feasible region?
- b. What happens to the optimal objective value  $z^*$ ?

[1.42] Consider the problem: Minimize cx subject to  $Ax \ge b$ ,  $x \ge 0$ . Suppose that a new variable is added to the problem.

- a. What happens to the feasible region?
- b. What happens to the optimal objective value  $z^*$ ?

[1.43] Consider the problem: Minimize  $\mathbf{cx}$  subject to  $\mathbf{Ax} \ge \mathbf{b}$ ,  $\mathbf{x} \ge \mathbf{0}$ . Suppose that a constraint, say constraint *i*, is deleted from the problem.

- a. What happens to the feasible region?
- b. What happens to the optimal objective value  $z^*$ ?

[1.44] Consider the problem: Minimize **cx** subject to  $Ax \ge b$ ,  $x \ge 0$ . Suppose that a variable, say,  $x_k$ , is deleted from the problem.

- a. What happens to the feasible region?
- b. What happens to the optimal objective value  $z^*$ ?

## NOTES AND REFERENCES

- 1. Linear programming and the simplex method were developed by Dantzig in 1947 in connection with military planning. A great deal of work has influenced the development of linear programming, including World War II operations and the need for scheduling supply and maintenance operations as well as training of Air Force personnel: Leontief's inputoutput model [1951], von Neumann's Equilibrium Model [1937], Koopmans' Model of Transportation [1949], the Hitchcock transportation problem [1941], the work of Kantorovich [1958], von Neumann-Morgenstern game theory [1944], and the rapid progress in electronic computing machines have also impacted the field of linear programming. The papers by Dantzig [1982] and by Albers and Reid [1986] provide good historical developments.
- 2. Linear programming has found numerous applications in the military, the government, industry, and urban engineering. See Swanson [1980], for example.
- 3. Linear programming is also frequently used as a part of general computational schemes for solving nonlinear programming problems, discrete programs, combinatorial problems, problems of optimal control, and programming under uncertainty.
- 4. Exercise 1.8 is derived from Camm et al. [1987], who discuss some modeling issues. For more detailed discussions, see Woolsey and Swanson [1975], Woolsey [2003], and Swanson [1980]. The Multiperiod Coal Blending and Distribution Problem discussed in Section 1.2, and Exercises 1.19–1.21, are adapted from Sherali and Puri [1993] (see also Sherali and Saifee [1993]). For a discussion on structured modeling and on computer–assisted/artificial intelligence approaches to linear

programming modeling, see Geoffrion [1987], Greenberg [1983], and Murphy and Stohr [1986], for example.

- 5. For discussions on diagnosing infeasibilities and related *Irreducible Infeasible System* (IIS) issues, see Amaldi et al. [2003], Greenberg [1996], Greenberg and Murphy [1991], and Parker and Ryan [1996].
- 6. For an excellent discussion on modeling issues and insights related to formulating and solving real-world problems, the reader is referred to Brown and Rosenthal [2008] (also, see the other references cited therein).

This page intentionally left blank

# TWO: LINEAR ALGEBRA, CONVEX ANALYSIS, AND POLYHEDRAL SETS

In this chapter we review some basic results from linear algebra and convex analysis. These results will be used throughout the book. The reader may skip any sections of this chapter, according to his or her familiarity with the subject material. Sections 2.1 and 2.2 review some elementary results from vector and matrix algebra. In Section 2.3 we discuss the solvability of a system of linear equations and introduce an important notion of basic solutions. The remaining sections discuss results from convex analysis, including the notions of convex sets, convex and concave functions, convex cones, hyperplanes, and polyhedral sets. The sections on polyhedral sets, which are sets over which linear programs are solved, and their representation in terms of extreme points and extreme directions are very important in linear programming, and hence they deserve thorough study. In particular, Section 2.6 provides geometric insights into the structure of polyhedral sets and develops its various characterizations using only fundamental definitions.

## 2.1 VECTORS

An *n*-vector is a row or a column array of *n* numbers. For example,  $\mathbf{a} = (1, 2, 3, 3, 3)$ 

-1, 4) is a row vector of size n = 5, and  $\mathbf{a} = \begin{pmatrix} 1 \\ -1 \end{pmatrix}$  is a column vector of size n = 1

2. Row and column vectors are denoted by lowercase boldface letters, such as **a**, **b**, **c**. Whether a vector is a row or a column vector will be clear from the context. Figure 2.1 shows some vectors in a two-dimensional space. Each vector can be represented by a point or by a line from the origin to the point, with an arrowhead at the end point of the line.

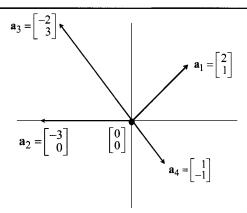


Figure 2.1. Some examples of vectors.

## **Special Vectors**

## **ZERO VECTOR**

The zero vector, denoted by  $\mathbf{0}$ , is a vector with all components equal to zero. This vector is also referred to as the *origin*.

## ith UNIT VECTOR

This is a vector having zero components, except for a 1 in the *i*th position. This vector is denoted by  $\mathbf{e}_i$  and is sometimes called the *i*th *coordinate vector*.

*i*th position  

$$\downarrow$$

$$\mathbf{e}_i = (0, 0, \dots, 1, \dots, 0, 0).$$

## SUM VECTOR

This is a vector having each component equal to one. The *sum vector* is denoted by **1**. (Sometimes, the vector **e** is used to denote this vector.)

## **Addition and Multiplication of Vectors**

## ADDITION

Two vectors of the same size can be added, where addition is performed componentwise. To illustrate, let  $\mathbf{a}_1$  and  $\mathbf{a}_2$  be the following two *n*-vectors:

$$\mathbf{a}_{1} = (a_{11}, a_{21}, \dots, a_{n1}),$$
$$\mathbf{a}_{2} = (a_{12}, a_{22}, \dots, a_{n2}).$$

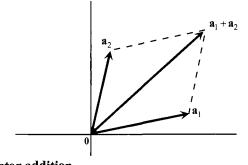
Then the addition of  $\mathbf{a}_1$  and  $\mathbf{a}_2$ , denoted by  $\mathbf{a}_1 + \mathbf{a}_2$ , is the following vector:

$$\mathbf{a}_1 + \mathbf{a}_2 = (a_{11} + a_{12}, a_{21} + a_{22}, \dots, a_{n1} + a_{n2}).$$

The operation of vector addition is illustrated in Figure 2.2. Note that  $\mathbf{a}_1 + \mathbf{a}_2$  is the diagonal of the parallelogram with sides  $\mathbf{a}_1$  and  $\mathbf{a}_2$ . It is obtained by stepping along  $\mathbf{a}_1$  and then  $\mathbf{a}_2$ , or vice versa.

## SCALAR MULTIPLICATION

The operation of multiplying a vector **a** with a scalar k is performed componentwise. If  $\mathbf{a} = (a_1, a_2, ..., a_n)$ , then the vector  $k\mathbf{a} = (ka_1, ka_2, ..., ka_n)$ . This operation is shown in Figure 2.3. If k > 0, then  $k\mathbf{a}$  points in the same direction as **a**. On the other hand, if k < 0, then  $k\mathbf{a}$  points in the opposite direction.



## **Inner Product**

Any two *n*-vectors  $\mathbf{a}$  and  $\mathbf{b}$  can be multiplied. The result of this multiplication is a real number called the *inner* or *dot product* of the two vectors. It is defined as follows:

**ab** = 
$$a_1b_1 + a_2b_2 + \dots + a_nb_n = \sum_{j=1}^n a_jb_j$$

For example, if  $\mathbf{a} = (1, -1)$  and  $\mathbf{b} = \begin{pmatrix} -2 \\ 1 \end{pmatrix}$ , then  $\mathbf{ab} = -3$ .

#### Norm of a Vector

Various norms (measures of size) of a vector can be used. We shall use here the *Euclidean norm*. This norm is the square root of the inner product of the vector and itself. In other words, the norm of a vector  $\mathbf{a}$ , denoted by  $\|\mathbf{a}\|$ , is given by

 $\sqrt{\sum_{j=1}^{n} a_j^2}$ . Note that

$$\|\mathbf{a} + \mathbf{b}\|^2 = \|\mathbf{a}\|^2 + \|\mathbf{b}\|^2 + 2\mathbf{a}\mathbf{b}$$

for any two vectors **a** and **b** of the same size.

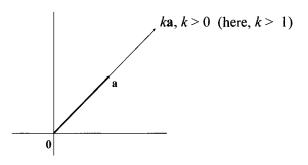
#### Schwartz Inequality

Given two vectors  $\mathbf{a}$  and  $\mathbf{b}$  of the same size, the following inequality, called the *Schwartz inequality*, holds:

$$|\mathbf{a}\mathbf{b}| \leq ||\mathbf{a}|| ||\mathbf{b}||.$$

To illustrate, let  $\mathbf{a} = (0, 2)$  and  $\mathbf{b} = \begin{pmatrix} 3 \\ 4 \end{pmatrix}$ . Then  $\mathbf{ab} = 8$ , whereas  $\|\mathbf{a}\| = 2$  and  $\|\mathbf{b}\| = 2$ 

5. Clearly  $8 \le 2 \times 5$ . In fact, given nonzero vectors **a** and **b**, the ratio of the inner product **ab** to  $\|\mathbf{a}\| \|\mathbf{b}\|$  provides a measure of the angle  $\theta$  between the two



## Figure 2.3. Scalar multiplication.

vectors. In particular,  $\cos\theta = \mathbf{ab}/\|\mathbf{a}\| \|\mathbf{b}\|$ . Of course, if  $\mathbf{ab} = 0$ , then  $\cos\theta = 0$ ; that is, the two vectors  $\mathbf{a}$  and  $\mathbf{b}$  are *orthogonal* or *normal* or *perpendicular* to each other. Figure 2.4 shows two orthogonal vectors  $\mathbf{a}$  and  $\mathbf{b}$ .

#### **Euclidean Space**

An *n*-dimensional (real) *Euclidean space*, denoted by  $R^n$ , is the collection of all vectors of dimension *n*. Addition and scalar multiplication of vectors in  $R^n$  were defined previously. Also, associated with any vector in  $R^n$  is its norm, and associated with any two vectors in  $R^n$  is their inner product, defined previously.

## Linear and Affine Combinations

A vector **b** in  $\mathbb{R}^n$  is said to be a *linear combination* of  $\mathbf{a}_1, \mathbf{a}_2, ..., \mathbf{a}_k$  in  $\mathbb{R}^n$ , if **b** =  $\sum_{j=1}^k \lambda_j \mathbf{a}_j$ , where  $\lambda_1, \lambda_2, ..., \lambda_k$  are real numbers. If, in addition,  $\sum_{j=1}^k \lambda_j = 1$ , then **b** is said to be an *affine combination* of  $\mathbf{a}_1, \mathbf{a}_2, ..., \mathbf{a}_k$ .

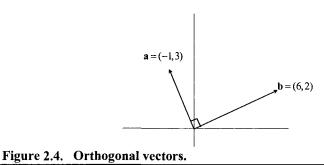
## Linear and Affine Subspaces

A linear subspace  $S_L$  of  $\mathbb{R}^n$  is a subset of  $\mathbb{R}^n$  such that if  $\mathbf{a}_1$  and  $\mathbf{a}_2 \in S_L$ , then every linear combination of  $\mathbf{a}_1$  and  $\mathbf{a}_2$  belongs to  $S_L$ . Similarly, an *affine* subspace  $S_A$  of  $\mathbb{R}^n$  is a subset of  $\mathbb{R}^n$  such that if  $\mathbf{a}_1$  and  $\mathbf{a}_2 \in S_A$ , then every affine combination of  $\mathbf{a}_1$  and  $\mathbf{a}_2$  belongs to  $S_A$ .

## Linear Independence

A collection of vectors  $\mathbf{a}_1, \mathbf{a}_2, ..., \mathbf{a}_k$  of dimension *n* is called *linearly independent* if

$$\sum_{j=1}^{k} \lambda_j \mathbf{a}_j = \mathbf{0} \text{ implies that } \lambda_j = 0 \text{, for all } j = 1, ..., k.$$



For example, let  $\mathbf{a}_1 = (1, 2)$  and  $\mathbf{a}_2 = (-1, 1)$ . These two vectors are linearly independent because  $\lambda_1(1, 2) + \lambda_2(-1, 1) = (0, 0)$  implies that  $\lambda_1 = \lambda_2 = 0$ . A collection of vectors is called *linearly dependent* if they are not linearly independent. Therefore,  $\mathbf{a}_1, \mathbf{a}_2, ..., \mathbf{a}_k$  are linearly dependent if there exist  $\lambda_1, \lambda_2, ..., \lambda_k$ , not all zero, such that  $\sum_{j=1}^k \lambda_j \mathbf{a}_j = \mathbf{0}$ . For example, let  $\mathbf{a}_1 = (1, 2, 3)$ ,  $\mathbf{a}_2 = (-1, 1, -1)$ , and  $\mathbf{a}_3 = (0, 3, 2)$ . These three vectors are linearly dependent because  $\lambda_1 \mathbf{a}_1 + \lambda_2 \mathbf{a}_2 + \lambda_3 \mathbf{a}_3 = \mathbf{0}$  for  $\lambda_1 = \lambda_2 = 1$  and  $\lambda_3 = -1$ .

## Spanning Set

A collection of vectors  $\mathbf{a}_1, \mathbf{a}_2, ..., \mathbf{a}_k$  in  $\mathbb{R}^n$  is said to span  $\mathbb{R}^n$  if any vector in  $\mathbb{R}^n$  can be represented as a linear combination of  $\mathbf{a}_1, \mathbf{a}_2, ..., \mathbf{a}_k$ . In other words, given any vector **b** in  $\mathbb{R}^n$ , we must be able to find scalars  $\lambda_1, \lambda_2, ..., \lambda_k$  such that  $\mathbf{b} = \sum_{j=1}^k \lambda_j \mathbf{a}_j$ .

To illustrate, let n = 2, and consider  $\mathbf{a}_1 = (1, 0)$ ,  $\mathbf{a}_2 = (-1, 3)$ , and  $\mathbf{a}_3 = (2, 1)$ . The vectors  $\mathbf{a}_1, \mathbf{a}_2, \mathbf{a}_3$  span  $R^2$ , since any vector **b** in  $R^2$  can be represented as a linear combination of these vectors. For example,  $\mathbf{b} = (b_1, b_2)$  can be represented as  $\lambda_1 \mathbf{a}_1 + \lambda_2 \mathbf{a}_2 + \lambda_3 \mathbf{a}_3$  where  $\lambda_1 = b_1 + \frac{1}{3}b_2$ ,  $\lambda_2 = \frac{1}{3}b_2$ , and  $\lambda_3 = 0$ . In this case, the representation is not unique. Another representation is given by letting  $\lambda_1 = b_1 - 2b_2$ ,  $\lambda_2 = 0$ , and  $\lambda_3 = b_2$ .

#### Basis

A collection of vectors  $\mathbf{a}_1, \mathbf{a}_2, ..., \mathbf{a}_k$  forms a *basis* of  $\mathbb{R}^n$  if the following conditions hold:

- 1.  $a_1, a_2, ..., a_k$  span  $R^n$ .
- 2. If any of these vectors is deleted, the remaining collection of vectors does not span  $\mathbb{R}^n$ .

It can be shown that the foregoing conditions are equivalent to the following two requirements: k = n and  $\mathbf{a}_1, \mathbf{a}_2, ..., \mathbf{a}_n$  are linearly independent. To illustrate, consider the two vectors  $\mathbf{a}_1 = \begin{pmatrix} 1 \\ 1 \end{pmatrix}$  and  $\mathbf{a}_2 = \begin{pmatrix} 0 \\ 1 \end{pmatrix}$  in  $\mathbb{R}^2$ . These two vectors

form a basis of  $R^2$  since k = n = 2, and  $\mathbf{a}_1$  and  $\mathbf{a}_2$  are linearly independent.

Given a basis of  $\mathbb{R}^n$ , say  $\mathbf{a}_1, \mathbf{a}_2, ..., \mathbf{a}_n$ , any vector **b** in  $\mathbb{R}^n$  is uniquely represented in terms of this basis. If  $\mathbf{b} = \sum_{j=1}^n \lambda_j \mathbf{a}_j$  and also  $\mathbf{b} = \sum_{j=1}^n \lambda'_j \mathbf{a}_j$ , then  $\sum_{j=1}^n (\lambda_j - \lambda'_j) \mathbf{a}_j = \mathbf{0}$ , which implies that  $\lambda_j = \lambda'_j$  for each *j*, since otherwise, we would violate the linear independence of  $\mathbf{a}_1, \mathbf{a}_2, ..., \mathbf{a}_n$ .

Since a basis in  $\mathbb{R}^n$  must always have *n* vectors, then the dimension of a basis is unique, namely, *n*. But a basis itself is not unique, since any set of *n* vectors that are linearly independent will form a basis in  $\mathbb{R}^n$ .

#### Replacing a Vector in the Basis by Another Vector

In the simplex method discussed in Chapter 3, different bases will be generated, where one vector from the last basis is replaced by another vector. We have to be careful in choosing the vectors entering and leaving the basis, because otherwise, the new vectors may not be linearly independent, and hence will not form a basis. To illustrate, the vectors  $\mathbf{a}_1 = (1, 2, 1)$ ,  $\mathbf{a}_2 = (3, 0, 1)$ , and  $\mathbf{a}_3 = (2, -2, 1)$  are linearly independent, and hence form a basis of  $R^3$ . We cannot replace  $\mathbf{a}_3$  by (2, -2, 0), because  $\mathbf{a}_1$ ,  $\mathbf{a}_2$ , and (2, -2, 0) are linearly dependent and do not form a basis.

This leads to the following natural question: If we have a basis of  $R^n$ , what is the condition that will guarantee that if a vector of the basis, say  $\mathbf{a}_j$ , is replaced by another vector, say  $\mathbf{a}$ , then the new set of vectors still forms a basis?

Let  $\mathbf{a}_1, \mathbf{a}_2, ..., \mathbf{a}_n$  form a basis of  $\mathbb{R}^n$ . We want to replace  $\mathbf{a}_j$  by  $\mathbf{a}$ . Since  $\mathbf{a}_1, ..., \mathbf{a}_n$  form a basis, then  $\mathbf{a}$  can be represented as a linear combination of these vectors, that is,

$$\mathbf{a} = \sum_{i=1}^n \lambda_i \mathbf{a}_i$$

Suppose that  $\lambda_j \neq 0$ . We shall show that the vectors  $\mathbf{a}_1, \mathbf{a}_2, ..., \mathbf{a}_{j-1}$ , **a**,  $\mathbf{a}_{j+1}, ..., \mathbf{a}_n$  are linearly independent, and hence form a basis. Suppose that there exist  $\mu$  and  $\mu_i (i \neq j)$ , such that

$$\sum_{i\neq j}\mu_i\mathbf{a}_i + \mu\mathbf{a} = \mathbf{0}.$$

Substituting  $\mathbf{a} = \sum_{i=1}^{n} \lambda_i \mathbf{a}_i$ , we get

$$\sum_{i \neq j} \mu_i \mathbf{a}_i + \mu \sum_{i=1}^n \lambda_i \mathbf{a}_i = \mathbf{0},$$
  
i.e., 
$$\sum_{i \neq j} (\mu_i + \mu \lambda_i) \mathbf{a}_i + \mu \lambda_j \mathbf{a}_j = \mathbf{0}.$$

But since  $\mathbf{a}_1, \mathbf{a}_2, ..., \mathbf{a}_j, ..., \mathbf{a}_n$  are linearly independent, then  $\mu \lambda_j = 0$ , and  $\mu_i + \mu \lambda_i = 0$  for  $i \neq j$ . Since  $\lambda_j \neq 0$  by assumption, then  $\mu = 0$ . But this implies that  $\mu_i = 0$  for  $i \neq j$ . In other words,  $\sum_{i \neq j} \mu_i \mathbf{a}_i + \mu \mathbf{a} = \mathbf{0}$  is only possible if  $\mu = 0$  and  $\mu_i = 0$  for  $i \neq j$ , and hence,  $\mathbf{a}$  and  $\mathbf{a}_i$  for  $i \neq j$  are linearly independent and must form a basis. From this discussion it is obvious that the condition  $\lambda_j \neq 0$  is sufficient for the new set of vectors to be linearly independent. Obviously, the condition is also necessary, because if  $\lambda_j$  were zero, then  $\mathbf{a} - \sum_{i \neq j} \lambda_i \mathbf{a}_i = \mathbf{0}$ , and hence,  $\mathbf{a}$  and  $\mathbf{a}_i$  for  $i \neq j$  would be linearly dependent.

#### 2.2 MATRICES

A matrix is a rectangular array of numbers. If the matrix has m rows and n columns, it is called an  $m \times n$  matrix (read "m by n"). Matrices will be denoted by capital boldface letters, such as A, B, C. An example of a  $3 \times 2$  matrix is given below:

$$\mathbf{A} = \begin{bmatrix} 1 & -1 \\ 2 & 2 \\ 3 & 1 \end{bmatrix}.$$

The entry in row *i* and column *j* is denoted by  $a_{ij}$ ; for example,  $a_{12} = -1$  and  $a_{31} = 3$ . An  $m \times n$  matrix **A** can be represented by its columns or by its rows. If we denote the columns of **A** by  $\mathbf{a}_1, \mathbf{a}_2, ..., \mathbf{a}_n$ , then  $\mathbf{A} = [\mathbf{a}_1, \mathbf{a}_2, ..., \mathbf{a}_n]$ . Similarly, **A** can be represented as

$$\begin{bmatrix} \mathbf{a}^1 \\ \mathbf{a}^2 \\ \vdots \\ \mathbf{a}^m \end{bmatrix}$$

where  $\mathbf{a}^1, \mathbf{a}^2, ..., \mathbf{a}^m$  are the rows of A. Note that every vector is a matrix, but every matrix is not necessarily a vector.

#### **Addition of Matrices**

The addition of two matrices of the same dimension is defined component-wise; that is, if **A** and **B** are  $m \times n$  matrices, then  $\mathbf{C} = \mathbf{A} + \mathbf{B}$  is defined by letting  $c_{ii} = a_{ii} + b_{ii}$ , for i = 1,..., m and j = 1,..., n.

## Multiplication by a Scalar

Let A be an  $m \times n$  matrix and let k be a scalar. Then kA is an  $m \times n$  matrix whose *ij* entry is  $ka_{ii}$ .

#### **Matrix Multiplication**

Let A be an  $m \times n$  matrix and B be an  $n \times p$  matrix. Then the product AB is defined to be the  $m \times p$  matrix C with

$$c_{ij} = \sum_{k=1}^{n} a_{ik} b_{kj}$$
, for  $i = 1, ..., m$  and  $j = 1, ..., p$ .

In other words, the ij entry of C is determined as the inner product of the *i*th row of A and the *j*th column of B. Let

$$\mathbf{A} = \begin{bmatrix} 1 & -1 & 1 \\ 4 & -2 & 5 \\ 2 & 0 & 1 \end{bmatrix} \text{ and } \mathbf{B} = \begin{bmatrix} 5 & 0 \\ 3 & 0 \\ 1 & 1 \end{bmatrix}.$$

Then

$$\mathbf{C} = \mathbf{A}\mathbf{B} = \begin{bmatrix} 1 & -1 & 1 \\ 4 & -2 & 5 \\ 2 & 0 & 1 \end{bmatrix} \begin{bmatrix} 5 & 0 \\ 3 & 0 \\ 1 & 1 \end{bmatrix} = \begin{bmatrix} 3 & 1 \\ 19 & 5 \\ 11 & 1 \end{bmatrix}.$$

The following points need to be emphasized. If A is an  $m \times n$  matrix and B is a  $p \times q$  matrix, then:

- 1. **AB** is defined only if n = p. **AB** is then an  $m \times q$  matrix.
- 2. **BA** is defined only if q = m. **BA** is then a  $p \times n$  matrix.
- 3. Even if AB and BA are both defined (if m = n = p = q), then AB is not necessarily equal to BA. Note that AB in the foregoing example is defined, but BA is not defined.

## **Special Matrices**

#### ZERO MATRIX

An  $m \times n$  matrix is called the *zero matrix* if each entry in the matrix is zero.

## **IDENTITY MATRIX**

A square  $n \times n$  matrix is called the *identity* matrix, denoted by I (sometimes the notation  $I_n$  is used to denote its size), if it has entries equal to one on the

diagonal and zero entries everywhere else. Note that  $\mathbf{AI}_n = \mathbf{A}$  and  $\mathbf{I}_m \mathbf{A} = \mathbf{A}$  for any  $m \times n$  matrix  $\mathbf{A}$ .

#### TRIANGULAR MATRIX

A square  $n \times n$  matrix is called an *upper triangular* matrix if all the entries below the diagonal are zeros. Similarly, an  $n \times n$  matrix is called a *lower triangular* matrix if all elements above the diagonal are zeros.

#### Transposition

Given an  $m \times n$  matrix A with  $a_{ij}$  as its *ij* entry, the *transpose* of A, denoted by

 $\mathbf{A}^{t}$ , is an  $n \times m$  matrix whose *ij* entry is  $a_{ji}$ . In other words,  $\mathbf{A}^{t}$  is formed by

letting the *j*th column of **A** be the *j*th row of  $\mathbf{A}^t$  (similarly, by letting the *j*th row of **A** be the *j*th column of  $\mathbf{A}^t$ ). A square matrix **A** is called *symmetric* if  $\mathbf{A} = \mathbf{A}^t$  and *skew-symmetric* if  $\mathbf{A} = -\mathbf{A}^t$ . The following results are obvious:

- 1.  $(\mathbf{A}^t)^t = \mathbf{A}$ .
- 2. If **A** and **B** have the same dimension, then  $(\mathbf{A} + \mathbf{B})^{t} = \mathbf{A}^{t} + \mathbf{B}^{t}$ .
- 3. If AB is defined, then  $(AB)^{t} = B^{t}A^{t}$ .

#### **Partitioned Matrices**

Given an  $m \times n$  matrix A, we can obtain a *submatrix* of A by deleting certain rows and/or columns of A. Hence, we can think of a matrix A as being *partitioned* into submatrices. For example, consider

	$a_{11}$	<i>a</i> ₁₂	<i>a</i> ₁₃	$a_{14}$
<b>A</b>	a ₂₁	a ₂₂	a ₂₃	a ₂₄
A =	<i>a</i> ₃₁	a ₂₂ a ₃₂	a ₃₃	
	a ₄₁	a ₄₂	a ₄₃	a ₄₄

Here A has been partitioned into four submatrices:  $A_{11}$ ,  $A_{12}$ ,  $A_{21}$ , and  $A_{22}$ ; therefore

$$\mathbf{A} = \begin{bmatrix} \mathbf{A}_{11} & \mathbf{A}_{12} \\ \mathbf{A}_{21} & \mathbf{A}_{22} \end{bmatrix},$$

where

$$\mathbf{A}_{11} = \begin{bmatrix} a_{11} & a_{12} \\ a_{21} & a_{22} \\ a_{31} & a_{32} \end{bmatrix}, \qquad \mathbf{A}_{12} = \begin{bmatrix} a_{13} & a_{14} \\ a_{23} & a_{24} \\ a_{33} & a_{34} \end{bmatrix},$$

$$\mathbf{A}_{21} = \begin{bmatrix} a_{41} & a_{42} \end{bmatrix}, \quad \mathbf{A}_{22} = \begin{bmatrix} a_{43} & a_{44} \end{bmatrix}.$$

Now, suppose that A and B are partitioned as follows:

$$\mathbf{A} = \begin{bmatrix} \mathbf{A}_{11} & \mathbf{A}_{12} \\ \mathbf{A}_{21} & \mathbf{A}_{22} \end{bmatrix} \begin{array}{c} m_1 \\ m_2 \end{array} \mathbf{B} = \begin{bmatrix} \mathbf{B}_{11} & \mathbf{B}_{12} & \mathbf{B}_{13} \\ \mathbf{B}_{21} & \mathbf{B}_{22} & \mathbf{B}_{23} \end{bmatrix} \begin{array}{c} p_1 \\ p_2 \end{array}$$

The AB is defined by

$$\mathbf{AB} = \begin{bmatrix} \mathbf{A}_{11} & \mathbf{A}_{12} \\ \mathbf{A}_{21} & \mathbf{A}_{22} \end{bmatrix} \begin{bmatrix} \mathbf{B}_{11} & \mathbf{B}_{12} & \mathbf{B}_{13} \\ \mathbf{B}_{21} & \mathbf{B}_{22} & \mathbf{B}_{23} \end{bmatrix}$$
$$= \begin{bmatrix} \mathbf{A}_{11}\mathbf{B}_{11} + \mathbf{A}_{12}\mathbf{B}_{21} & \mathbf{A}_{11}\mathbf{B}_{12} + \mathbf{A}_{12}\mathbf{B}_{22} & \mathbf{A}_{11}\mathbf{B}_{13} + \mathbf{A}_{12}\mathbf{B}_{23} \\ \mathbf{A}_{21}\mathbf{B}_{11} + \mathbf{A}_{22}\mathbf{B}_{21} & \mathbf{A}_{21}\mathbf{B}_{12} + \mathbf{A}_{22}\mathbf{B}_{22} & \mathbf{A}_{21}\mathbf{B}_{13} + \mathbf{A}_{22}\mathbf{B}_{23} \end{bmatrix}.$$

Note that we must have  $n_1 = p_1$  and  $n_2 = p_2$ , so that the product of the submatrices is well defined.

#### **Elementary Matrix Operations**

Given an  $m \times n$  matrix A, we can perform some elementary row and column operations. These operations are most helpful in solving a system of linear equations and in finding the inverse of a matrix (to be defined later).

An *elementary row operation* on a matrix  $\mathbf{A}$  is one of the following operations:

- 1. Row i and row j of A are interchanged.
- 2. Row i is multiplied by a nonzero scalar k.
- 3. Row *i* is replaced by row *i* plus *k* times row *j*.

Elementary row operations on a matrix **A** are equivalent to premultiplying **A** by a specific matrix. *Elementary column operations* are defined similarly. Elementary column operations on **A** are equivalent to postmultiplying **A** by a specific matrix.

#### Example 2.1

Let

$$\mathbf{A} = \begin{bmatrix} 2 & 1 & 1 & 10 \\ -1 & 2 & 1 & 8 \\ 1 & -1 & 2 & 2 \end{bmatrix}.$$

We shall perform the following elementary operations on A. Divide row 1 by 2, then add the new row 1 to row 2 and subtract it from row 3. This gives

$$\begin{bmatrix} 1 & 1/2 & 1/2 & 5 \\ 0 & 5/2 & 3/2 & 13 \\ 0 & -3/2 & 3/2 & -3 \end{bmatrix}.$$

Now, multiply row 2 by 2/5, then multiply the new row 2 by 3/2 and add it to row 3. This gives

$$\begin{bmatrix} 1 & 1/2 & 1/2 & 5 \\ 0 & 1 & 3/5 & 26/5 \\ 0 & 0 & 24/10 & 24/5 \end{bmatrix}$$

Divide row 3 by 24/10. This gives

[1	1/2	1/2	5	
0	1	3/5	26/5	
0	0	1	2_	

Note that the matrix A is reduced to the foregoing matrix through elementary row operations. In particular, the first operation is performed by premultiplying A by the following matrix:

$$\begin{bmatrix} 1/2 & 0 & 0 \\ 1/2 & 1 & 0 \\ -1/2 & 0 & 1 \end{bmatrix}.$$

#### Solving a System of Linear Equations by Elementary Matrix Operations

Consider the system Ax = b of *m* equations in *n* unknowns, where **A** is an  $m \times n$  matrix, **b** is an *m*-vector, and **x** is an *n*-vector of variables. The following fact is helpful in solving this system: Ax = b if and only if A'x = b', where (A', b') is obtained from (A, b) by a finite number of elementary row operations. To illustrate, consider the following system:

$$2x_1 + x_2 + x_3 = 10-x_1 + 2x_2 + x_3 = 8x_1 - x_2 + 2x_3 = 2.$$

Hence,

$$(\mathbf{A},\mathbf{b}) = \begin{bmatrix} 2 & 1 & 1 & 10 \\ -1 & 2 & 1 & 8 \\ 1 & -1 & 2 & 2 \end{bmatrix}.$$

This matrix was reduced in Example 2.1 through elementary row operations to

$$\begin{bmatrix} 1 & 1/2 & 1/2 & 5 \\ 0 & 1 & 3/5 & 26/5 \\ 0 & 0 & 1 & 2 \end{bmatrix}.$$

Therefore,  $\mathbf{x}$  solves the original system if and only if it solves the following system:

Note that  $\mathbf{A}'$  is upper triangular, and we can solve the system by *back-substitution*. From the third equation  $x_3 = 2$ , from the second equation  $x_2 = 4$ , and from the first equation  $x_1 = 2$ . The process of reducing  $\mathbf{A}$  into an upper triangular matrix with ones on the diagonal is called *Gaussian reduction* of the system. By performing further row operations, we could have reduced  $\mathbf{A}$  into an identity matrix, from which the vector  $\mathbf{b}$  would have been transformed to

 $(2,4,2)^{t}$ . This process is called a *Gauss–Jordan reduction* of the system.

## **Matrix Inversion**

Let A be a square  $n \times n$  matrix. If **B** is an  $n \times n$  matrix such that AB = I and BA = I, then **B** is called the *inverse* of **A**. The inverse matrix, if it exists, is unique and is denoted by  $A^{-1}$ . If **A** has an inverse, **A** is called *nonsingular*; otherwise, **A** is called *singular*.

## **CONDITION FOR EXISTENCE OF THE INVERSE**

Given an  $n \times n$  matrix **A**, it has an inverse if and only if the rows of **A** are linearly independent or, equivalently, if the columns of **A** are linearly independent.

## **CALCULATION OF THE INVERSE**

The inverse matrix, if it exists, can be obtained through a finite number of elementary row operations. This can be done by noting that if a sequence of elementary row operations reduce A to the identity, then the same sequence of operations will reduce (A,I) to  $(I,A^{-1})$ . In fact, this is equivalent to premultiplying the system by  $A^{-1}$ . Further, if (A,B) is reduced to (I,F) by elementary row operations, then  $F = A^{-1}B$ .

In order to calculate the inverse, we adjoin the identity to **A**. We then reduce the matrix **A** to the identity matrix using elementary row operations. This will result in reducing the identity to  $\mathbf{A}^{-1}$ . Of course, if  $\mathbf{A}^{-1}$  does not exist, then the elementary row operations will fail to produce the identity. This discussion is made clear by the following two examples.

## Example 2.2

## (A⁻¹ exists)

Consider the matrix A:

$$\mathbf{A} = \begin{bmatrix} 2 & 1 & 1 \\ -1 & 2 & 1 \\ 1 & -1 & 2 \end{bmatrix}.$$

To find the inverse, form the augmented matrix (A, I) and reduce A by elementary row operations to the identity. The matrix in place of I will then be  $A^{-1}$ . To begin:

$$\begin{bmatrix} 2 & 1 & 1 & | & 1 & 0 & 0 \\ -1 & 2 & 1 & | & 0 & 1 & 0 \\ 1 & -1 & 2 & | & 0 & 0 & 1 \end{bmatrix}.$$

Divide the first row by 2. Add the new first row to the second row and subtract it from the third row:

$$\begin{bmatrix} 1 & 1/2 & 1/2 & 1/2 & 0 & 0 \\ 0 & 5/2 & 3/2 & 1/2 & 1 & 0 \\ 0 & -3/2 & 3/2 & -1/2 & 0 & 1 \end{bmatrix}$$

Multiply the second row by 2/5. Multiply the new second row by -1/2 and add to the first row. Multiply the new second row by 3/2 and add to the third row:

$$\begin{bmatrix} 1 & 0 & 1/5 & 2/5 & -1/5 & 0 \\ 0 & 1 & 3/5 & 1/5 & 2/5 & 0 \\ 0 & 0 & 12/5 & -1/5 & 3/5 & 1 \end{bmatrix}.$$

Multiply the third row by 5/12. Multiply the new third row by -3/5 and add to the second row. Multiply the new third row by -1/5 and add to the first row:

$$\begin{bmatrix} 1 & 0 & 0 & 5/12 & -3/12 & -1/12 \\ 0 & 1 & 0 & 3/12 & 3/12 & -3/12 \\ 0 & 0 & 1 & -1/12 & 3/12 & 5/12 \end{bmatrix}.$$

Therefore, the inverse of A exists and is given by

$$\mathbf{A}^{-1} = \frac{1}{12} \begin{bmatrix} 5 & -3 & -1 \\ 3 & 3 & -3 \\ -1 & 3 & 5 \end{bmatrix}.$$

#### Example 2.3

(A⁻¹ does not exist)

Consider the matrix A:

$$\mathbf{A} = \begin{bmatrix} 1 & 1 & 2 \\ 2 & -1 & 1 \\ 1 & 2 & 3 \end{bmatrix}.$$

The inverse does not exist since  $\mathbf{a}_3 = \mathbf{a}_1 + \mathbf{a}_2$ . If we use the foregoing procedure, the elementary matrix operations will fail to produce the identity. To begin, we form:

$$\begin{bmatrix} 1 & 1 & 2 & | & 1 & 0 & 0 \\ 2 & -1 & 1 & | & 0 & 1 & 0 \\ 1 & 2 & 3 & | & 0 & 0 & 1 \end{bmatrix}.$$

Multiply the first row by -2 and add to the second row. Multiply the first row by -1 and add to the third row:

$$\begin{bmatrix} 1 & 1 & 2 & | & 1 & 0 & 0 \\ 0 & -3 & -3 & | & -2 & 1 & 0 \\ 0 & 1 & 1 & | & -1 & 0 & 1 \end{bmatrix}.$$

Multiply the second row by -1/3. Then multiply the new second row by -1 and add to the first row. Multiply the new second row by -1 and add to the third row:

$$\begin{bmatrix} 1 & 0 & 1 & | & 1/3 & 1/3 & 0 \\ 0 & 1 & 1 & | & 2/3 & -1/3 & 0 \\ 0 & 0 & 0 & | & -5/3 & 1/3 & 1 \end{bmatrix}.$$

There is no way that the left-hand-side matrix can be transformed into the identity matrix by elementary row operations, and hence, the matrix A has no inverse.

The following facts about matrix inversion are useful:

- 1. If A is nonsingular, then  $A^t$  is also nonsingular and  $(A^t)^{-1} = (A^{-1})^t$ .
- 2. If **A** and **B** are both  $n \times n$  nonsingular matrices, then **AB** is nonsingular and  $(\mathbf{AB})^{-1} = \mathbf{B}^{-1}\mathbf{A}^{-1}$ .
- 3. A triangular matrix (either lower or upper triangular) with nonzero diagonal elements has an inverse. This can be easily established by noting that such a matrix can be reduced to the identity by a finite number of elementary row operations. In particular, let D = diag{d₁,...,d_n} be a *diagonal matrix* with diagonal elements d₁,...,d_n and all other elements equal to zero. If d₁,...,d_n are all nonzero, then D⁻¹ = diag{1/d₁,...,1/d_n}.
- 4. Let A be partitioned as follows, where D is nonsingular:

$$\mathbf{A} = \begin{bmatrix} n_1 & n_2 \\ \mathbf{I} & \mathbf{C} \\ \mathbf{0} & \mathbf{D} \end{bmatrix} \quad \begin{array}{c} n_1 \\ n_2. \end{array}$$

Then A is nonsingular and

$$\mathbf{A}^{-1} = \begin{bmatrix} \mathbf{I} & -\mathbf{C}\mathbf{D}^{-1} \\ \mathbf{0} & \mathbf{D}^{-1} \end{bmatrix}.$$

#### **Determinant of a Matrix**

Associated with each square  $n \times n$  matrix is a real number called the determinant of the matrix. Let A be an  $n \times n$  matrix whose *ij* element is  $a_{ij}$ . The *determinant* of A, denoted by det A, is defined as follows:

$$\det \mathbf{A} = \sum_{i=1}^n a_{i1} A_{i1},$$

where  $A_{i1}$  is the *cofactor* of  $a_{i1}$  defined as  $(-1)^{i+1}$  times the determinant of the submatrix of **A** obtained by deleting the *i*th row and first column. The determinant of a  $1 \times 1$  matrix is just the element itself. To illustrate, consider the following example:

$$\det \begin{bmatrix} 1 & 0 & 1 \\ 2 & 1 & -3 \\ -3 & 2 & 1 \end{bmatrix} = 1A_{11} + 2A_{21} - 3A_{31}$$
$$= \det \begin{bmatrix} 1 & -3 \\ 2 & 1 \end{bmatrix} - 2\det \begin{bmatrix} 0 & 1 \\ 2 & 1 \end{bmatrix} - 3\det \begin{bmatrix} 0 & 1 \\ 1 & -3 \end{bmatrix}$$

Note that the foregoing definition reduces the calculation of a determinant of an  $n \times n$  matrix to *n* determinants of  $(n-1) \times (n-1)$  matrices. The same definition can be used to reduce the determinant of an  $(n-1) \times (n-1)$  matrix to determinants of  $(n-2) \times (n-2)$  matrices, and so forth. Obviously, by this definition, the determinant of a 2 × 2 matrix, say  $\mathbf{A}' = \begin{bmatrix} a_{11} & a_{12} \\ a_{21} & a_{22} \end{bmatrix}$ , is simply

 $a_{11}a_{22} - a_{21}a_{12}.$ 

To summarize, the determinant of an  $n \times n$  matrix can be calculated by successively applying the foregoing definition. The determinant of A is therefore given by l(1 + 6) - 2(0 - 2) - 3(0 - 1) = 14. We summarize some important facts about determinants of square matrices.

1. In the definition, the first column was used as a reference in calculating det A. Any column or row can be used as a reference in the calculations, that is,

det 
$$\mathbf{A} = \sum_{i=1}^{n} a_{ij} A_{ij}$$
, for any  $j = 1, ..., n$ ,

and similarly,

det **A** = 
$$\sum_{j=1}^{n} a_{ij} A_{ij}$$
, for any  $i = 1, ..., n$ ,

where  $A_{ij}$  is the cofactor of  $a_{ij}$  given as  $(-1)^{i+j}$  times the determinant of the submatrix obtained from **A** by deleting the *i*th row and *j*th column.

- 2. det  $\mathbf{A} = \det \mathbf{A}^t$ .
- 3. Let **B** be obtained from **A** by interchanging two rows (or columns). Then det  $\mathbf{B} = -\det \mathbf{A}$ .
- Let B be obtained from A by adding to one row (column) a constant times another row (column). Then det B = det A.
- 5. Let **B** be obtained from **A** by multiplying a row (or column) by a scalar k. Then det  $\mathbf{B} = k \det \mathbf{A}$ .
- 6. Let A be partitioned as follows, where B and C are square:

$$\mathbf{A} = \left[ \frac{\mathbf{B} \mid \mathbf{0}}{\mathbf{D} \mid \mathbf{C}} \right].$$

Then det  $\mathbf{A} = \det \mathbf{B} \cdot \det \mathbf{C}$ .

- 7. By a repeated application of Fact 6, the determinant of a triangular matrix is simply the product of the diagonal entries.
- 8. Let **A** and **B** be  $n \times n$  matrices. Then det (**AB**) = det **A**  $\cdot$  det **B**.
- 9. det  $\mathbf{A} \neq 0$  if and only if the columns (and rows) of  $\mathbf{A}$  are linearly independent. Equivalently, det  $\mathbf{A} = 0$  if and only if the rows (columns) of  $\mathbf{A}$  are linearly dependent. Therefore, a square matrix  $\mathbf{A}$  has an inverse if and only if its determinant is not zero.
- 10. Let A be an  $n \times n$  matrix whose determinant is not zero. Then  $A^{-1}$  exists and is given by

$$\mathbf{A}^{-1} = \frac{\mathbf{B}}{\det \mathbf{A}}$$

where **B** is the transpose of the matrix whose *ij* entry is  $A_{ij}$ , the cofactor of  $a_{ij}$ . Here **B** is called the *adjoint matrix* of **A**.

11. Consider the system Ax = b where A is  $n \times n$ , b is an *n*-vector, and x is an *n*-vector of unknowns. If A has an inverse (that is, if det  $A \neq 0$ ), then the unique solution to this system is given by

$$x_j = \frac{\det \mathbf{A}_j}{\det \mathbf{A}}, \quad \text{for } j = 1, ..., n,$$

where  $\mathbf{A}_j$  is obtained from  $\mathbf{A}$  by replacing the *j*th column of  $\mathbf{A}$  by  $\mathbf{b}$ . This method for solving the system of equations is called *Cramer's Rule*.

#### The Rank of a Matrix

Let A be an  $m \times n$  matrix. The row rank of the matrix is equal to the maximum number of linearly independent rows of A. The column rank of A is the maximum number of linearly independent columns of A.

It can be shown that the row rank of a matrix is always equal to its column rank, and hence the *rank* of the matrix is equal to the maximum number of linearly independent rows (or columns) of **A**. Thus it is clear that rank  $(\mathbf{A}) \leq \min \{m, n\}$ . If rank  $(\mathbf{A}) = \min \{m, n\}$ , **A** is said to be of *full rank*. It can be shown that the rank of **A** is *k* if and only if **A** can be reduced to

$$\begin{bmatrix} \mathbf{I}_k & \mathbf{Q} \\ \mathbf{0} & \mathbf{0} \end{bmatrix}$$

through a finite sequence of elementary matrix operations.

#### 2.3 SIMULTANEOUS LINEAR EQUATIONS

Consider the system Ax = b and the augmented matrix (A, b) with *m* rows and *n* + 1 columns. If the rank of (A, b) is greater than the rank of A, then b cannot be represented as a linear combination of  $a_1, a_2, ..., a_n$ , and hence there is no solution to the system Ax = b (and in particular, there is no solution to the system Ax = b.

Now, let us suppose that rank (A) = rank (A, b) = k. Possibly after rearranging the rows of (A, b), let

$$(\mathbf{A}, \mathbf{b}) = \begin{bmatrix} \mathbf{A}_1 & \mathbf{b}_1 \\ \mathbf{A}_2 & \mathbf{b}_2 \end{bmatrix},$$

where  $\mathbf{A}_1$  is  $k \times n$ ,  $\mathbf{b}_1$  is a k-vector,  $\mathbf{A}_2$  is an  $(m - k) \times n$  matrix,  $\mathbf{b}_2$  is an (m - k)-vector, and rank  $(\mathbf{A}_1) = \operatorname{rank} (\mathbf{A}_1, \mathbf{b}_1) = k$ .

Note that if a vector  $\mathbf{x}$  satisfies  $\mathbf{A}_1 \mathbf{x} = \mathbf{b}_1$ , then it satisfies  $\mathbf{A}_2 \mathbf{x} = \mathbf{b}_2$ automatically. Therefore, we can throw away the "*redundant*" or "*dependent*" constraints  $\mathbf{A}_2 \mathbf{x} = \mathbf{b}_2$  and keep the independent constraints  $\mathbf{A}_1 \mathbf{x} = \mathbf{b}_1$ . Since rank  $(\mathbf{A}_1) = k$ , we can pick k linearly independent columns of  $\mathbf{A}_1$ . Possibly after rearranging the columns of  $\mathbf{A}_1$ , let  $\mathbf{A}_1 = (\mathbf{B}, \mathbf{N})$ , where **B** is a  $k \times k$  nonsingular matrix and **N** is  $k \times (n - k)$ . Note that such a matrix **B** exists since  $\mathbf{A}_1$  has rank k. Here **B** is called a *basis matrix* (since the columns of **B** form a basis of  $\mathbb{R}^k$ ) and **N** is called the corresponding *nonbasic matrix*. Let us decompose  $\mathbf{x}$  accordingly into  $\mathbf{x}_B$  and  $\mathbf{x}_N$ , where  $\mathbf{x}_B$  is composed of  $x_{1,x_2,...,x_k}$  and  $\mathbf{x}_N$  is composed of  $x_{k+1},...,x_n$ . Now,  $\mathbf{A}_1\mathbf{x} = \mathbf{b}_1$  means that  $(\mathbf{B}, \mathbf{N})\begin{bmatrix} \mathbf{x}_B\\ \mathbf{x}_N \end{bmatrix} = \mathbf{b}_1$ , that is,  $\mathbf{B}\mathbf{x}_B + \mathbf{N}\mathbf{x}_N = \mathbf{b}_1$ . Since **B** has an inverse, then we

can solve for  $\mathbf{x}_B$  in terms of  $\mathbf{x}_N$  by premultiplying by  $\mathbf{B}^{-1}$ , and we get

$$\mathbf{x}_B = \mathbf{B}^{-1}\mathbf{b}_1 - \mathbf{B}^{-1}\mathbf{N}\mathbf{x}_N.$$

In the case k = n, N is vacuous, and we have a unique solution to the system  $A_1 \mathbf{x} = \mathbf{b}_1$ , namely,  $\mathbf{x}_B = \mathbf{B}^{-1}\mathbf{b}_1 = \mathbf{A}_1^{-1}\mathbf{b}_1$ . On the other hand, if n > k, then by assigning arbitrary values to the vector  $\mathbf{x}_N$ , we can correspondingly compute  $\mathbf{x}_B$  via the equation  $\mathbf{x}_B = \mathbf{B}^{-1}\mathbf{b}_1 - \mathbf{B}^{-1}\mathbf{N}\mathbf{x}_N$  to obtain a solution  $\begin{bmatrix} \mathbf{x}_B \\ \mathbf{x}_N \end{bmatrix}$  to the system  $\mathbf{A}_1 \mathbf{x} = \mathbf{b}_1$ . In this case, we have an infinite number of solutions to the system  $\mathbf{A}_1 \mathbf{x} = \mathbf{b}_1$  (and hence to the system  $\mathbf{A}\mathbf{x} = \mathbf{b}$ ). Note that the notion of decomposing  $\mathbf{A}_1$  into  $\mathbf{B}$  and  $\mathbf{N}$  and deriving  $\mathbf{x}_B = \mathbf{B}^{-1}\mathbf{b}_1 - \mathbf{B}^{-1}\mathbf{N}\mathbf{x}_N$  can be interpreted as follows. We have a system of k equations in n unknowns. Assign arbitrary values to n - k of the variables, corresponding to  $\mathbf{x}_N$ , and then solve for the remaining system of k equations in k unknowns. This is done such that the k equations in k unknowns have a unique solution, and that is why we require  $\mathbf{B}$  to have an inverse. Such a solution obtained by letting  $\mathbf{x}_N = \mathbf{0}$  and

 $\mathbf{x}_B = \mathbf{B}^{-1}\mathbf{b}_1$  is called a *basic solution* of the system  $\mathbf{A}_1\mathbf{x} = \mathbf{b}_1$ . Let us now summarize the different possible cases that may arise:

- 1. Rank  $(\mathbf{A}, \mathbf{b}) > \operatorname{rank} (\mathbf{A})$ , and hence  $\mathbf{A}\mathbf{x} = \mathbf{b}$  has no solution.
- 2. Rank  $(\mathbf{A}, \mathbf{b}) = \operatorname{rank} (\mathbf{A}) = k = n$ , and hence there exists a unique solution to the system  $\mathbf{A}\mathbf{x} = \mathbf{b}$ .
- 3. Rank  $(\mathbf{A}, \mathbf{b}) = \operatorname{rank} (\mathbf{A}) = k < n$ , and hence we have an infinite number of solutions to the system  $\mathbf{A}\mathbf{x} = \mathbf{b}$ .

In general, these cases may be determined through a Gauss-Jordan reduction of the system Ax = b to the following form A'x = b' via elementary row operations:

$$\begin{bmatrix} \mathbf{I}_k & \mathbf{Q} \\ \mathbf{0} & \mathbf{0} \end{bmatrix} \mathbf{x} = \begin{bmatrix} \mathbf{b}_1' \\ \mathbf{b}_2' \end{bmatrix}.$$

Hence, rank (A) =  $k \le \min\{m, n\}$ . If  $k \le m$  and  $\mathbf{b}'_2 \ne \mathbf{0}$ , we have Case (1). If  $k = n \le m$ , and also  $\mathbf{b}'_2 = \mathbf{0}$  when m > n, we have Case (2). If  $k \le n$ , and also  $\mathbf{b}'_2 = \mathbf{0}$  when  $k \le m$ , we have Case (3).

## Example 2.4

Consider the following system:

We shall solve this system by matrix inversion (Gauss-Jordan reduction) and also by only using a Gaussian reduction.

1. *Matrix Inversion*. Reduce three columns of A to the identity (this is possible since rank (A) = 3). To begin, we form:

[ 1	2	1	-2	10
-1	2	-1	1	6.
0	1	1	0	$\begin{bmatrix} 10\\ 6\\ 2 \end{bmatrix}.$

Add the first row to the second row:

i	1	2	1	-2 -1 0	10	
ĺ	0	4	0	-1	16	
	Ŏ	1	1	0	2	

Divide the second row by 4. Multiply the new second row by -2 and add to the first row. Multiply the new second row by -1 and add to the third row:

$$\begin{bmatrix} 1 & 0 & 1 & -3/2 & | & 2 \\ 0 & 1 & 0 & -1/4 & | & 4 \\ 0 & 0 & 1 & 1/4 & | & -2 \end{bmatrix}.$$

Multiply the third row by -1 and add to the first row:

The original system has been reduced to the system shown above. Equivalence of the two systems is assured since the new system is obtained from the original system after performing a finite number of elementary row operations. The solution to the system is as follows. Assign  $x_4$  arbitrarily, say  $x_4 = \lambda$ . Then  $x_1 = 4 + (7/4)\lambda$ ,  $x_2 = 4 + (1/4)\lambda$ , and  $x_3 = -2 - (1/4)\lambda$ .

2. Gaussian Reduction. To begin, we form:

$$\begin{bmatrix} 1 & 2 & 1 & -2 & | & 10 \\ -1 & 2 & -1 & 1 & | & 16 \\ 0 & 1 & 1 & 0 & | & 2 \end{bmatrix}.$$

Add the first row to the second row:

1	2	1	-2	10	
Ô	4	0	-1	16	
Ŏ	1	1	0	10 16 2	

Divide the second row by 4. Subtract the new second row from the third row:

$$\begin{bmatrix} x_1 & x_2 & x_3 & x_4 \\ 1 & 2 & 1 & -2 & | & 10 \\ 0 & 1 & 0 & -1/4 & | & 4 \\ 0 & 0 & 1 & 1/4 & | & -2 \end{bmatrix}.$$

The foregoing matrix has an upper triangular submatrix. Let  $x_4$  be equal to an arbitrary value  $\lambda$ . Then  $x_3 = -2 - (1/4)\lambda$ ,  $x_2 = 4 + (1/4)\lambda$ , and  $x_1 = 10 + 2\lambda - 2x_2 - x_3 = 4 + (7/4)\lambda$ . This gives the same general solution obtained earlier, as expected.

#### 2.4 CONVEX SETS AND CONVEX FUNCTIONS

In this section we consider some basic properties of convex sets, convex functions, and concave functions.

#### **Convex Sets**

A set X in  $\mathbb{R}^n$  is called a *convex set* if given any two points  $\mathbf{x}_1$  and  $\mathbf{x}_2$  in X, then  $\lambda \mathbf{x}_1 + (1 - \lambda)\mathbf{x}_2 \in X$  for each  $\lambda \in [0, 1]$ .

Note that  $\lambda \mathbf{x}_1 + (1 - \lambda)\mathbf{x}_2$  for  $\lambda$  in the interval [0, 1] represents a point on the line segment joining  $\mathbf{x}_1$  and  $\mathbf{x}_2$ . Any point of the form  $\lambda \mathbf{x}_1 + (1 - \lambda)\mathbf{x}_2$ where  $0 \le \lambda \le 1$  is called a *convex combination* (or weighted average) of  $\mathbf{x}_1$ and  $\mathbf{x}_2$ . If  $\lambda \in (0,1)$ , then the convex combination is called *strict*. Hence, convexity of X can be interpreted geometrically as follows. For each pair of points  $\mathbf{x}_1$  and  $\mathbf{x}_2$  in X, the line segment joining them, or the convex combinations of the two points, must belong to X.

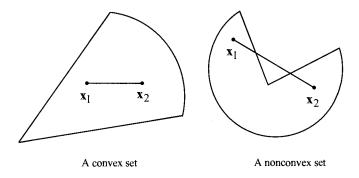
Figure 2.5 shows an example of a convex set and an example of a nonconvex set. In the latter case, we see that not all convex combinations of  $\mathbf{x}_1$  and  $\mathbf{x}_2$  belong to X. The following are some examples of convex sets:

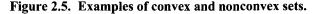
- 1.  $\{(x_1, x_2) : x_1^2 + x_2^2 \le 1\}.$
- 2.  $\{\mathbf{x} : \mathbf{A}\mathbf{x} = \mathbf{b}\}$ , where **A** is an  $m \times n$  matrix and **b** is an *m*-vector.
- 3.  $\{\mathbf{x} : \mathbf{A}\mathbf{x} = \mathbf{b}, \mathbf{x} \ge \mathbf{0}\}$ , where A is an  $m \times n$  matrix and b is an *m*-vector.
- 4.  $\{\mathbf{x} : \mathbf{A}\mathbf{x} \leq \mathbf{b}, \mathbf{x} \geq \mathbf{0}\}$ , where **A** is an  $m \times n$  matrix and **b** is an *m*-vector.

5. 
$$\left\{ \mathbf{x} : \mathbf{x} = \lambda_{\mathbf{1}} \begin{bmatrix} 1 \\ 0 \\ 0 \end{bmatrix} + \lambda_{2} \begin{bmatrix} 1 \\ 2 \\ 1 \end{bmatrix} + \lambda_{3} \begin{bmatrix} -1 \\ 2 \\ -3 \end{bmatrix}, \lambda_{1} + \lambda_{2} + \lambda_{3} = 1, \lambda_{1}, \lambda_{2}, \lambda_{3} \ge 0 \right\}.$$

#### **Extreme Points**

The notion of extreme points plays an especially important role in the theory of linear programming. A point  $\mathbf{x}$  in a convex set X is called an *extreme point* of X





if x cannot be represented as a strict convex combination of two distinct points in X. In other words, if  $\mathbf{x} = \lambda \mathbf{x}_1 + (1 - \lambda)\mathbf{x}_2$  with  $\lambda \in (0, 1)$  and  $\mathbf{x}_1, \mathbf{x}_2 \in X$ , then  $\mathbf{x} = \mathbf{x}_1 = \mathbf{x}_2$ .

Figure 2.6 shows some examples of extreme and nonextreme points of convex sets. Note that  $\mathbf{x}_1$  is an extreme point of X, whereas  $\mathbf{x}_2$  and  $\mathbf{x}_3$  are not. More insights into extreme points are given in Section 2.6.

#### Hyperplanes and Half-Spaces

A hyperplane in  $\mathbb{R}^n$  generalizes the notion of a straight line in  $\mathbb{R}^2$  and the notion of a plane in  $\mathbb{R}^3$ . A hyperplane H in  $\mathbb{R}^n$  is a set of the form  $\{\mathbf{x} : \mathbf{px} = k\}$  where **p** is a nonzero vector in  $\mathbb{R}^n$  and k is a scalar. Here, **p** is called the *normal* or the *gradient* to the hyperplane.

Equivalently, a hyperplane consists of all points  $\mathbf{x} = (x_1, x_2, ..., x_n)$  satisfying the equation  $\sum_{j=1}^{n} p_j x_j = k$ . The constant k can be eliminated by referring to a fixed point  $\mathbf{x}_0$  on the hyperplane. If  $\mathbf{x}_0 \in H$ , then  $\mathbf{p}\mathbf{x}_0 = k$ , and for any  $\mathbf{x} \in H$ , we have  $\mathbf{p}\mathbf{x} = k$ . Upon subtraction we get  $\mathbf{p}(\mathbf{x} - \mathbf{x}_0) = 0$ . In other words, H can be represented as the collection of points satisfying  $\mathbf{p}(\mathbf{x} - \mathbf{x}_0) = 0$ , where  $\mathbf{x}_0$  is any fixed point in H. A hyperplane is a convex set.

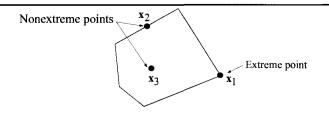
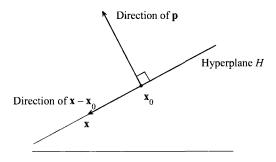


Figure 2.6. Extreme and nonextreme points.



#### Figure 2.7. Hyperplane.

Figure 2.7 shows a hyperplane and its normal vector **p**. Note that **p** is orthogonal to  $\mathbf{x} - \mathbf{x}_0$  for each **x** in the hyperplane *H*. A hyperplane divides  $\mathbb{R}^n$  into two regions, called half-spaces. Hence, a half-space is a collection of points of the form  $\{\mathbf{x} : \mathbf{px} \ge k\}$ , where **p** is a nonzero vector in  $\mathbb{R}^n$  and k is a scalar. A half-space can also be represented as a set of points of the form  $\{\mathbf{x} : \mathbf{px} \ge k\}$ . The union of the two half-spaces  $\{\mathbf{x} : \mathbf{px} \ge k\}$  and  $\{\mathbf{x} : \mathbf{px} \le k\}$  is  $\mathbb{R}^n$ . Referring to a fixed point  $\mathbf{x}_0$  in the hyperplane defining the two half-spaces the latter can be represented as  $\{\mathbf{x} : \mathbf{p}(\mathbf{x} - \mathbf{x}_0) \ge 0\}$  or as  $\{\mathbf{x} : \mathbf{p}(\mathbf{x} - \mathbf{x}_0) \le 0\}$ , as shown in Figure 2.8. Note that the first half-space consists of points **x** for which  $(\mathbf{x} - \mathbf{x}_0)$  makes an acute angle  $(\le 90^\circ)$  with **p**, whereas the second half-space is comprised of points **x** such that  $(\mathbf{x} - \mathbf{x}_0)$  makes an obtuse angle  $(\ge 90^\circ)$  with **p**.

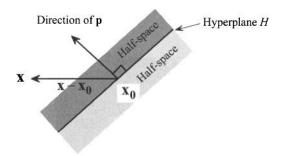
#### **Rays and Directions**

Another example of a convex set is a ray. A *ray* is a collection of points of the form  $\{\mathbf{x}_0 + \lambda \mathbf{d} : \lambda \ge 0\}$ , where **d** is a nonzero vector. Here,  $\mathbf{x}_0$  is called the *vertex* of the ray, and **d** is the *direction of the ray*.

#### **Directions of a Convex Set**

Given a convex set, a nonzero vector **d** is called (*recession*) direction of the set, if for each  $\mathbf{x}_0$  in the set, the ray  $\{\mathbf{x}_0 + \lambda \mathbf{d} : \lambda \ge 0\}$  also belongs to the set. Hence, starting at any point  $\mathbf{x}_0$  in the set, one can *recede* along **d** for any step length  $\lambda \ge 0$  and remain within the set. Clearly, if the set is bounded, then it has no directions.

Consider the nonempty polyhedral set  $X = \{x : Ax \le b, x \ge 0\}$ . Then a nonzero **d** is a direction of X if and only if



#### Figure 2.8. Half-spaces.

for each  $\lambda \ge 0$  and each  $\mathbf{x} \in X$ . Since  $\mathbf{x} \in X$ , then  $\mathbf{A}\mathbf{x} \le \mathbf{b}$  and the first inequality holds for  $\lambda \ge 0$  arbitrarily large if and only if  $\mathbf{A}\mathbf{d} \le \mathbf{0}$ . Similarly,  $\mathbf{x} + \lambda \mathbf{d}$  is nonnegative for  $\lambda$  arbitrarily large, if and only if  $\mathbf{d}$  is nonnegative. To summarize,  $\mathbf{d}$  is a (recession) direction of X if and only if

 $\mathbf{d} \geq \mathbf{0}, \quad \mathbf{d} \neq \mathbf{0}, \quad \text{and} \quad \mathbf{A}\mathbf{d} \leq \mathbf{0}.$ 

Similarly, if  $X = {\mathbf{x} : \mathbf{Ax} = \mathbf{b}, \mathbf{x} \ge \mathbf{0}} \ne \emptyset$ , then by replacing the equality by two inequalities, it follows that **d** is a direction of X if and only if  $\mathbf{d} \ne \mathbf{0}, \mathbf{d} \ge \mathbf{0}$ , and  $\mathbf{Ad} = \mathbf{0}$ . The set of directions in either case forms a convex set.

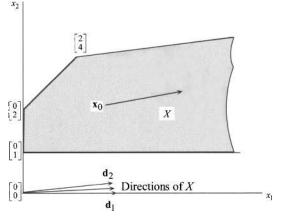
## Example 2.5

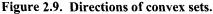
Consider the set  $X = \{(x_1, x_2) : x_1 - 2x_2 \ge -6, x_1 - x_2 \ge -2, x_1 \ge 0, x_2 \ge 1\}$ depicted in Figure 2.9. Let  $\mathbf{x}_0 = \begin{pmatrix} x_1 \\ x_2 \end{pmatrix}$  be an arbitrary fixed feasible point. Then  $\mathbf{d} = \begin{pmatrix} d_1 \\ d_2 \end{pmatrix}$  is a direction of X if and only if  $\begin{pmatrix} d_1 \\ d_2 \end{pmatrix} \neq \begin{pmatrix} 0 \\ 0 \end{pmatrix}$  and  $\mathbf{x}_0 + \lambda \mathbf{d} = \begin{pmatrix} x_1 + \lambda d_1 \\ x_2 + \lambda d_2 \end{pmatrix}$ belongs to X for all  $\lambda \ge 0$ . Therefore,

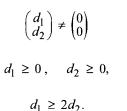
$x_{l}$	-	$2x_{2}$	+	$\lambda(d_1-2d_2)$	$\geq$	-6
$x_1$	_	<i>x</i> ₂	+	$\lambda(d_1-d_2)$	$\geq$	-2
x _l	+			$\lambda d_{\mathrm{l}}$	$\geq$	0
		$x_2$	+	$\lambda d_2$	$\geq$	1

for all  $\lambda \ge 0$ . Since the last two inequalities must hold for the fixed  $x_1$  and  $x_2$  and for all  $\lambda \ge 0$ , we conclude that  $d_1$  and  $d_2 \ge 0$  (why?). Similarly, from the first two inequalities we conclude that  $d_1 - 2d_2 \ge 0$  and  $d_1 - d_2 \ge 0$  (why?).

Since  $d_1$  and  $d_2 \ge 0$ , then  $d_1 \ge 2d_2$  implies that  $d_1 \ge d_2$ . Therefore,  $\begin{pmatrix} d_1 \\ d_2 \end{pmatrix}$  is a direction of X if and only if







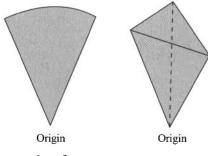
This collection of vectors is shown in Figure 2.9 and can be *normalized* such that each direction has norm (or length) equal to 1.

## EXTREME DIRECTIONS OF A CONVEX SET

The notion of *extreme directions* is similar to the notion of extreme points. An extreme direction of a convex set is a direction of the set that cannot be represented as a positive combination of two distinct directions of the set. Two vectors,  $\mathbf{d}_1$  and  $\mathbf{d}_2$ , are said to be *distinct*, or not equivalent, if  $\mathbf{d}_1$  cannot be represented as a positive multiple of  $\mathbf{d}_2$ . In the foregoing example, after normalization, we have two extreme directions  $\mathbf{d}_1 = (1, 0)$  and  $\mathbf{d}_2 = (2/\sqrt{5}, 1/\sqrt{5})$ . Any other direction of the set, which is not a multiple of  $\mathbf{d}_1$  or  $\mathbf{d}_2$ , can be represented as  $\lambda_1 \mathbf{d}_1 + \lambda_2 \mathbf{d}_2$ , where  $\lambda_1, \lambda_2 > 0$ . Any ray that is contained in the convex set and whose direction is an extreme direction is called an *extreme ray*. Section 2.6 provides further insights into recession directions and extreme directions.

# **Convex Cones**

A special important class of convex sets is convex cones. A convex cone C is a convex set with the additional property that  $\lambda \mathbf{x} \in C$  for each  $\mathbf{x} \in C$  and for





each  $\lambda \ge 0$ . Note that a convex cone always contains the origin by letting  $\lambda = 0$ , and also, given any point  $\mathbf{x} \in C$ , the ray or *half line*  $\{\lambda \mathbf{x} : \lambda \ge 0\}$  belongs to C. Hence, a convex cone is a convex set that consists entirely of rays emanating from the origin. Figure 2.10 shows some examples of convex cones. Since a convex cone is formed by its rays, then a convex cone can be entirely characterized by its directions. In fact, not all directions are needed, since a non-extreme direction can be represented as a positive combination of extreme directions. In other words, a convex cone is fully characterized by its extreme directions.

As an example, consider the convex cone whose extreme directions are (1, 1) and (0, 1). From Figure 2.11 it is clear that the convex cone must be the set  $\{(x_1, x_2) : x_1 \ge 0, x_1 \le x_2\}$ .

Given a set of vectors  $\mathbf{a}_1, \mathbf{a}_2, ..., \mathbf{a}_k$ , we can form the convex cone C generated by these vectors. This cone consists of all nonnegative combinations of  $\mathbf{a}_1, \mathbf{a}_2, ..., \mathbf{a}_k$ , that is,

$$C = \left\{ \sum_{j=1}^{k} \lambda_j \mathbf{a}_j : \lambda_j \ge 0, \quad \text{for } j = 1, ..., k \right\}.$$

Figure 2.11 shows the convex cone generated by the vectors (0, 1) and (1, 1).

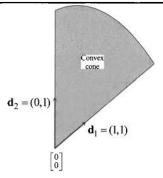


Figure 2.11. Characterization of convex cones in terms of extreme directions.

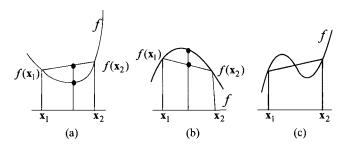


Figure 2.12. Examples of convex and concave functions: (a) Convex function. (b) Concave function. (c) Neither convex nor concave.

#### **Convex and Concave Functions**

Convex and concave functions play an important role in optimization problems. These functions naturally arise in linear optimization problems (in a nonlinear form) when dealing with parametric analysis.

A function f of the vector of variables  $(x_1, x_2, ..., x_n)$  is said to be *convex* if the following inequality holds for any two vectors  $\mathbf{x}_1$  and  $\mathbf{x}_2$ :

$$f(\lambda \mathbf{x}_1 + (1 - \lambda)\mathbf{x}_2) \le \lambda f(\mathbf{x}_1) + (1 - \lambda)f(\mathbf{x}_2), \text{ for all } \lambda \in [0, 1].$$

Figure 2.12a shows an example of a convex function. Note that the foregoing inequality can be interpreted as follows:  $\lambda f(\mathbf{x}_1) + (1 - \lambda)f(\mathbf{x}_2)$ , where  $\lambda \in [0, 1]$ , represents the height of the *chord* joining  $(\mathbf{x}_1, f(\mathbf{x}_1))$  and  $(\mathbf{x}_2, f(\mathbf{x}_2))$  at the point  $\lambda \mathbf{x}_1 + (1 - \lambda)\mathbf{x}_2$ . Since  $\lambda f(\mathbf{x}_1) + (1 - \lambda)f(\mathbf{x}_2) \ge f(\lambda \mathbf{x}_1 + (1 - \lambda)\mathbf{x}_2)$ , then the height of the chord is at least as large as the height of the function itself.

A function f is *concave* if and only if -f is convex. This can be restated as follows:

$$f(\lambda \mathbf{x}_1 + (1 - \lambda)\mathbf{x}_2) \ge \lambda f(\mathbf{x}_1) + (1 - \lambda)f(\mathbf{x}_2), \text{ for all } \lambda \in [0, 1],$$

for any given  $x_1$  and  $x_2$ . Figure 2.12b shows an example of a concave function. An example of a function that is neither convex nor concave is depicted in Figure 2.12c.

#### 2.5 POLYHEDRAL SETS AND POLYHEDRAL CONES

Polyhedral sets and polyhedral cones represent important special cases of convex sets and convex cones. A *polyhedral set* or a *polyhedron* is the intersection of a finite number of half-spaces. A bounded polyhedral set is called a *polytope*. Since a half-space can be represented by an inequality of the type  $\mathbf{a}^{i}\mathbf{x} \leq b_{i}$ , then a polyhedral set can be represented by the system  $\mathbf{a}^{i}\mathbf{x} \leq b_{i}$  for i = 1, ..., m. Hence, a polyhedral set can be represented by  $\{\mathbf{x} : \mathbf{A}\mathbf{x} \leq \mathbf{b}\}$  where **A** is an  $m \times n$  matrix whose *i*th row is  $\mathbf{a}^{i}$  and **b** is an *m*-vector. Since an equation can be written as two inequalities, a polyhedral set can be represented

by a finite number of linear inequalities and/or equations. As an example, consider the polyhedral set defined by the following inequalities:

The intersection of these five half-spaces gives the shaded set of Figure 2.13. Clearly the set is a convex set. We can see a distinct difference between the first inequality and the remaining inequalities. If the first inequality is disregarded, the polyhedral set is not affected. Such an inequality is called (*geometrically*) *redundant* or *irrelevant* to the polyhedral set.

A special class of polyhedral sets is the set of *polyhedral cones*. A polyhedral cone is the intersection of a finite number of half-spaces, whose hyperplanes pass through the origin. In other words, C is a polyhedral cone if it can be represented as  $\{x : Ax \le 0\}$ , where A is an  $m \times n$  matrix. Note that the *i*th row of the matrix A is the normal vector to the hyperplane defining the *i*th half-space. Figure 2.11 shows an example of a polyhedral cone.

# 2.6 EXTREME POINTS, FACES, DIRECTIONS, AND EXTREME DIRECTIONS OF POLYHEDRAL SETS: GEOMETRIC INSIGHTS

In Section 2.4 we discussed extreme points and directions of general convex sets, although we often used polyhedral sets for illustration. In this section, we will provide some geometric insights and equivalent definitions of extreme points and directions for polyhedral sets. We will assume that the polyhedral set under discussion in this section is of the form

$$X = \{ \mathbf{x} : \mathbf{A}\mathbf{x} \le \mathbf{b}, \mathbf{x} \ge \mathbf{0} \}$$
(2.1)

where **A** is  $m \times n$  and **b** is an *m*-vector. As shown in Chapter 1, through suitable linear transformations, the feasible region of any linear programming problem can be put into this so-called *canonical form*.

### **Extreme Points**

We have already seen that an extreme point of X is a point in X that cannot be made to lie in the interior of a line segment contained within X. We will now provide an equivalent geometric definition. Toward this end, consider the following simple but important observation. Let  $\overline{\mathbf{x}} \in X$  and suppose that some constraint  $\alpha \mathbf{x} \leq \beta$  of X is *binding*, or *tight*, or *active*, at  $\overline{\mathbf{x}}$  that is,  $\alpha \overline{\mathbf{x}} = \beta$ . Suppose further that we can write  $\overline{\mathbf{x}} = \lambda \mathbf{x}' + (1 - \lambda)\mathbf{x}''$ , where  $0 < \lambda < 1$  and where  $\mathbf{x}'$  and  $\mathbf{x}'' \in X$ . Then it must be also true that  $\alpha \mathbf{x}' = \beta$  and  $\alpha \mathbf{x}'' = \beta$ , that is,  $\alpha \mathbf{x} \leq \beta$  must be binding at  $\mathbf{x}'$  and at  $\mathbf{x}''$  as well. This clearly follows

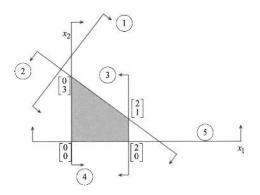


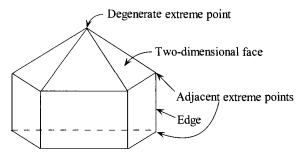
Figure 2.13. Polyhedral set.

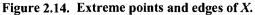
from the fact that  $\alpha \mathbf{x}' \leq \beta$  and  $\alpha \mathbf{x}'' \leq \beta$  (since  $\mathbf{x}', \mathbf{x}'' \in X$ ), but  $\lambda(\alpha \mathbf{x}') + (1 - \lambda)(\alpha \mathbf{x}'') = \beta$  (since  $\alpha \overline{\mathbf{x}} = \beta$ ), where  $0 < \lambda < 1$ .

An extreme point can now be defined as follows. Let the hyperplanes associated with the (m + n) defining half-spaces of X be referred to as *defining* hyperplanes of X. Furthermore, note that a set of defining hyperplanes are linearly independent if the coefficient matrix associated with this set of equations has full row rank. Then a point  $\bar{\mathbf{x}} \in X$  is said to be an *extreme point* or a *corner point*, or a *vertex* of X if  $\bar{\mathbf{x}}$  lies on some n linearly independent defining hyperplanes of X. If more than n defining hyperplanes pass through an extreme point, then such an extreme point is called a *degenerate extreme point*. The excess number of planes over n is called its *order of degeneracy*. A polyhedron with at least one degenerate extreme point is said to be a *degenerate polyhedral set*.

This definition of extreme points is readily seen to be equivalent to saying that  $\overline{\mathbf{x}}$  cannot be written as a strict convex combination of two distinct points in X. When  $\overline{\mathbf{x}} \in X$  lies on some *n* linearly independent defining hyperplanes, then if we can write  $\overline{\mathbf{x}} = \lambda \mathbf{x}' + (1 - \lambda)\mathbf{x}''$ , where  $0 < \lambda < 1$  and  $\mathbf{x}'$ ,  $\mathbf{x}'' \in X$ , we have that both  $\mathbf{x}'$  and  $\mathbf{x}''$  also lie on these *n* hyperplanes. The solution to these *n* hyperplane equations, however, is unique. Hence,  $\overline{\mathbf{x}} =$  $\mathbf{x}' = \mathbf{x}''$ . Conversely, if the maximum number of linearly independent defining hyperplanes binding at  $\overline{\mathbf{x}} \in X$  are r < n and are given by  $\mathbf{G}\mathbf{x} = \mathbf{g}$ , where **G** is  $r \times n$ , let  $\mathbf{d} \neq \mathbf{0}$  be a solution to  $\mathbf{G}\mathbf{d} = \mathbf{0}$ . Note that such a **d** exists (why?). Then there exists an  $\varepsilon > 0$  such that  $\mathbf{x}' = (\overline{\mathbf{x}} + \varepsilon \mathbf{d}) \in X$  and  $\mathbf{x}'' = (\overline{\mathbf{x}} - \varepsilon \mathbf{d}) \in X$ , since  $\mathbf{G}\mathbf{x}' = \mathbf{g}$ ,  $\mathbf{G}\mathbf{x}'' = \mathbf{g}$  and the constraints of X that are nonbinding at  $\overline{\mathbf{x}}$ remain satisfied provided  $\varepsilon > 0$  is small enough. Consequently, since  $\overline{\mathbf{x}} =$  $0.5\mathbf{x}' + 0.5\mathbf{x}''$  and  $\mathbf{x}', \mathbf{x}'' \in X$ , we have that  $\overline{\mathbf{x}}$  is not an extreme point of X.

Referring to the polyhedral set in Figure 2.14, note how every extreme point is formed by some n = 3 linearly independent defining hyperplanes, and at every other point, fewer than n = 3 linearly independent defining hyperplanes are binding. Note also that at the indicated degenerate extreme point, four defining hyperplanes are binding. The order of degeneracy is one. In particular,





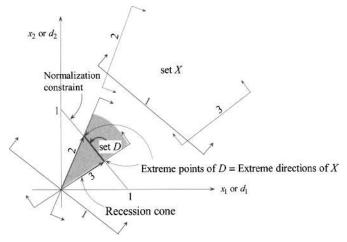
there is more than one choice of selecting n = 3 linearly independent hyperplanes that give this vertex as their unique intersection point. However, no defining hyperplanes or half-space can be omitted without changing the structure of this polyhedron. That is, there are no *redundant* constraints.

#### Faces, Edges, and Adjacent Extreme Points

We have seen that each extreme point  $\overline{\mathbf{x}}$  of X is a unique solution to some *n* linearly independent defining hyperplanes binding at  $\overline{\mathbf{x}}$ . In general, the set of points in X that correspond to some nonempty set of binding defining hyperplanes of X is called a *face* of X. Now, given any face F of X, if r(F) is the maximum number of linearly independent defining hyperplanes that are binding at *all* points feasible to F, then the *dimension of* F, denoted dim(F), is equal to n - r(F). In other words, each linearly independent binding hyperplane results in the loss of one "degree of freedom." Consequently, extreme points are zero-dimensional faces of X. Similarly, an *edge* of X is a one-dimensional face of X, that is, it is the set of points in X formed by the intersection of some (n - 1) linearly independent defining hyperplanes). That is, an edge has one "degree of freedom" imparted by having one less than *n* linearly independent hyperplanes that are binding at all points. Similarly, if r(X) is defined with respect to X itself, then although X is in  $R^n$ , it is actually of

defined with respect to X itself, then although X is in  $R^n$ , it is actually of dimension dim(X) = n - r(X). The set X is said to be *full dimensional* if r(X) = 0, that is, dim(X) = n. Furthermore, the set X (when not full dimensional or viewed in a higher dimension) and the empty set are also sometimes called *improper faces* of X itself. The other faces are called *proper faces*. The highest dimensional proper face of X is of dimension dim(X) - 1(when dim $(X) \ge 1$ ) and is called a *facet* of X.

Finally, two extreme points of X are said to be *adjacent* if the line segment joining them is an edge of X. Hence, adjacent extreme points have some (n-1) common binding linearly independent defining hyperplanes. Figure 2.14 illustrates these definitions.



#### **Recession Directions and Extreme Directions**

In Section 2.4, we characterized the directions of X as vectors **d** satisfying the conditions

$$\mathbf{d} \ge \mathbf{0}, \quad \mathbf{d} \ne \mathbf{0}, \quad \text{and} \quad \mathbf{A}\mathbf{d} \le \mathbf{0}.$$

Geometrically, this so-called *homogeneous system* defines a polyhedral cone (excepting the origin), also known as a *recession cone*, and is obtained by translating the defining hyperplanes of X parallel to themselves until they pass through the origin. To eliminate duplication, these directions may be normalized. To maintain linearity, it is convenient to normalize the directions using the (rectilinear) norm  $|d_1| + \cdots + |d_n| = 1$ , which leads to the normalization constraint  $d_1 + \cdots + d_n = 1$ , since  $\mathbf{d} \ge \mathbf{0}$ . Hence, the set

$$D = \{ \mathbf{d} : \mathbf{A}\mathbf{d} \le \mathbf{0}, \ \mathbf{1}\mathbf{d} = \mathbf{1}, \ \mathbf{d} \ge \mathbf{0} \}$$
(2.2)

characterizes the set of recession directions of X, where 1 is a vector of ones. Figure 2.15 illustrates this set. In fact, as seen in the figure, the *extreme* directions of X are precisely the extreme points of D. Clearly, because of the normalization constraint, a direction  $\mathbf{d} \in D$  cannot be written as a positive linear combination of two distinct directions if and only if it cannot be written as a strict convex combination of two distinct directions in D.

#### Example 2.6

Consider the polyhedral set X given by the inequalities

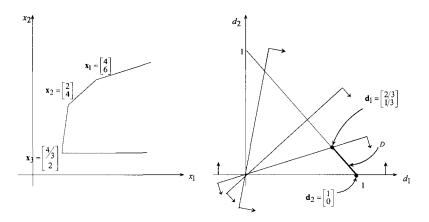


Figure 2.16. Numerical example.

The set is illustrated in Figure 2.16. Its extreme points are given as:

$$\mathbf{x}_1 = \begin{bmatrix} 4 \\ 6 \end{bmatrix}, \quad \mathbf{x}_2 = \begin{bmatrix} 2 \\ 4 \end{bmatrix}, \text{ and } \mathbf{x}_3 = \begin{bmatrix} 4/3 \\ 2 \end{bmatrix}.$$

The set D of Equation (2.2) is given by

$$D = \{ (d_1, d_2) : -3d_1 + d_2 \le 0, -d_1 + d_2 \le 0, \\ -d_1 + 2d_2 \le 0, -d_2 \le 0, d_1 + d_2 = 1, d_1 \ge 0, d_2 \ge 0 \}$$

This set is sketched in Figure 2.16 and has extreme points  $\mathbf{d}_1 = \begin{bmatrix} 2/3 \\ 1/3 \end{bmatrix}$  and

 $\mathbf{d}_2 = \begin{bmatrix} 1 \\ 0 \end{bmatrix}$ . These are the two extreme directions of X.

# 2.7 REPRESENTATION OF POLYHEDRAL SETS

In this section, we discuss the representation of a polyhedral set in terms of extreme points and extreme directions. This alternative representation will prove very useful throughout the book. The proof of the representation theorem given here is insightful and instructive. The reader may want to study this proof in order to develop more confidence with the notions of extreme points and extreme directions.

#### **Basic Ideas**

#### 1. Bounded Polyhedral Sets (Polytopes)

Consider the bounded polyhedral set of Figure 2.17 (recall that a set is *bounded* if there is a number k such that  $||\mathbf{x}|| < k$  for each point **x** in the set), which is formed as the intersection of five half-spaces. We have five extreme points, labeled  $\mathbf{x}_1, \mathbf{x}_2, \mathbf{x}_3, \mathbf{x}_4$ , and  $\mathbf{x}_5$ . Note that any point in the set can be represented

as a convex combination, or a weighted average, of these five extreme points. To illustrate, choose the point  $\mathbf{x}$  shown in Figure 2.17. Note that  $\mathbf{x}$  can be represented as a convex combination of  $\mathbf{y}$  and  $\mathbf{x}_4$ , that is,

$$\mathbf{x} = \lambda \mathbf{y} + (1 - \lambda) \mathbf{x}_{4}$$
, where  $\lambda \in (0, 1)$ .

But y can itself be represented as a convex combination of  $x_1$  and  $x_2$ , that is,

$$\mathbf{y} = \mu \mathbf{x}_1 + (1 - \mu)\mathbf{x}_2$$
, where  $\mu \in (0, 1)$ .

Substituting, we get

$$\mathbf{x} = \lambda \mu \mathbf{x}_1 + \lambda (1 - \mu) \mathbf{x}_2 + (1 - \lambda) \mathbf{x}_4.$$

Since  $\lambda \in (0,1)$  and  $\mu \in (0,1)$ , then  $\lambda \mu$ ,  $\lambda(1 - \mu)$ , and  $(1 - \lambda) \in (0,1)$ . Also,  $\lambda \mu + \lambda(1 - \mu) + (1 - \lambda) = 1$ . In other words, **x** has been represented as a convex combination of the extreme points  $\mathbf{x}_1$ ,  $\mathbf{x}_2$ , and  $\mathbf{x}_4$ . In general, any point in a bounded polyhedral set can be represented as a convex combination of its extreme points. (This is formally established by Theorem 2.1 below.)

#### 2. Unbounded Polyhedral Sets

Let us now consider the case of an unbounded polyhedral set. An example is shown in Figure 2.18. We see that the set has three extreme points  $\mathbf{x}_1$ ,  $\mathbf{x}_2$ , and  $\mathbf{x}_3$ , as well as two extreme directions  $\mathbf{d}_1$  and  $\mathbf{d}_2$ . From Figure 2.18 it is clear that, in general, we can represent every point in the set as a convex combination of the extreme points, plus a nonnegative linear combination of the extreme directions. To illustrate, consider the point  $\mathbf{x}$  in Figure 2.18. The point  $\mathbf{x}$  can be represented as  $\mathbf{y}$  plus a positive multiple of the extreme direction  $\mathbf{d}_2$ . Note that the vector  $\mathbf{x} - \mathbf{y}$  points in the direction  $\mathbf{d}_2$ . But  $\mathbf{y}$  itself is a convex combination of the extreme points  $\mathbf{x}_1$  and  $\mathbf{x}_3$ , and hence,

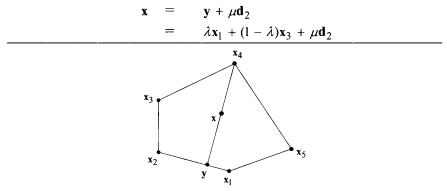
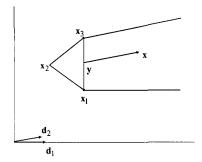


Figure 2.17. Representation in terms of extreme points.



# Figure 2.18. Representation of polyhedral sets in terms of extreme points and extreme directions.

where  $\lambda \in (0,1)$  and  $\mu > 0$ . This discussion is made more precise later.

We now state and prove the *Representation/Resolution/Caratheodory Theorem* for the general case of bounded or unbounded sets X. Figure 2.19 is provided to help conceptualize the ideas of the proof.

#### **Theorem 2.1 Representation Theorem for the General Case**

Let  $X = \{\mathbf{x} : \mathbf{A}\mathbf{x} \le \mathbf{b}, \mathbf{x} \ge \mathbf{0}\}$  be a nonempty (polyhedral) set. Then the set of extreme points is nonempty and has a finite number of elements, say  $\mathbf{x}_1, \mathbf{x}_2, ..., \mathbf{x}_k$ . Furthermore, the set of extreme directions is empty if and only if X is bounded. If X is not bounded, then the set of extreme directions is nonempty and has a finite number of elements, say  $\mathbf{d}_1, \mathbf{d}_2, ..., \mathbf{d}_\ell$ . Moreover,  $\overline{\mathbf{x}} \in X$  if and only if it can be represented as a convex combination of  $\mathbf{x}_1, ..., \mathbf{x}_k$  plus a nonnegative linear combination of  $\mathbf{d}_1, ..., \mathbf{d}_\ell$ , that is,

$$\overline{\mathbf{x}} = \sum_{j=1}^{k} \lambda_j \mathbf{x}_j + \sum_{j=1}^{\ell} \mu_j \mathbf{d}_j$$

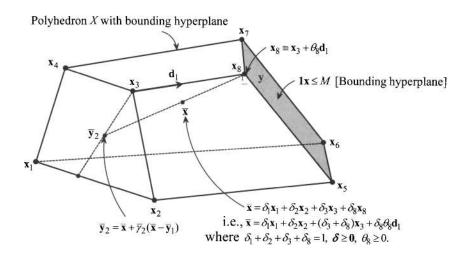
$$\sum_{j=1}^{k} \lambda_j = 1$$

$$\lambda_j \ge 0, \quad j = 1, \dots, k$$

$$\mu_j \ge 0, \quad j = 1, \dots, \ell.$$
(2.3)

#### **Proof:**

For convenience, denote by  $S_p$  and  $S_d$  the sets of extreme points and extreme directions of X. Let us first show that  $1 \le k < \infty$ , where  $|S_p| = k$ . Toward this end, let  $\overline{\mathbf{x}} \in X$ . If  $\overline{\mathbf{x}} \in S_p$ , then  $k \ge 1$ . Otherwise, let r be the maximum number of linearly independent defining hyperplanes binding at  $\overline{\mathbf{x}}$  and let



#### Figure 2.19. Illustration for the proof of Theorem 2.1.

 $\overline{\mathbf{x}} = \lambda \mathbf{y}_1 + (1 - \lambda) \mathbf{y}_2$ , where  $0 < \lambda < 1$  and  $\mathbf{y}_1, \mathbf{y}_2 \in X$ ,  $\mathbf{y}_1 \neq \mathbf{y}_2$ . Note that  $0 \le r < n$ . Let  $\mathbf{d} = \mathbf{y}_2 - \mathbf{y}_1 \ne \mathbf{0}$ , so that  $\mathbf{y}_1 = \overline{\mathbf{x}} - (1 - \lambda)\mathbf{d}$  and  $\mathbf{y}_2 = \overline{\mathbf{x}} + \lambda \mathbf{d}$ . Consider moving from  $\overline{\mathbf{x}}$  along **d** and  $-\mathbf{d}$ . Both directions permit positive step lengths from the foregoing statement, but both cannot permit infinite step lengths since  $X \subseteq \{\mathbf{x} : \mathbf{x} \ge \mathbf{0}\}.$ Hence, without loss of generality, let us say that  $\overline{\gamma} = \max\{\gamma: \overline{\mathbf{x}} - \gamma \mathbf{d} \in X\} < \infty$  and put  $\overline{\mathbf{y}}_1 = \overline{\mathbf{x}} - \overline{\gamma} \mathbf{d}$ . Note that the maximum number of hyperplanes binding at  $\overline{y}_1$  must be  $\overline{r} \ge r+1$ . This follows since the defining hyperplanes binding at  $\overline{x}$  are also binding at  $\overline{y}_1$  (because  $\overline{x}$  is a strict convex combination of  $\overline{y}_1$  and  $y_2$ ). Moreover, at least one additional linearly independent hyperplane must be binding at  $\overline{y}_1$  to block any further motion along  $-\mathbf{d}$  and hence determine  $\overline{\gamma}$ . If  $\overline{r} = n$ , then  $\overline{\mathbf{y}}_1 \in S_p$ , and so  $k \ge 1$ . Otherwise, we can replace  $\overline{\mathbf{x}}$  by  $\overline{\mathbf{y}}_1$  and repeat this process until we obtain  $\overline{r} = n$ , which, clearly, must occur finitely. Hence,  $k \ge 1$ . Because the number of ways n linearly independent hyperplanes can be chosen from (m + n) hyperplanes is finite, we also have  $k < \infty$ .

Next, by definition, if X is bounded, then  $D = \emptyset$ , and conversely, if X is unbounded, then  $D \neq \emptyset$ , since X is a convex set. Noting that D is of the same form as X (where the equality in Equation (2.2) can be equivalently written as two inequalities) and that the extreme points of D correspond to the extreme directions of X, we have that  $1 \le \ell < \infty$ .

Now, suppose that  $\overline{\mathbf{x}}$  can be written as in Equation (2.3). Then it is easily verified using Equations (2.1) and (2.2) that  $\overline{\mathbf{x}} \in X$ . Conversely, consider any  $\overline{\mathbf{x}} \in X$ , and let us show that  $\overline{\mathbf{x}}$  can be written as in Equation (2.3). Define the set

$$\overline{X} = X \cap \{\mathbf{x} : \mathbf{1}\mathbf{x} \le M\}$$

where *M* is large enough so that  $\mathbf{1x}_j < M$  for each j = 1, ..., k, and  $\mathbf{1\overline{x}} < M$ . Note that  $\overline{X}$  is bounded, and moreover, extreme points of *X* are also extreme points of  $\overline{X}$ . Let  $\overline{S}_p \equiv \{\mathbf{x}_1, ..., \mathbf{x}_k, ..., \mathbf{x}_{k+u}\}$  be the extreme points of  $\overline{X}$ , where  $0 \le u < \infty$ . Let us first show that we can write  $\overline{\mathbf{x}}$  as a convex combination of points in  $\overline{S}_p$ . If  $\overline{\mathbf{x}} \in \overline{S}_p$ , this is obviously true. Otherwise, let the system  $\mathbf{G}\mathbf{x} =$  $\mathbf{g}$  represent the hyperplanes of  $\overline{X}$  that are binding at  $\overline{\mathbf{x}}$ , and note that rank ( $\mathbf{G}$ )  $\le (n-1)$ . Find a solution  $\mathbf{d} \ne \mathbf{0}$  to the system  $\mathbf{G}\mathbf{d} = \mathbf{0}$ , and compute  $\overline{\gamma}_1 = \max\{\gamma: \overline{\mathbf{x}} + \gamma \mathbf{d} \in \overline{X}\}$ . Note that  $0 < \overline{\gamma}_1 < \infty$  (why?). Denote  $\overline{\mathbf{y}}_1 = \overline{\mathbf{x}} + \overline{\gamma}_1 \mathbf{d}$ . Hence, at  $\overline{\mathbf{y}}_1 \in \overline{X}$ , we have at least one additional linearly independent hyperplane of  $\overline{X}$  binding. If the new binding hyperplane(s) along with  $\mathbf{G}\mathbf{x} = \mathbf{g}$ produce a system of rank *n*, then  $\overline{\mathbf{y}}_1$  is a vertex  $\overline{X}$ . Otherwise, we may repeat this step at  $\overline{\mathbf{y}}_1$  until after at most  $[n - \operatorname{rank}(\mathbf{G})]$  such steps, we obtain a vertex  $\overline{\mathbf{y}}_1$  of  $\overline{X}$  satisfying  $\mathbf{G}\overline{\mathbf{y}}_1 = \mathbf{g}$ . Now, define

$$\overline{\gamma}_2 = \max\{\gamma : \overline{\mathbf{x}} + \gamma(\overline{\mathbf{x}} - \overline{\mathbf{y}}_1) \in \overline{X}\}$$

and put

$$\overline{\mathbf{y}}_2 = \overline{\mathbf{x}} + \overline{\gamma}_2(\overline{\mathbf{x}} - \overline{\mathbf{y}}_1).$$

(See Figure 2.19.) Observe that  $\overline{\gamma}_2 < \infty$  since  $\overline{X}$  is bounded. Also,  $\overline{\gamma}_2 > 0$ , since  $\mathbf{G}[\overline{\mathbf{x}} + \gamma(\overline{\mathbf{x}} - \overline{\mathbf{y}}_1)] = \mathbf{g}$  for all  $\gamma \ge 0$  implies that  $\overline{\gamma}_2$  is determined by some constraint not binding at  $\overline{\mathbf{x}}$ . Hence, in particular,  $\mathbf{G}\overline{\mathbf{y}}_2 = \mathbf{g}$ , and at least one additional linearly independent hyperplane is binding at  $\overline{\mathbf{y}}_2$ . Furthermore,  $\overline{\mathbf{x}}$  is a convex combination  $\delta \overline{\mathbf{y}}_1 + (1 - \delta)\overline{\mathbf{y}}_2$  of  $\overline{\mathbf{y}}_1$  and  $\overline{\mathbf{y}}_2$ , where  $\delta = \overline{\gamma}_2 / (1 + \overline{\gamma}_2)$ . Now, since  $\overline{\mathbf{y}}_1 \in \overline{S}_p$ , if we also have  $\overline{\mathbf{y}}_2 \in \overline{S}_p$ , then we have written  $\overline{\mathbf{x}}$  as a convex combination of points in  $\overline{S}_p$ . Otherwise, we can write  $\overline{\mathbf{y}}_2$  itself as a strict convex combination of some  $\overline{\mathbf{y}}_3$  and  $\overline{\mathbf{y}}_4$ , where  $\overline{\mathbf{y}}_3 \in \overline{S}_p$  and  $\overline{\mathbf{y}}_4$  has at least one additional linearly independent hyperplane binding. Continuing this way, we can ultimately write  $\overline{\mathbf{x}}$  as a convex combination of vertices of  $\overline{S}_p$ , in fact, using no more than  $n - \operatorname{rank}(\mathbf{G}) + 1$  vertices of  $\overline{S}_p$ . Let this representation be given by

$$\overline{\mathbf{x}} = \sum_{j=1}^{k+u} \delta_j \mathbf{x}_j, \quad \text{where } \sum_{j=1}^{k+u} \delta_j = 1, \quad \text{and} \quad \delta \ge 0.$$
 (2.4)

Now, if  $\delta_i = 0$  for j > k, then Equation (2.4) is of the required form of Equation (2.3). Otherwise, consider any  $\mathbf{x}_v$  with v > k and  $\delta_v > 0$ . Note that  $\mathbf{x}_v$  is a new extreme point created by the constraint  $\mathbf{1x} \leq M$ , that is,  $\mathbf{1x} = M$ is one of any *n* linearly independent hyperplanes defining  $\mathbf{x}_v$  in  $\overline{X}$ . The other (n-1) linearly independent hyperplanes come from the defining hyperplanes of X, and therefore define an edge of X. Consequently, there exists some extreme point  $\mathbf{x}_{i(v)}$  of X,  $1 \le i(v) \le k$ , which is the adjacent extreme point of  $\mathbf{x}_{v}$  in  $\overline{X}$ along this edge. Moreover,  $(\mathbf{x}_v - \mathbf{x}_{i(v)})$  is a recession direction of X since no other hyperplane of X stops the progress along this direction from  $\mathbf{x}_{i(v)}$ . More importantly, let  $\overline{\mathbf{d}} = (\mathbf{x}_v - \mathbf{x}_{i(v)})/\theta_v$ , where  $\theta_v = \mathbf{1}(\mathbf{x}_v - \mathbf{x}_{i(v)}) > 0$ . Observe that  $\overline{\mathbf{d}} \in D$ . Furthermore, the (n-1) linearly independent hyperplanes of the homogeneous system Ad  $\leq 0$ , d  $\geq 0$ , which correspond to the (n - 1) linearly independent hyperplanes of X defining  $\mathbf{x}_{v}$ , are binding at  $\overline{\mathbf{d}}$ . Also, from the hyperplanes defining  $\mathbf{x}_{v}$ , these (n-1) hyperplanes along with  $\mathbf{1d} = 1$  produce *n* linearly independent binding hyperplanes of *D* at  $\overline{\mathbf{d}}$ . Hence, the direction  $\overline{\mathbf{d}}$ must be an extreme point  $\mathbf{d}_{i(v)}$ , say, of D and therefore, an extreme direction of X. Consequently, we have  $\mathbf{x}_{v} \equiv \mathbf{x}_{i(v)} + \theta_{v} \mathbf{d}_{j(v)}$ . Substituting this into Equation (2.4) for each such v, and arbitrarily letting i(v) = j(v) = 1 if  $\delta_v = 0$ , we get

$$\overline{\mathbf{x}} = \sum_{j=1}^{k} \delta_j \mathbf{x}_j + \sum_{\nu=k+1}^{k+u} \delta_\nu \mathbf{x}_{i(\nu)} + \sum_{\nu=k+1}^{k+u} \delta_\nu \theta_\nu \mathbf{d}_{j(\nu)},$$

which is of the form Equation (2.3). This completes the proof.

# **Corollary 2.1**

Any  $\overline{\mathbf{x}} \in X$  can be represented as in Equation (2.3) using no more than min  $\{(n + 1), (k + \ell)\}$  positive  $\lambda_i$ - and  $\mu_i$ -variables.

## **Proof:**

Given  $\overline{\mathbf{x}} \in X$ , Theorem 2.1 asserts that there exists a solution to Equation (2.3). Let r be the rank of the coefficient matrix associated with the equality system in Equation (2.3). Hence,  $r = \min \{(n + 1), (k + \ell)\}$ . Furthermore, note that the set of  $(\lambda, \mu)$  satisfying Equation (2.3) forms a polyhedral set in  $\mathbb{R}^{k+\ell}$ , and by Theorem 2.1, this set has an extreme point. Since there must be  $(k + \ell)$  linearly independent hyperplanes binding at any such extreme point and the equality system provides r such hyperplanes, we must have at least  $(k + \ell - r)$  additional  $\lambda_j$ - and  $\mu_j$ -variables equal to zero at an extreme point of Equation (2.3). Consequently, there exists a representation of  $\overline{\mathbf{x}}$  in Equation (2.3) in which at most r of the  $\lambda_j$ - and  $\mu_j$ -variables are positive. This completes the proof.

Theorem 2.1 suggests a constructive algorithm for actually representing a given point  $\overline{\mathbf{x}} \in X$  in terms of no more than (n + 1) extreme points and n extreme directions, using a number of elementary computational operations such as additions, multiplications, and comparisons, which are bounded above by a polynomial in n of degree  $\leq 4$ . That is, it suggests a *polynomial-time algorithm* of complexity bounded by  $O(n^4)$  to obtain such a representation (see Exercise 2.56). Note that if X is bounded, then the algorithm uses no more than min  $\{(n + 1), k\}$  of its extreme points in the representation.

#### Example 2.7

Consider the polyhedral set of Example 2.6 that is illustrated in Figure 2.16. Let us represent the point  $\overline{\mathbf{x}} = \begin{pmatrix} 4 \\ 3 \end{pmatrix} \in X$  as in Equation (2.3). Bound X by constructing the plane  $x_1 + x_2 \leq M$  similar to Figure 2.19 to obtain the set  $\overline{X}$ . Proceeding as in the proof of Theorem 2.1, since no constraints of  $\overline{X}$  are binding at  $\overline{\mathbf{x}}$ , pick  $\mathbf{d} = (0, 1)$  arbitrarily. Thus  $\overline{\gamma}_1 = \max\{\gamma : (4, 3) + \gamma(0, 1) \in \overline{X}\} = 3$ , and hence we get  $\overline{\mathbf{y}}_1 = (4, 6)$ . Since two linearly independent equations are binding at  $\overline{\mathbf{y}}_1$ , we have that  $\overline{\mathbf{y}}_1$  is an extreme point  $\mathbf{x}_1$  of  $\overline{X}$ . Next, we compute  $\overline{\gamma}_2 = \max\{\gamma : (4, 3) + \gamma(0, -3) \in \overline{X}\} = 1/3$ , and hence we get  $\overline{\mathbf{y}}_2 = (4, 2)$ . Therefore, we have  $\overline{\mathbf{x}} = \delta \overline{\mathbf{y}}_1 + (1 - \delta) \overline{\mathbf{y}}_2$  where  $\delta = (1/3)/(4/3) = 1/4$ . Hence,

$$\overline{\mathbf{x}} = (1/4)\mathbf{x}_1 + (3/4)\overline{\mathbf{y}}_2$$

Next, observe that one constraint  $x_2 = 2$  is binding at  $\overline{y}_2$ . Repeating the process at  $\overline{y}_2$ , and using  $\mathbf{d} = (1, 0)$  as a solution to the homogeneous system  $x_2 = 0$ , we get

$$\overline{\mathbf{y}}_2 = \frac{(M-6)}{(M-10/3)}\mathbf{x}_3 + \frac{8/3}{(M-10/3)}\mathbf{x}_4$$

where  $\mathbf{x}_3 = (4/3, 2)$  and  $\mathbf{x}_4 = (M-2, 2)$ . Substituting, we obtain

$$\overline{\mathbf{x}} = \frac{1}{4}\mathbf{x}_1 + \frac{3(M-6)}{4(M-10/3)}\mathbf{x}_3 + \frac{2}{(M-10/3)}\mathbf{x}_4.$$

Now, at  $\mathbf{x}_4 = (M - 2, 2)$ , which is of the form of Equation (2.4), only one constraint ( $x_2 = 2$ ) of X is binding. This gives via its homogeneous solution the extreme direction  $\mathbf{d}_1 = (1,0)$  of X, and so we get the adjacent extreme point of  $\mathbf{x}_4$  in  $\overline{X}$  by searching along  $-\mathbf{d}_1$  as  $\mathbf{x}_3 = (4/3, 2)$ . This gives  $\mathbf{x}_4 = \mathbf{x}_3 + \theta \mathbf{d}_1$ , where  $\theta = \mathbf{1}(\mathbf{x}_4 - \mathbf{x}_3) = (M - 10/3)$ . Substituting for  $\mathbf{x}_4$ , we finally obtain

$$\overline{\mathbf{x}} = \frac{1}{4}\mathbf{x}_1 + \frac{3(M-6)}{4(M-10/3)}\mathbf{x}_3 + \frac{2}{(M-10/3)}[\mathbf{x}_3 + (M-10/3)\mathbf{d}_1]$$

or

$$\overline{\mathbf{x}} = \frac{1}{4}\mathbf{x}_1 + \frac{3}{4}\mathbf{x}_3 + 2\mathbf{d}_1$$

which is of the required form of Equation (2.3). Note that this representation is not unique. Another representation for  $\bar{\mathbf{x}}$  is

$$\overline{\mathbf{x}} = \frac{1}{2}\mathbf{x}_2 + \frac{1}{2}\mathbf{x}_3 + \frac{7}{3}\mathbf{d}_1.$$

Note from Figure 2.18 that n = 2, k = 3, and  $\ell = 2$  in this problem. Hence, min $\{(n + 1), (k + \ell)\} = 3$ , and hence, both representations use the upper bound number of terms prescribed by Corollary 2.1. In this case, a lower bound on the number of terms required in any representation of  $\overline{\mathbf{x}} = (4, 3)$  also happens to be three.

#### Some Insights into the Equality Constrained Polyhedron

Consider the nonempty polyhedral set  $X = {\mathbf{x} : \mathbf{A}\mathbf{x} = \mathbf{b}, \mathbf{x} \ge 0}$  where  $\mathbf{A}$  is  $m \times n$ and rank( $\mathbf{A}$ ) = m. Note that by equivalently replacing each equality constraint by two inequalities, all the discussion in this section continues to hold true for this case as well. In particular, consider the extreme points of X. As before, these are points in X formed by the intersection of n linearly independent hyperplanes. However, from the equality constraints, we know that m linearly independent hyperplanes are always binding at any feasible solution. Hence, at any extreme point  $\overline{\mathbf{x}}$  of X, there must be some (n - m) additional hyperplanes binding from the nonnegativity constraints, say,  $\mathbf{x}_N = \mathbf{0}$ , which together with  $\mathbf{A}\mathbf{x} = \mathbf{b}$  produce n linearly independent equations in n unknowns, thereby yielding  $\overline{\mathbf{x}}$  as the unique solution. Similarly, one can characterize edges and adjacent extreme points of X following Section 2.6, and note as before that extreme directions of X correspond to extreme points of

$$D = \{ \mathbf{d} : \mathbf{A}\mathbf{d} = \mathbf{0}, \mathbf{1}\mathbf{d} = \mathbf{1}, \mathbf{d} \ge \mathbf{0} \}.$$

Finally, in light of the remark concerning extreme points of X, the reader may find it instructive to read through the proof of Theorem 2.1, thinking of X as the equality constrained set.

#### EXERCISES

[2.1] Show that the vectors

$$\mathbf{a}_1 = \begin{pmatrix} 1 \\ 0 \\ 0 \end{pmatrix}, \quad \mathbf{a}_2 = \begin{pmatrix} 0 \\ 1 \\ 0 \end{pmatrix}, \quad \text{and} \quad \mathbf{a}_3 = \begin{pmatrix} 1 \\ 5 \\ 3 \end{pmatrix}$$

form a basis for  $R^3$ . Supposing that  $\mathbf{a}_2$  is replaced by  $\begin{bmatrix} 0\\1\\1 \end{bmatrix}$ , indicate whether the new set of vector still forms a basis of  $R^3$ .

[2.2] Which of the following collection of vectors form a basis of  $R^3$ , span  $R^3$ , or neither?

a. 
$$\mathbf{a}_{1} = \begin{pmatrix} 1 \\ 2 \\ 1 \end{pmatrix}, \quad \mathbf{a}_{2} = \begin{pmatrix} -1 \\ 0 \\ -1 \end{pmatrix}, \quad \mathbf{a}_{3} = \begin{pmatrix} 0 \\ 0 \\ 1 \end{pmatrix}.$$
  
b.  $\mathbf{a}_{1} = \begin{pmatrix} 1 \\ 3 \\ 2 \end{pmatrix}, \quad \mathbf{a}_{2} = \begin{pmatrix} 2 \\ 0 \\ 5 \end{pmatrix}.$   
c.  $\mathbf{a}_{1} = \begin{pmatrix} -1 \\ 2 \\ 3 \end{pmatrix}, \quad \mathbf{a}_{2} = \begin{pmatrix} 0 \\ 1 \\ 0 \end{pmatrix}, \quad \mathbf{a}_{3} = \begin{pmatrix} 1 \\ 2 \\ 3 \end{pmatrix}, \quad \mathbf{a}_{4} = \begin{pmatrix} -3 \\ 2 \\ 4 \end{pmatrix}.$   
d.  $\mathbf{a}_{1} = \begin{pmatrix} 1 \\ 2 \\ 1 \end{pmatrix}, \quad \mathbf{a}_{2} = \begin{pmatrix} -3 \\ -1 \\ 2 \end{pmatrix}, \quad \mathbf{a}_{3} = \begin{pmatrix} 8 \\ -1 \\ 7 \end{pmatrix}.$   
e.  $\mathbf{a}_{1} = \begin{pmatrix} 1 \\ 4 \\ 2 \end{pmatrix}, \quad \mathbf{a}_{2} = \begin{pmatrix} -1 \\ -4 \\ -1 \end{pmatrix}, \quad \mathbf{a}_{3} = \begin{pmatrix} 0 \\ 1 \\ 0 \end{pmatrix}.$ 

[2.3] Let

$$\mathbf{a}_1 = \begin{pmatrix} -1\\2\\0 \end{pmatrix}, \quad \mathbf{a}_2 = \begin{pmatrix} 3\\2\\5 \end{pmatrix}, \quad \mathbf{a}_3 = \begin{pmatrix} 5/2\\3\\5 \end{pmatrix}.$$

Are these vectors linearly independent? Do they span  $R^3$ ?

[2.4] Let  $\mathbf{a}_1, \mathbf{a}_2, ..., \mathbf{a}_k$  form a basis for  $\mathbb{R}^n$ . Show that  $\mathbf{a}_1, \mathbf{a}_2, ..., \mathbf{a}_k$  are linearly independent. Also show that k = n.

[2.5] Does the following matrix have an inverse? If the answer is yes, find  $A^{-1}$ :

$$\mathbf{A} = \begin{bmatrix} 1 & -4 & 4 & 0 \\ 2 & 5 & 0 & 1 \\ 0 & 2 & 0 & 1 \\ 1 & 3 & 2 & 2 \end{bmatrix}.$$

[2.6] Find the inverse of the following triangular matrix:

$$\mathbf{A} = \begin{bmatrix} 2 & 4 & -3 & -4 \\ 0 & 4 & 3 & 2 \\ 0 & 0 & 2 & 5 \\ 0 & 0 & 0 & -1 \end{bmatrix}.$$

[2.7] Let A be a  $3 \times 5$  matrix. Consider the matrix C obtained by weighting the columns of A with scalars 1, 3/2, -2, 4, and -1, respectively, and adding them up. Write C as a matrix product. Similarly, let D be the weighted sum of the rows of A, using weights 2, -2, and 3/2, respectively. Write D as a matrix product. Likewise, let E be a matrix whose first row is the sum of the rows of A, whose second row is the third row of A, and whose third row is obtained by summing: thrice the first row of A, -5/2 times the second row of A, and twice the third row of A. Write E as a matrix product.

[2.8] Let **B** be an invertible matrix. Show that  $\mathbf{B}^{-1}$  is unique.

[2.9] Suppose that  $\mathbf{a}_1, \mathbf{a}_2, ..., \mathbf{a}_n$  form a basis of  $\mathbb{R}^n$  and  $\mathbf{y} = \lambda_1 \mathbf{a}_1 + \lambda_2 \mathbf{a}_2 + \cdots + \lambda_n \mathbf{a}_n$  with  $\lambda_j = 0$ . Prove that  $\mathbf{a}_1, ..., \mathbf{a}_{j-1}, \mathbf{y}, \mathbf{a}_{j+1}, ..., \mathbf{a}_n$  do not form a basis of  $\mathbb{R}^n$ . [2.10] Let

$$\mathbf{A} = \begin{bmatrix} \mathbf{B} & \mathbf{0} \\ \mathbf{T} & \mathbf{I} \end{bmatrix}$$

where **B** is an  $m \times m$  invertible matrix, **I** is a  $k \times k$  identity matrix, **0** is an  $m \times k$  zero matrix, and **T** is an arbitrary  $k \times m$  matrix. Show that **A** has an inverse and that

$$\mathbf{A}^{-1} = \left[ \frac{\mathbf{B}^{-1} \mid \mathbf{0}}{-\mathbf{T}\mathbf{B}^{-1} \mid \mathbf{I}} \right].$$

[2.11] Show that if A and B are  $n \times n$  matrices that are both invertible, then  $(AB)^{-1} = B^{-1}A^{-1}$ .

[2.12] Let A be an  $n \times n$  invertible matrix. Show that  $A^t$  has an inverse and that  $(A^t)^{-1} = (A^{-1})^t$ .

[2.13] Let **B** be an invertible matrix with nonnegative entries. Show that every row of  $\mathbf{B}^{-1}$  has a least one positive entry.

[2.14] Let  $\mathbf{A} = (\mathbf{a}_1, \mathbf{a}_2, ..., \mathbf{a}_j, ..., \mathbf{a}_m)$  be an invertible  $m \times m$  matrix. Show that  $\mathbf{A}^{-1}\mathbf{a}_j = \mathbf{e}_j$  where  $\mathbf{e}_j$  is a vector of zeros except for a 1 at position j.

[2.15] Let A be an  $n \times n$  matrix. Suppose that B is an  $n \times n$  matrix such that AB = I. Is it necessarily true that A has an inverse? Is it necessarily true that B =  $A^{-1}$ ?

[2.16] If the *i*th row of a square nonsingular matrix **B** is multiplied by a scalar  $\lambda \neq 0$ , what changes would result in  $\mathbf{B}^{-1}$ ?

[2.17] If the *i*th column of a square nonsingular matrix **B** is multiplied by a scalar  $\lambda \neq 0$ , what changes would result in  $\mathbf{B}^{-1}$ ?

[2.18] Find the rank of the following matrices:

(i) 
$$\mathbf{A} = \begin{bmatrix} 1 & 0 & 1 & -1 \\ 2 & 3 & 4 & 1 \\ 1 & 0 & 5 & -3 \end{bmatrix}$$
.  
(ii)  $\mathbf{A} = \begin{bmatrix} -2 & 1 & -3 \\ 2 & 4 & -2 \\ 4 & 3 & 1 \end{bmatrix}$ .

[2.19] Find the determinants of the following matrices.

a. 
$$\mathbf{A} = \begin{bmatrix} 1 & 0 & 1 \\ 2 & 2 & -1 \\ 0 & 1 & 2 \end{bmatrix}$$
.  
b.  $\mathbf{A} = \begin{bmatrix} 1 & 0 & -2 & 1 \\ -3 & 1 & -1 & 1 \\ -2 & 2 & -1 & 2 \\ 1 & 2 & 2 & 5 \end{bmatrix}$ .  
c.  $\mathbf{A} = \begin{bmatrix} 2 & -2 & 1 \\ 1 & 3 & -2 \\ 3 & -2 & -3 \end{bmatrix}$ .

[2.20] Solve the following system by Cramer's Rule:

[2.21] Demonstrate by enumeration that every basis matrix of the following system is triangular:

[2.22] Solve the following system of equations:

Without resolving the system, what is the solution if the right-hand-side of the first equation is changed from 1 to 2?

[2.23] Show that the determinant of a square triangular matrix is the product of the diagonal entries.

[2.24] Find all basic solutions of the following system:

[2.25] Determine whether the following system possesses: (a) no solution, (b) a unique solution, or (c) many (how many?) solutions.

[2.26] Construct a general solution of the system Ax = b where A is an  $m \times n$  matrix with rank m. What is the general solution of the following system?

[2.27] Consider the system  $A\mathbf{x} = \mathbf{b}$  where  $\mathbf{A} = [\mathbf{a}_1, \mathbf{a}_2, ..., \mathbf{a}_n]$  is an  $m \times n$  matrix of rank *m*. Let **x** be any solution of this system. Starting with **x**, construct a basic solution. (*Hint*: Suppose that  $x_1, ..., x_p \neq 0$  and  $x_{p+1}, ..., x_n = 0$ . If p > m, represent one of the columns  $\mathbf{a}_j$ , for j = 1, ..., p, as a linear combination of the remaining vectors. This results in a new solution having a smaller number of nonzero variables. Repeat the process.)

[2.28] Which of the following sets are convex and which are not?

a. 
$$\{(x_1, x_2) : x_1^2 + x_2^2 \ge 3\}.$$

b. 
$$\{(x_1, x_2, x_3) : x_1 + 2x_2 \le 1, x_1 - 2x_3 \le 2\}$$

- c.  $\{(x_1, x_2) : x_2 3x_1^2 = 0\}.$
- d.  $\{(x_1, x_2, x_3) : x_2 \ge x_1^2, x_1 + 2x_2 + x_3 \le 4\}.$
- e.  $\{(x_1, x_2) : x_1 = 3, |x_2| \le 4\}.$

f. 
$$\{(x_1, x_2, x_3) : x_3 = |x_2|, x_1 \le 3\}.$$

# [2.29] Which of the following functions are convex, concave, or neither?

a.  $f(x) = x^2$ .

b. 
$$f(x_1, x_2) = e^{-x_1 - x_2} + 2x_1^2 - 2x_1$$
.

- c.  $f(x_1, x_2) = \max \{f_1(x_1, x_2), f_2(x_1, x_2)\}$  where  $f_1(x_1, x_2) = 3x_1^2 + x_2^2$  and  $f_2(x_1, x_2) = 2x_1^2 5x_2$ .
- d.  $f(x_1, x_2) = \min \{f_1(x_1, x_2), f_2(x_1, x_2)\}$  where  $f_1(\cdot)$  and  $f_2(\cdot)$  are defined in Part (c).

e. 
$$f(x_1, x_2, x_3) = -x_1^2 - 2x_2^2 - x_3^2 + 2x_1x_2 - x_2x_3 + 2x_1 + 5x_3$$
.

f.  $f(x_1, x_2) = x_1^2 + x_2^2 - 2x_1x_2 + x_2$ .

[2.30] Consider the set  $\{(x_1, x_2) : -x_1 + x_2 \le 2, x_1 + 2x_2 \le 8, x_1 \ge 0, x_2 \ge 0\}$ . What is the minimum distance from (-3, 4) to the set? What is the point in the set closest to (-3, 4)? Repeat with the point (6, 4).

[2.31] Let  $\mathbf{a}_1 = \begin{pmatrix} 1 \\ 0 \end{pmatrix}$ ,  $\mathbf{a}_2 = \begin{pmatrix} 2 \\ 3 \end{pmatrix}$ ,  $\mathbf{a}_3 = \begin{pmatrix} -1 \\ 3 \end{pmatrix}$ ,  $\mathbf{a}_4 = \begin{pmatrix} 4 \\ -3 \end{pmatrix}$ , and  $\mathbf{a}_5 = \begin{pmatrix} -4 \\ 3 \end{pmatrix}$ . Illustrate geometrically the collection of all convex combinations of these five points.

[2.32] Show that a hyperplane  $\mathbf{H} = {\mathbf{x}: \mathbf{px} = k}$  and a half-space  $H^+ = {\mathbf{x}: \mathbf{px} \ge k}$  are convex sets.

[2.33] Show that f is convex if and only if its  $epigraph = \{(\mathbf{x}, y) : \mathbf{x} \in \mathbb{R}^n, y \in \mathbb{R}, y \ge f(\mathbf{x})\}$  is a convex set. Similarly, show that f is concave if and only if its  $hypograph = \{(\mathbf{x}, y) : \mathbf{x} \in \mathbb{R}^n, y \in \mathbb{R}^1, y \le f(\mathbf{x})\}$  is a convex set.

[2.34] Show that a differentiable function f is convex if and only if the following inequality holds for each fixed point  $\mathbf{x}_0$  in  $\mathbb{R}^n$ :  $f(\mathbf{x}) \ge f(\mathbf{x}_0) + \nabla f(\mathbf{x}_0)^t(\mathbf{x} - \mathbf{x}_0)$  for all  $\mathbf{x} \in \mathbb{R}^n$ , where  $\nabla f(\mathbf{x}_0)$  is the gradient vector of f at  $\mathbf{x}_0$  given by

$$\left(\frac{\partial f(\mathbf{x}_0)}{\partial x_1}, \frac{\partial f(\mathbf{x}_0)}{\partial x_2}, \dots, \frac{\partial f(\mathbf{x}_0)}{\partial x_n}\right)^l.$$

[2.35] Show that the set of feasible solutions to the following linear program forms a convex set:

$$\begin{array}{ll} \text{Minimize} & \mathbf{cx} \\ \text{subject to} & \mathbf{Ax} = \mathbf{b} \\ & \mathbf{x} \ge \mathbf{0} \end{array}$$

[2.36] Consider the set  $X = \{(x_1, x_2) : x_1 + x_2 \ge 2, x_2 \le 4, x_1, x_2 \ge 0\}$ . Find a hyperplane *H* such that *X* and the point (1, -2) are on different sides of the hyperplane. Write the equation of the hyperplane.

[2.37] If S is an open set, show that the problem

Maximize
$$\mathbf{cx}$$
subject to $\mathbf{x} \in S$ 

where  $\mathbf{c} \neq \mathbf{0}$  possesses no optimal point. (*Note*: S is open if for each  $\mathbf{x}_0 \in S$ , there is an  $\varepsilon > 0$  such that  $\|\mathbf{x} - \mathbf{x}_0\| < \varepsilon$  implies that  $\mathbf{x} \in S$ .)

**[2.38]** Show that C is a convex cone if and only if x and  $y \in C$  imply that  $\lambda x + \mu y \in C$  for all  $\lambda \ge 0$  and  $\mu \ge 0$ .

[2.39] Show that if C is a convex cone, then C has at most one extreme point, namely, the origin.

[2.40] Find the extreme points of the region defined by the following inequalities:

$x_{l}$	+	$2x_{2}$	+	$x_3$	$\leq$	5
$-x_1$	+	$x_2$	+	$2x_{3}$	≤	6
$x_1$ ,		<i>x</i> ₂ ,		<i>x</i> 3	$\geq$	0.

(*Hint*: Consider n = 3 intersecting defining hyperplanes at a time.)

[2.41] Why does the following set have directions? Find all its extreme directions:

$-x_1$	+	$2x_{2}$			=	3
$2x_{1}$	-	$2x_2$	-	$x_3$	$\leq$	2
				$x_3$	$\geq$	1
$x_1$ ,		$x_{2},$		<i>x</i> ₃	$\geq$	0.

(*Hint*: Enumerate the extreme points of its normalized set of directions. What else needs to be checked?)

[2.42] Find all extreme points of the following polyhedral set:

$$X = \{(x_1, x_2, x_3) : x_1 - x_2 + x_3 \le 1, x_1 - 2x_2 \le 4, x_1, x_2, x_3 \ge 0\}.$$

Does X have any recession directions? Why?

[2.43] Let  $X = {\mathbf{x} : \mathbf{Ax} \le \mathbf{b}} \subseteq \mathbb{R}^n$  and let  $\mathbf{x}_0 \in X$  be such that fewer than n linearly independent hyperplanes defining X are active at  $\mathbf{x}_0$ . Show that  $\mathbf{x}_0$  cannot be an extreme point of X.

[2.44] Prove in detail that a polyhedral set X is bounded if and only if it has no directions.

[2.45] Consider the nonempty polyhedral set  $X = \{x : Ax = b, x \ge 0\}$ . Show directly by definition that **d** is a direction of the set if and only if  $\mathbf{d} \ne 0$ ,  $A\mathbf{d} = \mathbf{0}$ , and  $\mathbf{d} \ge \mathbf{0}$ . Obtain analogous results if  $Ax = \mathbf{b}$  is replaced by  $A_1x = \mathbf{b}_1$ ,  $A_2x \ge \mathbf{b}_2$ .

[2.46] Given a nonempty polyhedron X, a face F of X is also defined as the intersection of a supporting hyperplane of X with X itself. (A hyperplane supports X if X lies completely in one half-space defined by the hyperplane and the intersection of the hyperplane with X is nonempty.) Show the equivalence between this definition and the one given in Section 2.6.

[2.47] You are given the following polyhedral set. Identify the faces, extreme points, extreme directions, and extreme rays of the set.

[2.48] Let  $X = \{(x_1, x_2) : x_1 - x_2 \le 3, -x_1 + 3x_2 \le 3, x_1 \ge -3\}$ . Find all extreme points of X and represent  $\mathbf{x} = (0, 1)$  as a convex combination of the extreme points.

[2.49] Answer the following questions and provide a brief explanation or illustration:

- a. Is it possible for X in Equation (2.1) to be empty but D in Equation (2.2) to be nonempty?
- b. Is there a relationship between redundancy and degeneracy of a polyhedral set?
- c. Does degeneracy imply redundancy in two dimensions?
- d. If the intersection of a finite number of half-spaces is nonempty, then this set has at least one extreme point. True or false? Explain.
- e. An unbounded n-dimensional polyhedral set can have at most n extreme directions. True or false? Explain.
- f. What is the maximum (actual) dimension of  $X = \{\mathbf{x} : \mathbf{A}\mathbf{x} = \mathbf{b}, \mathbf{x} \ge \mathbf{0}\}$ , where A is  $m \times n$  of rank r, with  $r \le m \le n$ ?

[2.50] Find all extreme points and extreme directions of the following polyhedral set:

$$X = \{ (x_1, x_2, x_3, x_4) : -x_1 + x_2 - 2x_3 \le 1, \\ -2x_1 - x_3 + 2x_4 \le 2, \ x_1, x_2, x_3, x_4 \ge 0 \}.$$

Represent  $\mathbf{x} = (1, 1, 1, 2)$  as a convex combination of the extreme points of X plus a nonnegative combination of the extreme directions of X.

[2.51] Show that an unbounded polyhedral set of the form  $\{x : Ax = b, x \ge 0\}$  has at least one extreme direction. In particular, using the normalized direction set D in lieu of X in the proof of Theorem 2.1, show how you can start with any direction **d** in D and reduce it to an extreme direction.

[2.52] Consider the polyhedral set  $X = {\mathbf{x} : \mathbf{px} = k}$  where **p** is a nonzero vector and k is a scalar. Show that X has neither extreme points nor extreme rays. How do you explain this in terms of the general Representation Theorem?

[2.53] Let  $X = {\mathbf{x} : \mathbf{A}\mathbf{x} = \mathbf{b}, \mathbf{x} \ge \mathbf{0}}$  where **A** is an  $m \times n$  matrix with rank *m*. Show that **d** is an extreme direction of X if and only if **d** is a positive multiple of the vector  $(-\mathbf{y}_{i}^{t}, 0, 0, ..., 1, 0, ..., 0)^{t}$  where the 1 appears in position *j*, and where:

$$\mathbf{y}_{j} = \mathbf{B}^{-1}\mathbf{a}_{j} \leq \mathbf{0},$$
  

$$\mathbf{A} = [\mathbf{B}, \mathbf{N}] \text{ where } \mathbf{B} \text{ is an } m \times m \text{ invertible matrix}$$
  

$$\mathbf{a}_{j} = a \text{ column of } \mathbf{N}.$$

(*Hint*: Consider extreme points of the normalized direction set.) Illustrate by the following system:

[2.54] In the proof of Theorem 2.1, consider the direction  $\overline{\mathbf{d}}$  given by  $(\mathbf{x}_{v} - \mathbf{x}_{i(v)})/\theta_{v}$ . Show how you would algebraically obtain  $\overline{\mathbf{d}}$ , given the extreme point  $\mathbf{x}_{v}$  of  $\overline{X}$ , v > k.

[2.55] Consider the polyhedral set  $X = \{\mathbf{x} : \mathbf{Q}\mathbf{x} \le \mathbf{q}\}$ , where  $\mathbf{Q}$  is  $m \times n$ . Mathematically characterize the statement that an *entire line belongs to X*. What does this imply about the rank of  $\mathbf{Q}$ ? Show that a nonempty polyhedron has extreme points if and only if it contains no lines.

[2.56] Based on Theorem 2.1 and its proof, construct a polynomial-time algorithm of complexity bounded by  $O(n^4)$  in order to obtain a representation of  $\overline{\mathbf{x}} \in X$  in terms of no more than (n + 1) extreme points and *n* extreme directions of X. Show that the number of extreme points needed in the representation by this algorithm is no more than the bound provided by Corollary 2.1 when X is a bounded set.

# NOTES AND REFERENCES

- 1. Sections 2.1 through 2.3 present a quick review of some relevant results of vector and matrix algebra.
- 2. Sections 2.4 and 2.5 give some basic definitions and properties of convex sets, convex cones, and convex functions. For more details the reader may refer to Eggleston [1958], Mangasarian [1969], Bazaraa, Sherali, and Shetty [2006], and Rockafellar [1970].
- 3. Correspondence between bases and extreme points is established in the next chapter in Section 3.2, and an algebraic characterization of extreme directions is presented in Exercise 2.53.
- 4. The representation theorem for polyhedral sets evolved from the work of Minkowski [1910] and Goldman and Tucker [1956]. The result is also true for (nonpolyhedral) convex sets that contain no lines. See Rockafellar [1970] and Bazaraa and Shetty [1976]. The geometric proof of Theorem 2.1 in Section 2.6 is taken from Sherali [1987b]. (Parts of the proof, parts of Example 2.7, and Figure 2.17 are reprinted from H. D. Sherali, "A Constructive Proof of the Representation Theorem for Polyhedral Sets Based on Fundamental Definitions," *American Journal of Mathematical and Management Sciences*, Vol. 7 (1987), 253–270, Copyright © 1987 by the American Sciences Press, Inc., 20 Cross Road, Syracuse, New York 13224. Reprinted by permission.) For further geometric insights, see Akgul [1988], Grunbaum [1967], Murty [1983, 1985], and Sommerville [1958].

# **THREE: THE SIMPLEX METHOD**

In this chapter we begin to discuss Dantzig's *simplex method*, which was conceived in the summer of 1947 for solving linear programming problems. The first significant application of this method occurred soon after in the fall of 1947. J. Laderman solved a diet-planning linear program with nine equality constraints and 27 nonnegative variables at the National Bureau of Standards. Using desk calculators, this problem took 120 man-days to solve and the worksheets were laboriously glued together and spread out like a "table cloth." Today, using modern-age computer facilities and sophisticated implementations of the simplex method, linear programs having more than tens-of-thousands of constraints and variables are readily solvable. Although several variants of the simplex method have evolved and other new competing algorithms have been proposed (see Chapter 8), the simplex method remains a viable and popular tool for solving linear programming problems. It also provides further insights into the facial structure of polyhedral sets that define the underlying feasible region for linear programs.

We begin our discussion of the simplex method by showing that if an optimal solution exists, then an optimal extreme point also exists. Extreme points are then characterized in terms of basic feasible solutions. We then describe the simplex method for improving these solutions until optimality is reached, or else until we conclude that the optimal value is unbounded. Both geometric and algebraic descriptions are provided. The well-known tableau format of the simplex method is also discussed. This is a key chapter, fundamental to the development of many other chapters in the book.

# **3.1 EXTREME POINTS AND OPTIMALITY**

We observed from Figure 1.3 that when an optimal solution of a linear programming problem exists, an optimal extreme point also exists. This observation is always true, as will be shown shortly.

Consider the following linear programming problem:

$$\begin{array}{ll} \text{Minimize} & \mathbf{cx} \\ \text{subject to} & \mathbf{Ax} = \mathbf{b} \\ & \mathbf{x} \ge \mathbf{0}. \end{array}$$

Let  $\mathbf{x}_1, \mathbf{x}_2, ..., \mathbf{x}_k$  be the extreme points of the constraint set, and let  $\mathbf{d}_1, \mathbf{d}_2, ..., \mathbf{d}_\ell$ , be the extreme directions of the constraint set. Recall that any point  $\mathbf{x}$  such that  $\mathbf{A}\mathbf{x} = \mathbf{b}$  and  $\mathbf{x} \ge \mathbf{0}$  can be represented as

$$\mathbf{x} = \sum_{j=1}^{k} \lambda_j \mathbf{x}_j + \sum_{j=1}^{\ell} \mu_j \mathbf{d}_j$$

where

$$\sum_{j=1}^{k} \lambda_j = 1$$
  

$$\lambda_j \ge 0, \qquad j = 1, \dots, k$$
  

$$\mu_j \ge 0, \qquad j = 1, \dots, \ell.$$

Therefore, the linear programming problem can be *conceptually* transformed into a problem in the variables  $\lambda_1, \lambda_2, ..., \lambda_k, \mu_1, \mu_2, ..., \mu_\ell$ , resulting in the following equivalent linear program:

Minimize 
$$\sum_{j=1}^{k} (\mathbf{c}\mathbf{x}_{j})\lambda_{j} + \sum_{j=1}^{\ell} (\mathbf{c}\mathbf{d}_{j})\mu_{j}$$
subject to 
$$\sum_{j=1}^{k} \lambda_{j} = 1$$
$$\lambda_{j} \ge 0, \qquad j = 1, ..., k$$
$$\mu_{j} \ge 0, \qquad j = 1, ..., \ell.$$

Assume that  $k \ge 1$ . Since the  $\mu_j$ -variables can be made arbitrarily large, the minimum is  $-\infty$  if  $\mathbf{cd}_j < 0$  for some  $j \in \{1, ..., \ell\}$ . If  $\mathbf{cd}_j \ge 0$  for all  $j = 1, ..., \ell$ , then the corresponding  $\mu_j$  can be chosen as zero. Now, in order to minimize  $\sum_{j=1}^{k} (\mathbf{cx}_j) \lambda_j$  over  $\lambda_1, \lambda_2, ..., \lambda_k$  satisfying  $\lambda_j \ge 0$  for j = 1, ..., k, and  $\sum_{j=1}^{k} \lambda_j = 1$ , we simply find the minimum  $\mathbf{cx}_j$ , say  $\mathbf{cx}_p$ , let  $\lambda_p = 1$ , and set all other  $\lambda_j$ -variables equal to zero.

To summarize, given feasibility, the optimal value of the linear problem is finite if and only if  $\mathbf{cd}_j \ge 0$  for all extreme directions. Furthermore, if this is the case, then we can find a minimizing point by selecting a solution having the minimum objective value among all extreme points. This shows that if an optimal solution exists, we must be able to find an optimal extreme point solution. Of course, if the minimum  $\mathbf{cx}_j$  value occurs at more than one index, then each corresponding extreme point is an optimal point and each convex combination of these points is an optimal solution (why?). In fact, the entire set of alternative optimal solutions is given by the set of convex combinations of such points plus a nonnegative linear combination of the extreme directions  $\mathbf{d}_j$ that satisfy  $\mathbf{cd}_j = 0$  (why?).

# Example 3.1

Consider the region defined by the following constraints:

 $-x_1 + x_2 \leq 2$ 

Note that this region has three extreme points  $\mathbf{x}_1$ ,  $\mathbf{x}_2$ , and  $\mathbf{x}_3$ , and two extreme directions  $\mathbf{d}_1$  and  $\mathbf{d}_2$  (see Figure 3. 1). These are (without normalizing  $\mathbf{d}_2$ )

$$\mathbf{x}_{1} = \begin{bmatrix} 0 \\ 0 \end{bmatrix} \qquad \mathbf{x}_{2} = \begin{bmatrix} 0 \\ 2 \end{bmatrix} \qquad \mathbf{x}_{3} = \begin{bmatrix} 2 \\ 4 \end{bmatrix}$$
$$\mathbf{d}_{1} = \begin{bmatrix} 1 \\ 0 \end{bmatrix} \qquad \mathbf{d}_{2} = \begin{bmatrix} 2 \\ 1 \end{bmatrix}.$$

Now, suppose that we are minimizing  $x_1 - 3x_2$  over the foregoing region. We see from Figure 3.1a that the problem is unbounded and has value  $-\infty$ . In this case, we have

$$\mathbf{cx}_{1} = (1, -3) \begin{bmatrix} 0 \\ 0 \end{bmatrix} = 0$$
  
$$\mathbf{cx}_{2} = (1, -3) \begin{bmatrix} 0 \\ 2 \end{bmatrix} = -6$$
  
$$\mathbf{cx}_{3} = (1, -3) \begin{bmatrix} 2 \\ 4 \end{bmatrix} = -10$$
  
$$\mathbf{cd}_{1} = (1, -3) \begin{bmatrix} 1 \\ 0 \end{bmatrix} = 1$$
  
$$\mathbf{cd}_{2} = (1, -3) \begin{bmatrix} 2 \\ 1 \end{bmatrix} = -1.$$

The preceding problem is equivalent to the following:

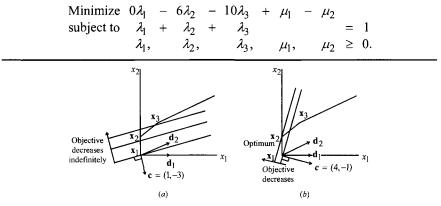


Figure 3.1. Extreme directions and optimality: (a) Unbounded optimal value. (b) Bounded optimal solution.

Since  $\mathbf{cd}_2 = -1 < 0$  and  $\mu_2$  can be made arbitrarily large without violating the foregoing constraints, the objective value can be made  $-\infty$  by letting  $\mu_2 = \infty$ . Then  $\mu_1$  can be chosen equal to zero. Any set of nonnegative  $\lambda_1$ ,  $\lambda_2$ ,  $\lambda_3$ adding to 1 satisfies the foregoing constraints, for example,  $\lambda_1 = 1$ ,  $\lambda_2 = \lambda_3 = 0$ . This illustrates the necessary and sufficient condition for unboundedness for a feasible linear program, namely,  $\mathbf{cd} < 0$  for some extreme direction  $\mathbf{d}$ .

Now, consider the problem of minimizing  $4x_1 - x_2$  over the same region. From Figure 3.1b the optimal solution is the extreme point  $\mathbf{x}_2 = \begin{bmatrix} 0\\2 \end{bmatrix}$ . In this case we have

$$\mathbf{cx}_{1} = (4, -1) \begin{bmatrix} 0 \\ 0 \end{bmatrix} = 0$$
  
$$\mathbf{cx}_{2} = (4, -1) \begin{bmatrix} 0 \\ 2 \end{bmatrix} = -2$$
  
$$\mathbf{cx}_{3} = (4, -1) \begin{bmatrix} 2 \\ 4 \end{bmatrix} = 4$$
  
$$\mathbf{cd}_{1} = (4, -1) \begin{bmatrix} 1 \\ 0 \end{bmatrix} = 4$$
  
$$\mathbf{cd}_{2} = (4, -1) \begin{bmatrix} 2 \\ 1 \end{bmatrix} = 7.$$

This problem is therefore equivalent to the following:

$$\begin{array}{rclrcl} \text{Minimize} & 0\lambda_1 & -2\lambda_2 & + & 4\lambda_3 & + & 4\mu_1 & + & 7\mu_2 \\ \text{subject to} & \lambda_1 & + & \lambda_2 & + & \lambda_3 & & = & 1 \\ & & \lambda_1, & & \lambda_2, & & \lambda_3, & & \mu_1, & & \mu_2 & \geq & 0. \end{array}$$

Since the coefficients of  $\mu_1$  and  $\mu_2$  in the objective function are positive, we let  $\mu_1 = \mu_2 = 0$ . In order to minimize the expression  $0\lambda_1 - 2\lambda_2 + 4\lambda_3$  subject to  $\lambda_1 + \lambda_2 + \lambda_3 = 1$  and  $\lambda_1, \lambda_2, \lambda_3 \ge 0$ , we let  $\lambda_2 = 1$  and  $\lambda_1 = \lambda_3 = 0$ . This shows that the optimal solution is the extreme point  $\mathbf{x}_2 = \begin{bmatrix} 0 \\ 2 \end{bmatrix}$ .

Minimizing **cx** corresponds to moving the plane **cx** = constant in the direction  $-\mathbf{c}$  as far as possible. When  $\mathbf{c} = (1, -3)$  we can move the plane indefinitely while always intersecting the feasible region, and hence the optimal value is  $-\infty$ . When  $\mathbf{c} = (4, -1)$  we cannot move the plane indefinitely in this fashion and we must stop at the point  $\mathbf{x}_2$ ; otherwise, we will "leave" the feasible region.

#### **3.2 BASIC FEASIBLE SOLUTIONS**

We have developed, in the previous section, a necessary and sufficient condition for an unbounded solution. We also showed that if an optimal solution exists, then an optimal extreme point also exists. The notion of an extreme point is a geometric notion, and an algebraic characterization of extreme points is needed before they can be utilized from a computational point of view.

In this section we introduce basic feasible solutions and show that they correspond to extreme points. This characterization will enable us to algebraically describe the simplex method.

#### **Definition (Basic Feasible Solutions)**

Consider the system Ax = b and  $x \ge 0$ , where A is an  $m \times n$  matrix and b is an *m*-vector. Suppose that rank  $(A, b) = \operatorname{rank} (A) = m$ . After possibly rearranging the columns of A, let A = [B, N] where B is an  $m \times m$  invertible matrix and N is an  $m \times (n - m)$  matrix. The solution  $x = \begin{bmatrix} x_B \\ x_N \end{bmatrix}$  to the equations Ax = b, where

$$\mathbf{x}_B = \mathbf{B}^{-1}\mathbf{b}$$

and

$$\mathbf{x}_N = \mathbf{0}$$

is called a *basic solution* of the system. If  $\mathbf{x}_B \ge \mathbf{0}$ , then  $\mathbf{x}$  is called a *basic feasible solution* of the system. Here **B** is called the *basic matrix* (or simply the *basis*) and **N** is called the *nonbasic matrix*. The components of  $\mathbf{x}_B$  are called *basic variables* (or *dependent variables*) and the components of  $\mathbf{x}_N$  are called *nonbasic variables* (or *independent variables*). If  $\mathbf{x}_B > \mathbf{0}$ , then  $\mathbf{x}$  is called a *nondegenerate basic feasible solution*, and if at least one component of  $\mathbf{x}_B$  is zero, then  $\mathbf{x}$  is called a *degenerate basic feasible solution*.

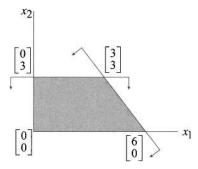
The notion of a basic feasible solution is illustrated by the following two examples.

#### Example 3.2

(Basic Feasible Solutions)

Consider the polyhedral set defined by the following inequalities (and illustrated in Figure 3.2):

By introducing the slack variables  $x_3$  and  $x_4$ , the problem is put in the following standard format:



### Figure 3.2. Basic feasible solutions.

Note that the constraint matrix  $\mathbf{A} = [\mathbf{a}_1, \mathbf{a}_2, \mathbf{a}_3, \mathbf{a}_4] = \begin{bmatrix} 1 & 1 & 1 & 0 \\ 0 & 1 & 0 & 1 \end{bmatrix}$ . From the foregoing definition, basic feasible solutions correspond to finding a 2 × 2 basis **B** with nonnegative  $\mathbf{B}^{-1}\mathbf{b}$ . The following are the possible ways of extracting **B** out of **A**.

1. 
$$\mathbf{B} = [\mathbf{a}_{1}, \mathbf{a}_{2}] = \begin{bmatrix} 1 & 1 \\ 0 & 1 \end{bmatrix}$$
$$\mathbf{x}_{B} = \begin{bmatrix} x_{1} \\ x_{2} \end{bmatrix} = \mathbf{B}^{-1}\mathbf{b} = \begin{bmatrix} 1 & -1 \\ 0 & 1 \end{bmatrix} \begin{bmatrix} 6 \\ 3 \end{bmatrix} = \begin{bmatrix} 3 \\ 3 \end{bmatrix}, \quad \mathbf{x}_{N} = \begin{bmatrix} x_{3} \\ x_{4} \end{bmatrix} = \begin{bmatrix} 0 \\ 0 \end{bmatrix}.$$
  
2. 
$$\mathbf{B} = [\mathbf{a}_{1}, \mathbf{a}_{4}] = \begin{bmatrix} 1 & 0 \\ 0 & 1 \end{bmatrix}$$
$$\mathbf{x}_{B} = \begin{bmatrix} x_{1} \\ x_{4} \end{bmatrix} = \mathbf{B}^{-1}\mathbf{b} = \begin{bmatrix} 1 & 0 \\ 0 & 1 \end{bmatrix} \begin{bmatrix} 6 \\ 3 \end{bmatrix} = \begin{bmatrix} 6 \\ 3 \end{bmatrix}, \quad \mathbf{x}_{N} = \begin{bmatrix} x_{2} \\ x_{3} \end{bmatrix} = \begin{bmatrix} 0 \\ 0 \end{bmatrix}.$$
  
3. 
$$\mathbf{B} = [\mathbf{a}_{2}, \mathbf{a}_{3}] = \begin{bmatrix} 1 & 1 \\ 1 & 0 \end{bmatrix}$$
$$\mathbf{x}_{B} = \begin{bmatrix} x_{2} \\ x_{3} \end{bmatrix} = \mathbf{B}^{-1}\mathbf{b} = \begin{bmatrix} 0 & 1 \\ 1 & -1 \end{bmatrix} \begin{bmatrix} 6 \\ 3 \end{bmatrix} = \begin{bmatrix} 3 \\ 3 \end{bmatrix}, \quad \mathbf{x}_{N} = \begin{bmatrix} x_{1} \\ x_{4} \end{bmatrix} = \begin{bmatrix} 0 \\ 0 \end{bmatrix}.$$
  
4. 
$$\mathbf{B} = [\mathbf{a}_{2}, \mathbf{a}_{4}] = \begin{bmatrix} 1 & 0 \\ 1 & 1 \end{bmatrix}$$
$$\mathbf{x}_{B} = \begin{bmatrix} x_{2} \\ x_{4} \end{bmatrix} = \mathbf{B}^{-1}\mathbf{b} = \begin{bmatrix} -1 & 0 \\ -1 & 1 \end{bmatrix} \begin{bmatrix} 6 \\ 3 \end{bmatrix} = \begin{bmatrix} 6 \\ -3 \end{bmatrix}, \quad \mathbf{x}_{N} = \begin{bmatrix} x_{1} \\ x_{3} \end{bmatrix} = \begin{bmatrix} 0 \\ 0 \end{bmatrix}.$$
  
5. 
$$\mathbf{B} = [\mathbf{a}_{3}, \mathbf{a}_{4}] = \begin{bmatrix} 1 & 0 \\ 0 & 1 \end{bmatrix}$$
$$\mathbf{x}_{B} = \begin{bmatrix} x_{3} \\ x_{4} \end{bmatrix} = \mathbf{B}^{-1}\mathbf{b} = \begin{bmatrix} 1 & 0 \\ 0 & 1 \end{bmatrix} \begin{bmatrix} 6 \\ 3 \end{bmatrix} = \begin{bmatrix} 6 \\ 3 \end{bmatrix}, \quad \mathbf{x}_{N} = \begin{bmatrix} x_{1} \\ x_{2} \end{bmatrix} = \begin{bmatrix} 0 \\ 0 \end{bmatrix}.$$

Note that the points corresponding to 1, 2, 3, and 5 are basic feasible solutions. The point obtained in 4 is a basic solution, but it is not feasible because it violates

the nonnegativity restrictions. In other words, we have four basic feasible solutions, namely:

$$\mathbf{x}_1 = \begin{bmatrix} 3\\3\\0\\0 \end{bmatrix}, \quad \mathbf{x}_2 = \begin{bmatrix} 6\\0\\0\\3 \end{bmatrix}, \quad \mathbf{x}_3 = \begin{bmatrix} 0\\3\\3\\0 \end{bmatrix}, \quad \text{and} \quad \mathbf{x}_4 = \begin{bmatrix} 0\\0\\6\\3 \end{bmatrix}.$$

These points belong to  $R^4$ , since after introducing the slack variables we have four variables. These basic feasible solutions, projected in  $R^2$ —that is, in the  $(x_1, x_2)$  space—give rise to the following four points:

$$\begin{bmatrix} 3\\3 \end{bmatrix}, \begin{bmatrix} 6\\0 \end{bmatrix}, \begin{bmatrix} 0\\3 \end{bmatrix}, \text{ and } \begin{bmatrix} 0\\0 \end{bmatrix}.$$

These four points are illustrated in Figure 3.2. Note that these points are precisely the extreme points of the feasible region.

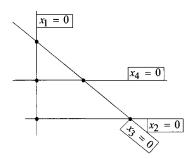
In this example, the possible number of basic feasible solutions is bounded by the number of ways of extracting two columns out of four columns to form the basis. Therefore the number of basic feasible solutions is less than or equal to

$$\binom{4}{2} = \frac{4!}{2!2!} = 6.$$

Out of these six possibilities, one point violates the nonnegativity of  $\mathbf{B}^{-1}\mathbf{b}$ . Furthermore,  $\mathbf{a}_1$  and  $\mathbf{a}_3$  could not have been used to form a basis, since  $\mathbf{a}_1 = \mathbf{a}_3 = \begin{bmatrix} 1 \\ 0 \end{bmatrix}$  are linearly dependent, and hence the matrix  $\begin{bmatrix} 1 & 1 \\ 0 & 0 \end{bmatrix}$  does not qualify as a basis. This leaves four basic feasible solutions. In general, the number of basic feasible solutions is less than or equal to

$$\binom{n}{m} = \frac{n!}{m!(n-m)!}.$$

There is another intuitive way of viewing basic solutions and basic feasible solutions. (This is made more precise in the sequel.) Each constraint, including the nonnegativity constraints, can be associated uniquely with a certain variable. Thus  $x_1 \ge 0$  can be associated with the variable  $x_1$ , and the line  $x_1 = 0$  defines the boundary of the half-space corresponding to  $x_1 \ge 0$ . Also,  $x_1 + x_2 \le 6$  can be associated with the variable  $x_3$ , and  $x_3 = 0$  defines the boundary of the half-space corresponding to  $x_1 + x_2 \le 6$ . Figure 3.3 portrays graphically the boundaries of the various half-spaces defined by the constraints. Now, basic solutions correspond to the intersection of two lines in this graph. The lines



#### Figure 3.3. Associating basic solutions with nonbasic variables.

correspond to the nonbasic variables. In the graph there are five such intersections corresponding to five basic solutions. Note that there is no intersection of the lines  $x_2 = 0$  and  $x_4 = 0$ , and thus no basic solution corresponds to these two variables being nonbasic. Once the feasible region is identified, we can distinguish the basic solutions from those that are also basic feasible solutions.

### Example 3.3

(Degenerate Basic Feasible Solutions)

Consider the following system of inequalities:

This system is illustrated in Figure 3.4. Note that the feasible region is precisely the region of Example 3.2, since the third restriction  $x_1 + 2x_2 \le 9$  is "redundant." After adding the slack variables  $x_3$ ,  $x_4$ , and  $x_5$ , we get

Note that

$$\mathbf{A} = [\mathbf{a}_1, \mathbf{a}_2, \mathbf{a}_3, \mathbf{a}_4, \mathbf{a}_5] = \begin{bmatrix} 1 & 1 & 1 & 0 & 0 \\ 0 & 1 & 0 & 1 & 0 \\ 1 & 2 & 0 & 0 & 1 \end{bmatrix}$$

Let us consider the basic feasible solution with  $\mathbf{B} = [\mathbf{a}_1, \mathbf{a}_2, \mathbf{a}_3]$ :

$$\mathbf{x}_{B} = \begin{bmatrix} x_{1} \\ x_{2} \\ x_{3} \end{bmatrix} = \begin{bmatrix} 1 & 1 & 1 \\ 0 & 1 & 0 \\ 1 & 2 & 0 \end{bmatrix}^{-1} \begin{bmatrix} 6 \\ 3 \\ 9 \end{bmatrix} = \begin{bmatrix} 0 & -2 & 1 \\ 0 & 1 & 0 \\ 1 & 1 & -1 \end{bmatrix} \begin{bmatrix} 6 \\ 3 \\ 9 \end{bmatrix} = \begin{bmatrix} 3 \\ 3 \\ 0 \end{bmatrix},$$

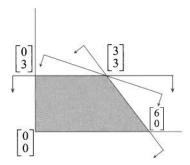


Figure 3.4. Degenerate basic feasible solution.

$$\mathbf{x}_N = \begin{bmatrix} x_4 \\ x_5 \end{bmatrix} = \begin{bmatrix} 0 \\ 0 \end{bmatrix}.$$

Note that this basic feasible solution is degenerate since the basic variable  $x_3 = 0$ . Now, consider the basic feasible solution with  $\mathbf{B} = [\mathbf{a}_1, \mathbf{a}_2, \mathbf{a}_4]$ :

$$\mathbf{x}_{B} = \begin{bmatrix} x_{1} \\ x_{2} \\ x_{4} \end{bmatrix} = \begin{bmatrix} 1 & 1 & 0 \\ 0 & 1 & 1 \\ 1 & 2 & 0 \end{bmatrix}^{-1} \begin{bmatrix} 6 \\ 3 \\ 9 \end{bmatrix} = \begin{bmatrix} 2 & 0 & -1 \\ -1 & 0 & 1 \\ 1 & 1 & -1 \end{bmatrix} \begin{bmatrix} 6 \\ 3 \\ 9 \end{bmatrix} = \begin{bmatrix} 3 \\ 3 \\ 0 \end{bmatrix},$$
$$\mathbf{x}_{N} = \begin{bmatrix} x_{3} \\ x_{5} \end{bmatrix} = \begin{bmatrix} 0 \\ 0 \end{bmatrix}.$$

Note that this basis gives rise to the same basic feasible solution obtained by  $\mathbf{B} = [\mathbf{a}_1, \mathbf{a}_2, \mathbf{a}_3]$ . We can also check that the basic feasible solution with basis  $\mathbf{B} = [\mathbf{a}_1, \mathbf{a}_2, \mathbf{a}_5]$  is given by

$$\mathbf{x}_B = \begin{bmatrix} x_1 \\ x_2 \\ x_5 \end{bmatrix} = \begin{bmatrix} 3 \\ 3 \\ 0 \end{bmatrix}, \qquad \mathbf{x}_N = \begin{bmatrix} x_3 \\ x_4 \end{bmatrix} = \begin{bmatrix} 0 \\ 0 \end{bmatrix}.$$

Note that all three of the foregoing bases represent the single extreme point or basic feasible solution  $(x_1, x_2, x_3, x_4, x_5) = (3, 3, 0, 0, 0)$ . This basic feasible solution is degenerate since each associated basis involves a basic variable at level zero. The remaining extreme points of Figure 3.4 correspond to nondegenerate basic feasible solutions (why?). The reader should also note that degeneracy is not always simply the result of redundant constraints (see Figure 2.14, for example).

#### **Correspondence Between Basic Feasible Solutions and Extreme Points**

We shall now show that the collection of basic feasible solutions and the collection of extreme points are equivalent. In other words, a point is a basic feasible solution if and only if it is an extreme point. Since a linear programming problem having a finite optimal value has an optimal solution at an extreme point, an optimal basic feasible solution can always be found for such a problem.

Consider the following problem:

$$\begin{array}{ll} \text{Minimize} & \mathbf{cx} \\ \text{subject to} & \mathbf{Ax} = \mathbf{b} \\ & \mathbf{x} \ge \mathbf{0}, \end{array}$$

where A is an  $m \times n$  matrix with rank m. Let x be an extreme point of the feasible region. We shall show that x is also a basic feasible solution of the system  $Ax = b, x \ge 0$ .

By the definition given in Section 2.6, there are some *n* linearly independent defining hyperplanes binding at **x**. Since  $A\mathbf{x} = \mathbf{b}$  provides *m* linearly independent binding hyperplanes, there must be some p = n - madditional binding defining hyperplanes from the nonnegativity constraints that together with  $A\mathbf{x} = \mathbf{b}$  provide *n* linearly independent defining hyperplanes binding at **x**. Denoting these *p* additional hyperplanes by  $\mathbf{x}_N = \mathbf{0}$ , we therefore conclude that the system  $A\mathbf{x} = \mathbf{b}$ ,  $\mathbf{x}_N = \mathbf{0}$  has **x** as the unique solution. Now, let **N** represent the columns of the variables  $\mathbf{x}_N$  in **A**, and let **B** be the remaining columns of **A** with  $\mathbf{x}_B$  as the associated variables. Since  $A\mathbf{x} = \mathbf{b}$  can be written as  $B\mathbf{x}_B + N\mathbf{x}_N = \mathbf{b}$ , this means that **B** is  $m \times m$  and invertible, and moreover,  $\mathbf{x}_B$  $= \mathbf{B}^{-1}\mathbf{b} \ge \mathbf{0}$ , since  $\mathbf{x} = (\mathbf{x}_B, \mathbf{x}_N)$  is a feasible solution. Therefore, **x** is a basic feasible solution.

Conversely, suppose that **x** is a basic feasible solution of the system  $A\mathbf{x} = \mathbf{b}$ ,  $\mathbf{x} \ge \mathbf{0}$ . We want to show that **x** is an extreme point. By definition,  $\mathbf{x} = (\mathbf{x}_B, \mathbf{x}_N)$  where correspondingly  $\mathbf{A} = (\mathbf{B}, \mathbf{N})$  such that  $\mathbf{x}_B = \mathbf{B}^{-1}\mathbf{b} \ge \mathbf{0}$  and  $\mathbf{x}_N = \mathbf{0}$ . But this means that the *n* hyperplanes  $A\mathbf{x} = \mathbf{b}$ ,  $\mathbf{x}_N = \mathbf{0}$  are binding at **x** and are moreover linearly independent, since  $\mathbf{B}^{-1}$  exists. Hence, by the definition in Section 2.6, **x** is an extreme point. Therefore, we have shown that every basic feasible solution is an extreme point and vice versa. Exercise 3.15 asks the reader to construct an alternative proof for this characterization.

Every basic feasible solution is equivalent to an extreme point. However, there may exist more than one basis corresponding to the same basic feasible solution or extreme point. A case of this type can occur in the presence of degeneracy, as illustrated in Example 3.3. Referring to the preceding proof, this case corresponds to that of an extreme point at which some  $r > p \equiv n - m$  defining hyperplanes from  $\mathbf{x} \ge \mathbf{0}$  are binding. Hence, for any associated basis, (r - p) of the  $\mathbf{x}_B$ -variables are also zero. Consequently, the number of positive variables is q = m - (r - p) < m. In this case, each possible choice of a basis **B** that includes the columns of these *q* positive variables represents this point (why?).

Clearly, if there exists more than one basis representing an extreme point, then this extreme point is degenerate. However, the converse is *not* necessarily true. Consider the following example of a polyhedral set:

Consider the solution  $\overline{\mathbf{x}} = (0, 1, 0)$ . Observe that this is an extreme point or a basic feasible solution with a corresponding basis having  $x_1$  and  $x_2$  as basic variables. Moreover, this is a degenerate extreme point. There are four defining hyperplanes binding at  $\overline{\mathbf{x}}$ . Moreover, there are three ways of choosing three linearly independent hyperplanes from this set that yield  $\overline{\mathbf{x}}$  as the (unique) solution (how?). However, the basis associated with  $\overline{\mathbf{x}}$  is unique.

In this example, the constraints  $A\mathbf{x} = \mathbf{b}$  imply that  $x_1 = 0$ . However, after fixing  $x_1 = 0$ , we no longer have a full rank system. If this were not the case, then for any degenerate extreme point, there would be more than one corresponding basis. To see this, consider the system  $A\mathbf{x} = \mathbf{b}, \mathbf{x} \ge \mathbf{0}$ , where A is  $m \times n$  of rank m. Let  $\mathbf{x}$  be a degenerate extreme point solution, and let  $\mathbf{x}_B$  and  $\mathbf{x}_N$  be a set of basic and nonbasic variables, respectively, corresponding to a particular basis. As usual, let  $\mathbf{B}$  and  $\mathbf{N}$  be the columns of  $\mathbf{A}$  associated with the variables  $\mathbf{x}_B$  and  $\mathbf{x}_N$ , respectively. Then, the given system is equivalent to

$$\mathbf{B}^{-1}\mathbf{N}\mathbf{x}_N + \mathbf{x}_B = \mathbf{B}^{-1}\mathbf{b} \equiv \overline{\mathbf{b}}$$
$$\mathbf{x}_N, \ \mathbf{x}_R \ge 0.$$

Consider a degenerate basic variable  $x_{B_r}$  (with  $\overline{b_r} = 0$ ), which is such that  $A\mathbf{x} = \mathbf{b}$  does not necessarily imply that  $x_{B_r} = 0$ . Given that such a variable exists, we will construct another basis representing this point. Let  $x_k$  be some component of  $\mathbf{x}_N$  that has a nonzero coefficient  $\theta_r$  in the row corresponding to  $x_{B_r}$ . Note that  $x_k$  exists. Then consider a new choice of (n - m) nonbasic variables given by  $x_{B_r}$  and  $\mathbf{x}_{N-k}$ , where  $\mathbf{x}_{N-k}$  represents the components of  $\mathbf{x}_N$  other than  $x_k$ . Putting  $x_{B_r} = 0$  and  $\mathbf{x}_{N-k} = \mathbf{0}$  above uniquely gives  $x_k = \overline{b_r}/\theta_r = 0$  from row r, and so  $x_{B_i} = \overline{b_i}$  is obtained as before from the other rows. Hence, this corresponds to an alternative basis that represents the same extreme point. Finally, note that if no degenerate basic variable  $x_{B_r}$  of this type exists, then there is only one basis that represents this extreme point.

#### **Existence of Basic Feasible Solutions**

Since a nonempty set  $X = \{\mathbf{x} : \mathbf{A}\mathbf{x} = \mathbf{b}, \mathbf{x} \ge \mathbf{0}\}$  has extreme points (from Theorem 2.1), we know that the system  $\mathbf{A}\mathbf{x} = \mathbf{b}, \mathbf{x} \ge \mathbf{0}$  has at least one basic feasible solution. In fact, starting from any feasible point  $\mathbf{x} \in X$ , the proof of Theorem 2.1 shows how to constructively obtain an extreme point, and hence a basic feasible solution of X. Assuming without loss of generality that rank  $(\mathbf{A}) = m$ , we can examine the binding nonnegativity constraints at this extreme point, and select p = (n - m) of them to correspond to the variables  $\mathbf{x}_N$ , such that the system  $\mathbf{A}\mathbf{x} = \mathbf{b}$ ,  $\mathbf{x}_N = \mathbf{0}$  has rank n (how?). Calling the remaining m variables  $\mathbf{x}_B$  as basic variables, we obtain a corresponding basis.

# Summary of Results

Let us summarize some of the important facts about the following linear programming problem, where A is an  $m \times n$  matrix with rank m.

 $\begin{array}{ll} \text{Minimize} & \mathbf{cx} \\ \text{subject to} & \mathbf{Ax} = \mathbf{b} \\ & \mathbf{x} > \mathbf{0}. \end{array}$ 

# Theorem 3.1

The collection of extreme points corresponds to the collection of basic feasible solutions, and both are nonempty provided that the feasible region is not empty.

# Theorem 3.2

Assume that the feasible region is nonempty. Then a finite optimal solution exists if and only if  $\mathbf{cd}_j \ge 0$  for  $j = 1, ..., \ell$ , where  $\mathbf{d}_1, ..., \mathbf{d}_\ell$  are the extreme directions of the feasible region. Otherwise, the optimal solution value is unbounded.

# Theorem 3.3

If an optimal solution exists, then an optimal extreme point (or equivalently an optimal basic feasible solution) exists.

# Theorem 3.4

For every extreme point (basic feasible solution) there is a corresponding basis (not necessarily unique), and, conversely, for every basis there is a corresponding (unique) extreme point. Moreover, if an extreme point has more than one basis representing it, then it is degenerate. Conversely, a degenerate extreme point has more than one basis representing it if and only if the system Ax = b itself does not imply that the degenerate basic variables corresponding to an associated basis are identically zero.

Now, since the extreme points may be enumerated by algebraically enumerating all basic feasible solutions, which are bounded by  $\binom{n}{m}$ , one may think of simply listing all basic feasible solutions and picking the one having the minimal objective value. This is unsatisfactory, however, for a number of reasons. First, the number of basic feasible solutions is bounded by  $\binom{n}{m}$ , which is large, even for moderate values of *m* and *n*. Second, this simple approach does not tell us if the problem has an unbounded optimal value, which may occur if the feasible region is unbounded. Last, if the feasible region is empty and if we apply the foregoing "simple-minded procedure," we shall discover that the

feasible region is empty, only after all possible ways of extracting m columns out of n columns of the matrix A fail to produce a basic feasible solution, either

on the grounds that **B** does not have an inverse, or else that  $\mathbf{B}^{-1}\mathbf{b} \neq \mathbf{0}$ .

The simplex method is a clever procedure that moves from one extreme point to another extreme point having a better (at least not worse) objective value. It also discovers whether the feasible region is empty and whether the optimal objective value is unbounded. In practice, the method only enumerates a small portion of the extreme points of the feasible region. The key to this method is revealed next.

### 3.3 KEY TO THE SIMPLEX METHOD

The key to the simplex method lies in recognizing the optimality of a given extreme point solution based on local considerations without having to (globally) enumerate all extreme points or basic feasible solutions.

Consider the following linear programming problem:

LP: Minimize  $\mathbf{cx}$ subject to  $\mathbf{Ax} = \mathbf{b}$  $\mathbf{x} \ge \mathbf{0}$ ,

where **A** is an  $m \times n$  matrix with rank *m*. Suppose that we have a basic feasible solution  $\begin{pmatrix} \mathbf{B}^{-1}\mathbf{b}\\ \mathbf{0} \end{pmatrix}$  whose objective value  $z_0$  is given by

$$z_0 = \mathbf{c} \begin{pmatrix} \mathbf{B}^{-1} \mathbf{b} \\ \mathbf{0} \end{pmatrix} = (\mathbf{c}_B, \mathbf{c}_N) \begin{pmatrix} \mathbf{B}^{-1} \mathbf{b} \\ \mathbf{0} \end{pmatrix} = \mathbf{c}_B \mathbf{B}^{-1} \mathbf{b}.$$
(3.1)

Now, let  $\mathbf{x}_B$  and  $\mathbf{x}_N$  denote the set of basic and nonbasic variables for the given basis. Then feasibility requires that  $\mathbf{x}_B \ge \mathbf{0}$ ,  $\mathbf{x}_N \ge \mathbf{0}$ , and that  $\mathbf{b} = \mathbf{A}\mathbf{x} = \mathbf{B}\mathbf{x}_B + \mathbf{N}\mathbf{x}_N$ . Multiplying the last equation by  $\mathbf{B}^{-1}$  and rearranging the terms, we get

$$\mathbf{x}_{B} = \mathbf{B}^{-1}\mathbf{b} - \mathbf{B}^{-1}\mathbf{N}\mathbf{x}_{N}$$
  
=  $\mathbf{B}^{-1}\mathbf{b} - \sum_{j \in J} \mathbf{B}^{-1}\mathbf{a}_{j}x_{j}$   
=  $\mathbf{\overline{b}} - \sum_{j \in J} (\mathbf{y}_{j})x_{j}, \quad \text{say,} \quad (3.2)$ 

where J is the current set of the indices of the nonbasic variables. Noting Equations (3.1) and (3.2) and letting z denote the objective function value, we get

$$z = \mathbf{c}\mathbf{x}$$
  
=  $\mathbf{c}_B \mathbf{x}_B + \mathbf{c}_N \mathbf{x}_N$   
=  $\mathbf{c}_B \left( \mathbf{B}^{-1} \mathbf{b} - \sum_{j \in J} \mathbf{B}^{-1} \mathbf{a}_j x_j \right) + \sum_{j \in J} c_j x_j$  (3.3)  
=  $z_0 - \sum_{j \in J} (z_j - c_j) x_j$ 

where  $z_j = \mathbf{c}_B \mathbf{B}^{-1} \mathbf{a}_j$  for each nonbasic variable.

Using the foregoing transformations, the linear programming problem LP may be rewritten as:

Minimize 
$$z = z_0 - \sum_{j \in J} (z_j - c_j) x_j$$
  
subject to  $\sum_{j \in J} (\mathbf{y}_j) x_j + \mathbf{x}_B = \overline{\mathbf{b}}$  (3.4)  
 $x_j \ge 0, \quad j \in J, \quad \text{and} \quad \mathbf{x}_B \ge 0.$ 

Without loss of generality, let us assume that no row in Equation (3.4) has all zeros in the columns of the nonbasic variables  $x_j$ ,  $j \in J$ . Otherwise, the basic variable in such a row is known in value, and this row can be deleted from the problem. Now, observe that the variables  $\mathbf{x}_B$  simply play the role of slack variables in Equation (3.4). Hence, we can equivalently write LP in the *nonbasic variable space*, that is, in terms of the nonbasic variables, as follows:

Minimize 
$$z = z_0 - \sum_{j \in J} (z_j - c_j) x_j$$
  
subject to  $\sum_{j \in J} (\mathbf{y}_j) x_j \leq \overline{\mathbf{b}}$  (3.5)  
 $x_j \geq 0, \ j \in J.$ 

Note that the number of nonbasic variables is p = (n - m), and so we have represented LP in some *p*-dimensional space. This is to be expected since there are *p* independent variables or *p* degrees of freedom in our constraint system. The values  $(c_j - z_j)$  are referred to as reduced cost coefficients since they are the coefficients of the (nonbasic) variables in this reduced space. The representation (3.4), in which the objective function *z* and the basic variables  $\mathbf{x}_B$  have been solved for in terms of the nonbasic variables, is referred to as a representation of the basic solution in *canonical form*. The key result now simply says the following:

If 
$$(z_j - c_j) \le 0$$
 for all  $j \in J$ , then the current  
basic feasible solution is optimal. (3.6)

This should be clear by noting that since  $z_j - c_j \le 0$  for all  $j \in J$ , we have  $z \ge z_0$  for any feasible solution; but for the current (basic) feasible solution, we know that  $z = z_0$ , since  $x_j = 0$  for all  $j \in J$ .

# **3.4 GEOMETRIC MOTIVATION OF THE SIMPLEX METHOD**

It is instructive to examine the foregoing operations geometrically. Observe that in the nonbasic variable space representation, the feasible region of LP is defined in terms of *n* intersecting half-spaces: *m* associated with the inequality constraints in Equation (3.5), and p = n - m associated with the nonnegativity constraints. Associated with each of these half-spaces, there is a certain *defining* 

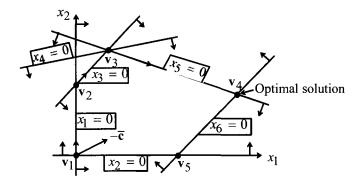


Figure 3.5. Geometric motivation.

*variable* that takes on a value of zero on the corresponding defining hyperplane, and takes on nonnegative values over the corresponding half-space. For the inequalities in Equation (3.5), these defining variables are the basic variables  $\mathbf{x}_B$ , and for the nonnegativity constraints, these defining variables are the  $x_j, j$ 

# $\in J$ , themselves.

Figure 3.5 illustrates a situation in p = 2 dimensions, where n = 6, m = 4,  $J = \{1, 2\}$ , and where  $\mathbf{x}_B = \{x_3, x_4, x_5, x_6\}$ . The defining variables associated with the n = 6 defining hyperplanes are shown against the corresponding hyperplanes in this figure. The extreme points or vertices of the feasible region are labeled as  $\mathbf{v}_1, \dots, \mathbf{v}_5$ , and  $\overline{\mathbf{c}}$  is the reduced cost vector. Note that the feasible region is defined by the restrictions  $x_j \ge 0$ ,  $j = 1, \dots, n$ , in this space. The current basic feasible solution corresponds to the vertex  $\mathbf{v}_1$ , that is, the origin. Notice also that every other extreme point is also defined by the intersection of some p = 2 linearly independent hyperplanes, with the corresponding p defining variables being the nonbasic variables. Hence, for the vertex  $\mathbf{v}_2$  defined by  $x_1 = 0$  and  $x_3 = 0$ , the nonbasic variables are  $x_1$  and  $x_3$ , and the basic variables are  $x_2$ ,  $x_4$ ,  $x_5$ , and  $x_6$ . On the other hand, note that the degenerate vertex  $\mathbf{v}_3$  has three defining hyperplanes planes passing through it, any two of which uniquely define this extreme point as their intersection. Hence, there are three bases representing  $\mathbf{v}_3$ . (Enumerate them.)

Now, consider the origin  $\mathbf{v}_1$  and examine the *p* defining hyperplanes associated with the corresponding nonbasic variables. Holding (p-1) of these hyperplanes binding and moving in a direction feasible to the remaining hyperplane takes us along a one-dimensional ray with vertex at  $\mathbf{v}_1$ . There are *p* such rays. Hence, at  $\mathbf{v}_1$ , since (p-1) = 1, holding  $x_2 = 0$  and increasing  $x_1$ takes us along the  $x_1$  axis, with the objective function changing at a rate of  $\partial z / \partial x_1 = -(z_1 - c_1) = \overline{c_1} < 0$ . Similarly, holding  $x_1 = 0$  and increasing  $x_2$  takes us along the  $x_2$  axis, with the objective function changing at a rate of  $\partial z / \partial x_2 =$  $-(z_2 - c_2) = \overline{c_2} < 0$ . Hence either ray describes an attractive direction of motion.

Suppose that we choose the latter direction of motion. Because this is a feasible direction, it takes us along an edge of the feasible region (why?). Naturally, we would like to move as far as possible along this edge since  $\partial z / \partial x_2 = \overline{c_2}$  is a negative constant. However, our motion is *blocked* by the hyperplane  $x_3 = 0$ , since  $x_3$  has been driven to zero and moving any further would drive  $x_3$ negative. (Of course, if no such *blocking hyperplane* existed, then the optimal solution value would have been unbounded.) Furthermore, since (p-1) linearly independent hyperplanes were binding all along and we were blocked by a new hyperplane, we now have p linearly independent hyperplanes binding, and so we are at another extreme point of the feasible region. In fact, this is an adjacent extreme point with respect to the previous extreme point (why?). At  $v_2$  the nonbasic variables are  $x_1$  and  $x_3$ , and the remaining variables are basic. We have now completed one step known as an iteration or pivot of the simplex method. In this step, the variable  $x_2$  is called the *entering variable* since it entered the set of basic variables, and the variable  $x_3$  is called the *blocking* variable, or the leaving variable, since it blocked our motion or left the set of basic variables with respect to  $v_1$ . The previous and the new basis differ in only one basic variable, and therefore, in only one nonbasic variable. Such bases are called adjacent bases.

Repeating this process at  $v_2$ , we would of course not like to enter  $x_3$ into the basis, since it will only take us back along the reverse of the previous direction. However, holding  $x_3 = 0$  and increasing  $x_1$  takes us along an improving edge (why?). Proceeding in this direction as shown in Figure 3.5, we notice that more than one hyperplane blocks our motion. Suppose that we arbitrarily choose one of these, namely,  $x_4 = 0$  as the blocking hyperplane. Hence,  $x_4$  is the leaving variable, and for current basis representing  $v_3$ , we have that  $x_3$  and  $x_4$  are the nonbasic variables. Now, if we hold  $x_4 = 0$  and move in a direction along which  $x_3$  increases, the objective function value would decrease because this direction makes an acute angle with  $-\overline{c}$ . However, this direction is not feasible. We are blocked by the hyperplane  $x_5 = 0$  even before we begin to move! That is,  $x_5$  leaves the basis giving  $x_4$  and  $x_5$  as our new nonbasic variables, while we are still at the same vertex  $v_3$ . Such a step in which one basis is exchanged for an adjacent basis, both representing the same extreme point solution, is called a degenerate iteration or a degenerate pivot. While such a pivot is undesirable, it may not always be avoidable, unlike as in Figure 3.5 (how?). Certainly, we would not like to be stuck in an infinite loop at an extreme point while performing a sequence of degenerate pivots that takes us in a closed loop of bases, all representing the same extreme point, with the objective function therefore remaining a constant. Such a phenomenon is called cycling and, as shown in Chapter 4, it can indeed occur. Special precautions need to be taken for its prevention.

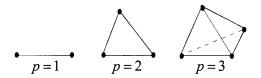


Figure 3.6. Examples of simplices in  $R^p$ , p = 1, 2, 3.

With  $x_4$  and  $x_5$  as the nonbasic variables at  $\mathbf{v}_3$ , holding  $x_5 = 0$  and increasing  $x_4$  takes us along an improving, feasible edge direction and therefore results in a *nondegenerate pivot*. The blocking or leaving variable that gets driven to zero is  $x_6$ , and the new nonbasic variables are  $x_5$  and  $x_6$ . Observe that corresponding to this basis, none of the *p* rays, defined by holding some (p - 1) nonbasic variables equal to zero and increasing the remaining nonbasic variable, lead to an improvement in the objective function, and so our "key result" declares  $\mathbf{v}_4$  to be optimal. In fact,  $\mathbf{v}_4$  is optimal in the polyhedral cone formed by the half–spaces having the current nonbasic variables as defining variables, which indeed contains the feasible region (why?). A path followed by the simplex algorithm along edges of the polyhedron (from  $\mathbf{v}_1$  to  $\mathbf{v}_2$  to  $\mathbf{v}_3$  to  $\mathbf{v}_4$  in the previous example) is known as a *simplex path*.

The reader may note that when we implement the simplex method algebraically, we will be representing the linear program in the nonbasic variable space at every iteration, just as we did at the extreme point  $v_1$ . This will conveniently give us the rate of change in objective function value along each of the *p* incident rays directly from the corresponding reduced cost vector, and so at each iteration, we will be inquiring whether the current origin is optimal or whether we ought to consider moving along one of the current "axis" directions.

Finally, let us point out the origin of the term "simplex" in this algorithm (which is not an antonym of "complex"!). A *simplex* in p dimensions is the convex hull of a set of (p + 1) noncoplanar points in  $R^p$ , that is, points not all

lying on the same hyperplane in  $\mathbb{R}^p$ . Hence, for p = 1 this is a line segment; for p = 2 it is a triangle, and for p = 3 it is a tetrahedron, as shown in Figure 3.6. In particular, given a basis corresponding to an extreme point, examine for convenience the feasible region represented in the space of the nonbasic variables. Note that the convex hull of the current vertex taken as the origin, and some p other points, with one point chosen along each axis, defines a simplex in

 $R^p$  (why?). In fact, by examining the axis directions, the simplex method is verifying whether the origin is optimal for this simplex or whether any of the other vertices of the simplex have a better objective value. Consequently, the simplex method proceeds by examining one such simplex after another, each time inquiring whether the current vertex of the present simplex is optimal for this simplex or not.

### **3.5 ALGEBRA OF THE SIMPLEX METHOD**

We will now translate the geometric process described in the foregoing section into algebra. Toward this end, consider the representation of the linear program LP in the nonbasic variable space, written in equality form as in Equation (3.4). If  $(z_j - c_j) \le 0$  for all  $j \in J$ , then  $x_j = 0$  for  $j \in J$  and  $\mathbf{x}_B = \overline{\mathbf{b}}$  is optimal for LP as noted in Equation (3.6). Otherwise, while holding (p - 1) nonbasic variables fixed at zero, the simplex method considers increasing the remaining variable, say,  $x_k$ . Naturally, we would like  $z_k - c_k$  to be positive, and perhaps the most positive of all the  $z_j - c_j$ ,  $j \in J$ . Now, fixing  $x_j = 0$  for  $j \in J - \{k\}$ , we obtain from Equation (3.4) that

$$z = z_0 - (z_k - c_k) x_k \tag{3.7}$$

and

$$\begin{bmatrix} x_{B_1} \\ x_{B_2} \\ \vdots \\ x_{B_r} \\ \vdots \\ x_{B_m} \end{bmatrix} = \begin{bmatrix} \overline{b_1} \\ \overline{b_2} \\ \vdots \\ \overline{b_r} \\ \vdots \\ \overline{b_m} \end{bmatrix} - \begin{bmatrix} y_{1k} \\ y_{2k} \\ \vdots \\ y_{rk} \\ \vdots \\ y_{mk} \end{bmatrix} x_k.$$
(3.8)

If  $y_{ik} \leq 0$ , then  $x_{B_i}$  increases as  $x_k$  increases, and so  $x_{B_i}$  continues to be nonnegative. If  $y_{ik} > 0$ , then  $x_{B_i}$  will decrease as  $x_k$  increases. In order to satisfy nonnegativity,  $x_k$  is increased until the first point at which some basic variable  $x_{B_r}$  drops to zero. Examining Equation (3.8), it is then clear that the first basic variable dropping to zero corresponds to the minimum of  $\overline{b_i} / y_{ik}$  for positive  $y_{ik}$ . More precisely, we can increase  $x_k$  until

$$x_{k} = \frac{\overline{b}_{r}}{y_{rk}} \equiv \min_{1 \le i \le m} \left\{ \frac{\overline{b}_{i}}{y_{ik}} : y_{ik} > 0 \right\}.$$
 (3.9)

In the absence of degeneracy,  $\overline{b}_r > 0$ , and hence  $x_k = \overline{b}_r / y_{rk} > 0$ . From Equation (3.7) and the fact that  $z_k - c_k > 0$ , it then follows that  $z < z_0$  and the objective function strictly improves. As  $x_k$  increases from level 0 to  $\overline{b}_r / y_{rk}$ , a new feasible solution is obtained. Substituting  $x_k = \overline{b}_r / y_{rk}$  in Equation (3.8) gives the following point:

$$x_{B_i} = \overline{b_i} - \frac{y_{ik}}{y_{rk}} \overline{b_r}, \qquad i = 1, ..., m,$$
$$x_k = \frac{\overline{b_r}}{y_{rk}}, \qquad (3.10)$$

and all other  $x_i$  –variables are zero.

From Equation (3.10),  $x_{B_r} = 0$  and hence, at most *m* variables are positive. The corresponding columns in **A** are  $\mathbf{a}_{B_1}, \mathbf{a}_{B_2}, ..., \mathbf{a}_{B_{r-1}}, \mathbf{a}_k, \mathbf{a}_{B_{r+1}}, ..., \mathbf{a}_{B_m}$ . Note that these columns are linearly independent since  $y_{rk} \neq 0$ . (Recall that if  $\mathbf{a}_{B_1}, ..., \mathbf{a}_{B_r}, ..., \mathbf{a}_{B_m}$  are linearly independent, and if  $\mathbf{a}_k$  replaces  $\mathbf{a}_{B_r}$ , then the new columns are linearly independent if  $\mathbf{a}_k$  is escentral to the point given by Equation (3.10) is a basic feasible solution.

To summarize, we have algebraically described an *iteration*, that is, the process of transforming from one basis to an adjacent basis. This is done by increasing the value of a nonbasic variable  $x_k$  with positive  $z_k - c_k$  and adjusting the current basic variables. In the process, the variable  $x_{B_r}$  drops to zero. The variable  $x_k$  hence enters the basis and  $x_{B_r}$  leaves the basis. In the absence of degeneracy the objective function value strictly decreases, and hence the basic feasible solutions generated are distinct. Because there exists only a finite number of basic feasible solutions, the procedure would terminate in a finite number of steps.

#### Example 3.4

Introduce the slack variables  $x_3$  and  $x_4$  to put the problem in a standard form. This leads to the following constraint matrix A:

$$\mathbf{A} = [\mathbf{a}_1, \, \mathbf{a}_2, \, \mathbf{a}_3, \, \mathbf{a}_4] = \begin{bmatrix} 1 & 2 & 1 & 0 \\ 0 & 1 & 0 & 1 \end{bmatrix}.$$

Consider the basic feasible solution corresponding to  $\mathbf{B} = [\mathbf{a}_1, \mathbf{a}_2]$ . In other words,  $x_1$  and  $x_2$  are the basic variables, while  $x_3$  and  $x_4$  are the nonbasic variables. The representation of the problem in this nonbasic variable space as in Equation (3.4) with  $J = \{3, 4\}$  may be obtained as follows. First, compute:

$$\mathbf{B}^{-1} = \begin{bmatrix} 1 & 2 \\ 0 & 1 \end{bmatrix}^{-1} = \begin{bmatrix} 1 & -2 \\ 0 & 1 \end{bmatrix}, \qquad \mathbf{c}_B \mathbf{B}^{-1} = (1, 1) \begin{bmatrix} 1 & -2 \\ 0 & 1 \end{bmatrix} = (1, -1).$$

Hence,

$$\mathbf{y}_3 = \mathbf{B}^{-1}\mathbf{a}_3 = \begin{bmatrix} 1 & -2\\ 0 & 1 \end{bmatrix} \begin{pmatrix} 1\\ 0 \end{pmatrix} = \begin{bmatrix} 1\\ 0 \end{bmatrix},$$
$$\mathbf{y}_4 = \mathbf{B}^{-1}\mathbf{a}_4 = \begin{bmatrix} 1 & -2\\ 0 & 1 \end{bmatrix} \begin{pmatrix} 0\\ 1 \end{pmatrix} = \begin{bmatrix} -2\\ 1 \end{bmatrix},$$

and

$$\overline{\mathbf{b}} = \mathbf{B}^{-1}\mathbf{b} = \begin{bmatrix} 1 & -2 \\ 0 & 1 \end{bmatrix} \begin{pmatrix} 4 \\ 1 \end{pmatrix} = \begin{bmatrix} 2 \\ 1 \end{bmatrix}.$$

Also,

$$z_{0} = \mathbf{c}_{B}\mathbf{B}^{-1}\mathbf{b} = (1, -1)\begin{pmatrix}4\\1\end{pmatrix} = 3,$$
$$z_{3} - c_{3} = \mathbf{c}_{B}\mathbf{B}^{-1}\mathbf{a}_{3} - c_{3} = (1, -1)\begin{bmatrix}1\\0\end{bmatrix} - 0 = 1,$$
$$z_{4} - c_{4} = \mathbf{c}_{B}\mathbf{B}^{-1}\mathbf{a}_{4} - c_{4} = (1, -1)\begin{bmatrix}0\\1\end{bmatrix} - 0 = -1.$$

Hence, the required representation of the problem is:

Minimize 
$$3 - x_3 + x_4$$
  
subject to  $x_3 - 2x_4 + x_1 = 2$   
 $x_4 + x_2 = 1$   
 $x_1, x_2, x_3, x_4 \ge 0$ .

The feasible region of this problem is shown in Figure 3.7 in both the original  $(x_1, x_2)$  space as well as in the current  $(x_3, x_4)$  space. Since  $z_3 - c_3 > 0$ , then the objective improves by increasing  $x_3$ . The modified solution is given by

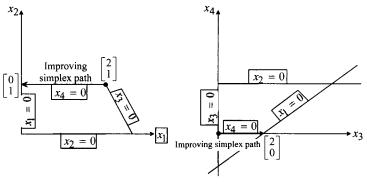
i.e.,

$$\mathbf{x}_{B} = \mathbf{B}^{-1}\mathbf{b} - \mathbf{B}^{-1}\mathbf{a}_{3}x_{3}$$
$$\begin{bmatrix} x_{1} \\ x_{2} \end{bmatrix} = \begin{bmatrix} 2 \\ 1 \end{bmatrix} - \begin{bmatrix} 1 \\ 0 \end{bmatrix} x_{3}.$$

The maximum value of  $x_3$  is 2 (any larger value of  $x_3$  will force  $x_1$  to be negative). Therefore, the new basic feasible solution is

$$(x_1, x_2, x_3, x_4) = (0, 1, 2, 0).$$

Here,  $x_3$  enters the basis and  $x_1$  leaves the basis. Note that the new point has an objective value equal to 1, which is an improvement over the previous objective



value of 3. The improvement is precisely  $(z_3 - c_3)x_3 = 2$ . The reader is asked to continue the improvement process starting from the new point.

#### Interpretation of Entering and Leaving the Basis

We now look more closely at the process of entering and leaving the basis and the interpretation for these operations.

# **INTERPRETATION OF** $z_k - c_k$

The criterion  $z_k - c_k > 0$  for a nonbasic variable  $x_k$  to enter the basis will be used over and over again throughout the text. It will be helpful at this stage to review the definition of  $z_k$  and make a few comments on the meaning of the entry criterion  $z_k - c_k > 0$ . Recall that  $z = \mathbf{c}_B \mathbf{\overline{b}} - (z_k - c_k) x_k$ , where

$$z_k = \mathbf{c}_B \mathbf{B}^{-1} \mathbf{a}_k = \mathbf{c}_B \mathbf{y}_k = \sum_{i=1}^m c_{B_i} y_{ik}$$
(3.11)

and  $c_{B_i}$  is the cost of the *i*th basic variable. Note that if  $x_k$  is raised from zero level, while the other nonbasic variables are kept at zero level, then the basic variables  $x_{B_1}$ ,  $x_{B_2}$ , ...,  $x_{B_m}$  must be modified according to Equation (3.8). In other words, if  $x_k$  is increased by one unit, then  $x_{B_1}$ ,  $x_{B_2}$ , ..., and  $x_{B_m}$  will be decreased respectively by  $y_{1k}$ ,  $y_{2k}$ , ...,  $y_{mk}$  units (if  $y_{ik} < 0$ , then  $x_{B_i}$  will be increased). The saving (a negative saving means more cost) that results from the modification of the basic variables, as a result of increasing  $x_k$  by one unit, is therefore  $\sum_{i=1}^m c_{B_i} y_{ik}$ , which is  $z_k$  (see Equation 3.11). However, the cost of increasing  $x_k$  itself by one unit is  $c_k$ . Hence,  $z_k - c_k$  is the saving minus the cost of increasing  $x_k$  by one unit. Naturally, if  $z_k - c_k$  is positive, it will be to our advantage to increase  $x_k$ . For each unit of  $x_k$ , the cost will be reduced by

an amount  $z_k - c_k$ , and hence it will be to our advantage to increase  $x_k$  as much as possible. On the other hand, if  $z_k - c_k < 0$ , then by increasing  $x_k$ , the net saving is negative, and this action will result in a larger cost. So this action is prohibited. Finally, if  $z_k - c_k = 0$ , then increasing  $x_k$  will lead to a different solution having the same cost. So, whether  $x_k$  is kept at zero level, or increased, no change in cost takes place.

Now, suppose that  $x_k$  is a basic variable. In particular, suppose that  $x_k$  is the *t*th basic variable, that is,  $x_k = x_{B_t}$ ,  $c_k = c_{B_t}$ , and  $\mathbf{a}_k = \mathbf{a}_{B_t}$ . Recall that  $z_k = \mathbf{c}_B \mathbf{B}^{-1} \mathbf{a}_k = \mathbf{c}_B \mathbf{B}^{-1} \mathbf{a}_{B_t}$ . But  $\mathbf{B}^{-1} \mathbf{a}_{B_t}$  is a vector of zeros except for one at the *t*th position (see Exercise 2.14). Therefore,  $z_k = c_{B_t}$ , and hence,  $z_k - c_k = c_{B_t} - c_{B_t} = 0$ .

### Leaving the Basis and the Blocking Variable

Suppose that we decided to increase a nonbasic variable  $x_k$  with a positive  $z_k - c_k$ . From Equation (3.7), the larger the value of  $x_k$ , the smaller is the objective z. As  $x_k$  is increased, the basic variables are modified according to Equation (3.8). If the vector  $\mathbf{y}_k$  has any positive component(s), then the corresponding basic variable(s) are decreased as  $x_k$  is increased. Therefore, the nonbasic variable  $x_k$  cannot be indefinitely increased, because otherwise, the nonnegativity of the basic variables will be violated. Recall that a basic variable  $x_{B_r}$  that first drops to zero is called a *blocking variable* because it blocks the further increase of  $x_k$ . Thus,  $x_k$  enters the basis and  $x_{B_r}$  leaves the basis.

## Example 3.5

Introduce the slack variables  $x_3$  and  $x_4$ . This leads to the following constraints:

$-x_1$	+	$x_2$	+	$x_3$			=	2
$2x_{1}^{2}$	+	$\bar{x_2}$		5	+	<i>x</i> ₄	=	6
$x_1$ ,		$x_{2}^{-}$ ,		<i>x</i> ₃ ,		$x_4$	$\geq$	0.

Consider the basic feasible solution with basis  $\mathbf{B} = [\mathbf{a}_1, \mathbf{a}_2] = \begin{bmatrix} -1 & 1 \\ 2 & 1 \end{bmatrix}$  and

$$\mathbf{B}^{-1} = \begin{bmatrix} -1/3 & 1/3\\ 2/3 & 1/3 \end{bmatrix}$$

$$\mathbf{x}_{B} = \mathbf{B}^{-1}\mathbf{b} - \mathbf{B}^{-1}\mathbf{N}\mathbf{x}_{N}$$

$$\begin{bmatrix} x_{B_{1}} \\ x_{B_{2}} \end{bmatrix} = \begin{bmatrix} x_{1} \\ x_{2} \end{bmatrix} = \begin{bmatrix} -1/3 & 1/3 \\ 2/3 & 1/3 \end{bmatrix} \begin{bmatrix} 2 \\ 6 \end{bmatrix} - \begin{bmatrix} -1/3 & 1/3 \\ 2/3 & 1/3 \end{bmatrix} \begin{bmatrix} 1 & 0 \\ 0 & 1 \end{bmatrix} \begin{bmatrix} x_{3} \\ x_{4} \end{bmatrix}$$

$$= \begin{bmatrix} 4/3 \\ 10/3 \end{bmatrix} - \begin{bmatrix} -1/3 \\ 2/3 \end{bmatrix} x_{3} - \begin{bmatrix} 1/3 \\ 1/3 \end{bmatrix} x_{4}.$$
(3.12)

Currently,  $x_3 = x_4 = 0$ ,  $x_1 = 4/3$ , and  $x_2 = 10/3$ . Note that

$$z_4 - c_4 = \mathbf{c}_B \mathbf{B}^{-1} \mathbf{a}_4 - c_4 = (2, -1) \begin{bmatrix} -1/3 & 1/3 \\ 2/3 & 1/3 \end{bmatrix} \begin{bmatrix} 0 \\ 1 \end{bmatrix} - 0 = 1/3 > 0.$$

Hence, the objective improves by holding  $x_3$  nonbasic and introducing  $x_4$  in the basis. Then  $x_3$  is kept at zero level,  $x_4$  is increased, and  $x_1$  and  $x_2$  are modified according to Equation (3.12). We see that  $x_4$  can be increased to 4, at which instant  $x_1$  drops to zero. Any further increase of  $x_4$  results in violating the nonnegativity of  $x_1$ , and so,  $x_1$  is the *blocking variable*. With  $x_4 = 4$  and  $x_3 = 0$ , the modified values of  $x_1$  and  $x_2$  are 0 and 2, respectively. The new basic feasible solution is

$$(x_1, x_2, x_3, x_4) = (0, 2, 0, 4).$$

Note that  $\mathbf{a}_4$  replaces  $\mathbf{a}_1$ ; that is,  $x_1$  drops from the basis and  $x_4$  enters the basis. The new set of basic and nonbasic variables and their values are given as:

$$\mathbf{x}_B = \begin{bmatrix} x_{B_1} \\ x_{B_2} \end{bmatrix} = \begin{bmatrix} x_4 \\ x_2 \end{bmatrix} = \begin{bmatrix} 4 \\ 2 \end{bmatrix}, \qquad \mathbf{x}_N = \begin{bmatrix} x_3 \\ x_1 \end{bmatrix} = \begin{bmatrix} 0 \\ 0 \end{bmatrix}$$

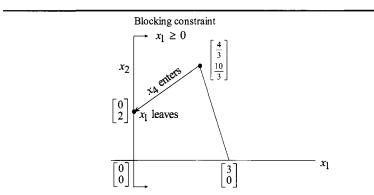


Figure 3.8. Blocking variable (constraint).

Moving from the old to the new basic feasible solution is illustrated in Figure 3.8 in the original  $(x_1, x_2)$  space. Note that as  $x_4$  increased by one unit,  $x_1$  decreases by 1/3 unit and  $x_2$  decreases by 1/3 unit; that is, we move in the direction (-1/3, -1/3) in the  $(x_1, x_2)$  space. This continues until we are blocked by the nonnegativity restriction  $x_1 \ge 0$ . At this point  $x_1$  drops to zero and leaves the basis.

# **3.6 TERMINATION: OPTIMALITY AND UNBOUNDEDNESS**

We have discussed a procedure that moves from one basis to an adjacent basis, by introducing one variable into the basis, and removing another variable from the basis. The criteria for entering and leaving are summarized below:

- 1. Entering:  $x_k$  may enter if  $z_k c_k > 0$
- 2. Leaving:  $x_{B_n}$  may leave if

$$\frac{\overline{b}_r}{y_{rk}} = \min_{1 \le i \le m} \left\{ \frac{\overline{b}_i}{y_{ik}} : y_{ik} > 0 \right\}.$$

Two logical questions immediately arise. First, what happens if each nonbasic variable  $x_j$  has  $z_j - c_j \le 0$ ? In this case, as seen by Equation (3.6), we have obtained an optimal basic feasible solution. Second, suppose that  $z_k - c_k > 0$ , and hence  $x_k$  is eligible to enter the basis, but we cannot find any positive component  $y_{ik}$ , that is,  $\mathbf{y}_k \le \mathbf{0}$ . In this case, the optimal objective value is unbounded. These cases will be discussed in more detail in this section.

### **Termination with an Optimal Solution**

Consider the following problem, where A is an  $m \times n$  matrix with rank m.

Minimizecxsubject to
$$Ax = b$$
 $x \ge 0.$ 

Suppose that  $\mathbf{x}^*$  is a basic feasible solution with basis **B**; that is,  $\mathbf{x}^* = \begin{pmatrix} \mathbf{B}^{-1}\mathbf{b} \\ \mathbf{0} \end{pmatrix}$ .

Let  $z^*$  denote the objective of  $\mathbf{x}^*$ , that is,  $z^* = \mathbf{c}_B \mathbf{B}^{-1} \mathbf{b}$ . Suppose further that  $z_j - c_j \leq 0$  for all nonbasic variables, and hence there are no nonbasic variables that are eligible to enter the basis. Let  $\mathbf{x}$  be any feasible solution with objective value z. Then from Equation (3.3) we have

$$z^* - z = \sum_{j \in J} (z_j - c_j) x_j.$$
(3.13)

Because  $z_j - c_j \le 0$  and  $x_j \ge 0$  for all variables, then  $z^* \le z$ , and so, as in Equation (3.6),  $\mathbf{x}^*$  is an optimal basic feasible solution.

## **Unique and Alternative Optimal Solutions**

We can get more information from Equation (3.13). If  $z_j - c_j < 0$  for all nonbasic components, then the current optimal solution is unique. To show this, let **x** be any feasible solution that is distinct from **x**^{*}. Then there is at least one nonbasic component  $x_j$  that is positive, because if all nonbasic components are zero, **x** would not be distinct from **x**^{*}. From Equation (3.13) it follows that  $z > z^*$ , and hence, **x**^{*} is the unique optimal solution.

Now, consider the case where  $z_j - c_j \le 0$  for all nonbasic components, but  $z_k - c_k = 0$  for at least one nonbasic variable  $x_k$ . As  $x_k$  is increased, we get (in the absence of degeneracy) points that are distinct from  $\mathbf{x}^*$  but have the same objective value (why?). If  $x_k$  is increased until it is blocked by a basic variable (if it is blocked at all), we get an alternative optimal basic feasible solution. The process of increasing  $x_k$  from level zero until it is blocked (if at all) generates an infinite number of alternative optimal solutions.

### Example 3.6

Consider the basic feasible solution with basis  $\mathbf{B} = [\mathbf{a}_1, \mathbf{a}_4] = \begin{bmatrix} 1 & 0 \\ -1 & 1 \end{bmatrix}$  and  $\mathbf{B}^{-1}$ 

 $= \begin{bmatrix} 1 & 0 \\ 1 & 1 \end{bmatrix}.$  The corresponding point is given by  $\mathbf{x}_{B} = \begin{bmatrix} x_{1} \\ x_{4} \end{bmatrix} = \mathbf{B}^{-1}\mathbf{b} = \begin{bmatrix} 1 & 0 \\ 1 & 1 \end{bmatrix} \begin{bmatrix} 4 \\ 1 \end{bmatrix} = \begin{bmatrix} 4 \\ 5 \end{bmatrix}, \qquad \mathbf{x}_{N} = \begin{bmatrix} x_{2} \\ x_{3} \end{bmatrix} = \begin{bmatrix} 0 \\ 0 \end{bmatrix},$ 

and the objective value is -12. To see if we can improve the solution, calculate  $z_2 - c_2$  and  $z_3 - c_3$  as follows, noting that  $\mathbf{c}_B \mathbf{B}^{-1} = (-3, 0)$ , where  $\mathbf{c}_B = (-3, 0)$ :

$$z_2 - c_2 = \mathbf{c}_B \mathbf{B}^{-1} \mathbf{a}_2 - c_2 = (-3, 0) \begin{bmatrix} 2 \\ 1 \end{bmatrix} - 1 = -7,$$

$$z_3 - c_3 = \mathbf{c}_B \mathbf{B}^{-1} \mathbf{a}_3 - c_3 = (-3, 0) \begin{bmatrix} 1 \\ 0 \end{bmatrix} - 0 = -3.$$

Since both  $z_2 - c_2 < 0$  and  $z_3 - c_3 < 0$ , then the basic feasible solution  $(x_1, x_2, x_3, x_4) = (4, 0, 0, 5)$  is the unique optimal point. This unique optimal solution is illustrated in Figure 3.9a.

Now, consider a new problem where the objective function  $-2x_1 - 4x_2$ is to be minimized over the same region. Again, consider the same point (4, 0, 0, 5). The objective value is -8, and the new  $\mathbf{c}_B = (-2, 0)$ ,  $\mathbf{c}_B \mathbf{B}^{-1} = (-2, 0)$ . Calculate  $z_2 - c_2$  and  $z_3 - c_3$  as follows:

$$z_{2} - c_{2} = \mathbf{c}_{B}\mathbf{B}^{-1}\mathbf{a}_{2} - c_{2} = (-2, 0)\begin{bmatrix} 2\\1 \end{bmatrix} + 4 = 0,$$
  
$$z_{3} - c_{3} = \mathbf{c}_{B}\mathbf{B}^{-1}\mathbf{a}_{3} - c_{3} = (-2, 0)\begin{bmatrix} 1\\0 \end{bmatrix} - 0 = -2.$$

In this case, the given basic feasible solution is optimal, but it is no longer a unique optimal solution. We see that by increasing  $x_2$ , a family of optimal solutions is obtained. Actually, if we increase  $x_2$ , keep  $x_3 = 0$ , and modify  $x_1$  and  $x_4$ , we get

$$\begin{bmatrix} x_1 \\ x_4 \end{bmatrix} = \mathbf{B}^{-1}\mathbf{b} - \begin{bmatrix} \mathbf{B}^{-1}\mathbf{a}_2 \end{bmatrix} x_2$$
$$= \begin{bmatrix} 4 \\ 5 \end{bmatrix} - \begin{bmatrix} 2 \\ 3 \end{bmatrix} x_2.$$
$$\begin{bmatrix} x_1 \\ x_2 \\ x_3 \\ x_4 \end{bmatrix} = \begin{bmatrix} 4 - 2x_2 \\ x_2 \\ 0 \\ 5 - 3x_2 \end{bmatrix}$$

For any  $x_2 \leq 5/3$ , the solution

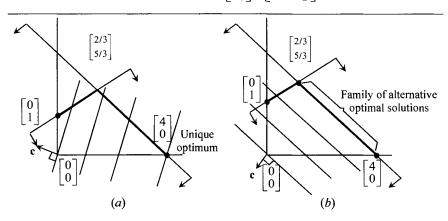


Figure 3.9. Termination criterion: (a) Unique optimal solution; (b) Alternative optima.

is an optimal solution with objective value -8. In particular, if  $x_2 = 5/3$ , we get an alternative basic feasible optimal solution, where  $x_4$  drops from the basis. This is illustrated in Figure 3.9b. Note that the new objective function contours are parallel to the hyperplane  $x_1 + 2x_2 = 4$  corresponding to the first constraint. That is why we obtain alternative optimal solutions in this example. In general, whenever the optimal objective function contour contains a face of dimension greater than 0, we will have alternative optimal solutions.

### Unboundedness

Suppose that we have a basic feasible solution of the system  $A\mathbf{x} = \mathbf{b}, \mathbf{x} \ge \mathbf{0}$ , with objective value  $z_0$ . Now, let us consider the case when we find a corresponding nonbasic variable  $x_k$  with  $z_k - c_k > 0$  and  $\mathbf{y}_k \le \mathbf{0}$ . This variable is eligible to enter the basis, since increasing it will improve the objective function value. From Equation (3.3) we have

$$z = z_0 - (z_k - c_k) x_k.$$

Since we are minimizing the objective z and since  $z_k - c_k > 0$ , then it is to our benefit to increase  $x_k$  indefinitely, which will make z go to  $-\infty$ . The reason that we were not able to do this before was that the increase in the value of  $x_k$  was blocked by a basic variable. This puts a "ceiling" on  $x_k$  beyond which a basic variable will become negative. But if blocking is not encountered, there is no reason why we should stop increasing  $x_k$ . This is precisely the case when  $y_k \le$ **0**. Recall that from Equation (3.8) we have

$$\mathbf{x}_B = \mathbf{B}^{-1}\mathbf{b} - [\mathbf{y}_k]\mathbf{x}_k$$

and so, if  $\mathbf{y}_k \leq \mathbf{0}$ , then  $x_k$  can be increased indefinitely without any of the basic variables becoming negative. Therefore, the solution  $\mathbf{x}$  (where  $\mathbf{x}_B = \mathbf{B}^{-1}\mathbf{b} - [\mathbf{y}_k]x_k$ , the nonbasic variable  $x_k$  is arbitrarily large, and other nonbasic variables are zero) is feasible and its objective value is  $z = z_0 - (z_k - c_k)x_k$ , which approaches  $-\infty$  as  $x_k$  approaches  $\infty$ .

To summarize, if we have a basic feasible solution with  $z_k - c_k > 0$  for some nonbasic variable  $x_k$ , and meanwhile  $y_k \le 0$ , then the optimal objective value is unbounded, tending to  $-\infty$ . This is obtained by increasing  $x_k$ indefinitely and adjusting the values of the current basic variables, and is equivalent to moving along the ray:

$$\left\{ \begin{bmatrix} \mathbf{B}^{-1}\mathbf{b} \\ 0 \\ \vdots \\ 0 \\ \vdots \\ 0 \end{bmatrix} + x_k \begin{bmatrix} -\mathbf{y}_k \\ 0 \\ \vdots \\ 1 \\ \vdots \\ 0 \end{bmatrix} : x_k \ge 0 \right\}.$$

Note that the vertex of the ray is the current basic feasible solution  $\begin{pmatrix} B^{-1}b\\0 \end{pmatrix}$  and the direction of the ray is

$$\mathbf{d} = \begin{bmatrix} \frac{-\mathbf{y}_k}{0} \\ \vdots \\ 1 \\ \vdots \\ 0 \end{bmatrix},$$

where the 1 appears in the *k*th position. It may be noted that  $\mathbf{cd} = (\mathbf{c}_B, \mathbf{c}_N)\mathbf{d} = -\mathbf{c}_B\mathbf{y}_k + c_k = -z_k + c_k.$ 

But  $c_k - z_k < 0$  (because  $x_k$  was eligible to enter the basis). Hence,  $\mathbf{cd} < 0$  for the recession direction **d** of the (nonempty) feasible region, which is the necessary and sufficient condition for unboundedness. In Exercise 3.52 we ask the reader to verify that **d** is indeed an (extreme) direction of the feasible region.

#### Example 3.7

(Unboundedness)

The problem, illustrated in Figure 3.10, clearly has an unbounded optimal objective value. After introducing the slack variables  $x_3$  and  $x_4$ , we get the constraint matrix  $\mathbf{A} = \begin{bmatrix} 1 & -2 & 1 & 0 \\ -1 & 1 & 0 & 1 \end{bmatrix}$ . Now, consider the basic feasible solution whose basis  $\mathbf{B} = [\mathbf{a}_3, \mathbf{a}_4] = \begin{bmatrix} 1 & 0 \\ 0 & 1 \end{bmatrix}$ .

 $\mathbf{x}_B = \begin{bmatrix} x_3 \\ x_4 \end{bmatrix} = \begin{bmatrix} 1 & 0 \\ 0 & 1 \end{bmatrix} \begin{bmatrix} 4 \\ 3 \end{bmatrix} = \begin{bmatrix} 4 \\ 3 \end{bmatrix}, \quad \mathbf{x}_N = \begin{bmatrix} x_1 \\ x_2 \end{bmatrix} = \begin{bmatrix} 0 \\ 0 \end{bmatrix}.$ 

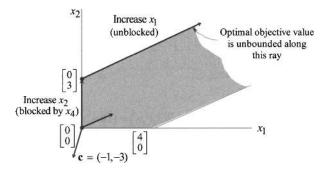


Figure 3.10. Unbounded optimal objective value.

Calculate  $z_1 - c_1$  and  $z_2 - c_2$  as follows, noting  $\mathbf{c}_B \mathbf{B}^{-1} = (0, 0)$ :

$$z_1 - c_1 = \mathbf{c}_B \mathbf{B}^{-1} \mathbf{a}_1 - c_1 = -c_1 = 1,$$
  
 $z_2 - c_2 = \mathbf{c}_B \mathbf{B}^{-1} \mathbf{a}_2 - c_2 = -c_2 = 3.$ 

So, we increase  $x_2$ , which has the most positive  $z_j - c_j$ . Note that  $\mathbf{x}_B = \mathbf{B}^{-1}\mathbf{b} - [\mathbf{B}^{-1}\mathbf{a}_2]x_2$ , and hence,

$$\begin{bmatrix} x_3 \\ x_4 \end{bmatrix} = \begin{bmatrix} 4 \\ 3 \end{bmatrix} - \begin{bmatrix} -2 \\ 1 \end{bmatrix} x_2.$$

The maximum value of  $x_2$  is 3, at which instant  $x_4$  drops to zero. Therefore, the new basic feasible solution is  $(x_1 \ x_2, x_3, x_4) = (0, 3, 10, 0)$ . The new basis **B** is  $[\mathbf{a}_3, \mathbf{a}_2] = \begin{bmatrix} 1 & -2 \\ 0 & 1 \end{bmatrix}$  with inverse  $\begin{bmatrix} 1 & 2 \\ 0 & 1 \end{bmatrix}$ . Since  $\mathbf{c}_B = (0, -3)$ , we get  $\mathbf{c}_B \mathbf{B}^{-1} = (0, -3)$ , and we calculate  $z_1 - c_1$  and  $z_4 - c_4$  as follows:

$$z_1 - c_1 = \mathbf{c}_B \mathbf{B}^{-1} \mathbf{a}_1 - c_1 = (0, -3) \begin{bmatrix} 1 \\ -1 \end{bmatrix} + 1 = 4,$$

$$z_4 - c_4 = \mathbf{c}_B \mathbf{B}^{-1} \mathbf{a}_4 - c_4 = (0, -3) \begin{bmatrix} 0 \\ 1 \end{bmatrix} - 0 = -3$$

Note that  $z_1 - c_1 > 0$  and  $\mathbf{y}_1 = \mathbf{B}^{-1}\mathbf{a}_1 = \begin{bmatrix} -1 \\ -1 \end{bmatrix} \le \begin{bmatrix} 0 \\ 0 \end{bmatrix}$ . Therefore, the optimal objective value is unbounded. In this case, if  $x_1$  is increased and  $x_4$  is kept zero, we get the following solution:

$$\mathbf{x}_B = \mathbf{B}^{-1}\mathbf{b} - \left[\mathbf{B}^{-1}\mathbf{a}_1\right]x_1$$

i.e.,

$$\begin{bmatrix} x_3 \\ x_2 \end{bmatrix} = \begin{bmatrix} 10 \\ 3 \end{bmatrix} - \begin{bmatrix} -1 \\ -1 \end{bmatrix} x_1 = \begin{bmatrix} 10 + x_1 \\ 3 + x_1 \end{bmatrix}$$

with  $x_1 \ge 0$ , and  $x_4 = 0$ . Note that this solution is feasible for all  $x_1 \ge 0$ . In particular,

$$x_1 - 2x_2 + x_3 = x_1 - 2(3 + x_1) + (10 + x_1) = 4,$$

and

$$-x_1 + x_2 + x_4 = -x_1 + (3 + x_1) + 0 = 3$$

Furthermore,  $z = -9 - 4x_1$ , which approaches  $-\infty$  as  $x_1$  approaches  $\infty$ . Therefore, the optimal objective value is unbounded by moving along the ray

{
$$(0, 3, 10, 0) + x_1 (1, 1, 1, 0): x_1 \ge 0$$
}.

Again, note that the necessary and sufficient condition for unboundedness holds; in particular,

$$\mathbf{cd} = (-1, -3, 0, 0) \begin{bmatrix} 1\\1\\0 \end{bmatrix} = -4 < 0.$$

## **3.7 THE SIMPLEX METHOD**

All the machinery that is needed to describe the simplex algorithm and to prove its convergence in a finite number of iterations (in the absence of degeneracy) has been generated. Given a basic feasible solution and a corresponding basis, we can either improve it if  $z_k - c_k > 0$  for some nonbasic variable  $x_k$ , or stop with an optimal point if  $z_j - c_j \le 0$  for all nonbasic variables. If  $z_k - c_k > 0$ and the vector  $\mathbf{y}_k$  contains at least one positive component, then the increase in  $x_k$  will be blocked by one of the current basic variables, which drops to zero and leaves the basis. On the other hand, if  $z_k - c_k > 0$  and  $\mathbf{y}_k \le \mathbf{0}$ , then  $x_k$  can be increased indefinitely, and the optimal objective value is unbounded  $(-\infty)$ . This discussion is precisely the essence of the simplex method.

We now give a summary of the simplex method for solving the following linear programming problem:

 $\begin{array}{ll} \text{Minimize} & \mathbf{cx} \\ \text{subject to} & \mathbf{Ax} = \mathbf{b} \\ & \mathbf{x} \geq \mathbf{0}, \end{array}$ 

where A is an  $m \times n$  matrix with rank m (the requirement that rank (A) = m will be relaxed in Chapter 4).

### The Simplex Algorithm (Minimization Problem)

# **INITIALIZATION STEP**

Choose a starting basic feasible solution with basis **B**. (Several procedures for finding an initial basis will be described in Chapter 4.)

# MAIN STEP

- 1. Solve the system  $\mathbf{B}\mathbf{x}_B = \mathbf{b}$  (with unique solution  $\mathbf{x}_B = \mathbf{B}^{-1}\mathbf{b} = \overline{\mathbf{b}}$ ). Let  $\mathbf{x}_B = \overline{\mathbf{b}}$ ,  $\mathbf{x}_N = \mathbf{0}$ , and  $z = \mathbf{c}_B \mathbf{x}_B$ .
- 2. Solve the system  $\mathbf{wB} = \mathbf{c}_B$  (with unique solution  $\mathbf{w} = \mathbf{c}_B \mathbf{B}^{-1}$ ). (The vector  $\mathbf{w}$  is referred to as the vector of *simplex multipliers* because its components are the multipliers of the rows of  $\mathbf{A}$  that are added to the objective function in order to bring it into canonical form.) Calculate  $z_j c_j = \mathbf{wa}_j c_j$  for all nonbasic variables. (This is known as the *pricing* operation.) Let

$$z_k - c_k = \underset{j \in J}{\text{maximum}} \{z_j - c_j\}$$

where J is the current set of indices associated with the nonbasic variables. If  $z_k - c_k \leq 0$ , then stop with the current basic feasible solution as an optimal solution. Otherwise, go to Step 3 with  $x_k$  as the entering variable. (This strategy for selecting an entering variable is known as *Dantzig's Rule.*)

3. Solve the system  $\mathbf{B} \mathbf{y}_k = \mathbf{a}_k$  (with unique solution  $\mathbf{y}_k = \mathbf{B}^{-1} \mathbf{a}_k$ ). If  $\mathbf{y}_k \leq \mathbf{0}$ , then stop with the conclusion that the optimal solution is unbounded along the ray

$$\left\{ \begin{bmatrix} \overline{\mathbf{b}} \\ \mathbf{0} \end{bmatrix} + x_k \begin{bmatrix} -\mathbf{y}_k \\ \mathbf{e}_k \end{bmatrix} : x_k \ge 0 \right\}$$

where  $\mathbf{e}_k$  is an (n - m)-vector of zeros except for a 1 at the kth position. If  $\mathbf{y}_k \not\leq \mathbf{0}$ , go to Step 4.

4. Let  $x_k$  enter the basis. The index r of the blocking variable,  $x_{B_r}$ , which leaves the basis is determined by the following *minimum ratio* test:

$$\frac{\overline{b_r}}{y_{rk}} = \min_{1 \le i \le m} \left\{ \frac{\overline{b_i}}{y_{ik}} : y_{ik} > 0 \right\}.$$

Update the basis **B** where  $\mathbf{a}_k$  replaces  $\mathbf{a}_{B_r}$ , update the index set J, and repeat Step 1.

# **Modification for a Maximization Problem**

A maximization problem can be transformed into a minimization problem by multiplying the objective coefficients by -1. A maximization problem can also be handled directly as follows. Let  $z_k - c_k$  instead be the minimum  $z_j - c_j$  for j nonbasic; the stopping criterion is that  $z_k - c_k \ge 0$ . Otherwise, the steps are as previously presented.

# Finite Convergence of the Simplex Method in the Absence of Degeneracy

Note that at each iteration, one of the following three actions is executed: (a) We may stop with an optimal extreme point if  $z_k - c_k \le 0$ ; (b) we may stop with an unbounded solution if  $z_k - c_k > 0$  and  $\mathbf{y}_k \le \mathbf{0}$ ; or else, (c) we generate a new basic feasible solution if  $z_k - c_k > 0$  and  $\mathbf{y}_k \le \mathbf{0}$ ; or else, (c) we generate a new basic feasible solution if  $z_k - c_k > 0$  and  $\mathbf{y}_k \le \mathbf{0}$ . In the absence of degeneracy,  $\overline{b}_r > 0$ , and hence  $x_k = \overline{b}_r / y_{rk} > 0$ . Therefore, the difference between the objective value at the previous iteration and that at the current iteration is  $x_k(z_k - c_k) > 0$ . In other words, the objective function strictly decreases at each iteration, and hence the basic feasible solutions generated by the simplex method are distinct. Since the number of basic feasible solutions is finite, the method must stop in a finite number of steps with either an optimal solution or with an indication of an unbounded optimal objective value. From this discussion the following theorem is evident.

# **Theorem 3.5 Finite Convergence**

In the absence of degeneracy (and assuming feasibility), the simplex method stops in a finite number of iterations, either with an optimal basic feasible solution or with the conclusion that the optimal objective value is unbounded.

In the presence of degeneracy, however, as we have mentioned, there is the possibility of cycling in an infinite loop. This issue is discussed at length in Chapter 4.

# Example 3.8

Minimize	$-x_1$	-	$3x_2$		
subject to	$2x_1$	+	$3x_2$	$\leq$	6
-	$-x_1$	+	$\bar{x_2}$	$\leq$	1
	$x_1$ ,		$x_2^-$	≥	0.

The problem is illustrated in Figure 3.11. After introducing the nonnegative slack variables  $x_3$  and  $x_4$ , we get the following constraints:

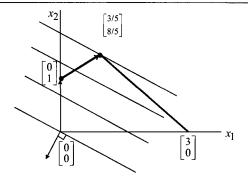


Figure 3.11. Example of the simplex method.

#### **Iteration 1**

Let  $\mathbf{B} = [\mathbf{a}_3, \mathbf{a}_4] = \begin{bmatrix} 1 & 0 \\ 0 & 1 \end{bmatrix}$  and  $\mathbf{N} = [\mathbf{a}_1, \mathbf{a}_2] = \begin{bmatrix} 2 & 3 \\ -1 & 1 \end{bmatrix}$ . Solving the system  $\mathbf{B}\mathbf{x}_B$ = **b** leads to  $x_{B_1} = x_3 = 6$  and  $x_{B_2} = x_4 = 1$ . The nonbasic variables are  $x_1$  and  $x_2$ and the objective  $z = \mathbf{c}_B \mathbf{x}_B = (0, 0) \begin{bmatrix} 6 \\ 1 \end{bmatrix} = 0$ . In order to determine which variable enters the basis, calculate  $z_j - c_j = \mathbf{c}_B \mathbf{B}^{-1} \mathbf{a}_j - c_j = \mathbf{w} \mathbf{a}_j - c_j$ . First we find **w** by solving the system  $\mathbf{w}\mathbf{B} = \mathbf{c}_B$ :

$$(w_1, w_2) \begin{bmatrix} 1 & 0 \\ 0 & 1 \end{bmatrix} = (0, 0) \Rightarrow w_1 = w_2 = 0$$

Hence,

$$z_1 - c_1 = \mathbf{w}\mathbf{a}_1 - c_1 = \mathbf{l},$$
  
 $z_2 - c_2 = \mathbf{w}\mathbf{a}_2 - c_2 = 3.$ 

Therefore,  $x_2$  is increased. In order to determine the extent by which we can increase  $x_2$ , we need to calculate  $y_2$  by solving the system  $By_2 = a_2$ :

$$\begin{bmatrix} 1 & 0 \\ 0 & 1 \end{bmatrix} \begin{bmatrix} y_{12} \\ y_{22} \end{bmatrix} = \begin{bmatrix} 3 \\ 1 \end{bmatrix} \Rightarrow y_{12} = 3 \quad \text{and} \quad y_{22} = 1.$$

The variable  $x_{B_r}$  leaving the basis is determined by the following minimum ratio test:

Minimum 
$$\left\{\frac{\overline{b_1}}{y_{12}}, \frac{\overline{b_2}}{y_{22}}\right\}$$
 = minimum  $\left\{\frac{6}{3}, \frac{1}{1}\right\}$  = 1.

Therefore, the index r = 2; that is,  $x_{B_2} = x_4$  leaves the basis. This is also obvious by noting that

$$\begin{bmatrix} x_{B_1} \\ x_{B_2} \end{bmatrix} = \begin{bmatrix} x_3 \\ x_4 \end{bmatrix} = \begin{bmatrix} 6 \\ 1 \end{bmatrix} - \begin{bmatrix} 3 \\ 1 \end{bmatrix} x_2$$
(3.14)

and  $x_4$  first drops to zero when  $x_2 = 1$ .

# **Iteration 2**

The variable  $x_2$  enters the basis and  $x_4$  leaves the basis:

$$\mathbf{B} = [\mathbf{a}_3, \mathbf{a}_2] = \begin{bmatrix} 1 & 3 \\ 0 & 1 \end{bmatrix} \text{ and } \mathbf{N} = [\mathbf{a}_1, \mathbf{a}_4] = \begin{bmatrix} 2 & 0 \\ -1 & 1 \end{bmatrix}.$$

Now,  $\mathbf{x}_B$  can be determined by solving  $\mathbf{B}\mathbf{x}_B = \mathbf{b}$  or simply by noting that  $x_2 = 1$  in Equation (3.14):

$$\begin{bmatrix} x_{B_1} \\ x_{B_2} \end{bmatrix} = \begin{bmatrix} x_3 \\ x_2 \end{bmatrix} = \begin{bmatrix} 3 \\ 1 \end{bmatrix}, \qquad \begin{bmatrix} x_1 \\ x_4 \end{bmatrix} = \begin{bmatrix} 0 \\ 0 \end{bmatrix}.$$

The objective value is z = -3. Calculate w by wB =  $c_B$ :

$$(w_1, w_2) \begin{bmatrix} 1 & 3\\ 0 & 1 \end{bmatrix} = (0, -3) \Rightarrow w_1 = 0$$
 and  $w_2 = -3$ .

Hence,

$$z_1 - c_1 = \mathbf{w}\mathbf{a}_1 - c_1$$
  
=  $(0, -3)\begin{bmatrix} 2\\ -1 \end{bmatrix} + 1 = 4$ 

The variable  $x_4$  left the basis in the previous iteration and cannot enter the basis in this iteration (because  $z_4 - c_4 < 0$ ; see Exercise 3.35). Therefore,  $x_1$  is increased. Solve the system  $\mathbf{By}_1 = \mathbf{a}_1$ :

$$\begin{bmatrix} 1 & 3\\ 0 & 1 \end{bmatrix} \begin{bmatrix} y_{11}\\ y_{21} \end{bmatrix} = \begin{bmatrix} 2\\ -1 \end{bmatrix} \Rightarrow y_{11} = 5 \text{ and } y_{21} = -1.$$

Since  $y_{21} < 0$ , then  $x_{B_1} = x_3$  leaves the basis as  $x_1$  is increased. This is also clear by noting that

$$\begin{bmatrix} x_{B_1} \\ x_{B_2} \end{bmatrix} = \begin{bmatrix} x_3 \\ x_2 \end{bmatrix} = \begin{bmatrix} 3 \\ 1 \end{bmatrix} - \begin{bmatrix} 5 \\ -1 \end{bmatrix} x_1$$

and  $x_3$  drops to zero when  $x_1 = 3/5$ .

### **Iteration 3**

Here,  $x_1$  enters the basis and  $x_3$  leaves the basis:

$$\mathbf{B} = [\mathbf{a}_1, \mathbf{a}_2] = \begin{bmatrix} 2 & 3 \\ -1 & 1 \end{bmatrix} \text{ and } \mathbf{N} = [\mathbf{a}_3, \mathbf{a}_4] = \begin{bmatrix} 1 & 0 \\ 0 & 1 \end{bmatrix}$$
$$\begin{bmatrix} x_{B_1} \\ x_{B_2} \end{bmatrix} = \begin{bmatrix} x_1 \\ x_2 \end{bmatrix} = \begin{bmatrix} 3/5 \\ 8/5 \end{bmatrix}, \quad \mathbf{x}_N = \begin{bmatrix} x_3 \\ x_4 \end{bmatrix} = \begin{bmatrix} 0 \\ 0 \end{bmatrix}.$$

The objective value is given by z = -27/5. Calculate w by wB =  $c_B$ :

$$(w_1, w_2) \begin{bmatrix} 2 & 3 \\ -1 & 1 \end{bmatrix} = (-1, -3) \Rightarrow w_1 = -4/5$$
 and  $w_2 = -3/5$ .

The variable  $x_3$  left the basis in the last iteration and cannot enter the basis in this iteration (because  $z_3 - c_3 < 0$ ). Hence, we compute

$$z_4 - c_4 = \mathbf{w}\mathbf{a}_4 - c_4$$
$$= (-4/5, -3/5) \begin{bmatrix} 0\\1 \end{bmatrix} - 0 = -3/5.$$

Therefore,  $z_j - c_j \le 0$  for all nonbasic variables, and the current point is optimal. The optimal solution is therefore given by

$$(x_1, x_2, x_3, x_4) = (3/5, 8/5, 0, 0)$$

with objective value -27/5. Figure 3.11 displays the simplex path, that is, the sequence of steps that the simplex method took to reach the optimal point.

## **3.8 THE SIMPLEX METHOD IN TABLEAU FORMAT**

At each iteration, the following linear systems of equations need to be solved:  $\mathbf{B}\mathbf{x}_B = \mathbf{b}$ ,  $\mathbf{w}\mathbf{B} = \mathbf{c}_B$ , and  $\mathbf{B}\mathbf{y}_k = \mathbf{a}_k$ . Various procedures for solving and updating these systems will lead to different algorithms that all lie under the general framework of the simplex method described previously. In this section, we describe the simplex method in tableau format. In subsequent chapters we shall discuss several procedures for solving the preceding systems for general linear programs as well as for problems having special structures such as network flow problems.

Suppose that we have a starting basic feasible solution  $\mathbf{x}$  with basis  $\mathbf{B}$ . The linear programming problem can be represented as follows.

$$\begin{array}{rcl} \text{Minimize} & z \\ \text{subject to} & z & - & \mathbf{c}_B \mathbf{x}_B & - & \mathbf{c}_N \mathbf{x}_N &= \mathbf{0} \\ & & \mathbf{B} \mathbf{x}_B & + & \mathbf{N} \mathbf{x}_N &= \mathbf{b} \\ & & & \mathbf{x}_B, & & \mathbf{x}_N &\geq \mathbf{0}. \end{array}$$
(3.15)

From Equation (3.16) we have

$$\mathbf{x}_B + \mathbf{B}^{-1} \mathbf{N} \mathbf{x}_N = \mathbf{B}^{-1} \mathbf{b}. \tag{3.17}$$

Multiplying (3.17) by  $\mathbf{c}_B$  and adding to Equation (3.15), we get

$$z + \mathbf{0} \mathbf{x}_B + (\mathbf{c}_B \mathbf{B}^{-1} \mathbf{N} - \mathbf{c}_N) \mathbf{x}_N = \mathbf{c}_B \mathbf{B}^{-1} \mathbf{b} .$$
(3.18)

Currently,  $\mathbf{x}_N = \mathbf{0}$ , and from Equations (3.17) and (3.18) we get  $\mathbf{x}_B = \mathbf{B}^{-1}\mathbf{b}$ and  $z = \mathbf{c}_B \mathbf{B}^{-1}\mathbf{b}$ . Also, from (3.17) and (3.18) we can conveniently represent the current basic feasible solution with basis **B** in the following tableau. Here, we think of z as a (basic) variable to be minimized. The objective row will be referred to as row 0 and the remaining rows are rows 1 through *m*. The *righthand*-side column (RHS) will denote the values of the basic variables (including the objective function). The basic variables are identified in the far left column.

	Z	x _B	<b>x</b> _N	RHS	
z	1	0	$\mathbf{c}_B \mathbf{B}^{-1} \mathbf{N} - \mathbf{c}_N$	$\mathbf{c}_B \mathbf{B}^{-1} \mathbf{b}$	Row 0
x _B	0	Ι	$\mathbf{B}^{-1}\mathbf{N}$	<b>B</b> ⁻¹ b	Rows 1 through m

The tableau in which z and  $\mathbf{x}_{B}$  have been solved in terms of  $\mathbf{x}_{N}$  is said to be in canonical form. Not only does this tableau give us the value of the objective function  $\mathbf{c}_{\mathbf{B}}\mathbf{B}^{-1}\mathbf{b}$  and the basic variables  $\mathbf{B}^{-1}\mathbf{b}$  in the right-hand-side column, but it also gives us all the information we need to proceed with the simplex method. Actually the cost row gives us  $\mathbf{c}_{B}\mathbf{B}^{-1}\mathbf{N}-\mathbf{c}_{N}$ , which consists of the  $(z_j - c_j)$ -values for the nonbasic variables. So, row zero will tell us if we are at an optimal solution (if each  $z_i - c_i \leq 0$ ), and which nonbasic variable to increase otherwise. If  $x_k$  is increased, then the vector  $\mathbf{y}_k = \mathbf{B}^{-1}\mathbf{a}_k$ , which is stored in the tableau in rows 1 through m under the variable  $x_k$ , will help us determine by how much  $x_k$  can be increased. If  $y_k \leq 0$ , then  $x_k$  can be increased indefinitely without being blocked, and the optimal objective value is unbounded. On the other hand, if  $y_k \not\leq 0$ , that is, if  $y_k$  has at least one positive component, then the increase in  $x_k$  will be blocked by some currently basic variable, which drops to zero. The minimum ratio test (which can be performed since  $\mathbf{B}^{-1}\mathbf{b} = \overline{\mathbf{b}}$  and  $\mathbf{y}_k$  are both available in the tableau) determines the blocking variable. We would like to have a scheme that will do the following:

- 1. Update the basic variables and their values.
- 2. Update the  $(z_i c_j)$ -values of the new nonbasic variables.
- 3. Update the  $\mathbf{y}_i$  columns.

# Pivoting

All of the foregoing tasks can be simultaneously accomplished by a simple pivoting operation. If  $x_k$  enters the basis and  $x_{B_r}$  leaves the basis, then *pivoting* on  $y_{rk}$  can be stated as follows:

- 1. Divide row r by  $y_{rk}$ .
- 2. For i = 1,..., m and  $i \neq r$ , update the *i*th row by adding to it  $-y_{ik}$  times the new *r*th row.
- 3. Update row zero by adding to it  $c_k z_k$  times the new *r*th row. The two tableaux of Tables 3.1 and 3.2 represent the situation immediately before and after pivoting.


# Table 3.1. Before Pivoting

Z	$x_{B_1}$	•••	$x_{B_r}$		$x_{B_m}$		$x_j$		x _k		RHS
1	0		0		0		$z_j - c_j$		$z_k - c_k$	•••	$\mathbf{c}_B \overline{\mathbf{b}}$
0	1	•••	0	•••	0		<i>y</i> 1 <i>j</i>		<i>y</i> _{1k}		$\overline{b_1}$
:	÷		:		÷		÷		÷		:
0	0	•••	1	•••	0		y _{rj}	•••	$(y_{rk})$		$\overline{b}_r$
:	÷		÷		÷		÷		÷		
0	0	•••	0	•••	1		y _{mj}	•••	Y mk		$\overline{b}_m$
	1 0 : 0 :	$ \begin{array}{cccccccccccccccccccccccccccccccccccc$	$ \begin{array}{c ccccccccccccccccccccccccccccccccccc$	$ \begin{array}{cccccccccccccccccccccccccccccccccccc$	$ \begin{array}{c ccccccccccccccccccccccccccccccccccc$	$ \begin{array}{c ccccccccccccccccccccccccccccccccccc$	$\begin{array}{c ccccccccccccccccccccccccccccccccccc$				

Let us examine the implications of the pivoting operation.

- 1. The variable  $x_k$  entered the basis and  $x_{B_r}$  left the basis. This is recorded in the left-hand-side of the tableau by replacing  $x_{B_r}$ with  $x_k$ . For the purpose of the following iteration, the new  $x_{B_r}$  is now  $x_k$ .
- 2. The right-hand-side of the tableau gives the current values of the basic variables (review Equation (3.10)). The nonbasic variable values are zero.
- 3. Suppose that the original columns of the new basic and nonbasic variables are  $\hat{\mathbf{B}}$  and  $\hat{\mathbf{N}}$ , respectively. Through a sequence of elementary row operations (characterized by pivoting at the intermediate iterations), the original tableau reduces to the current tableau with  $\hat{\mathbf{B}}$  replaced by I. From Chapter 2 we know that this is equivalent to premultiplication by  $\hat{\mathbf{B}}^{-1}$ . Thus pivoting results in a

Table 3.2. After Pivoting



new tableau that gives the new  $\hat{\mathbf{B}}^{-1}$   $\hat{\mathbf{N}}$  under the nonbasic variables, an updated set of  $(z_j - c_j)$ -values for the new nonbasic variables, and the values of the new basic variables and objective function.

## The Simplex Method in Tableau Format (Minimization Problem)

# **INITIALIZATION STEP**

Find an initial basic feasible solution with basis  $\mathbf{B}$ . Form the following initial tableau:

	z	x _B	$\mathbf{x}_N$	RHS
z	1	0	$\mathbf{c}_B \mathbf{B}^{-1} \mathbf{N} - \mathbf{c}_N$	c _B b
<b>x</b> _B	0	I	$\mathbf{B}^{-1}\mathbf{N}$	b

# MAIN STEP

Let  $z_k - c_k = \max \operatorname{imum} \{z_j - c_j; j \in J\}$ . If  $z_k - c_k \leq 0$ , then stop; the current solution is optimal. Otherwise, examine  $\mathbf{y}_k$ . If  $\mathbf{y}_k \leq \mathbf{0}$ , then stop; the optimal objective value is unbounded along the ray

$$\left\{ \begin{bmatrix} \mathbf{B}^{-1}\mathbf{b} \\ \mathbf{0} \end{bmatrix} + x_k \begin{bmatrix} -\mathbf{y}_k \\ \mathbf{e}_k \end{bmatrix} : x_k \ge 0 \right\}$$

where  $\mathbf{e}_k$  is a vector of zeros except for a 1 at the *k*th position. If  $\mathbf{y}_k \not\leq \mathbf{0}$ , determine the index *r* as follows:

$$\frac{\overline{b}_r}{y_{rk}} = \min_{1 \le i \le m} \left\{ \frac{\overline{b}_i}{y_{ik}} : y_{ik} > 0 \right\}.$$

Update the tableau by pivoting at  $y_{rk}$ . Update the basic and nonbasic variables where  $x_k$  enters the basis and  $x_{B_r}$  leaves the basis, and repeat the main step.

# Example 3.9

Minimize	$x_1$	+	$x_2$	-	$4x_3$		
subject to	$x_1$	+	$x_2^-$	+	$2\tilde{x_3}$	$\leq$	9
-	$x_1$	+	$\bar{x_2}$		$x_3$		
	$-x_1$		_	+		$\leq$	
	$x_1$ ,		$x_{2}^{-},$		$x_3$	$\geq$	0.

Introduce the nonnegative slack variables  $x_4$ ,  $x_5$ , and  $x_6$ . The problem becomes the following:

Since  $\mathbf{b} \ge \mathbf{0}$ , then we can choose our initial basis as  $\mathbf{B} = [\mathbf{a}_4, \mathbf{a}_5, \mathbf{a}_6] = \mathbf{I}_3$ , and we indeed have  $\mathbf{B}^{-1}\mathbf{b} = \overline{\mathbf{b}} \ge \mathbf{0}$ . This gives the following initial tableau:

# **Iteration 1**

	Ζ	<i>x</i> ₁	<i>x</i> ₂	<i>x</i> ₃	<i>x</i> ₄	<i>x</i> ₅	<i>x</i> ₆	RHS
z	1	-1	-1	4	0	0	0	0
<i>x</i> ₄	0	1	1	2	1	0	0	9
<i>x</i> 5	0	1	1	-1	0	1	0	2
<i>x</i> ₆	0	-1	1		0	0	1	4

# **Iteration 2**

	Z	$x_1$	<i>x</i> ₂	<i>x</i> ₃	<i>x</i> ₄	<i>x</i> 5	<i>x</i> ₆	RHS
z	1	3	-5	0	0	0	-4	-16
<i>x</i> ₄	0		-1	0	1	0	-2	1
<i>x</i> 5	0	0	2	0	0	1	1	6
<i>x</i> 3	0	-1	1	1	0	0	1	4

# **Iteration 3**

	Z	<i>x</i> ₁	<i>x</i> ₂	<i>x</i> ₃	<i>x</i> ₄	<i>x</i> 5	<i>x</i> ₆	RHS
z	1	0	-4	0	-1	0	-2	-17
$x_1$	0	1	-1/3	0	1/3	0	-2/3	1/3
<i>x</i> 5	0	0	2	0	0	1	1	6
x ₁ x ₅ x ₃	0	0	2/3	1	1/3	0	1/3	13/3

This is an optimal tableau since  $z_j - c_j \le 0$  for all nonbasic variables. The optimal solution is given by

$$x_1 = 1/3$$
,  $x_2 = 0$ ,  $x_3 = 13/3$ ,  
with  $z = -17$ .

Note that the current optimal basis consists of the columns  $\mathbf{a}_1$ ,  $\mathbf{a}_5$ , and  $\mathbf{a}_3$ , namely,

$$\mathbf{B} = [\mathbf{a}_1, \mathbf{a}_5, \mathbf{a}_3] = \begin{bmatrix} 1 & 0 & 2 \\ 1 & 1 & -1 \\ -1 & 0 & 1 \end{bmatrix}.$$

#### Interpretation of Entries in the Simplex Tableau

Consider the following typical simplex tableau and assume nondegeneracy:

	<i>Z</i>	<b>x</b> _B	$\mathbf{x}_N$	RHS
Z	1	0	$\mathbf{c}_B \mathbf{B}^{-1} \mathbf{N} - \mathbf{c}_N$	$\mathbf{c}_B \mathbf{B}^{-1} \mathbf{b}$
<b>x</b> _B	0	I	$\mathbf{B}^{-1}\mathbf{N}$	B ⁻¹ b

The tableau may be thought of as a representation of both the basic variables  $\mathbf{x}_B$  and the cost variable z in terms of the nonbasic variables  $\mathbf{x}_N$ . The nonbasic variables can therefore be thought of as independent variables, whereas  $\mathbf{x}_B$  and z are dependent variables. From row zero, we have

$$z = \mathbf{c}_B \mathbf{B}^{-1} \mathbf{b} - (\mathbf{c}_B \mathbf{B}^{-1} \mathbf{N} - \mathbf{c}_N) \mathbf{x}_N$$
$$= \mathbf{c}_B \mathbf{B}^{-1} \mathbf{b} + \sum_{j \in J} (c_j - z_j) x_j,$$

and hence, the rate of change of z as a function of any nonbasic variable  $x_j$ , namely  $\partial z / \partial x_j$ , is simply  $c_j - z_j$ . In order to minimize z, we should increase  $x_j$  if  $\partial z / \partial x_j < 0$ , that is, if  $z_j - c_j > 0$ . (Here and later, each partial derivatives is defined in the usual rate of change sense, holding all the other independent variables constant at their current values.)

Also, the basic variables can be represented in terms of the nonbasic variables as follows:

$$\mathbf{x}_{B} = \mathbf{B}^{-1}\mathbf{b} - \mathbf{B}^{-1}\mathbf{N}\mathbf{x}_{N}$$
$$= \mathbf{B}^{-1}\mathbf{b} - \sum_{j \in J} \left[\mathbf{B}^{-1}\mathbf{a}_{j}\right] x_{j}$$
$$= \mathbf{B}^{-1}\mathbf{b} - \sum_{j \in J} \left[\mathbf{y}_{j}\right] x_{j}.$$

Therefore,  $\partial \mathbf{x}_B / \partial x_j = -\mathbf{y}_j$ ; that is,  $-\mathbf{y}_j$  is the rate of change of the basic variables as a function of the nonbasic variable  $x_j$ . In other words, if  $x_j$  increases by one unit, then the *i*th basic variable  $x_{B_i}$  decreases by an amount  $y_{ij}$ , or simply,  $\partial x_{B_i} / \partial x_j = -y_{ij}$ . The column  $\mathbf{y}_j$  can be alternatively interpreted as

follows. Recall that  $\mathbf{B}\mathbf{y}_j = \mathbf{a}_j$ , and hence  $\mathbf{y}_j$  represents the linear combination of the basic columns that are needed to represent  $\mathbf{a}_j$ . More specifically,

$$\mathbf{a}_j = \sum_{i=1}^m \left[ \mathbf{a}_{B_i} \right] y_{ij}.$$

The simplex tableau also gives us a convenient way of predicting the rate of change of the objective function and the value of the basic variables as a function of the right-hand-side vector **b**. Since the right-hand-side vector usually represents scarce resources, we can predict the rate of change of the objective function as the availability of the resources is varied. In particular,

$$z = \mathbf{c}_B \mathbf{B}^{-1} \mathbf{b} - \sum_{j \in J} (z_j - c_j) x_j$$

and hence,  $\partial z / \partial \mathbf{b} = \mathbf{c}_B \mathbf{B}^{-1}$ . If the original identity consists of slack variables having zero costs, then the elements of row zero at the final tableau under the slacks give  $\mathbf{c}_B \mathbf{B}^{-1} \mathbf{I} - \mathbf{0} = \mathbf{c}_B \mathbf{B}^{-1}$ , which is  $\partial z / \partial \mathbf{b}$ . More specifically, if we let  $\mathbf{w} = \mathbf{c}_B \mathbf{B}^{-1}$ , then  $\partial z / \partial b_i = w_i$ .

Similarly, the rate of change of the basic variables as a function of the right-hand-side vector  $\mathbf{b}$  is given by

$$\frac{\partial \mathbf{x}_B}{\partial \mathbf{b}} = \mathbf{B}^{-1}.$$

In particular,  $\partial x_{B_i} / \partial \mathbf{b}$  is the *i*th row of  $\mathbf{B}^{-1}$ ,  $\partial \mathbf{x}_B / \partial b_j$  is the *j*th column of  $\mathbf{B}^{-1}$ , and  $\partial x_{B_i} / \partial b_j$  is the (i, j) entry of  $\mathbf{B}^{-1}$ .

Note that if the tableau corresponds to a degenerate basic feasible solution, then as a nonbasic variable  $x_j$  actually increases, at least one of the basic variables may become immediately negative (see Equation 3.8), destroying feasibility. In this case, the indicated rate of change in the objective value with respect to  $x_j$  is not realizable, because when  $x_j$  increases, holding the other nonbasic variables at zero, the resulting points are infeasible. Similar remarks hold for the other partial derivatives. In particular, if  $\partial z / \partial b_i = w_i$  at optimality, then although this rate of change is valid in the usual sense of the partial derivative, it may not be the actual realizable change in the optimal objective function value when  $b_i$  is increased in the case of degeneracy. As we shall be seeing later in Chapter 6, the objective function z as a function of  $b_i$  may not be differentiable in such a case, and so  $w_i$  may only be the slope of one possible tangential support to this function at the current value of  $b_i$ .

# Identifying $B^{-1}$ from the Simplex Tableau

The basis inverse matrix can be identified from the simplex tableau as follows. Assume that the original tableau has an identity matrix. The process of reducing the basis matrix **B** of the original tableau to an identity matrix in the current tableau is equivalent to premultiplying rows 1 through *m* of the original tableau by  $\mathbf{B}^{-1}$  to produce the current tableau (why?). This also converts the identity matrix of the original tableau to  $\mathbf{B}^{-1}$ . Therefore  $\mathbf{B}^{-1}$  can be extracted from the current tableau as the submatrix in rows 1 through *m* under the original identity columns.

# Example 3.10

To illustrate the interpretations of the simplex tableau, consider Example 3.9 at iteration 2. Then

$$\frac{\partial z}{\partial x_1} = -3, \qquad \frac{\partial z}{\partial x_2} = 5, \qquad \frac{\partial z}{\partial x_6} = 4,$$
$$\frac{\partial x_4}{\partial x_1} = -3, \qquad \frac{\partial x_5}{\partial x_1} = 0, \qquad \frac{\partial x_3}{\partial x_6} = -1,$$
$$\frac{\partial \mathbf{x}_B}{\partial x_2} = \begin{bmatrix} -1\\ -2\\ -1 \end{bmatrix},$$
$$\frac{\partial z}{\partial b_1} = \frac{\partial z}{\partial b_2} = 0, \qquad \frac{\partial z}{\partial b_3} = -4,$$
$$\frac{\partial x_5}{\partial b_2} = 1, \qquad \frac{\partial x_4}{\partial b_3} = -2,$$

and

$$\mathbf{B}^{-1} = \begin{bmatrix} 1 & 0 & -2 \\ 0 & 1 & 1 \\ 0 & 0 & 1 \end{bmatrix}.$$

The vector  $\mathbf{a}_2$  can be represented as a linear combination of the basic columns as follows:  $\mathbf{a}_2 = -1\mathbf{a}_4 + 2\mathbf{a}_5 + \mathbf{a}_3$ . At iteration 3, we have

$$\frac{\partial z}{\partial x_2} = 4, \quad \frac{\partial z}{\partial x_6} = 2,$$
$$\frac{\partial x_5}{\partial x_2} = -2, \quad \frac{\partial x_5}{\partial x_6} = -1, \quad \frac{\partial x_3}{\partial x_2} = -2/3,$$

$$\frac{\partial \mathbf{x}_B}{\partial x_2} = \begin{bmatrix} 1/3 \\ -2 \\ -2/3 \end{bmatrix},$$

$$\frac{\partial z}{\partial b_1} = -1 \qquad \frac{\partial z}{\partial b_2} = 0, \qquad \frac{\partial z}{\partial b_3} = -2,$$

$$\frac{\partial \mathbf{x}_B}{\partial b_3} = \begin{bmatrix} -2/3 \\ 1 \\ 1/3 \end{bmatrix},$$

$$\frac{\partial x_1}{\partial b_1} = \frac{1}{3}, \qquad \frac{\partial x_3}{\partial b_1} = 1/3,$$

and

$$\mathbf{B}^{-1} = \begin{bmatrix} 1/3 & 0 & -2/3 \\ 0 & 1 & 1 \\ 1/3 & 0 & 1/3 \end{bmatrix}.$$

The vector  $\mathbf{a}_2$  can be represented as a linear combination of the basic columns as follows:  $\mathbf{a}_2 = -(1/3)\mathbf{a}_1 + 2\mathbf{a}_5 + (2/3)\mathbf{a}_3$ .

## **3.9 BLOCK PIVOTING**

Throughout this chapter we have considered the possibility of entering a single nonbasic variable into the basis at each iteration. Recall that whenever a nonbasic variable enters the basis we must ensure that the new set of variables, the current basic set minus the exiting variable plus the entering variable, satisfies the following: (1) it also forms a basis; (2) it remains feasible, that is,  $x_{B_i} \ge 0$  for all *i*; and also, we must have that (3) the value of the objective function either remains constant or decreases (for a minimization problem). It is possible to enter sets of nonbasic variables as long as the same three conditions are satisfied. The process of introducing several nonbasic variables simultaneously is called *block pivoting*. However, in the case of multiple entries, the foregoing conditions become harder to ensure.

Suppose that we enter several nonbasic variables into the basis in such a way that Condition 2 is maintained. Note that

$$z = \mathbf{c}_B \mathbf{B}^{-1} \mathbf{b} - \sum_{j \in J} (z_j - c_j) x_j.$$

If we, for example, use the entry criterion that  $z_j - c_j > 0$  for all entering variables, we shall ensure that the value of z will either remain constant or else decrease.

With respect to the question whether the new set still forms a basis, we must extend the rule that the pivot element be nonzero. Consider the basic equations before pivoting:

$$\mathbf{x}_B = \mathbf{B}^{-1}\mathbf{b} - \mathbf{B}^{-1}\mathbf{N}\mathbf{x}_N.$$

Let  $\overline{\mathbf{b}} = \mathbf{B}^{-1}\mathbf{b}$ ,  $\mathbf{Y}_N = \mathbf{B}^{-1}\mathbf{N}$ ,  $\mathbf{x}_B = \begin{pmatrix} \mathbf{x}_{B_1} \\ \mathbf{x}_{B_2} \end{pmatrix}$ ,  $\mathbf{x}_N = \begin{pmatrix} \mathbf{x}_{N_1} \\ \mathbf{x}_{N_2} \end{pmatrix}$  where the vector  $\mathbf{x}_{N_1}$ 

enters and the vector  $\mathbf{x}_{B_2}$  leaves the basis. Here  $\mathbf{x}_{B_2}$  and  $\mathbf{x}_{N_1}$  each contain the same number of variables (why?). On partitioning the basic system, we get

$$\begin{bmatrix} \mathbf{I}_1 & \mathbf{0} \\ \mathbf{0} & \mathbf{I}_2 \end{bmatrix} \begin{pmatrix} \mathbf{x}_{B_1} \\ \mathbf{x}_{B_2} \end{pmatrix} = \begin{bmatrix} \overline{\mathbf{b}}_1 \\ \overline{\mathbf{b}}_2 \end{bmatrix} - \begin{bmatrix} \mathbf{Y}_{N_{11}} & \mathbf{Y}_{N_{12}} \\ \mathbf{Y}_{N_{21}} & \mathbf{Y}_{N_{22}} \end{bmatrix} \begin{pmatrix} \mathbf{x}_{N_1} \\ \mathbf{x}_{N_2} \end{pmatrix}.$$

On rearranging, we get

$$\begin{bmatrix} \mathbf{I}_1 & \mathbf{Y}_{N_{11}} \\ \mathbf{0} & \mathbf{Y}_{N_{21}} \end{bmatrix} \begin{pmatrix} \mathbf{x}_{B_1} \\ \mathbf{x}_{N_1} \end{pmatrix} = \begin{bmatrix} \overline{\mathbf{b}}_1 \\ \overline{\mathbf{b}}_2 \end{bmatrix} - \begin{bmatrix} \mathbf{0} & \mathbf{Y}_{N_{12}} \\ \mathbf{I}_2 & \mathbf{Y}_{N_{22}} \end{bmatrix} \begin{pmatrix} \mathbf{x}_{B_2} \\ \mathbf{x}_{N_2} \end{pmatrix}$$

Now, the new set of variables,  $\mathbf{x}_{B_1}$  and  $\mathbf{x}_{N_1}$ , will form a basis if and only if the

matrix  $\begin{bmatrix} \mathbf{I}_1 & \mathbf{Y}_{N_{11}} \\ \mathbf{0} & \mathbf{Y}_{N_{12}} \end{bmatrix}$  can be converted into the identity matrix via row operations;

that is, if this matrix is invertible. From Chapter 2 we know that this matrix is invertible if and only if the determinant of the square matrix  $\mathbf{Y}_{N_{12}}$  is nonzero.

This is a natural extension of the rule when entering only one variable. The new rule for maintaining a basis is as follows. Consider the square submatrix formed by the elements in the leaving rows and entering columns of the current tableau. If the determinant of this submatrix is nonzero, the new set will form a basis.

Rules for checking feasibility of the new basic set are more involved. Except in special circumstances, such as network flows, the rules for feasibility are difficult to check. This is primarily the reason why block pivoting is generally avoided in practice.

# EXERCISES

[3.1] Consider the following linear programming problem:

- a. Sketch the feasible region in the  $(x_1, x_2)$  space and identify the optimal solution.
- b. Identify all the extreme points and reformulate the problem in terms of convex combination of the extreme points. Solve the resulting problem. Is any extreme point degenerate? Explain.
- c. Suppose that the fourth constraint is dropped. Identify the extreme points and directions and reformulate the problem in terms of convex combinations of the extreme points and nonnegative linear combinations of the extreme directions. Solve the resulting problem and interpret the solution.
- d. Is the procedure described in Parts (b) and (c) practical for solving larger problems? Discuss.

[3.2] Consider the following constraints:

- a. Draw the feasible region.
- b. Identify the extreme points, and at each extreme point identify all possible basic and nonbasic variables.
- c. Suppose that a move is made from the extreme point  $\begin{bmatrix} 0\\2 \end{bmatrix}$  to the

extreme point  $\begin{bmatrix} 0\\0 \end{bmatrix}$  in the  $(x_1, x_2)$  space. Specify the possible enter-

ing and leaving variables.

[**3.3**] Consider the following problem:

Maximize	$x_{l}$	+	$3x_{2}$		
subject to	$x_1$		$2x_2$	$\leq$	0
	$-2x_{1}$	+	$x_2$	$\leq$	4
	$5x_1$	+	$3x_2$	$\leq$	15
	$x_1$ ,		$\tilde{x_2}$	$\geq$	0.

- a. Solve this problem graphically.
- b. Solve the problem by the simplex method.

[3.4] Solve the following problem by the simplex method starting with the basic feasible solution corresponding to the vertex  $(x_1, x_2) = (0, 2)$ . Sketch the feasible region in the nonbasic variable space.

Maximize 
$$2x_1 - x_2$$
  
subject to  $2x_1 + 3x_2 = 6$   
 $x_1 - 2x_2 \le 0$   
 $x_1, \quad x_2 \ge 0$ 

(Hint: Identify the initial basis and find its inverse.)

[3.5] Solve the following linear programming problem by the simplex method. At each iteration, identify **B** and  $\mathbf{B}^{-1}$ .

Maximize	$3x_1$	+	$2x_2$	+	$x_3$		
subject to	$3x_1$	—	$3x_{2}^{-}$	+	$2x_3$	$\leq$	3
	$-x_1$	+	$2x_{2}^{-}$	+	$x_3$	$\leq$	6
	$x_1$ ,		$x_{2}^{-}$ ,		$x_3$	≥	0.

[3.6] Consider the following problem:

Maximize	$-3x_{l}$	-	$2x_2$		
subject to	$-x_1$	+	$x_2$	$\leq$	1
	$2x_1$	+	$3x_2$	$\leq$	6
	$x_1$		-	≥	0
	•		$x_2$	$\geq$	4/3.

- a. Solve the problem graphically.
- b. Set up the problem in tableau form for the simplex method, and obtain an initial basic feasible solution.
- c. Perform one pivot. After one pivot:
  - i. Indicate the basis matrix.
  - ii. Indicate the values of all variables.
  - iii. Is the solution optimal?
- d. Draw the requirements space representation.
  - i. Give the possible bases.
  - ii. Give the possible feasible bases.
- e. Relate each basis in Part (d)(i) to a point in Part (a).

[3.7] Consider the following linear programming problem:

Maximize	$2x_1$	+	$x_2$	_	$x_3$		
subject to	$2x_1$	+	$x_2$	+	$4x_3$	$\leq$	6
-	$x_1$	+	$4x_{2}^{-}$	_	$x_3$	$\leq$	4
	$x_1$ ,		$x_2$ ,		$x_3$	$\geq$	0.

Find an optimal solution by evaluating the objective function at all extreme points of the constraint set. Show that this approach is valid in this problem. Now, suppose that the first constraint is replaced by  $x_1 + x_2 - 4x_3 \le 6$ . Can the same approach for finding the optimal point be used? Explain why.

[3.8] Consider a maximization linear programming problem with extreme points  $\mathbf{x}_1$ ,  $\mathbf{x}_2$ ,  $\mathbf{x}_3$ , and  $\mathbf{x}_4$ , and extreme directions  $\mathbf{d}_1$ ,  $\mathbf{d}_2$ , and  $\mathbf{d}_3$ , and with an objective function gradient  $\mathbf{c}$  such that  $\mathbf{cx}_1 = 4$ ,  $\mathbf{cx}_2 = 6$ ,  $\mathbf{cx}_3 = 6$ ,  $\mathbf{cx}_4 = 3$ ,  $\mathbf{cd}_1 = 0$ ,  $\mathbf{cd}_2 = 0$ , and  $\mathbf{cd}_3 = -2$ . Characterize the set of alternative optimal solutions to this problem.

[3.9] Consider the following linear programming problem:

This problem has one constraint in addition to the nonnegativity constraints, and is called a *knapsack problem*. Find all basic feasible solutions of the problem, and find an optimum by comparing these basic feasible solutions. Hence, prescribe a general rule to solve a knapsack problem of the type to Maximize

 $\sum_{j=1}^{n} c_j x_j$ , subject to  $\sum_{j=1}^{n} a_j x_j \le b, x_j \ge 0 \text{ for } j = 1, \dots, n, \text{ where } b > 0, c_j \ge 0, \forall j,$ 

and  $a_j > 0$ ,  $\forall j$ , based on the ratios  $c_j / a_j$ , j = 1, ..., n. Comment on how you would treat the case  $c_j < 0$  for any j, or  $c_j > 0$  and  $a_j \le 0$  for any j.

[3.10] Consider the polyhedral set consisting of points  $(x_1, x_2)$  such that

$$x_1 + 2x_2 \le 2$$
  
 $x_1, x_2$  unrestricted

Verify geometrically and algebraically that this set has no extreme points. Formulate an equivalent set in a higher dimension where all variables are restricted to be nonnegative. Show that extreme points of the new set indeed exist.

[3.11] Consider the linear program: Minimize  $\mathbf{cx}$  subject to  $\mathbf{Ax} \le \mathbf{b}$ ,  $\mathbf{x} \ge \mathbf{0}$ , where **c** is a nonzero vector. Suppose that the point  $\mathbf{x}_0$  is such that  $\mathbf{Ax}_0 < \mathbf{b}$  and  $\mathbf{x}_0 > \mathbf{0}$ . Show that  $\mathbf{x}_0$  cannot be an optimal solution.

[3.12] Consider the following system:

The point (1/2, 1/2, 1/2) is feasible. Verify whether it is basic. If not, use the method described in the text for reducing it to a basic feasible solution.

[3.13] Answer the following questions along with a concise explanation with respect to the linear program to maximize  $\mathbf{cx}$  subject to  $\mathbf{x} \in X = \{\mathbf{x} : \mathbf{Ax} = \mathbf{b}, \mathbf{x} \ge \mathbf{0}\}$ , where A is  $m \times n$  of rank m < n.

- a. In a simplex tableau, if  $z_j c_j = -7$  for a nonbasic variable  $x_j$ , what is the change in objective value when  $x_j$  enters the basis given that the minimum ratio is 3 in the pivot?
- b. If an extreme point is optimal, then is it possible that not all  $z_j c_j \ge 0$  for an associated basis?
- c. If there exists a **d** such that Ad = 0,  $d \ge 0$ , and cd > 0, then is the optimal objective value unbounded?
- d. Let  $\overline{\mathbf{x}}$  be a feasible solution with exactly *m* positive components. Is  $\overline{\mathbf{x}}$  necessarily an extreme point of X?
- e. If a nonbasic variable  $x_k$  has  $z_k c_k = 0$  at optimality, then can one claim that alternative optimal solutions exist?

- f. If  $\mathbf{x}_1$  and  $\mathbf{x}_2$  are adjacent points and if  $\mathbf{B}_1$  and  $\mathbf{B}_2$  are respective associated bases, then these bases are also adjacent. True or false? Explain.
- g. Is it possible for an optimal solution to have more than *m* positive variables?
- h. Suppose that n = m + 1. What is the least upper bound on the number of extreme points and feasible bases?
- i. A *p*-dimensional polyhedron can have at most *p* extreme directions. True or false? Explain.
- j. Let  $\overline{\mathbf{x}}$  be an extreme point having (m 1) positive components. Then there are (p + 1) bases associated with this extreme point, where p = n - m. True or false? (Assume that  $\mathbf{A}\mathbf{x} = \mathbf{b}$  does not imply any variable to be a constant.) Explain.

[3.14] Consider the region defined by the constraints  $Ax \ge b$ , where A is an  $m \times n$  matrix with m > n. Further suppose that rank (A) = n. Show that  $x_0$  is an extreme point of the region if and only if the following decomposition of A and b is possible:

$$\mathbf{A} = \begin{bmatrix} \mathbf{A}_1 \\ \mathbf{A}_2 \end{bmatrix} \stackrel{n \text{ rows}}{m-n \text{ rows}} \qquad \mathbf{b} = \begin{bmatrix} \mathbf{b}_1 \\ \mathbf{b}_2 \end{bmatrix} \stackrel{n \text{ rows}}{m-n \text{ rows}}$$
$$\mathbf{A}_1 \mathbf{x}_0 = \mathbf{b}_1, \qquad \mathbf{A}_2 \mathbf{x}_0 \ge \mathbf{b}_2$$
$$\text{rank} (\mathbf{A}_1) = n.$$

[3.15] Let  $X = \{\mathbf{x} : \mathbf{A}\mathbf{x} = \mathbf{b}, \mathbf{x} \ge \mathbf{0}\}$  where  $\mathbf{A}$  is  $m \times n$  of rank m. Let  $\mathbf{x}$  be a feasible solution such that  $x_1, ..., x_q$  are positive and  $x_{q+1}, ..., x_n$  are zero. Assuming that the columns  $\mathbf{a}_1, ..., \mathbf{a}_q$  of  $\mathbf{A}$  corresponding to the positive variables are linearly dependent, construct feasible points  $\mathbf{x}'$  and  $\mathbf{x}''$  such that  $\mathbf{x}$  is a convex combination of these points. Hence, argue that if  $\mathbf{x}$  is an extreme point of X, it is also a basic feasible solution. Conversely, suppose that  $\mathbf{x}$  is a basic feasible solution of X with basis  $\mathbf{B}$  and that  $\mathbf{x} = \lambda \mathbf{x}' + (1 - \lambda)\mathbf{x}''$  for some  $0 < \lambda < 1$  and  $\mathbf{x}', \mathbf{x}'' \in X$ . Denoting  $\mathbf{x}_B$  and  $\mathbf{x}_N$  as the corresponding basic and non-basic variables, show that  $\mathbf{x}'_N = \mathbf{x}''_N = \mathbf{0}$  and  $\mathbf{x}'_B = \mathbf{x}''_B = \mathbf{B}^{-1}\mathbf{b}$ . Hence, argue that  $\mathbf{x}$  is an extreme point of X.

[3.16] Corresponding to the sequence of simplex iterations discussed in Section 3.4 with respect to the problem in Figure 3.5, draw on this figure the sequence of simplices considered by the simplex algorithm.

[3.17] Consider the constraints Ax = b,  $x \ge 0$  and assume that they form a bounded region. Consider the following two problems, where  $x_n$  is the *n*th component of **x**:

Minimize $x_n$ subject to $\mathbf{A}\mathbf{x} = \mathbf{b}$  $\mathbf{x} \ge \mathbf{0}.$ 

Maximize
$$x_n$$
subject to $\mathbf{A}\mathbf{x} = \mathbf{b}$  $\mathbf{x} \ge \mathbf{0}$ .

Let the optimal objective values of these two problems be  $x'_n$  and  $x''_n$ , respectively. Let  $x_n$  be any number in the interval [ $x'_n$ ,  $x''_n$ ]. Show that there exists a feasible point whose *n*th component is equal to  $x_n$ .

[3.18] Suppose that we have a basic feasible solution of the system  $A\mathbf{x} = \mathbf{b}, \mathbf{x} \ge \mathbf{0}$  with basis **B**. Suppose that  $z_k - c_k > 0$  and  $x_k$  is introduced into the basis and  $x_{B_r}$  is removed from the basis. Denote the new basis by  $\hat{\mathbf{B}}$ . Show algebraically that after pivoting:

- a. The column under  $x_i$  is  $(\hat{\mathbf{B}})^{-1}\mathbf{a}_i$ .
- b. The right-hand-side is  $(\hat{\mathbf{B}})^{-1}\mathbf{b}$ .
- c. The new cost row is composed of  $(\mathbf{c}_{\hat{\mathbf{B}}})(\hat{\mathbf{B}})^{-1}\mathbf{a}_{j} c_{j}$ .

(*Hint*: Suppose that

$$\mathbf{B} = (\mathbf{a}_1, \mathbf{a}_2, ..., \mathbf{a}_r, ..., \mathbf{a}_m)$$

$$\hat{\mathbf{B}} = (\mathbf{a}_1, \mathbf{a}_2, \dots, \mathbf{a}_k, \dots, \mathbf{a}_m).$$

First show that  $\hat{\mathbf{B}} = \mathbf{B}\mathbf{E}$ , and  $(\hat{\mathbf{B}})^{-1} = \mathbf{E}^{-1}\mathbf{B}^{-1}$ , where

$$\mathbf{E} = \begin{bmatrix} 1 & 0 & \dots & y_{1k} & \dots & 0 \\ 0 & 1 & \dots & y_{2k} & \dots & 0 \\ \vdots & \vdots & \vdots & \vdots & \vdots \\ 0 & 0 & \dots & y_{rk} & \dots & 0 \\ \vdots & \vdots & \vdots & \vdots & \vdots \\ 0 & 0 & \dots & y_{mk} & \dots & 1 \end{bmatrix} \leftarrow r \text{th row}$$

This form is usually called the *product form of the inverse* and is discussed in more detail in Section 5.1.)

[3.19] Suppose that we have a basic feasible solution that is nondegenerate. Furthermore, suppose that an improving nonbasic variable enters the basis. Show that if the minimum ratio criterion for exiting from the basis occurs at a unique index, then the resulting basic feasible solution is nondegenerate. Is this necessarily true if the first solution is degenerate?

[3.20] An agricultural mill produces feed for cattle. The cattle feed consists of three main ingredients: corn, lime, and fish meal. These ingredients contain three nutrients: protein, calcium, and vitamins. The following table gives the nutrient contents per pound of each ingredient:

	INGREDIENT					
NUTRIENT	CORN	LIME	FISH MEAL			
Protein	25	15	25			
Calcium	15	30	20			
Vitamins	5	12	8			

The protein, calcium, and vitamins content per pound of the cattle feed must be in the following intervals respectively: [18, 22], [20,  $\infty$ ), and [6, 12]. If the selling prices per pound of corn, lime, and fish meal are, respectively, \$0.20, \$0.08, and \$0.50, find the least expensive mix.

(*Hint*: First find a basis **B** such that  $\mathbf{B}^{-1}\mathbf{b} \ge \mathbf{0}$ .)

**[3.21]** A nut packager has on hand 150 pounds of peanuts, 100 pounds of cashews, and 50 pounds of almonds. The packager can sell three kinds of mixtures of these nuts: a cheap mix consisting of 90 percent peanuts and 10 percent cashews; a party mix with 50 percent peanuts, 30 percent cashews, and 20 percent almonds; and a deluxe mix with 20 percent peanuts, 50 percent cashews, and 30 percent almonds. If the 12-ounce can of the cheap mix, the party mix, and the deluxe mix can be sold for \$0.80, \$1.10, and \$1.30, respectively, how many cans of each type would the packager produce in order to maximize the return?

[3.22] A firm makes three products, 1, 2, and 3. Each product requires production time in three departments as shown.

PRODUCT	DEPARTMENT 1	DEPARTMENT 2	DEPARTMENT 3
1	3 hr/unit	2 hr/unit	1 hr/unit
2	4 hr/unit	1 hr/unit	3 hr/unit
3	2 hr/unit	2 hr/unit	3 hr/unit

There are 500, 400, and 300 hours of production time available in the three departments, respectively. If products 1, 2, and 3 contribute \$3, \$4, and \$2.5 per unit to profit, respectively, find an optimal product mix.

**[3.23]** Solve Exercise 1.11 as a linear model by the simplex method. Find the actual value of the objective function  $36/x_2x_3$  corresponding to the optimal point obtained from the simplex method. By trial and error see if you can find a feasible point whose value for the objective function  $36/x_2x_3$  is better than that obtained previously.

[3.24] Solve Exercise 1.10 to find the number of barrels of each crude oil that satisfies the demand and minimizes the total cost: (*Hint*: First find a basis **B** having  $\mathbf{B}^{-1}\mathbf{b} > 0$ .)

[3.25] Solve the following problem by the simplex method:

Maximize	$x_1$	_	$2x_2$	+	$x_3$		
subject to	$x_1$		$2x_2$		$3x_3$	$\leq$	12
	$2x_1$	+	$x_2^-$	_	$x_3$	$\leq$	6
	$-x_1$	+	$3x_{2}^{-}$		-	$\leq$	9
	$x_1$ ,		$x_{2}^{-}$ ,		$x_3$	$\geq$	0.

[3.26] Use the simplex method to solve the following problem. Note that the variables are unrestricted in sign.

$2x_1$	_	$x_2$		
$x_1$		$3x_{2}^{-}$	$\geq$	-3
$2x_1$	+	$x_2$	$\geq$	-2
$2x_1$	+	$3x_2$	$\leq$	6
$3x_1$	_	$2x_{2}^{2}$	$\leq$	6.
	$\begin{array}{c} x_1\\ 2x_1 \end{array}$	$\begin{array}{c} x_1 & - \\ 2x_1 & + \end{array}$	$\begin{array}{rrrrrrrrrrrrrrrrrrrrrrrrrrrrrrrrrrrr$	$\begin{array}{rrrrrrrrrrrrrrrrrrrrrrrrrrrrrrrrrrrr$

[3.27] Consider the following problem:

Maximize	$2x_1$	+	$x_2$	+	$6x_3$	_	$4x_4$		
subject to	$x_1$	+	$2x_{2}^{-}$	+	$4x_3$	_	$x_4$	$\leq$	6
•			$3x_2$						
	$x_1$		2	+	$x_3$		•		
	$x_1$ ,		$x_2$ ,		x3,		$x_4$	$\geq$	0.

Find a basic feasible solution with the basic variables as  $x_1$ ,  $x_2$ , and  $x_4$ . Is this solution optimal? If not, then starting with this solution find an optimal solution. **[3.28]** Consider the following problem:

Maximize	$-3x_{1}$	+	$2x_2$	_	$x_3$	+	$x_4$		
subject to	$2x_1$	—	$3x_{2}^{-}$	—	$x_3$	+	$x_4$	$\leq$	0
	$-x_1$	+	$2x_2$	+	$2x_{3}$	-	$3x_4$	$\leq$	1
	$-x_1$	+	$x_2^-$	—	$4x_{3}^{-}$	+	$x_4$	$\leq$	8
	$x_{l}$ ,		$x_2$ ,		<i>x</i> ₃ ,		<i>x</i> ₄	$\geq$	0.

Use the simplex method to verify that the optimal objective value is unbounded. Make use of the final simplex tableau to construct a feasible solution having an objective of at least 3500. Make use of the final tableau to construct a direction **d** such that  $\mathbf{cd} > 0$ .

[3.29] Find a nonbasic feasible optimal solution of the following problem:

Maximize	$11x_1$	+	$2x_2$	_	$x_3$	+	$3x_4$	+	$4x_5$	+	<i>x</i> ₆			
subject to	$5x_1$	+	$x_2$	_	<i>x</i> ₃	+	$2x_4$	+	$x_5$			=	12	
	$-14x_{l}$	_	$3x_2$	+	$3x_3$	_	$5x_4$			+	<i>x</i> ₆	=	2	
	$2x_1$	+	$(1/2)x_2$	-	$(1/2)x_3$	+	$(1/2)x_4$					$\leq$	5/2	
	$3x_1$	+	$(1/2)x_2$	+	$(1/2)x_3$	+	$(3/2)x_4$					$\leq$	3	
	$x_{l}$ ,		<i>x</i> ₂ ,		<i>x</i> ₃ ,		$x_4,$		<i>x</i> ₅ ,		<i>x</i> ₆	≥	0.	

(*Hint*: Let the initial basis consist of  $x_5$ ,  $x_6$  and the slack variables of the last two constraints. Then find alternative optimal solutions for the problem.)

**[3.30]** The following mathematical formulation describes a problem of allocating three resources to the annual production of three commodities by a manufacturing firm. The amounts of the three products to be produced are denoted by  $x_1$ ,  $x_2$ , and  $x_3$ . The objective function reflects the dollar contribution to profit of these products.

- a. Without using the simplex method, verify that the optimal basis consists of the slack variable of the first constraint,  $x_1$ , and  $x_2$ .
- b. Make use of the information in Part (a) to write the optimal tableau.
- c. The Research and Development Department proposes a new product whose production coefficients are represented by  $[2,4,2]^{t}$ . If the contribution to profit is \$15 per unit of this new product, should this product be produced? If so, what is the new optimal solution?
- d. What is the minimal contribution to profit that should be expected before production of this new product would actually increase the value of the objective function?

[3.31] Solve Exercise 1.12 by the simplex method. Suppose that extra manhours can be obtained by allowing overtime at the average of \$14 per hour. Would it be profitable to increase the manhours? If so, by how much? How would this increase the profit?

[3.32] Solve Exercise 1.15 by the simplex method.

[3.33] Can a vector that is inserted at one iteration in the simplex method be removed immediately at the next iteration? When can this occur and under what entering variable choice rule would it be impossible?

[3.34] We showed in the text that  $z_j - c_j = 0$  for a basic variable. Interpret this result.

[3.35] Show that in the simplex method if a variable  $x_j$  leaves the basis, it cannot enter the basis in the next iteration.

[3.36] Prove or give a counterexample. In order to have a basic variable in a particular row of the simplex tableau, that variable must have a nonzero coefficient in its original column and the particular row.

[3.37] Consider the linear programming problem: Maximize  $\mathbf{cx}$  subject to  $\mathbf{Ax} = \mathbf{b}, \mathbf{x} \ge \mathbf{0}$ , where A is an  $m \times n$  matrix of rank m. Suppose that an optimal solution with basis B is at hand. Further suppose that **b** is replaced by  $\mathbf{b} + \lambda \mathbf{d}$  where  $\lambda$  is a scalar and **d** is a fixed nonzero vector of dimension m. Give a condition such that the basis B will be optimal for all  $\lambda \ge 0$ .

[3.38] Write a precise argument showing that in the absence of degeneracy and assuming feasibility, the simplex method will provide an optimal solution or reveal unboundedness of a linear program in a finite number of steps.

[3.39] Suppose that some tableau for a linear programming problem exhibits an indication of unboundedness. Considering only the basic vectors and the non-basic vector corresponding to the column giving the unboundedness indication, demonstrate which entities, if any, satisfy the definition of an extreme point. Also demonstrate which entities, if any, satisfy the definition of an extreme ray. Give an example.

[3.40] Consider the linear program: Minimize cx subject to  $Ax \ge b$ ,  $x \ge 0$ . Converting the inequality constraints to equality constraints, suppose that the

optimal basis is **B**. Show that  $\mathbf{w} = \mathbf{c}_B \mathbf{B}^{-1} \ge \mathbf{0}$ .

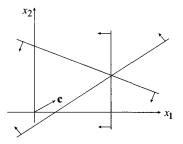
[3.41] Suppose that we know *a priori* that a solution cannot be optimal unless it involves a particular variable at a positive value. Show that this variable can be eliminated and that the reduced system with one less equation and variable can be solved in its place. Illustrate by an example.

[3.42] Consider the problem to minimize  $z = \mathbf{cx}$ , subject to  $\mathbf{Ax} \leq \mathbf{b}$  and  $\mathbf{x} \geq \mathbf{0}$ . Hence, we are to find the smallest z for which the inequality system  $z \geq \mathbf{cx}$ ,  $\mathbf{Ax} \leq \mathbf{b}$ ,  $\mathbf{x} \geq \mathbf{0}$  has a solution. Consider the variable  $x_1$ . Using each inequality with  $x_1$  on one side and all other terms on the other side, show how  $x_1$  can be eliminated from the problem. Hence, show how this can be repeated to solve the linear program. Illustrate using the example in Exercise 3.7. (This is known as the *Fourier-Motzkin Elimination Method.*)

[3.43] a. Characterize the set of alternative optimal solutions given the following optimal tableau:

	Ζ	x _l	<i>x</i> ₂	<i>x</i> ₃	<i>x</i> ₄	<i>x</i> 5	<i>x</i> ₆	RHS
Z	1	0	0	0	0	2	3	0
$x_1$	0	1	0	3	-2	-1	1	0
$x_2$	0	0	1	-3	2	2	3	0

b. Consider the problem to maximize **cx** subject to the inequality constraints depicted below. Give all bases for which  $z_j - c_j \ge 0$  for the nonbasic variables.



[3.44] Consider the following linear program:

- a. Find an optimal solution by the simplex method. At each iteration identify **B**, **N**, **B**⁻¹, **B**⁻¹**N**, **c**_B**B**⁻¹, and the  $(z_j c_j)$ -values.
- b. At optimality, find  $\partial x_1 / \partial x_3$ ,  $\partial x_2 / \partial x_4$ ,  $\partial z / \partial x_5$ ,  $\partial \mathbf{x}_B / \partial \mathbf{x}_N$ , where  $x_4$  and  $x_5$  are the slack variables. Interpret these values.
- c. Suppose that  $c_1$  is changed from -1 to  $-1 + \Delta_1$ , and  $c_2$  is changed from -2 to  $-2 + \Delta_2$ . Find the region in the  $(\Delta_1, \Delta_2)$  space that will maintain optimality of the solution you obtained in Part (a).
- d. Suppose that a new activity  $x_6$  is considered. Here  $c_6 = -4$ ,  $a_{16} = 2$ , and  $a_{26} = 4$ . Is it worthwhile to produce the activity? If your answer is yes, find the new optimal solution.
- e. Suppose that  $b_1$  is changed from 6 to  $6 + \Delta$ . Find the range of  $\Delta$  that will maintain optimality of the basis found in Part (a).
- f. Make use of the final tableau to represent the column  $\mathbf{a}_3$  as a linear combination of  $\mathbf{a}_1$  and  $\mathbf{a}_2$ .

[3.45] Consider the following linear programming problem:

Maximize 
$$2x_1 + 12x_2 + 7x_3$$
  
subject to  $x_1 + 3x_2 + 2x_3 \le 10000$   
 $2x_1 + 2x_2 + x_3 \le 4000$   
 $x_1, x_2, x_3 \ge 0.$ 

The optimal solution is shown below, where z is the objective function and  $x_4$  and  $x_5$  are slack variables:

	Z	$x_{l}$	$x_2$	<i>x</i> ₃	<i>x</i> ₄	$x_5$	RHS
Z	1	12	2	0	0	7	28000
<i>x</i> ₄	0	-3	-1	0	1	-2	2000
<i>x</i> ₃	0	2	2	1	0	1	4000

- a. What are the rates of increase of the objective as a function of the right-hand-side of the first and second constraints, respectively?
- b. Suppose that the right-hand-side of the second constraint is changed to  $4000 + \Delta$ . What is the range of  $\Delta$  that will keep the basis of the foregoing tableau optimal?
- c. Find explicitly the optimal value z as a function of  $\Delta$  for Part (b).
- d. Suppose that increasing the right-hand-side of the second constraint involved expanding a manufacturing department. This will involve a fixed cost as well as a variable cost that is a function of  $\Delta$ . In particular, the cost as a function of  $\Delta$  is

$$h(\Delta) = \begin{cases} 0 & \text{if } \Delta = 0\\ 4000 + 2\Delta & \text{if } \Delta > 0. \end{cases}$$

What is the break–even point where the cost and the added profit will balance? What do you recommend for the optimal value of  $\Delta$ ?

[3.46] Consider the following simplex tableau for a minimization problem (the constraints are of the  $\leq$  type and  $x_3$ ,  $x_4$ , and  $x_5$  are the slacks).

Z	x ₁	<i>x</i> ₂	<i>x</i> ₃	<i>x</i> ₄	$x_5$	RHS
1	0	а	0	b	0	f
0	1	-2	0	1	0	с
0	0	-3	1	-2	0	d
0	0	0	0	3	1	е

Suppose that a < 0,  $b \le 0$ , and c, d,  $e \ge 0$ .

- a. Find  $\mathbf{B}^{-1}$ .
- b. Find **B**.
- c. Is the tableau optimal?
- d. Give the original tableau (in terms of the unknowns).
- e. From the tableau identify  $\mathbf{c}_B \mathbf{B}^{-1}$  and give its interpretation.

Now, suppose that a > 0,  $b \le 0$ ; and  $c, d, e \ge 0$ .

- f. Is the new tableau optimal?
- g. Give an extreme direction.
- h. Let a = 5 and f = -10. Give a feasible solution having z = -150.

[3.47] The following is the current simplex tableau of a linear programming problem. The objective is to minimize  $-2x_4 - x_5 - 2x_6$ , and  $x_1$ ,  $x_2$ , and  $x_3$  are the slack variables.

	Ζ	$x_1$	<i>x</i> ₂	<i>x</i> ₃	<i>x</i> ₄	$x_5$	<i>x</i> ₆	RHS
z	1	b	с	0	0	h	g	-12
<i>x</i> ₆	0	2	0	-14/3	0	1	1	а
<i>x</i> ₂	0	3	d	2	0	5/2	0	5
<i>x</i> ₄	0	0	е	f	1	2	0	0

- a. Find the values of the unknowns *a* through *h* in the tableau.
- b. Find  $\mathbf{B}^{-1}$ .
- c. Find  $\partial x_2 / \partial x_1$ ,  $\partial z / \partial x_5$ ,  $\partial x_6 / \partial b_3$ .
- d. Without explicitly finding the basic vectors  $\mathbf{a}_6$ ,  $\mathbf{a}_2$ ,  $\mathbf{a}_4$ , give the representation of the vector  $\mathbf{a}_5$  in terms of these basic vectors.

[3.48] The starting and current tableaux of a given problem are shown below. Find the values of the unknowns a through n.

Z	$x_1$	<i>x</i> ₂	<i>x</i> ₃	<i>x</i> ₄	<i>x</i> ₅	RHS
1	а	1	-3	0	0	0
0	b	С	d	1	0	6
0	-1	2	е	0	1	1
Z	x _l	<i>x</i> ₂	<i>x</i> ₃	<i>x</i> ₄	<i>x</i> 5	RHS
1	0	-1/3	j	k	l	n
0	g	2/3	2/3	1/3	0	f
0	h	i	-1/3	1/3	1	m
	$\begin{bmatrix} 1 \\ 0 \\ 0 \end{bmatrix}$	$ \begin{array}{c ccccccccccccccccccccccccccccccccccc$				

[3.49] The following is the current simplex tableau of a given maximization problem. The objective is to maximize  $2x_1 - 4x_2$ , and the slack variables are  $x_3$  and  $x_4$ . The constraints are of the  $\leq$  type.

	Z	$x_1$	<i>x</i> ₂	<i>x</i> ₃	<i>x</i> ₄	RHS
Z	1	b	1	f	g	8
<i>x</i> ₃	0	с	0	1	1/5	4
$x_1$	0	d	е	0	2	а

- a. Find the unknowns *a* through *g*.
- b. Find  $\mathbf{B}^{-1}$ .
- c. Find  $\partial x_3 / \partial x_2$ ,  $\partial z / \partial b_1$ ,  $\partial z / \partial x_4$ ,  $\partial x_1 / \partial b_2$ .
- d. Is the tableau optimal?

[3.50] Consider the problem: Maximize  $\mathbf{cx}$  subject to  $\mathbf{Ax} = \mathbf{b}$ ,  $\mathbf{x}$  unrestricted in sign. Under what conditions does this problem have a bounded optimal solution?

[3.51] Consider a linear programming problem in which some of the variables are unrestricted in sign. What are the conditions for a bounded optimal solution? Without introducing additional variables, show how the entry and exit criteria of the simplex method can be modified such that the unrestricted variables are handled directly. How does the simplex method recognize reaching an optimal solution in this case? Illustrate by solving the following problem.

**[3.52]** A necessary and sufficient condition for unboundedness of the objective value of a (feasible) minimization problem is that there exists a direction of the feasible region such that  $\mathbf{cd} < 0$ . A condition for unboundedness in the simplex method is the existence of an index j such that  $z_j - c_j > 0$  and  $\mathbf{y}_j \le \mathbf{0}$ . Discuss

in detail the correspondence between the two conditions.

(Hint: Let

$$\mathbf{d} = \begin{bmatrix} -\mathbf{y}_j \\ 0 \\ \vdots \\ 1 \\ \vdots \\ 0 \end{bmatrix}$$

where the 1 appears at the *j*th position. Show that **d** is a direction of the set and that  $\mathbf{cd} = c_j - z_j$ . Can you show that **d** is an extreme direction?)

[3.53] Construct a detailed flow diagram of the simplex method. What are the number of operations (additions, subtractions, multiplications, divisions) that are needed at each simplex iteration?

[3.54] Consider the linear program to maximize  $\mathbf{cx}$  subject to  $\mathbf{Ax} = \mathbf{b}$  and  $\mathbf{x} \ge \mathbf{0}$ , where  $\mathbf{A}$  is  $m \times n$  of rank m. Let  $\mathbf{B}$  be any basis matrix, and let  $\mathbf{B}^*$  be the basis associated with any optimal basic feasible solution. Define  $z_j = \mathbf{c}_B \mathbf{B}^{-1} \mathbf{a}_j$  and  $z_j^* = \mathbf{c}_{B^*} \mathbf{B}^{*-1} \mathbf{a}_j$  for all j. Consider a particular variable  $x_i$  for which there exists a set of m columns  $\mathbf{a}_{i(j)}$ , j = 1,...,m, chosen from  $[\mathbf{A}, \mathbf{b}]$ , and a corresponding set of m scalars  $\theta_{i(j)}$ , j = 1,...,m, such that

$$\mathbf{B}^{-1}\left[\mathbf{a}_{i} - \sum_{j=1}^{m} \theta_{i(j)} \mathbf{a}_{i(j)}\right] \geq \mathbf{0}$$

and

$$(z_i - c_i) - \sum_{j=1}^{m} \theta_{i(j)} [z_{i(j)} - z_{i(j)}^*] > 0.$$

Then show that  $x_i$  must be nonbasic at optimality. Is this generally implementable? Can you identify an implementable special case?

(*Hint*: Since  $\mathbf{c}_{B^*} \mathbf{B}^{*-1} \mathbf{B} \ge \mathbf{c}_B$  (why?), obtain an inequality by postmultiplying both sides of this by the expression in the first condition and then use the second condition.)

#### NOTES AND REFERENCES

- 1. This chapter describes the simplex algorithm of Dantzig (developed in 1947 and published at a later date in 1949). The material of this chapter is standard and can be found in most linear programming books. The historical information is from Dantzig [1982].
- 2. In Section 3.1 we proved optimality at an extreme point via the Representation Theorem. The reader may note that the simplex algorithm itself gives a constructive proof of this optimality result.

# The Simplex Method

- 3. The material on block pivoting is from Tucker [1960b]. For further reading on block pivoting, see Dantzig [1963a], Lasdon [1970], and Cooper and Kennington [1979]. For a discussion on some nonadjacent extreme point methods for linear programs, see Sherali, Soyster, and Baines [1983], Sherali and Baines [1984], Murty and Fathi [1984], Murty [1986], and Sethi and Thompson [1984]. A host of nonlinear programming approaches to linear programming problems have been inspired by Khachian's [1979] and Karmarkar's [1984a, b] polynomial-time algorithms for linear programs (see Chapter 8).
- 4. Exercise 3.54 relates to Cheng's [1980] theoretical work (see also Brosius [1981]) on *a priori* recognizing basic or nonbasic variables at optimality.

This page intentionally left blank

# FOUR: STARTING SOLUTION AND CONVERGENCE

In the previous chapter, we developed the simplex method with the assumption that an initial basic feasible solution is at hand. In many cases, such a solution is not readily available, and some work may be needed to get the simplex method started. In this chapter, we describe two procedures (the two-phase method and the big-*M* method), both involving *artificial variables*, to obtain an initial basic feasible solution to a slightly modified set of constraints. The simplex method is used to eliminate the artificial variables and to then solve the original problem. We also discuss in more detail the difficulties associated with degeneracy. In particular we show that the simplex method converges in a finite number of steps, even in the presence of degeneracy, provided that a special rule for entering and/or exiting from the basis is adopted.

# 4.1 THE INITIAL BASIC FEASIBLE SOLUTION

Recall that the simplex method starts with a basic feasible solution and moves to an improved basic feasible solution, until the optimal point is reached or unboundedness of the objective function is verified. However, in order to initialize the simplex method, a basis **B** with  $\overline{\mathbf{b}} = \mathbf{B}^{-1} \mathbf{b} \ge \mathbf{0}$  must be available. We shall show that the simplex method can always be initiated with a very simple basis, namely, the identity.

# **Easy Case**

Suppose that the constraints are of the form  $Ax \le b$ ,  $x \ge 0$  where A is an  $m \times n$  matrix and b is a nonnegative *m*-vector. By adding the slack vector  $\mathbf{x}_s$ , the constraints can be put in the following standard form:  $Ax + \mathbf{x}_s = \mathbf{b}, \mathbf{x} \ge 0$ ,  $\mathbf{x}_s \ge 0$ . Note that the new  $m \times (m + n)$  constraint matrix (A, I) has rank *m*, and a basic feasible solution of this system is at hand, by letting  $\mathbf{x}_s$  be the basic vector, and **x** be the nonbasic vector. Hence, at this starting basic feasible solution, we have  $\mathbf{x}_s = \mathbf{b}$  and  $\mathbf{x} = \mathbf{0}$ , and now the simplex method can be applied.

# Some Bad Cases

In many situations, finding a starting basic feasible solution is not as straightforward as the case just described. To illustrate, suppose that the constraints are of the form  $Ax \le b$ ,  $x \ge 0$ , but the vector **b** is not nonnegative. In this case, after introducing the slack vector  $x_s$ , we cannot let x = 0, because  $x_s = b$  violates the nonnegativity requirement.

Another situation occurs when the constraints are of the form  $Ax \ge b$ ,  $x \ge 0$ , where  $b \ne 0$ . After subtracting the slack vector  $x_s$ , we get  $Ax - x_s = b$ ,  $x \ge 0$ .

0, and  $\mathbf{x}_s \ge 0$ . Again, there is no obvious way of picking a basis **B** from the matrix  $(\mathbf{A}, -\mathbf{I})$  with  $\mathbf{\overline{b}} = \mathbf{B}^{-1} \mathbf{b} \ge 0$ .

In general any linear programming problem can be transformed into a problem of the following form:

$$\begin{array}{ll} \text{Minimize} & \mathbf{cx} \\ \text{subject to} & \mathbf{Ax} = \mathbf{b} \\ \mathbf{x} \ge \mathbf{0}, \end{array}$$

where  $\mathbf{b} \ge \mathbf{0}$  (if  $b_i < 0$ , the *i*th row can be multiplied by -1). This can be accomplished by introducing slack variables and by simple manipulations of the constraints and variables (see Chapter 1 for details). If **A** contains an identity matrix, then an immediate basic feasible solution is at hand, by simply letting **B** = **I**, and since  $\mathbf{b} \ge \mathbf{0}$ , then  $\mathbf{B}^{-1}\mathbf{b} = \mathbf{b} \ge \mathbf{0}$ . Otherwise, something else must be done. A trial-and-error approach may be futile, particularly if the problem is infeasible!

#### Example 4.1

a. Consider the following constraints:

After adding the slack variables  $x_3$  and  $x_4$ , we get

$x_1$	+	$2x_2$	+	$x_3$		=	4
		$x_2^-$		-	$x_4$	=	1
$x_1$ ,		$x_{2}^{-}$ ,		$x_3$ ,			

An obvious starting basic feasible solution is given by

$$\mathbf{x}_B = \begin{bmatrix} x_3 \\ x_4 \end{bmatrix} = \begin{bmatrix} 4 \\ 1 \end{bmatrix}$$
 and  $\mathbf{x}_N = \begin{bmatrix} x_1 \\ x_2 \end{bmatrix} = \begin{bmatrix} 0 \\ 0 \end{bmatrix}$ 

b. Consider the following constraints:

Note that  $x_1$  is unrestricted. So the change of variable  $x_1 = x_1^+ - x_1^-$  is made. Also, the slack variables  $x_4$  and  $x_5$  are introduced. This leads to the following constraints in standard form:

Note that the constraint matrix does not contain an identity and no obvious feasible basis  $\mathbf{B}$  can be extracted.

c. Consider the following constraints:

$x_1$	+	$x_2$	—	$2x_{3}$	$\leq$	-3
$-2x_{1}$	+	$x_2^-$	+	$3x_3$	$\leq$	7
				<i>x</i> ₃		

Since the right-hand-side of the first constraint is negative, the first inequality is multiplied by -1. Introducing the slack variables  $x_4$  and  $x_4$ 

 $x_5$  leads to the following system:

$-x_1$	_	$x_2$	+	$2x_3$	 $x_4$			=	3
$-2x_{1}$	+	$x_2^-$	+	$3x_3$	·	+	$x_5$	-	7
				<i>x</i> ₃ ,					

Note again that this constraint matrix contains no identity.

# Artificial Variables

After manipulating the constraints and introducing slack variables, suppose that the constraints are put in the format Ax = b,  $x \ge 0$  where A is an  $m \times n$  matrix and  $b \ge 0$  is an *m*-vector. Furthermore, suppose that A has no identity submatrix (if A has an identity submatrix then we have an obvious starting basic feasible solution). In this case, we shall resort to artificial variables to get a starting basic feasible solution, and then use the simplex method itself and get rid of these artificial variables.

To illustrate, suppose that we change the restrictions by adding an artificial vector  $\mathbf{x}_a$  leading to the system  $\mathbf{A}\mathbf{x} + \mathbf{x}_a = \mathbf{b}, \mathbf{x} \ge \mathbf{0}, \mathbf{x}_a \ge \mathbf{0}$ . Note that by construction, we created an identity matrix corresponding to the artificial vector. This gives an immediate basic feasible solution of the new system, namely,  $\mathbf{x}_a = \mathbf{b}$  and  $\mathbf{x} = \mathbf{0}$ . Even though we now have a starting basic feasible solution and the simplex method can be applied, we have in effect changed the problem. In order to get back to our original problem, we must force these artificial variables to zero, because  $\mathbf{A}\mathbf{x} = \mathbf{b}$  if and only if  $\mathbf{A}\mathbf{x} + \mathbf{x}_a = \mathbf{b}$  with  $\mathbf{x}_a = \mathbf{0}$ . In other words, *artificial variables* are only a tool to get the simplex method started; however, we must guarantee that these variables will eventually drop to zero, if at all possible.

At this stage, it is worthwhile to note the difference between slack and artificial variables. A slack variable is introduced to put the problem in equality form, and the slack variable can very well be positive, which means that the inequality holds as a strict inequality. Artificial variables, however, are not legitimate variables, and they are merely introduced to facilitate the initiation of the simplex method. These artificial variables, however, must eventually drop to zero in order to attain feasibility in the original problem.

#### Example 4.2

Consider the following constraints:

Introducing the slack variables  $x_3$ ,  $x_4$ , and  $x_5$ , we get

$x_1$	+	$2x_2$	—	$x_3$				=	4
$-3x_{1}$					$x_4$			=	5
		$\bar{x_2}$				+	$x_5$	=	6
•		$x_2$ ,		$x_{3},$	$x_4$ ,				

This constraint matrix has no identity submatrix. We can introduce three artificial variables to obtain a starting basic feasible solution. Note, however, that  $x_5$  appears in the last row only and it has a coefficient of 1. So we only need to introduce two artificial variables  $x_6$  and  $x_7$ , which leads to the following system:

	Legitimate variables								Artificial variables					
$x_1$	+	$2x_2$	-	$x_3$				~~~	+	$x_6$				4
$-3x_{1}$	+	$4x_{2}^{-}$			-	$x_4$				, e	+	$x_7$	=	5
$2x_1^{-1}$	+	$x_2^-$					+	$x_5$					=	6
$x_1$ ,		$x_{2}^{-}$ ,		<i>x</i> ₃ ,		$x_4$ ,		$x_5$ ,		$x_6$ ,		$x_7$	$\geq$	0.

Now, we have an immediate starting basic feasible solution for the new system, namely,  $x_5 = 6$ ,  $x_6 = 4$ , and  $x_7 = 5$ . The rest of the variables are nonbasic and have a value of zero. Needless to say, we eventually would like the artificial variables  $x_6$  and  $x_7$  to drop to zero.

#### 4.2 THE TWO–PHASE METHOD

There are various methods that can be used to eliminate the artificial variables. One of these methods is to minimize the sum of the artificial variables, subject to the constraints  $Ax + x_a = b$ ,  $x \ge 0$  and  $x_a \ge 0$ . If the original problem has a feasible solution, then the optimal value of this problem is zero, where all the artificial variables drop to zero. More importantly, as the artificial variables drop to zero, they leave the basis, and legitimate variables enter instead. Eventually, all artificial variables leave the basis (this is not always the case, because we may have an artificial variable in the basis at level zero; this will be discussed later in greater detail). The basis then consists of legitimate variables. In other words, we get a basic feasible solution for the original system Ax = b,  $x \ge 0$ , and the simplex method can be started with the original objective function  $\mathbf{cx}$ . If, on the other hand, after solving this problem we have a positive artificial variable, then the original problem has no feasible solution (why?). This procedure is called the two-phase method. In the first phase, we reduce artificial variables to value zero or conclude that the original problem has no feasible solutions. In the former case, the second phase minimizes the original objective function starting with the basic feasible solution obtained at the end of Phase I. The two-phase method is outlined below:

# Phase I

Solve the following linear program starting with the basic feasible solution  $\mathbf{x} = \mathbf{0}$ and  $\mathbf{x}_a = \mathbf{b}$ :

Minimize
$$x_0 \equiv \mathbf{l} \mathbf{x}_a$$
subject to $\mathbf{A}\mathbf{x} + \mathbf{x}_a = \mathbf{b}$  $\mathbf{x}, \quad \mathbf{x}_a \ge \mathbf{0}.$ 

If at optimality  $\mathbf{x}_a \neq \mathbf{0}$ , then stop; the original problem has no feasible solutions. Otherwise, let the basic and nonbasic legitimate variables be  $\mathbf{x}_B$  and  $\mathbf{x}_N$ . (We are assuming that all artificial variables left the basis. The case where some artificial variables remain in the basis at zero level will be discussed later.) Proceed to Phase II.

# Phase II

Solve the following linear program starting with the basic feasible solution  $\mathbf{x}_B$  =

 $\mathbf{B}^{-1}\mathbf{b}$  and  $\mathbf{x}_N = \mathbf{0}$ :

Minimize	$z = \mathbf{c}_B \mathbf{x}_B + \mathbf{c}_N \mathbf{x}_N$
subject to	$\mathbf{x}_B + \mathbf{B}^{-1} \mathbf{N} \mathbf{x}_N = \mathbf{B}^{-1} \mathbf{b}$
	$\mathbf{x}_{B}, \mathbf{x}_{N} \geq 0.$

The foregoing problem is of course equivalent to the original problem.

#### Example 4.3

The feasible region and the path taken by Phase I and Phase II to reach the optimal point are shown in Figure 4.1. After introducing the slack variables  $x_3$ ,  $x_4$ , and  $x_5$ , the following problem is obtained:

An initial identity is not available. Hence, we introduce the artificial variables  $x_6$  and  $x_7$  (note that the last constraint does not need an artificial variable). Phase I starts by minimizing  $x_0 = x_6 + x_7$ .

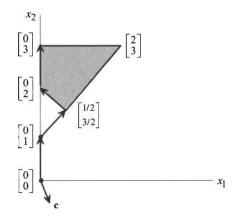


Figure 4.1. Example of the two-phase method.

# Phase I

ARTIFICIALS

						$\sim$		
<i>x</i> ₀	$x_1$	<i>x</i> ₂	<i>x</i> ₃	<i>x</i> ₄	<i>x</i> ₅	<i>x</i> ₆	x ₇	RHS
1	0	0	0	0	0	-1	-1	0
0	1	1	-1	0	0	1	0	2
0	-1	1	0	-1	0	0	1	1
0	0	1	0	0	1	0	0	3
								I

Add rows	and 2 to row	) so that we wil	l obtain $z_6$	$-c_{6} =$	$z_7 - c_7$	=0.
----------	--------------	------------------	----------------	------------	-------------	-----

	$x_0$		x _l	<i>x</i> ₂	<i>x</i> ₃	<i>x</i> ₄	$x_5$	<i>x</i> ₆	<i>x</i> ₇	RHS
$x_0$	1		0	2	-1	-1	0	0	0	3
<i>x</i> ₆	0		1	1	-1	0	0	1	0	2
x ₇	0		-1	(1)	0	-1	0	0	1	1
<i>x</i> ₅	0		0	$\underbrace{}_{1}$	0	0	1	0	0	3
										DUG
	x ₀	)	x ₁	x ₂	<i>x</i> ₃	x ₄	<i>x</i> ₅	<i>x</i> ₆	<i>x</i> ₇	RHS
$x_0$		I	2	0	-I	I	0	0	-2	<u> </u>
$x_6$	;   (	)	(2)	0	-1	1	0	1	-1	1
<i>x</i> ₂		)	-1	1	0	-1	0	0	1	1
<i>x</i> 5		)	1	0	0	1	1	0	-1	2
	$x_0$	x _l	x	2	<i>x</i> ₃	<i>x</i> ₄	<i>x</i> 5	<i>x</i> ₆	x ₇	RHS
<i>x</i> ₀	1	C	) (		0	0	0	-1	-1	0
x _l	0	1	t (	) –	1/2	1/2	0	1/2	-1/2	1/2
<i>x</i> ₂	0	0	)	1 –	1/2	-1/2	0	1/2	1/2	3/2
<i>x</i> ₅	0	00	) (	)	1/2	1/2	1	-1/2	-1/2	3/2

This is the end of Phase I. We have a starting basic feasible solution,  $(x_1, x_2) = (1/2, 3/2)$ . Now we are ready to start Phase II, where the original objective is minimized starting from the extreme point (1/2, 3/2) (see Figure 4.1). The artificial variables are disregarded from any further consideration.

# Phase II

Z	$x_1$	<i>x</i> ₂	<i>x</i> ₃	<i>x</i> ₄	<i>x</i> ₅	RHS
1	-1	2	0	0	0	0
0	1	0	-1/2	1/2	0	1/2
0	0	1	-1/2	-1/2	0	3/2
0	0	0	1/2	1/2	1	3/2

Multiply rows 1 and 2 by 1 and -2, respectively, and add to row 0, producing  $z_1 - c_1 = z_2 - c_2 = 0$ .

	Ζ	x _i	<i>x</i> ₂	<i>x</i> ₃	<i>x</i> ₄	$x_5$	RHS
z	1	0	0	1/2	3/2	0	-5/2
$x_1$	0	1	0	-1/2	(1/2)	) 0	1/2
<i>x</i> ₂	0	0	1	-1/2	-1/2	0	3/2
$x_5$	0	0	0	1/2	1/2	1	3/2
							·
_	Z	$x_1$	<i>x</i> ₂	<i>x</i> ₃	<i>x</i> ₄	<i>x</i> 5	RHS
z	1	-3	0	2	0	0	-4
<i>x</i> ₄	0	2	0	-1	1	0	1
$x_2$	0	1	1	-1	0	0	2
<i>x</i> ₅	0	-1	0	(1)	0	1	1
-						•	
	Z	$x_1$	<i>x</i> ₂	<i>x</i> ₃	<i>x</i> ₄	<i>x</i> ₅	RHS
z	1	-1	0	0	0	-2	6
<i>x</i> ₄	0	1	0	0	1	1	2
<i>x</i> ₂	0	0	1	0	0	1	3
$x_3$	0	-1	0	1	0	1	1

Since  $z_j - c_j \le 0$  for all nonbasic variables, the optimal point (0, 3) with objective value -6 is reached. Note that Phase I moved from the infeasible point (0, 0), to the infeasible point (0, 1), and finally to the feasible point (1/2,3/2). From this extreme point, Phase II moved to the feasible point (0, 2) and finally to the optimal point (0, 3). This is illustrated in Figure 4.1. The purpose of Phase I is to get us to an extreme point of the feasible region, while Phase II takes us from this feasible point to an optimal point, assuming that an optimum exists.

## Analysis of the Two-Phase Method

At the end of Phase I, either  $\mathbf{x}_a \neq \mathbf{0}$  or else  $\mathbf{x}_a = \mathbf{0}$ . These two cases are discussed in detail below:

# Case A: $\mathbf{x}_a \neq \mathbf{0}$

If  $\mathbf{x}_a \neq \mathbf{0}$ , then the original problem has no feasible solution, because if there is an  $\mathbf{x} \ge \mathbf{0}$  with  $\mathbf{A}\mathbf{x} = \mathbf{b}$ , then  $\begin{pmatrix} \mathbf{x} \\ \mathbf{0} \end{pmatrix}$  is a feasible solution of the Phase I problem and  $\mathbf{0}(\mathbf{x}) + \mathbf{1}(\mathbf{0}) = 0 < \mathbf{1}\mathbf{x}_a$ , violating optimality of  $\mathbf{x}_a$ .

#### Example 4.4

(Empty Feasible Region)

Minimize	$-3x_{1}$	+	$4x_2$		
subject to	$x_1$	+	$\bar{x_2}$	$\leq$	4
	$2x_1$		$3x_{2}^{-}$	$\geq$	18
	$x_1$ ,		$\bar{x_2}$	$\geq$	0.

The constraints admit no feasible solution, as shown in Figure 4.2. This will be detected by Phase I. Introducing the slack variables  $x_3$  and  $x_4$ , we get the following constraints in standard form:

$x_1$	+	$x_2$	+	$x_3$			=	4
$2x_1$	+	$x_2 \\ 3x_2$		2	_	$x_4$	Ξ	18
		$x_2^{-}$ ,						

Since no convenient basis exists, we introduce the artificial variable  $x_5$  into the second constraint. Phase I is now used to try to get rid of the artificial variable.

## Phase I

$x_0$	$x_{l}$	<i>x</i> ₂	<i>x</i> ₃	$x_4$	<i>x</i> 5	RHS
1	0	0	0	0	-1	0
0	1	1	1	0	0	4
0	2	3	0	-1	1	18

Add row 2 to row 0 so that we obtain  $z_5 - c_5 = 0$ .

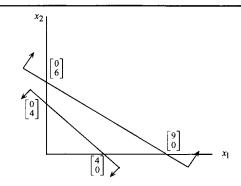


Figure 4.2. Empty feasible region.

	$x_0$	$x_1$	<i>x</i> ₂	<i>x</i> ₃	<i>x</i> ₄	<i>x</i> ₅	RHS
$x_0$	1	2	3	0	-1	0	18
<i>x</i> ₃	0	1		1	0	0	4
$x_5$	0	2	$\overline{3}$	0	-1	1	18
	L						
	$x_0$	$x_1$	<i>x</i> ₂	$x_3$	<i>x</i> ₄	$x_5$	RHS
<i>x</i> ₀	1	-1	0	-3	-1	0	6
<i>x</i> ₂	0	1	1	1	0	0	4
<i>x</i> ₅	0	-1	0	-3	-1	1	6

The optimality criterion of the simplex method, namely  $z_j - c_j \le 0$ , holds for all variables; but the artificial variable  $x_5 > 0$ . We conclude that the original problem has no feasible solutions.

# Case B: $\mathbf{x}_a = \mathbf{0}$

This case is further divided into two subcases. In subcase Bl, all the artificial variables are out of the basis at the end of Phase I. The subcase B2 corresponds to the presence of at least one artificial variable in the basis at zero level. These cases are discussed in turn below:

# Subcase B1 (All Artificials Are Out of the Basis)

Since at the end of Phase I we have a basic feasible solution, and since  $\mathbf{x}_a$  is out of the basis, then the basis consists entirely of legitimate variables. If the legitimate vector  $\mathbf{x}$  is decomposed accordingly into  $\mathbf{x}_B$  and  $\mathbf{x}_N$ , then at the end of Phase I, we have the following tableau:

	<i>x</i> ₀	$\mathbf{x}_B$	$\mathbf{x}_N$	<b>x</b> _a	RHS
<i>x</i> ₀	1	0	0	-1	0
x _B	0	Ι	$B^{-1}N$	$\mathbf{B}^{-1}$	B ⁻¹ b

Now, Phase II can be started with the original objective function, after discarding the columns corresponding to  $\mathbf{x}_a$ . (For academic purposes, these columns may be kept since they would present  $\mathbf{B}^{-1}$  at each iteration. Note, however, that an artificial variable should never be permitted to enter the basis again.) The  $(z_j - c_j)$ -values for the nonbasic variables are given by the vector  $\mathbf{c}_B \mathbf{B}^{-1} \mathbf{N} - \mathbf{c}_N$ , which can be easily calculated from the matrix  $\mathbf{B}^{-1} \mathbf{N}$  stored in the final tableau of Phase I. The following initial tableau of Phase II is constructed. Starting with this tableau, the simplex method is used to find an optimal solution or to detect unboundedness.

	z	x _B	<b>x</b> _N	RHS
z	1	0	$\mathbf{c}_B \mathbf{B}^{-1} \mathbf{N} - \mathbf{c}_N$	c _B B ⁻¹ b
x _B	0	I	$\mathbf{B}^{-1}\mathbf{N}$	B ⁻¹ b

Subcase B2 (Some Artificials Are in the Basis at Zero Values)

In this case we may proceed directly to Phase II, or else eliminate the artificial basic variables and then proceed to Phase II. These two actions are discussed in further detail next.

#### PROCEED DIRECTLY TO PHASE II

First, we eliminate the columns corresponding to the nonbasic artificial variables of Phase I. The starting tableau of Phase II consists of some legitimate variables and some artificial variables at zero values. The cost row, consisting of the  $(z_j - c_j)$ -coefficients, is constructed for the original objective function so that all legitimate variables that are basic have  $z_j - c_j = 0$ . The cost coefficients of the artificial variables are given value zero (justify!). While solving the Phase II problem by the simplex method, we must be careful that artificial variables never reach a positive level (since this would destroy feasibility). To illustrate, consider the following tableau, where for simplicity we assume that the basis consists of the legitimate variables  $x_1, x_2, ..., x_k$  and the artificial variables  $x_{n+k+1}, ..., x_{n+m}$  (the artificial variables  $x_{n+1}, ..., x_{n+k}$  left the basis during Phase I):

	Ζ	$x_1$	•••	$x_k$	$x_{k+1}\cdots x_j\cdots x_n$	$x_{n+k+1}$	•••	$x_{n+m}$	RHS
z	1	0	•••	0	$z_j - c_j$	0	•••	0	c _B b
x _l	0	1			<i>y</i> 1 <i>j</i>	0	•••	0	$\overline{b_{l}}$
<i>x</i> ₂	0		1		<i>y</i> 2 <i>j</i>	0	•••	0	$\overline{b}_2$
÷	:			·•.	÷	:		÷	÷
$x_k$	0			1	y _{kj}	0	•••	0	$\overline{b}_k$
$x_{n+k+1}$	0	0	•••	0	$y_{k+1,j}$	1			0
÷	:	÷		:	:		·		:
$x_{n+r}$	0	0	•••	0	У _{rj}		1		0
:	÷	÷		:	:		·	-	:
$x_{n+m}$	0	0	•••	0	У _{тј}			1	0

Suppose that  $z_j - c_j > 0$ , and so  $x_j$  is eligible to enter the basis, where  $x_j$  is a legitimate nonbasic variable. If  $y_{ij} \ge 0$  for i = k + 1, ..., m, then the artificial variable  $x_{n+i}$  will remain zero as  $x_j$  enters the basis if  $y_{ij} = 0$ , and otherwise, if  $y_{ij} > 0$ , then  $x_j$  will enter the basis at the zero level. In either case, the usual minimum ratio test can be performed, preferring to exit an artificial variable from the basis in the case of ties. If, on the other hand, at least one

component  $y_{rj} < 0, r \in \{k + 1, ..., m\}$ , then the artificial variable  $x_{n+r}$  will become positive as  $x_j$  is increased. This action must be prohibited since it would destroy feasibility. This can be done by pivoting at  $y_{rj}$  rather than using the usual minimum ratio test. Even though  $y_{rj} < 0$ , pivoting at  $y_{rj}$  would maintain feasibility since the right-hand-side at the corresponding row is zero. In this case,  $x_j$  enters the basis and the artificial variable  $x_{n+r}$  leaves the basis, and the objective value remains constant. In all cases, nonbasic artificial variable columns are deleted from the tableau. With this slight modification the simplex method can be used to solve Phase II.

# FIRST ELIMINATE THE BASIC ARTIFICIAL VARIABLES AT THE END OF PHASE I

Rather than adopting the preceding rule, which nonetheless guarantees that artificial variables will always be zero during Phase II, we can eliminate the artificial variables altogether before proceeding to Phase II. The following is a typical tableau (possibly after rearranging) at the end of Phase I. The objective row and column do not play any role in the subsequent analysis and are hence omitted.

			SIC MAT ABLE		NONBASIC LEGITIMATE VARIABLES	NONBASIC ARTIFICIAL VARIABLES	BA ARTI VARI		AL	
	$x_1$	<i>x</i> ₂	•••	$x_k$	$x_{k+1}\cdots x_n$	$x_{n+1} \cdots x_{n+k}$	$x_{n+k+1}$	•••	$x_{n+m}$	RHS
$x_1$	1						0		0	$\overline{b_{l}}$
$x_2$ :		1			R;	$\mathbf{R}_3$	0		0	$\overline{b}_2$
Ē			·•.			-	÷		÷	Ē
$x_k$				1			0		0	$\overline{b}_k$
$x_{n+k+1}$	0	0	•••	0			1			0
					<b>R</b> ₂	$\mathbf{R}_4$				0
:	÷	÷		÷				٠.		:
$x_{n+m}$	0	0		0					1	0

We now attempt to drive the artificial variables  $x_{n+k+1}, ..., x_{n+m}$  out of the basis by placing m - k of the nonbasic legitimate variables  $x_{k+1}, ..., x_n$  into the basis, if possible. For instance,  $x_{n+k+1}$  can be driven out of the basis by pivoting at any nonzero element of the first row of  $\mathbf{R}_2$ . The corresponding nonbasic legitimate variable enters,  $x_{n+k+1}$  leaves the basis, and the tableau is updated. This process is continued. If all artificial variables drop from the basis, then the basis would consist entirely of legitimate columns, and we proceed to Phase II as described in subcase Bl. If, on the other hand, we reach a tableau where the matrix  $\mathbf{R}_2 = \mathbf{0}$ , none of the artificial variables can leave the basis by introducing  $x_{k+1}$ , or  $x_{k+2}$ ,..., or  $x_n$ . Denoting  $(x_1, x_2, ..., x_k)^t$  and  $(x_{k+1}, ..., x_n)^t$  by  $\mathbf{x}_1$  and  $\mathbf{x}_2$ , respectively, and decomposing A and b accordingly into  $\begin{bmatrix} \mathbf{A}_{11} & \mathbf{A}_{12} \\ \mathbf{A}_{21} & \mathbf{A}_{22} \end{bmatrix}$ 

and  $\begin{bmatrix} \mathbf{b}_1 \\ \mathbf{b}_2 \end{bmatrix}$ , it is clear that the system

$$\begin{array}{c} k & n-k \\ k & \begin{bmatrix} \mathbf{A}_{11} & \mathbf{A}_{12} \\ \mathbf{A}_{21} & \mathbf{A}_{22} \end{bmatrix} \begin{bmatrix} \mathbf{x}_1 \\ \mathbf{x}_2 \end{bmatrix} = \begin{bmatrix} \mathbf{b}_1 \\ \mathbf{b}_2 \end{bmatrix}$$

is transformed into

$$k \begin{bmatrix} k & n-k \\ \mathbf{I} & \mathbf{R}_1 \\ m-k \begin{bmatrix} \mathbf{I} & \mathbf{R}_1 \\ \mathbf{0} & \mathbf{0} \end{bmatrix} \begin{bmatrix} \mathbf{x}_1 \\ \mathbf{x}_2 \end{bmatrix} = \begin{bmatrix} \mathbf{\overline{b}}_1 \\ \mathbf{0} \end{bmatrix}$$

through a sequence of elementary matrix operations. This shows that rank (**A**, **b**) = k < m; that is, the last m - k equations are *algebraically redundant* and **R**₁ = **A**₁₁⁻¹**A**₁₂ and  $\overline{\mathbf{b}}_1 = \mathbf{A}_{11}^{-1}\mathbf{b}_1$ . The last m - k rows of the last tableau can be thrown away, and we can proceed to Phase II without the artificial variables. The basic variables are  $x_1, x_2, ..., x_k$  and the nonbasic variables are  $x_{k+1}, ..., x_n$ . The starting tableau of Phase II is depicted below, where  $\mathbf{c}_B = (c_1, c_2, ..., c_k)$ :

Ζ	$x_1 \cdots x_k$	$x_{k+1}\cdots x_n$	RHS
1	0	$\mathbf{c}_B \mathbf{A}_{11}^{-1} \mathbf{A}_{12} - \mathbf{c}_N$	$\mathbf{c}_B \overline{\mathbf{b}}_1$
0	Ι	$A_{11}^{-1}A_{12} = R_1$	<b>b</b> ₁

#### Example 4.5

(Redundancy)

Minimize 
$$-x_1 + 2x_2 - 3x_3$$
  
subject to  $x_1 + x_2 + x_3 = 6$   
 $-x_1 + x_2 + 2x_3 = 4$   
 $2x_2 + 3x_3 = 10$   
 $x_3 \le 2$   
 $x_1, x_2, x_3 \ge 0$ .

After introducing a slack variable,  $x_4$ , in the fourth constraint, the constraint matrix A is given by:

$$\mathbf{A} = \begin{bmatrix} 1 & 1 & 1 & 0 \\ -1 & 1 & 2 & 0 \\ 0 & 2 & 3 & 0 \\ 0 & 0 & 1 & 1 \end{bmatrix}.$$

Note that the matrix is not of full rank, since if we add the first two rows of A, we get the third row; that is, any one of the first three constraints is redundant and can be thrown away. We shall proceed as if this fact were not known,

## Phase I

$x_0$	$x_{\mathbf{i}}$	<i>x</i> ₂	$x_3$	$x_4$	$x_5$	<i>x</i> ₆	x7	RHS
1	0	0	0	0	1	-1	-1	0
0	1	1	1	0	1	0	0	6
0	-1	1	2	0	0	1	0	4
0	0	2	3	0	0	0	1	10
0	0	0	1	1	0	0	0	2

Add rows 1, 2, and 3 to row 0 to obtain  $z_5 - c_5 = z_6 - c_6 = z_7 - c_7 = 0$ .

	$x_0$	$x_1$	<i>x</i> ₂	<i>x</i> 3	<i>x</i> ₄	<i>x</i> ₅	<i>x</i> ₆	<i>x</i> ₇	RHS
$x_0$	1	0	4	6	0	0	0	0	20
$x_5$	0	1	1	1	0	1	0	0	6
$x_6$	0	-1	1	2	0	0	1	0	4
$x_7$	0	0	2	3	0	0	0	1	10
<i>x</i> ₄	0	0	0		1	0	0	0	2
									DUC

$x_0$	$x_{l}$	<i>x</i> ₂	<i>x</i> 3	x ₄	$x_5$	<i>x</i> ₆	<i>x</i> ₇	RHS
1	0	4	0	-6	0	0	0	8
0	1	1	0	-1	1	0	0	4
0	-1	(1)	0	-2	0	1	0	0
0	0	$\underbrace{)}_{2}$	0	-3	0	0	1	4
0	0	0	1	1	0	0	0	2
			$\begin{array}{c ccccccccccccccccccccccccccccccccccc$					

	$x_0$	$x_{l}$	<i>x</i> ₂	<i>x</i> 3	<i>x</i> ₄	<i>x</i> 5	<i>x</i> ₆	<i>x</i> ₇	RHS
$x_0$	1	4	0	0	2	0	-4	0	8
<i>x</i> ₅	0	(2)	0	0	1	1	-1	0	4
<i>x</i> ₂	0	-1	1	0	-2	0	1	0	0
<i>x</i> ₇	0	2	0	0	1	0	-2	1	4
<i>x</i> ₃	0	0	0	1	1	0	0	0	2

	$x_0$	$x_1$	<i>x</i> ₂	<i>x</i> ₃	$x_4$	$x_5$	<i>x</i> ₆	<i>x</i> ₇	RHS
$x_0$	1	0	0	0			-2	0	0
$x_1$	0	1	0	0	$\frac{1/2}{-3/2}$ 0	1/2	-1/2	0	2
$x_2$	0	0	1	0	-3/2	1/2	1/2	0	2
$x_7$	0	. 0	0	0	0	-1	-1	1	0
<i>x</i> ₃	0	0	0	1	1	0	0	0	2

Since all the artificial variables are at a level zero, we may proceed to Phase II with a basic feasible solution to the original problem at hand. We can either proceed directly with the artificial  $x_7$  in the basis at the zero level or attempt to eliminate  $x_7$  from the basis. The only legitimate nonbasic variable is  $x_4$ , and it has zero coefficient in row 3 corresponding to  $x_7$ . This shows that the third row (constraint of the original problem) is redundant and can be thrown away. This will be done as we move to Phase II. (Indeed, observe that by setting the artificial variables  $x_5$ ,  $x_6$ , and  $x_7$  to zero, this third equation row reads simply as 0 = 0.)

# PHASE II

Obviously,  $z_1 - c_1 = z_2 - c_2 = z_3 - c_3 = 0$ . Also,  $x_5$  and  $x_6$  are nonbasic artificial variables and will be eliminated from the Phase II problem. In order to complete row 0 we need to calculate  $z_4 - c_4$ :

$$z_{4} - c_{4} = \mathbf{c}_{B}\mathbf{B}^{-1}\mathbf{a}_{4} - c_{4}$$
$$= (-1, 2, -3) \begin{pmatrix} 1/2 \\ -3/2 \\ 1 \end{pmatrix} -0$$
$$= -13/2.$$

Since we are minimizing and  $z_4 - c_4 \le 0$  for the only nonbasic variable, then we stop; the solution obtained from Phase I is optimal. The following tableau displays the optimal solution:

	Z	$x_1$	<i>x</i> ₂	$x_3$	$x_4$	RHS
z	1	0	0	0	-13/2	-4
x _l	0	1	0	0	1/2	2
<i>x</i> ₂	0	0	1	0	-3/2	2
<i>x</i> ₃	0	0	0	1	1	2

# Organization of the Tableau in the Two-Phase Method

To eliminate the need for recomputing the  $(z_j - c_j)$ -values when the Phase I objective function is replaced by the Phase II (original) objective function, an extra row could be added to the tableau representing the original cost coefficients. The following represents the setup of the initial tableau (not yet in canonical form):

#### ARTIFICIALS

	Z	$x_0$	$x_{l}$	•••	$x_n$	$x_{n+1}$	•••	$x_{n+m}$	RHS	
Z	1	0	$-c_1$	•••	$-c_n$	0	•••	0	0	$\leftarrow$ Phase II Objective
$x_0$	0	1	0	•••	0	-1	•••	1	0	← Phase I Objective
$x_{n+1}$	0	0	a ₁₁	•••	a _{ln}	1	•••	0	$b_1$	_
:	÷	1 :	:		:	:		:		
$x_{n+m}$	0	0	$a_{m1}$	•••	a _{mn}	0		1	b _m	

To convert this tableau to canonical form for Phase I (that is, unit vectors for all basic variables), we must perform preliminary pivoting to obtain zeros for  $x_{n+1}$ 

through  $x_{n+m}$  in the  $x_0$  (Phase I objective) row. This is done by successively adding every row (except the z row) to the  $x_0$  row.

Once the initial tableau has been converted to canonical form, the simplex method is applied to the resulting tableau using the  $x_0$  row as the (Phase I) objective function row until optimality is achieved. During Phase I the z row is transformed, just as any other row of the tableau would be, to maintain unit vectors for the basic variables. Note, however, that during Phase I, although the basis entry is solely determined by the entries in row  $x_0$ , ties could be broken using the z row.

At the end of Phase I, if  $x_0$  is positive, then the problem is infeasible and the optimization process can be terminated. Otherwise, the  $x_0$  row and  $x_0$ column are deleted and Phase II is initiated (after possibly eliminating artificial variables), with the values in the z row being the correct values of  $z_j - c_j$ (why?) for the Phase II objective.

# 4.3 THE BIG-M METHOD

Recall that artificial variables constitute a tool that can be used to initiate the simplex method. However, the presence of artificial variables at a positive level, by construction, means that the current point is an infeasible solution of the original system. The two-phase method is one way to dispense with the artificial variables. However, during Phase I of the two-phase method the original cost coefficients are essentially ignored. Phase I of the two-phase method seeks any basic feasible solution, not necessarily a good one. Another possibility for eliminating the artificial variables is to assign coefficients for these variables in the original objective function in such away as to make their presence in the basis at a positive level very unattractive from the objective function point of view. To illustrate, suppose that we want to solve the following linear programming problem, where  $\mathbf{b} \ge \mathbf{0}$ :

$$\begin{array}{rcl} \text{Minimize} & \mathbf{cx} \\ \text{subject to} & \mathbf{Ax} &= \mathbf{b} \\ & \mathbf{x} &\geq \mathbf{0}. \end{array}$$

If no convenient basis is known, we can introduce the artificial vector  $\mathbf{x}_a$ , which leads to the following system:

$$\begin{aligned} \mathbf{A}\mathbf{x} + \mathbf{x}_a &= \mathbf{b} \\ \mathbf{x}, \mathbf{x}_a &\geq \mathbf{0}. \end{aligned}$$

The starting basic feasible solution is given by  $\mathbf{x}_a = \mathbf{b}$  and  $\mathbf{x} = \mathbf{0}$ . In order to reflect the undesirability of a nonzero artificial vector, the objective function is modified such that a large penalty is paid for any such solution. More specifically consider the following problem:

$$\begin{array}{rcl} \text{Minimize} & z_{\text{big-}M} = \mathbf{cx} &+ & M\mathbf{1x}_a \\ \text{subject to} & & \mathbf{Ax} &+ & \mathbf{x}_a &= \mathbf{b} \\ & & \mathbf{x}, & & \mathbf{x}_a &\geq \mathbf{0}, \end{array}$$

where *M* is a very large positive number (see Section 4.4). The term  $M1x_a$  can be interpreted as a penalty to be paid by any solution with  $x_a \neq 0$ . Alternatively, the foregoing strategy can be interpreted as one that minimizes  $1x_a$  with priority one, and among all alternative optimal solutions for this objective, minimizes the secondary objective **cx**. Hence, even though the starting solution  $\mathbf{x} = \mathbf{0}$ ,  $\mathbf{x}_a =$ **b** is feasible to the new constraints, it has a very unattractive objective value, namely *M***b**. Therefore, the simplex method itself will try to get the artificial variables out of the basis, and then continue to find an optimal solution to the original problem, if one exists. We call this technique the *big-M method*.

The big-M method is illustrated by the following numerical example. Validation of the method and possible cases that might arise are discussed subsequently.

## Example 4.6

Minimize 
$$z = x_1 - 2x_2$$
  
subject to  $x_1 + x_2 \ge 2$   
 $-x_1 + x_2 \ge 1$   
 $x_2 \le 3$   
 $x_1, x_2 \ge 0.$ 

This example was solved earlier by the two-phase method (Example 4.3). The slack variables  $x_3$ ,  $x_4$ , and  $x_5$  are introduced and the artificial variables  $x_6$  and  $x_7$  are incorporated in the first two constraints. The modified objective function is  $z_{\text{big-}M} = x_1 - 2x_2 + Mx_6 + Mx_7$ , where *M* is a large positive number. This leads to the following sequence of tableaux:

^z big-M	x _l	<i>x</i> ₂	<i>x</i> ₃	<i>x</i> ₄	<i>x</i> ₅	<i>x</i> ₆	<i>x</i> ₇	RHS
1	-1	2	0	0	0	-M	-M	0
0	1	1	-1	0	0	1	0	2
0	-1	1	0	-1	0	0	1	1
0	0	1	0	0	1	0	0	3

Multiply rows 1 and 2 by M and add to row 0.

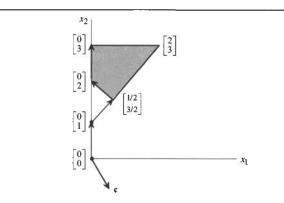
	^Z big-M	xl	<i>x</i> ₂	<i>x</i> ₃	<i>x</i> ₄	$x_5$	<i>x</i> 6	<i>x</i> ₇	RHS
z _{big-M}	1	-1	2 + 2M	-M	-M	0	0	0	3 <i>M</i>
$x_6$	0	1	1	-1	0	0	1	0	2
x ₇	0	-1	(1)	0	-1	0	0	1	1
<i>x</i> ₅	0	0	Ĩ	0	0	1	0	0	3

	^Z big-M		x _l		<i>x</i> ₂	,	r3	<i>x</i> 4		<i>x</i> 5	<i>x</i> 6		<i>x</i> ₇		RHS
^z big-M	1		1 + 2/	М	0	-	М	2 +	М	0	0	-	-2 - 2	M	-2 + M
<i>x</i> ₆	0		2		0		-1	1		0	1		-1		1
<i>x</i> ₂	0		-1		1		0	-1		0	0		1		1
<i>x</i> 5	0		1		0		0	1		1	0		-1		2
			v	*		<b>v</b>	r								RHS
	Zbig-		$\frac{x_1}{x_1}$	<i>x</i> ₂		$\frac{x_3}{1/2}$	x4		⁴ 5		⁶	<u> </u>	x-		
z _{big} -M		1	0	0		1/2	3/2	<u> </u>		-1/2 -		-	3/2 -		-5/2
$x_{l}$		0	1	0		1/2	٩ <u>/</u>		0		/2		-1/2		1/2
<i>x</i> ₂		0	0	1		1/2	-1/2		0		/2		1/2		3/2
$x_5$	[	0	0	0		1/2		1	1	-1,	/2		3/2	2	3/2
		z _{bi}	g- <i>M</i>	$x_1$	x	2	<i>x</i> ₃	<i>x</i> ₄	<i>x</i> 5		x ₆		<i>x</i> ₇	RHS	5
z _t	oig-M		1	-3		0	2	0	0	-2	- M	· -	-М	-4	
	$x_4$		0	2		0	-1	1	0		1		-1	1	
	<i>x</i> ₂		0	1		1	-1	0	0		1		0	2	
	$x_5$		0	-1		0	(1)	0	1		-1		0	1	
			I				$\sim$								
			z _{big-}	М	$x_1$	<i>x</i> ₂	<i>x</i> 3	$x_4$	<i>x</i> 5	x _e	5	<i>x</i> ₇	RHS	5	
	z _{big-}	М	1		1	0	0	0	-2	-M	1 -	-М	-6	5	
		x ₄	0		1	0	0	1	1	(	)	-1	2	2	
		x ₂	0		0	1	0	0	1	(	)	0	3	3	
		x3	0		-1	0	1	0	1	-	1	0		l	

Since  $z_j - c_j \le 0$  for each nonbasic variable, the last tableau gives an optimal solution. The sequence of points generated in the  $(x_1, x_2)$  space is illustrated in Figure 4.3.

# Analysis of the Big-M Method

We now discuss in more detail the possible cases that may arise while solving the big-M problem. The original problem P and the big-M problem P(M) are stated below, where the vector **b** is nonnegative:



#### Figure 4.3. Example of the big-*M* method.

Problem P: Minimize z = cxsubject to Ax = b  $x \ge 0$ . Problem P(M): Minimize  $z_{big-M} = cx + M1x_a$ subject to  $Ax + x_a = b$  $x, x_a \ge 0$ .

Since Problem P(M) has a feasible solution (e.g.,  $\mathbf{x} = \mathbf{0}$  and  $\mathbf{x}_a = \mathbf{b}$ ), then while solving it by the simplex method one of the following two cases may arise:

- 1. We arrive at an optimal solution of P(M).
- 2. We conclude that P(M) has an unbounded optimal objective value, that is,  $z \rightarrow -\infty$ .

Of course, we are interested in conclusions about Problem P and not P(M). The following analysis will help us to draw such conclusions.

The key observation that makes this analysis simple and transparent is that the objective function of the big-M method is simply the sum of the Phase II objective and M times the Phase I objective of the two-phase method. In other words, noting the objective function of Problem P(M) and that of the Phase I problem in Section 4.2, we have that

$$z_{\text{big-}M} = z + M x_0.$$

In fact, for any basic feasible solution to the artificial problem, the canonical form of the objective row in the big-M method is precisely the sum of the canonical form of the Phase II objective and M times the canonical form of the Phase I objective in the two-phase method. Indeed, each of these objective functions has simply been rewritten in terms of the nonbasic variables. For example, examine the sequence of tableaux produced for Example 4.3 using the two-phase method with those produced for this same problem in Example 4.6 using the big-M method. Notice that the coefficients of M in the objective row  $z_{\text{big-}M}$  for the tableaux in Example 4.6 are precisely the objective coefficients in the Phase I objective row  $x_0$  for the tableaux in Example 4.3, up to the point when the artificial variables are all driven out of the basis. At this point, when the two-phase method switches to Phase II, the objective coefficients in the  $z_{\text{big-}M}$  representation

(where the nonbasic artificial variables have been eliminated). Consequently, the two-phase method avoids possible round-off computational error problems associated with a large value of M by carrying the coefficients of M in the big-M method separately as Phase I objective coefficients, and by carrying the other coefficients as Phase II objective coefficients.

Hence, for example, the  $z_{big-M}$  objective row for the tableau at the second iteration of Example 4.6 can be decomposed into its components z and  $x_0$  using the preceding relationship,  $z_{big-M} = z + Mx_0$ , as follows:

	Ζ	$x_0$	x _l	<i>x</i> ₂	<i>x</i> ₃	$x_4$	$x_5$	$x_6$	<i>x</i> ₇	RHS
Ζ	1	0	1	0	0	2	0	0	-2	-2
$x_0$	0	1	2	0	-1	1	0	0	-2	1
$x_6$	0	0	2	0	-1	1	0	1	-1	1
$x_2$	0	0	-1	1	0	-1	0	0	1	1
$x_5$	0	0	1	0	0	1	1	0	-1	2

Notice that our first priority is to minimize  $x_0$ . Viewing the objective row for  $x_0$  (equivalently, viewing the coefficients of M in  $z_{big-M}$ ), we notice that Phase I is not complete. Hence, we enter  $x_1$  and continue as in Example 4.6.

The rules for operating the big-M method are now directly evident by thinking of this process as applying the two-phase method, while carrying the canonical representation of both the original objective function z and the artificial objective function  $x_0$ . While the coefficients of M in the  $z_{big-M}$  row are not all nonpositive ( $\leq 0$ ), i.e., so long as some  $z_j - c_j$  in the  $z_{big-M}$  row has a positive coefficient for M, we are not done with Phase I, and we select such a nonbasic variable to enter the basis. Notice that this will automatically occur if we select the nonbasic variable having the largest  $(z_j - c_j)$ -value to enter the basis. Once all the coefficients of M in the  $(z_j - c_j)$ -values in the  $z_{big-M}$  row are nonpositive, we know that Phase I is done. At this point, we pause and view the values of the artificial variables. The following two cases can arise:

# Case A: The artificial variables are all equal to zero

In this case, the original problem is feasible, and in fact, we have a basic feasible solution to this problem. (The artificial variables can be eliminated from the problem, including the steps of having to possibly pivot out degenerate artificial variables from the basis before deleting them, or deleting redundant rows, as discussed for the two-phase method.) We can now continue with the simplex method as usual, in effect applying it to the original problem itself, until optimality or unboundedness is detected.

# Case B: Some artificial variable is positive

In this case, as with the two-phase method, we can conclude that the original problem is infeasible (because Phase I is over and some artificial variable is still at a positive level). Note that in this case, we can stop the optimization process, even though the  $z_{big-M}$  row might still have some  $z_j - c_j > 0$  and even perhaps

reveal that Problem P(M) is unbounded. The following examples illustrate these concepts:

# Example 4.7

(No Feasible Solutions)

Minimize	$-x_1$	-	$3x_2$	+	$x_3$		
subject to	$x_{l}$	+	$x_2$	+	$2x_3$	$\leq$	4
	$-x_1$			+	$x_3$	≥	4
					<i>x</i> ₃	≥	3
	$x_{l}$ ,		$x_2$ ,		<i>x</i> ₃	≥	0.

Introduce the slack variables  $x_4$ ,  $x_5$ , and  $x_6$ . Also, introduce the two artificial variables  $x_7$  and  $x_8$  for the last two constraints with cost coefficients equal to M. This leads to the following sequence of tableaux:

z _{big-M}	x	<i>x</i> ₂	<i>x</i> ₃	$x_4$	<i>x</i> ₅	<i>x</i> 6	<i>x</i> ₇	<i>x</i> 8	RHS
1	1	3	-1	0	0	0	$-\overline{M}$	-M	0
0	1	1	2	1	0	0	0	0	4
0	-1	0	1	0	-1	0	1	0	4
0	0	0	1	0	0	-1	0	1	3

Multiply rows 2 and 3 by *M* and add to row 0.

	^z big-M	x _l	$x_2$	<i>x</i> ₃	$x_4$	<i>x</i> 5	<i>x</i> ₆	<i>x</i> ₇	<i>x</i> 8	RHS		
z _{big-M}	1	1 - M	3	-1 + 2M	0	-M	-M	0	0	7M		
x4	0	1	1	(2)	1	0	0	0	0	4		
x7	0	-1	0	Ĩ	0	-1	0	1	0	4		
<i>x</i> 8	0	0	0	1	0	0	-1	0	1	3		
											,	
	^z big-M	$x_{\mathrm{l}}$		<i>x</i> ₂	<i>x</i> ₃	X	4	<i>x</i> 5	x	6 x ₇	<i>x</i> 8	RHS
^z big-M	1	3/2 - 2	Р.M	7/2 – M	0	1/2 -	- <i>M</i>	-M	- <i>N</i>	1 0	0	2 + 3M
$x_3$	0	1/2	)	1/2	1	1/	2	0		0 0	0	2
	1 0	1/4	-	-1/2	-	-7	-			• •		
x ₇	0	$\begin{vmatrix} -3/2 \\ -3/2 \\ \end{vmatrix}$		-1/2	0	-1/		-1		0 1	0	2
	-	1 '.	2	1	0 0	· · · ·	2	-		0 1	0 1	2 2

Since the coefficients of M in the  $z_{big-M}$  row are all nonpositive, Phase I is complete. (In fact, in this example, because M > 0 is very large, then  $z_j - c_j \le 0$  for all nonbasic variables; that is, the tableau is optimal.) However, the artificial variables  $x_7$  and  $x_8$  still remain in the basis at a positive level, and so we conclude that the original problem has no feasible solutions.

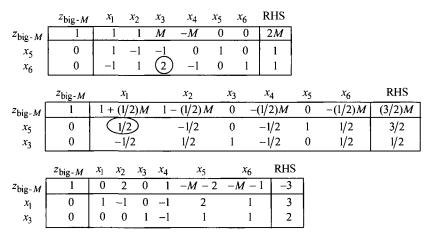
### Example 4.8

Minimize 
$$-x_1 - x_2$$
  
subject to  $x_1 - x_2 - x_3 = 1$   
 $-x_1 + x_2 + 2x_3 - x_4 = 1$   
 $x_1, x_2, x_3, x_4 \ge 0.$ 

Introduce the artificial variables  $x_5$  and  $x_6$  with cost coefficient *M*. This leads to the following sequence of tableaux:

$z_{big-M}$	$x_{l}$	<i>x</i> ₂	$x_3$	<i>x</i> ₄	<i>x</i> ₅	<i>x</i> ₆	RHS
1	1	1	0	0	-M	-M	0
0	1	-1	-1	0	1	0	1
0	-1	1	2	-1	0	1	1
	l						

Multiply rows 1 and 2 by M and add to row 0.



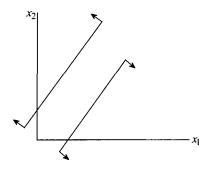
Notice that the coefficients of M in the  $z_{big-M}$  row are all nonpositive. Hence,

Phase I is complete. Furthermore, all the artificial variables are zero (and in fact nonbasic). Hence, the original problem is feasible. Eliminating (or ignoring) the artificial variables, we see now that the most positive  $z_j - c_j$  corresponds to  $x_2$  and that  $y_2 \le 0$ . Therefore, the original program has an unbounded optimal value along the ray  $\{(3, 0, 2, 0) + \lambda(1, 1, 0, 0): \lambda \ge 0\}$ .

### Example 4.9

This problem has no feasible solutions, as shown in Figure 4.4. Introduce the slack variables  $x_3$  and  $x_4$  and the artificial variables  $x_5$  and  $x_6$ .

^z big-M	x _l	<i>x</i> ₂	<i>x</i> ₃	<i>x</i> ₄	<i>x</i> ₅	<i>x</i> 6	RHS
1	1	1	0	0	-M	-M	0
0	1	-1	-1	0	1	0	1
0	-1	1	0	-1	0	1	1



Multiply rows 1 and 2 by *M* and add to row 0.

	^z big-M	$x_1$	<i>x</i> ₂	<i>x</i> ₃	<i>x</i> ₄	$x_5$	<i>x</i> ₆	RHS
$z_{\mathrm{big-}M}$	1	1	1	-M	-M	0	0	2 <i>M</i>
$x_5$	0	1	-1	-1	0	1	0	1
<i>x</i> ₆	0	-1	1	0	-1	0	1	1

Notice that the coefficients of M in the  $z_{big-M}$  row are all nonpositive. Hence,

Phase I is complete; however, the artificial variables  $x_5$  and  $x_6$  are still positive. Therefore, we can stop here with the conclusion that the original problem is infeasible, even though this tableau for P(M) is *not yet optimal*. In fact, the reader can verify that by continuing the optimization process, we will detect that Problem P(M) is unbounded. Notwithstanding this, the infeasibility of the original problem is evident right at the present stage, and we can therefore terminate the optimization process.

# 4.4 HOW BIG SHOULD BIG-M BE?

There is another fundamental issue involved with the big-M method, namely, how big should M be? Clearly, given that the original problem is feasible, M should be large enough so that some basic feasible solution to P(M) with all artificial variables equal to zero has an objective value strictly better than the best basic feasible solution to P(M) that does not have all the artificial variables equal to zero (why?). Note that a finite value for such an M exists (why?). Hence, in selecting a value for M, it is erroneous to simply look at the magnitude of the objective function coefficients. One also needs to see how small (but positive) the sum of the artificial variables can get at a basic feasible solution to P(M). For example, consider the following problem P and the corresponding artificial problem P(M), where  $x_3$  is the slack variable,  $x_4$  is an artificial variable, and  $\varepsilon > 0$  is a (small) constant:

P: Minimize 
$$z = x_1$$
  
subject to  $\varepsilon x_1 - x_2 \ge \varepsilon$   
 $x_1, \quad x_2 \ge 0.$   
P(M): Minimize  $z_{\text{big-}M} = x_1 + Mx_4$   
subject to  $\varepsilon x_1 - x_2 - x_3 + x_4 = \varepsilon$   
 $x_1, \quad x_2, \quad x_3, \quad x_4 \ge 0.$ 

Figure 4.5 depicts the feasible region in the  $(x_1, x_2)$  space. Problem P(M) has two basic feasible solutions,  $\overline{\mathbf{x}}$  and  $\hat{\mathbf{x}}$ , where  $\overline{\mathbf{x}} = (1, 0, 0, 0)$  and  $\hat{\mathbf{x}} = (0, 0, 0, \varepsilon)$ . The first of these is (basic) feasible to P, but the second is infeasible to P. In P(M), the objective value for  $\overline{\mathbf{x}}$  is 1 and that for  $\hat{\mathbf{x}}$  is  $\varepsilon M$ . We would therefore like  $\varepsilon M > 1$ , that is  $M > 1/\varepsilon$ . Observe that if we had picked M as, say, some large constant times the largest objective coefficient in P, this would have been inadequate by making  $\varepsilon > 0$  small enough. In Figure 4.5, we are comparing (0, 0) with (1, 0), and although the former solution is infeasible, its infeasibility reduces with a reduction in  $\varepsilon$ , thus requiring a higher penalty. In Exercise 4.43, we ask the reader to generalize this concept.

# 4.5 THE SINGLE ARTIFICIAL VARIABLE TECHNIQUE

Thus far, we have described two methods to initiate the simplex algorithm by the use of artificial variables. In this section, we discuss a procedure that requires only a single artificial variable to get started. Consider the following problem:

Suppose that we can partition the constraint matrix A into A = [B, N], where B is a basis matrix, not necessarily feasible. B possibly corresponds to a set of variables forced into the basis, regardless of feasibility, in anticipation that these variables are likely to be positive at optimality. (Such a basis is called a *crash basis*.) Index the basic variables from 1 to *m*.

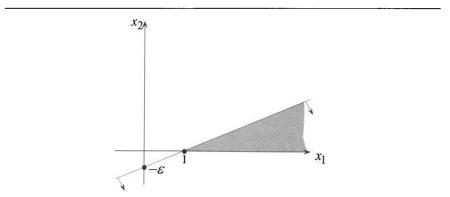


Figure 4.5. Selecting a value for M.

Multiplying the constraints by  $\mathbf{B}^{-1}$ , we get

$$\mathbf{I}\mathbf{x}_B + \mathbf{B}^{-1}\mathbf{N}\mathbf{x}_N = \overline{\mathbf{b}}$$

where  $\overline{\mathbf{b}} = \mathbf{B}^{-1}\mathbf{b}$ . Suppose that  $\overline{\mathbf{b}} \geq \mathbf{0}$  (if  $\overline{\mathbf{b}} \geq \mathbf{0}$ , we have a starting basic feasible solution). To this system let us add a single artificial variable,  $x_a$ , with a coefficient of -1 in each constraint that has  $\overline{b}_i < 0$ . Call this column  $\mathbf{y}_a$ . This gives:

$$\mathbf{I}\mathbf{x}_B + \mathbf{B}^{-1}\mathbf{N}\mathbf{x}_N + \mathbf{y}_a x_a = \mathbf{\overline{b}}.$$

Now, introduce  $x_a$  into the basis by selecting the pivot row r as follows:

$$\overline{b}_r = \min_{i:\overline{b}_i < 0} \left\{ \overline{b}_i \right\}.$$

Note that  $\overline{b}_r < 0$ . On pivoting in row r (that is, inserting  $x_a$  and removing  $x_r$ ), we get the new right-hand-side values:

$$\overline{b}'_r = -\overline{b}_r (\ge 0) \overline{b}'_i = \overline{b}_i - \overline{b}_r (\ge 0), \quad \text{if } \overline{b}_i < 0, i \neq r \overline{b}'_i = \overline{b}_i (\ge 0), \quad \text{otherwise.}$$

Thus by entering  $x_a$  and exiting  $x_r$  we have constructed a basic feasible solution to the enlarged system (the one including the single artificial variable). Starting with this solution, the simplex method can be used with either the two-phase or the big-M method.

Note that the variable  $x_a$  creates one extra dimension for this problem. Its column is the sum of the artificial variable columns we would have added for the two-phase or the big-M method. Hence, effectively, if we further restrict all the artificial variables in the two-phase or big-M method to be equal to each other, we would obtain the single artificial variable technique. Empirically, it has been found that the single artificial variable technique is not as efficient as the other two methods, perhaps because of its foregoing restrictive nature, whereby a simplex path needs to be traced in which all violated constraints are *simultaneously* satisfied.

## Example 4.10

Subtracting the slack variables  $x_3$  and  $x_4$  and multiplying by -1, the structural constraints become:

Appending a single artificial variable  $x_5$  with activity vector  $\begin{pmatrix} -1 \\ -1 \end{pmatrix}$  to the initial tableau of the Phase I problem, we get the following tableau:

	$x_0$	$x_{l}$	<i>x</i> ₂	<i>x</i> ₃	<i>x</i> ₄	<i>x</i> 5	RHS
<i>x</i> ₀	1	0	0	0	0	-1	0
<i>x</i> ₃	0	-1	-1	1	0	(-1)	-3
<i>x</i> ₄	0	2	-1	0	1	-1	-2

Pivoting in the  $x_3$  row and  $x_5$  column, we get the following tableau:

	$x_0$	x ₁	$x_2$	<i>x</i> ₃	$x_4$	<i>x</i> 5	RHS
$x_0$	1	1	1	-1	0	0	3
$x_5$	0	1	1	-1	0	1	3
<i>x</i> ₄	0	3	0	-1	1	0	1

This tableau is ready for application of the two-phase method. Subsequent tableaux are not shown.

An analysis of the two-phase method and the big-M method for the single artificial variable technique discussed in this section can be made similar to the analysis of Sections 4.2 and 4.3. The details are left to the reader in Exercise 4.19.

#### 4.6 DEGENERACY, CYCLING, AND STALLING

Degeneracy causes several conceptual as well as computational difficulties in linear programming. Conceptually, we have seen in Chapter 3, for example, that in the presence of degeneracy, we have to be cautious about claiming the existence of alternative optimal solutions simply based on observing a zero reduced cost for a nonbasic variable at optimality. We also should be cautious about interpreting  $\partial z / \partial b_i = w_i$  as an *actual* (realizable) rate of change, and must reckon that not all bases representing an optimal solution necessarily satisfy  $z_i - c_i \leq 0$ , j = 1, ..., n (for a minimization problem).

Furthermore, we have seen in Chapter 3 that in the absence of degeneracy, the simplex method terminates finitely, either producing an optimal basic feasible solution or else verifying unboundedness. However, when a degenerate pivot occurs, we simply switch from one basis to another, both representing the same extreme point solution. This is evident in Table 3.1 by examining the situation before and after pivoting when  $\overline{b}_r = 0$ . As the process is repeated, it is conceivable that another degenerate pivot is performed, resulting in the same extreme point having a different basis representation. It is therefore possible that we may stay at a nonoptimal extreme point and pivot through a sequence of associated bases  $\mathbf{B}_1$ ,  $\mathbf{B}_2$ ,..., $\mathbf{B}_t$ , where  $\mathbf{B}_t = \mathbf{B}_1$ . If the same sequence of pivots is used over and over again, we shall *cycle* forever among the bases  $\mathbf{B}_1$ ,  $\mathbf{B}_2$ ,...,  $\mathbf{B}_t = \mathbf{B}_1$  without reaching an optimal solution. Hence, we present in the sequel some cycling prevention rules that guarantee finite convergence of the simplex algorithm by ensuring that no basis can be repeated. By doing so, such rules constructively demonstrate the following result that has so far been evident only in the absence of degeneracy.

## Theorem 4.1

Given an optimal extreme point solution (for a minimization linear program), there exists an associated (optimal) basis for which  $z_j - c_j \le 0$  for all j = 1, ..., n.

We begin our discussion by first presenting an example that demonstrates the phenomenon of cycling.

## Example 4.11

## (Cycling)

Consider the following example given by E. M. L. Beale:

Minimize				_	$(3/4)x_4$	+	$20x_{5}$	_	$(1/2) x_6$	+	$6x_7$		
subject to	$x_1$			+	$(1/4) x_4$	-	$8x_5$		$x_6$	+	$9x_{7}$	=	0
		<i>x</i> ₂		+	$(1/2) x_4$	-	$12x_{5}$	_	$(1/2) x_6$	+	$3x_{7}$	=	0
			<i>x</i> ₃					+	<i>x</i> ₆			=	1
	<i>x</i> ₁ ,	<i>x</i> ₂ ,	<i>x</i> ₃ ,		$x_4,$		<i>x</i> ₅ ,		<i>x</i> ₆ ,		<i>x</i> ₇	$\geq$	0.

An optimal solution is given by  $x_1 = 3/4$ ,  $x_4 = x_6 = 1$ , and all other variables equal to zero. The optimal objective value is -5/4. The following rules are adopted: The entering variable is that with the most positive  $z_j - c_j$ , and the leaving variable is determined by the minimum ratio test, where ties are broken arbitrarily.

	z	<i>x</i> ₁	<i>x</i> ₂	<i>x</i> 3	<i>x</i> ₄	<i>x</i> ₅	<i>x</i> ₆	<i>x</i> ₇	RHS
Z	1	0	0	0	3/4	-20	1/2	-6	0
x _l	0	1	0	0 (	(1/4)	-8	-1	9	0
<i>x</i> ₂	0	0	1	0	1/2	-12	-1/2	3	0
<i>x</i> ₃	0	0	0	1	0	0	• i •	0	1
		•				-			
	Ζ	$x_1$	<i>x</i> ₂	<i>x</i> ₃	<i>x</i> ₄	<i>x</i> ₅	$x_6$	<i>x</i> ₇	RHS
Z	1	-3	0	0	0	4	7/2	-33	0
<i>x</i> ₄	0	4	0	0	1	-32	-4	36	0
<i>x</i> ₂	0	-2	1	0	0	(4)	3/2	-15	0
<i>x</i> ₃	0	0	0	1	0	0	1	0	1
	Ζ	$x_1$	$x_2$	<i>x</i> ₃	<i>x</i> ₄	<i>x</i> 5	<i>x</i> ₆	<i>x</i> ₇	RHS
z [	1	-1	-1	0	0	0	2	-18	0
<i>x</i> ₄	0	-12	8	0	1	0	(8)	84	0
$x_5$	0	-l/2	1/4	0	0	1	3/8	-15/4	0
<i>x</i> ₃	0	0	0	1	0	0	1	0	1

	Z		x ₁	$\frac{x_2}{-3}$	<i>x</i> ₃	ג	₄ x		<i>x</i> ₆	x		IS
z	1		2	-3	0			0	0		3 0	_
<i>x</i> ₆	0	-	-3/2	1	0	1/		0	1	-21/		)
<i>x</i> 5	0		1/16	-1/8	0	-3/6	64	1	0	3/1	6) (	)
<i>x</i> ₃	0		3/2	-1	1	-1/	/8	0	0	21/	2 1	
		<i>z</i>	$x_1$	<i>x</i> ₂	<i>x</i> ₃	<i>x</i> 2	1	<i>x</i> ₅	<i>x</i> ₆	<i>x</i> ₇	RHS	_
Z	_	1	$\frac{1}{2}$	-1	0	1/2		16	0	0	0	
$x_6$		0	(2)	-6	0	-5/2	2	56	1	0	0	
<i>x</i> ₇		0	1/3	-2/3	0	-1/4	1 16	5/3	0	1	0	
<i>x</i> ₃		0	-2	6	1	5/2	2 –	56	0	0	1	
											•	
		z	$x_1$	$\frac{x_2}{2}$	<i>x</i> ₃	<i>x</i> ₄	$x_5$		<i>x</i> ₆	<i>x</i> ₇	RHS	
	<i>z</i> [	1	0		0	7/4	-44		1/2	0	0	]
)	x ₁ [	0	1	-3	0	-5/4	28		1/2	0	0	]
х	7	0	0	(1/3)	0	1/6	-4	_	1/6	1	0	
x	r3	0	0	0	1	0	0		1	0	1	Ì
												_
		z	$x_1$	<i>x</i> ₂	<i>x</i> ₃	<i>x</i> ₄	$x_5$		x ₆	<i>x</i> ₇	RHS	
	z	1	0	0	0	3/4	-20	1	/2	-6	0	]
	$x_1$	0	1	0	0	1/4	-8		-1	9	0	1
	$x_2$	0	0	1	0	1/2	-12	-1	/2	3	0	
	$x_3$	0	0	0	1	0	0		1	0	1	
								~				4

We see that the last tableau is identical to the first tableau. All the tableaux correspond to the extreme point (0, 0, 1, 0, 0, 0, 0), but with different bases representing this vertex. The foregoing sequence of pivots generated the bases  $\mathbf{B}_1$ ,  $\mathbf{B}_2$ ,  $\mathbf{B}_3$ ,  $\mathbf{B}_4$ ,  $\mathbf{B}_5$ ,  $\mathbf{B}_6$ , and  $\mathbf{B}_7$ , where  $\mathbf{B}_7 = \mathbf{B}_1 = [\mathbf{a}_1, \mathbf{a}_2, \mathbf{a}_3]$ . If the same sequence of pivots is used over and over again, the simplex algorithm will cycle forever among these bases without reaching an optimal solution. (This phenomenon of cycling can also occur at an optimal extreme point, without recognizing its optimality vitre tableau having  $z_j - c_j \leq 0$  for all j.)

Observe that in the foregoing example, the variable  $x_3$  remained basic throughout the different tableaux, i.e., the last constraint in the problem remained inactive, and as such, we can delete the last constraint and derive an identical example that exhibits cycling. Now, as we shall see in Chapter 6, the resultant two-constraint problem (call it the *primal problem*) has an accompanying equivalent two-variable linear program (referred to as its *dual problem*) for which the bases are in a one-to-one correspondence. Hence, we can pictorially visualize the geometry of the cycling phenomenon by plotting the constraints of this dual problem in two-dimensions, and tracking the sequence of bases (intersection of pairs of lines in this case) that correspond to the cyclic loop of bases for the primal problem (see Exercise 6.75). The insight derived from this geometric view of cycling can also enable the construction of different problem instances that exhibit the phenomenon of cycling (see the Notes and References section).

There are several other ways by which we can construct alternative examples that exhibit cycling. One class of such examples are characterized by a *permutation structure* whereby, after every fixed number of iterations, the updated simplex tableau is a column permutation of the initial tableau. Exercise 4.48 reveals the essence of this idea. Another approach is to directly examine the algebraic relationships that transition one tableau to the next and thereby enforce conditions under which an initial tableau would repeat after a sequence of iterations. The Notes and References section provides directions for further reading on constructing such cycling examples as well as on the geometry of cycling.

### **Two Rules that Prevent Cycling**

Even though cycling appears to be very unlikely, it has been known to occur on practical real-world problems. Hence, it is of interest to develop rules that prevent cycling. We give two such rules here, and illustrate them in Example 4.11. A validation of these rules is postponed until the next section. Consider the following linear programming problem:

$$\begin{array}{rcl} \text{Minimize} & \mathbf{cx} \\ \text{subject to} & \mathbf{Ax} &= \mathbf{b} \\ & \mathbf{x} &\geq \mathbf{0}, \end{array}$$

where A is an  $m \times n$  matrix of rank *m*. Since the simplex method is usually started with the initial basis as the identity matrix (corresponding to slack and/or artificial variables), we shall assume that the first *m* columns of A form the identity. The following rule, which uniquely specifies the variable leaving the basis if the simplex minimum ratio test produces several candidates, will guarantee noncycling.

# Lexicographic Rule for Selecting an Exiting Variable

Given a basic feasible solution with basis **B**, suppose that the nonbasic variable  $x_k$  is chosen to enter the basis (say,  $0 < z_k - c_k = \text{maximum } z_j - c_j$ ). The index r of the variable  $x_{B_r}$  leaving the basis is determined as follows. Let

$$I_0 = \left\{ r : \frac{\overline{b}_r}{y_{rk}} = \min_{1 \le i \le m} \left\{ \frac{\overline{b}_i}{y_{ik}} : y_{ik} > 0 \right\} \right\}.$$

If  $I_0$  is a singleton, namely  $I_0 = \{r\}$ , then  $x_{B_r}$  leaves the basis. Otherwise, form  $I_1$  as follows:

$$I_1 = \left\{ r : \frac{y_{r1}}{y_{rk}} = \min_{i \in I_0} \left\{ \frac{y_{i1}}{y_{ik}} \right\} \right\}.$$

If  $I_1$  is singleton, namely,  $I_1 = \{r\}$ , then  $x_{B_r}$  leaves the basis. Otherwise, form  $I_2$ , where, in general,  $I_j$  is formed from  $I_{j-1}$  as follows:

$$I_j = \left\{ r : \frac{y_{rj}}{y_{rk}} = \min_{i \in I_{j-1}} \left\{ \frac{y_{ij}}{y_{ik}} \right\} \right\}.$$

Eventually, for some  $j \le m$ ,  $I_j$  will be a singleton (why?). If  $I_j = \{r\}$ , then  $x_{B_r}$  leaves the basis.

Before we illustrate the preceding rule, let us briefly discuss its implications. (The choice of the name for this method will become evident when we validate this rule in the next section.) In this rule, we first use the usual minimum ratio test as an exiting criterion. If this test gives a unique index, then the corresponding variable leaves the basis. In case of a tie, we try to break it by replacing the right-hand-side in the minimum ratio calculation by the first column  $y_1$  and by only using the rows corresponding to the tie. If the tie is still not broken, the second column is used in the minimum ratio test, and so forth. When or before column *m* is reached, the tie must be broken, for if this were not the case, we would have two rows of the matrix  $\mathbf{B}^{-1} = (\mathbf{y}_1, \mathbf{y}_2, ..., \mathbf{y}_m)$  that are proportional (why?). This is impossible, however, in view of linear independence of the rows of  $\mathbf{B}^{-1}$ .

#### Example 4.12

We now solve the problem of Example 4.11, using the additional rule for exiting from the basis.

	Ζ	$x_1$	$x_2$	$x_3$	$x_4$	$x_5$	<i>x</i> ₆ ·	$x_7$	RHS
z	1	0	0	0	3/4	-20	1/2	6	0
$x_1$	0	1	0	0	1/4	-8	-1	9	0
$x_2$	0	0	1	0	(1/2)	-12	-1/2	3	0
$x_3^2$	0	0	0	1	$\smile_0$	0	1	0	1

Here,  $I_0 = \{1,2\}$ ,  $I_1 = \{2\}$ , and therefore,  $x_{B_2} = x_2$  leaves the basis. Note that in Example 4.11,  $x_1$  left the basis during the first iteration.

	Z	$x_1$	<i>x</i> ₂	<i>x</i> ₃	$x_4$	$x_5$	<i>x</i> ₆	$x_7$	RHS
z	1	0	-3/2	0	0	-2	5/4	-21/2	0
$x_1$	0	1	-1/2	0	0	-2	-3/4	15/2	0
<i>x</i> ₄	0	0	2	0	1	-24	-1	6	0
$x_3$	0	0	0	1	0	0		0	1

Here,  $I_0 = \{3\}$ . Therefore,  $x_{B_3} = x_3$  leaves.

	z	$x_{l}$	<i>x</i> ₂	$x_3$	<i>x</i> ₄	<i>x</i> ₅	$x_6$	<i>x</i> ₇	RHS
Z	1	0	-3/2	-5/4	0	-2	0	-21/2	-5/4
$x_1$	0	1	-1/2	3/4	0	-2	0	15/2	3/4
$x_4$	0	0	2	1	1	-24	0	6	1
<i>x</i> ₆	0	0	0	1	0	0	1	0	1

The foregoing tableau gives the optimal solution, since  $z_j - c_j \le 0$  for all nonbasic variables.

## Bland's Rule for Selecting Entering and Leaving Variables

Another rule that prevents cycling has been suggested by Robert Bland. This is a very simple rule, but one that restricts the choice of both the entering and leaving variables. In this rule, the variables are first ordered in some sequence, say,  $x_1$ ,  $x_2,...,x_n$ , without loss of generality. Then, of all nonbasic variables having  $z_j - c_j > 0$ , the one that has the smallest index is selected to enter the basis. Similarly, of all the candidates to leave the basis (i.e., which tie in the usual minimum ratio test), the one that has the smallest index is chosen as the exiting variable.

Using this rule in Example 4.11, we see that the first four tableaux are produced as given. For example, in the first tableau, out of  $x_4$  and  $x_6$ , we select  $x_4$  to enter the basis, and out of the candidates  $x_1$  and  $x_2$  for the exiting variable, we choose  $x_1$  to leave the basis. However, in the fourth tableau,  $x_1$  and  $x_7$  are eligible to enter the basis, and the present rule selects  $x_1$  as the entering variable. The leaving variable is uniquely determined as  $x_5$ . In Exercise 4.39 we ask the reader to verify that the resulting tableau leads to a nondegenerate pivot and that the pivots continue until optimality is attained.

#### Some Practical Implementation Remarks and Stalling

Although most real-world problems are known to be degenerate and the foregoing rules guarantee that cycling will not occur, these rules are largely ignored in most commercial codes for solving linear programming problems via the simplex method. There are two main reasons for this stance. First, the rules are either computationally expensive to implement, as in the case of the lexicographic method, or are computationally inefficient with respect to the length of the simplex path generated, as in the case of Bland's Rule. Second, because of computer round-off errors, it is usually argued that the updated right-hand-sides are, in any case, perturbed from their actual values and one rarely encounters exact zero right-hand-side values. In fact, as we ask the reader to explore in Exercise 4.47, the lexicographic rule has an equivalent interpretation as a perturbation technique in which the original right-hand-side values are perturbed slightly to make the polyhedron nondegenerate. Accordingly, software packages typically adopt a "practical" anticycling rule based on appropriate perturbations of right-hand-sides of variable bounding constraints. However,

this is not guaranteed to obviate cycling (see the Notes and References section). It is important to note here that in the case of network structured linear programs, as we shall see later, neither of the foregoing reasons apply; however, cycling prevention rules are both easy to implement and are often computationally advantageous in this context.

There is another issue that needs to be mentioned at this point. Although the foregoing rules prevent cycling, it is entirely possible that the simplex algorithm may go through an exceedingly long (though finite) sequence of degenerate pivots. In particular, for some classes of problems having a certain structure, it may be possible that the algorithm performs a number of consecutive degenerate pivots that are exponential in the size (m and n) of the problem. This phenomenon is known as *stalling*. The term arises because with increasing problem size, the algorithm can spend an enormous (though finite) amount of time at a degenerate vertex before finally verifying optimality or moving off from that vertex. Besides preventing cycling, we would also like to obviate stalling by ensuring that the length of a sequence of degenerate pivots is bounded from above by some polynomial in m and n.

The key to preventing stalling appears to lie in what are known as stages. A stage is a sequence of degenerate pivots in which no nonbasic variable remains enterable throughout, with no strict subset of this sequence having the same property. We would like both the number of pivots in a stage, which is the length of a stage, and the number of stages in a sequence of degenerate pivots to be "small," that is, polynomially bounded. The first of these two conditions is easy to achieve. For example, consider the following rule for choosing an entering variable, which is sometimes referred to as the Least Recently Considered (LRC) variable choice rule. Suppose that we maintain a circular list of the variables  $x_1, x_2, ..., x_n$ , and at any pivot, if a variable  $x_k$  enters, then suppose that the next entering variable is selected as the first eligible candidate (with  $z_i - c_i > 0$ ) from the list  $\{x_{k+1}, \dots, x_n, x_1, \dots, x_k\}$  where  $x_{n+1} \equiv x_1$ . Then it is clear that the length of a stage is no more than n, since no variable could have remained enterable and have been ignored throughout a sequence of n (or more) degenerate pivots. Such a rule, by its nature, is aptly called an *affirmative action* policy. Note that Bland's Rule is not an affirmative action strategy, since it "discriminates" in favor of variables having lower indices. In fact, there exist examples that demonstrate that Bland's Rule admits stalling (see the Notes and References section of this chapter). On the other hand, it is an open question whether the lexicographic rule plus Dantzig's Rule of entering the variable having the most positive  $z_i - c_j$  admits or prevents stalling for general linear programs. (For network structured problems, this is known to prevent stalling.)

The issue of ensuring a polynomial bound on the number of stages in a sequence of degenerate pivots is harder to achieve. For general linear programming problems, a rule that provides such a guarantee has not as yet been discovered. However, as we shall see in Chapter 9, for network structured problems, a lexicographic cycling prevention rule does exist that is easy to implement, is computationally advantageous, and that prevents stalling when used in conjunction with an appropriate affirmative action entering rule.

## 4.7 VALIDATION OF CYCLING PREVENTION RULES

In this section we show that the rules adopted in the previous section indeed prevent cycling. We do this by showing that none of the previous bases visited by the simplex method are repeated. In view of the finite number of bases, this automatically guarantees termination in a finite number of iterations.

## Lexicographic Rule

In order to facilitate the proof of finite convergence under the lexicographic rule, consider the following notion of a lexicographically positive vector. A vector  $\mathbf{x}$  is called *lexicographically positive* (denoted by  $\mathbf{x} \succ \mathbf{0}$ ) if the following two requirements hold:

- 1. **x** is not identically zero.
- 2. The first nonzero component of x is positive.

For example, (0, 2, -1, 3), (2, 1, -3, 1), and (0, 0, 1, -1) are lexicographically positive vectors, whereas (-1, 1, 2, 3), (0, 0, 0, 0), and (0, 0, -2, 1) are not. A *lexicographically nonnegative* vector, denoted by  $\succeq 0$ , is either the zero vector or else a lexicographically positive vector. In order to prove that none of the bases generated by the simplex method is repeated, we first show that each row of the  $m \times (m + 1)$  matrix  $(\overline{\mathbf{b}}, \mathbf{B}^{-1})$  is lexicographically positive at each iteration,

where  $\overline{\mathbf{b}} = \mathbf{B}^{-1}\mathbf{b}$ . Basic feasible solutions that satisfy this property are sometimes called *strongly feasible solutions*. Indeed, in the absence of degeneracy, we have  $\overline{\mathbf{b}} > \mathbf{0}$ , and therefore, each row  $(\overline{\mathbf{b}}, \mathbf{B}^{-1})$  is clearly lexicographically positive.

First, recall that the original basis is **I**, and since  $\mathbf{b} \ge \mathbf{0}$ , then each row of the matrix  $(\mathbf{\overline{b}}, \mathbf{B}^{-1}) = (\mathbf{b}, \mathbf{I})$  is lexicographically positive. (If a feasible basis that is different from the identity is available, we still have a starting solution that satisfies the lexicographic positive condition -- see Exercise 4.41.) In view of this, the preceding result will be proved if we can show the following: If each row of  $(\mathbf{\overline{b}}, \mathbf{B}^{-1})$  is  $\succ \mathbf{0}$ , then each row of  $(\mathbf{\hat{b}}, \mathbf{\hat{B}}^{-1})$  is  $\succ \mathbf{0}$  where  $\mathbf{\hat{B}}$  is the new basis obtained after pivoting and  $\mathbf{\hat{b}} = \mathbf{\hat{B}}^{-1}\mathbf{\hat{b}}$ . Consider the following two tableaux before and after entering  $x_k$ , and recall that the first *m* columns (ignoring the *z* column) in these tableaux represent  $\mathbf{B}^{-1}$  and  $\mathbf{\hat{B}}^{-1}$ , respectively (since the first *m* columns of the original problem form the identity). Here,  $\overline{z}$  denotes the objective value  $\mathbf{c}_R \mathbf{\overline{b}}$  before pivoting.

## **Before Pivoting**

	z	$x_{l}$		$x_j$	 $x_m$	$x_{m+1}\cdots$	$x_k$	$\cdots x_n$	RHS
z	1	$z_1 - c_1$	•••	$z_j - c_j$	 $z_m - c_m$		$z_k - c_k$	•••	Ī
$x_{B_1}$	0	<i>y</i> ₁₁	•••	$y_{1j}$	 $y_{1m}$		$y_{1k}$		$\overline{b_1}$
	÷	:		:	÷		÷		
$x_{B_i}$	0	<i>y_i</i> 1	•••	$y_{ij}$	 Y _{im}		y _{ik}		$\overline{b_i}$
÷	÷	:		:	:		:		
$x_{B_r}$	0	$y_{r1}$	•••	y _{rj}	 y _{rm}		$(y_{rk})$		$\overline{b}_r$
÷	÷	1		÷	÷		${\rightarrow}$		:
$x_{B_m}$	0	y _{m1}		У _{тј}	 У _{тт}		Y _{mk}		$\overline{b}_m$

Consider a typical row *i* of  $(\hat{\mathbf{b}}, \hat{\mathbf{B}}^{-1})$ . From the foregoing tableau this row is given by

$$\left(\overline{b_i} - \frac{\overline{b_r}}{y_{rk}} y_{ik}, y_{i1} - \frac{y_{r1}}{y_{rk}} y_{ik}, \dots, y_{im} - \frac{y_{rm}}{y_{rk}} y_{ik}\right), \text{ for } i \neq r$$
(4.1)

$$\left(\frac{\overline{b}_r}{y_{rk}}, \frac{y_{r1}}{y_{rk}}, \dots, \frac{y_{rm}}{y_{rk}}\right), \qquad \text{for } i = r.$$
(4.2)

Since  $y_{rk} > 0$  and the *r*th row is  $\succ 0$  before pivoting, then from Equation (4.2), the *r*th row after pivoting is also  $\succ 0$ . Now consider  $i \neq r$ . There are two mutually exclusive cases: either  $i \notin I_0$  or else  $i \in I_0$ . First suppose that  $i \notin I_0$ . If  $y_{ik} \leq 0$ , then from Equation (4.1), we see that the *i*th row after pivoting is given by

$$(\overline{b_i}, y_{i1}, ..., y_{im}) - \frac{y_{ik}}{y_{rk}} (\overline{b_r}, y_{r1}, ..., y_{rm}),$$

which is the sum of two vectors that are lexicographically positive and lexicographically nonnegative (why?), and hence, it is  $\succ 0$ . Now, suppose that  $y_{ik} > 0$ . By the definition of  $I_0$  and since  $i \notin I_0$ , then  $\overline{b_r}/y_{rk} < \overline{b_i}/y_{ik}$ , and hence,  $\overline{b_i} - (\overline{b_r}/y_{rk})y_{ik} > 0$ . From Equation (4.1), the *i*th row is therefore  $\succ 0$ . Next, consider the case  $i \in I_0$ . Then  $y_{ik} > 0$  and  $\overline{b_i} - (\overline{b_r}/y_{rk})y_{ik} = 0$ . There are two mutually exhaustive cases: either  $i \notin I_1$ , or else  $i \in I_1$ . In the former case, by the definition of  $I_1$ ,  $y_{i1} - (y_{r1}/y_{rk})y_{ik} > 0$  and thus from Equation (4.1), the *i*th row is  $\succ 0$ . If, on the other hand,  $i \in I_1$ , then  $y_{i1} - (y_{r1}/y_{rk})y_{ik} = 0$  and we examine whether  $i \in I_2$  or not. This process is continued at most m + 1 steps, with the conclusion that each row of  $(\hat{\mathbf{b}}, \hat{\mathbf{B}}^{-1})$  is  $\succ 0$ .

The foregoing analysis shows that each row of  $(\mathbf{B}^{-1}\mathbf{b}, \mathbf{B}^{-1})$  is lexicographically positive at any given iteration. This fact will be used shortly to prove finite convergence. First, by examining row 0 before and after pivoting, note that

$$(\mathbf{c}_B \mathbf{B}^{-1} \mathbf{b}, \mathbf{c}_B \mathbf{B}^{-1}) - (\mathbf{c}_{\hat{B}} \hat{\mathbf{B}}^{-1} \mathbf{b}, \mathbf{c}_{\hat{B}} \hat{\mathbf{B}}^{-1}) = \frac{z_k - c_k}{y_{rk}} (\overline{b}_r, y_{r1}, y_{r2}, ..., y_{rm}).$$

Note that  $(\overline{b}_r, y_{r1}, ..., y_{rm})$  is the *r*th row of  $(\overline{\mathbf{b}}, \mathbf{B}^{-1})$  and is therefore  $\succ \mathbf{0}$ . Since  $z_k - c_k > 0$  and  $y_{rk} > 0$ , it is therefore evident that

$$(\mathbf{c}_B \mathbf{B}^{-1} \mathbf{b}, \mathbf{c}_B \mathbf{B}^{-1}) - (\mathbf{c}_{\hat{B}} \hat{\mathbf{B}}^{-1} \mathbf{b}, \mathbf{c}_{\hat{B}} \hat{\mathbf{B}}^{-1}) \succ \mathbf{0}$$

We are now ready to show that the lexicographic rule of Section 4.6 will indeed prevent cycling. We do this by showing that the bases developed by the simplex method are distinct. Suppose by contradiction that a sequence of bases  $\mathbf{B}_1, \mathbf{B}_2, ..., \mathbf{B}_t$  is generated where  $\mathbf{B}_t = \mathbf{B}_1$ . From the preceding analysis we have


$$\left(\mathbf{c}_{B_{j}}\mathbf{B}_{j}^{-1}\mathbf{b},\mathbf{c}_{B_{j}}\mathbf{B}_{j}^{-1}\right) - \left(\mathbf{c}_{B_{j+1}}\mathbf{B}_{j+1}^{-1}\mathbf{b},\mathbf{c}_{B_{j+1}}\mathbf{B}_{j+1}^{-1}\right) \succ \mathbf{0}, \quad \text{for } j = 1,...,t-1.$$

Adding over j = 1, ..., t - 1 and noting that  $\mathbf{B}_t$  is assumed equal to  $\mathbf{B}_1$ , we get  $\mathbf{0} > \mathbf{0}$ , which is impossible. This contradiction asserts that the bases visited by the simplex algorithm are distinct. Because there are but a finite number of bases, convergence in a finite number of steps is established.

## **Bland's Rule**

In the absence of degeneracy, the objective function itself is a strictly decreasing monotone function, which guarantees that no basis will be repeated by the simplex algorithm. On the other hand, the lexicographic rule ensures finite convergence by showing that while  $\mathbf{c}_B \mathbf{B}^{-1} \mathbf{b}$  may remain constant in the presence of degeneracy, the vector  $(\mathbf{c}_B \mathbf{B}^{-1} \mathbf{b}, \mathbf{c}_B \mathbf{B}^{-1})$  is lexicographically monotone decreasing. Bland's rule has the following monotone feature: In a sequence of degenerate pivots, if some variable  $x_q$  enters the basis, then  $x_q$  cannot leave the basis until some other variable having a *higher* index than q, which was non-basic when  $x_q$  entered, also enters the basis. If this holds, then cycling cannot occur because in a cycle, any variable that enters must also leave the basis, which means that there exists some highest indexed variable that enters and leaves the basis. This contradicts the foregoing monotone feature (why?).

To show that this monotone feature holds true, consider the basic feasible solution at which  $x_q$  enters. Let  $J_1$  and  $J_2$  be the sets of the current nonbasic variables having indices respectively less than and greater than q. As in Equation (3.5), we can write the representation of the linear program in the current canonical form as follows:



After Pivoting

Minimize 
$$\sum_{j \in J_1} \overline{c}_j x_j + \overline{c}_q x_q + \sum_{j \in J_2} \overline{c}_j x_j$$
  
subject to  $\overline{\mathbf{A}} \mathbf{x}_N + \mathbf{x}_B = \overline{\mathbf{b}}$  (4.3)  
 $\mathbf{x}_N, \ \mathbf{x}_B \ge \mathbf{0},$ 

where  $\mathbf{x}_B$  and  $\mathbf{x}_N$  are the current basic and nonbasic variables and  $\overline{c}_j \equiv c_j - z_j$ for all *j*. Note that since  $x_q$  is an entering variable by Bland's rule, we have that  $\overline{c}_q < 0$  and  $\overline{c}_j \ge 0$  for  $j \in J_1$ .

Now, suppose on the contrary that we go through a sequence of degenerate pivots in which  $x_j$ ,  $j \in J_2$ , remain nonbasic, and we reach a pivot in which some  $x_p$  enters and  $x_q$  leaves the basis. Let us treat Equation (4.3) as an "original" linear program, that is, define variable columns  $\mathbf{a}_i$ , bases, and cost coefficients with respect to this representation. In particular, let the basis in Equation (4.3) at the pivot in which  $x_p$  enters and  $x_q$  leaves be denoted by  $\mathbf{B}_1$ with the basic cost coefficient vector being  $\overline{\mathbf{c}}_{B_1}$ . Hence,  $\overline{\mathbf{c}}_{B_1} \mathbf{B}_1^{-1} \mathbf{a}_p - \overline{c}_p > 0$ , since  $x_p$  enters. Because  $\overline{c}_p \ge 0$  (why?), this means that  $\overline{c}_{B_1} \mathbf{B}_1^{-1} \mathbf{a}_p > 0$ . Let  $\mathbf{y}_p = \mathbf{B}_1^{-1} \mathbf{a}_p$  and denote the pivot element in the row for the currently basic variable  $x_q$  by  $y_{qp}$ . Note that  $y_{qp} > 0$  and  $\overline{c}_q < 0$ , so that in the positive inner product  $\overline{\mathbf{c}}_{B_1} \mathbf{y}_p$ , the component  $y_{qp} \overline{c}_q$  gives a negative contribution. Hence, there must be another basic variable  $x_r$  that has  $\overline{c}_r > 0$  and  $y_{rp} > 0$ , since other than  $\overline{c}_q$ , all other components in  $\overline{c}_{B_1}$  correspond either to  $x_j$ ,  $j \in J_1$ , or to the  $\mathbf{x}_{B}$ -variables, all of which have nonnegative  $\overline{c}$  - values. In particular, we must have  $r \in J_1$  (why?), which also means that  $x_r$  is currently zero, since we have been performing degenerate pivots. But this means that  $x_r$  is also an eligible candidate to leave the basis in the minimum ratio test. Since r < q, the variable  $x_q$  cannot be the leaving variable by Bland's Rule. This contradiction proves the desired result.

#### **Other Anticycling Rules**

There are several alternative rules for selecting entering and exiting variables that can be devised in order to preclude the phenomenon of cycling in the simplex method. For example, S. Zhang showed that the following type of "last in, first out; last out, first in" rule would prevent cycling. Of all candidates to enter the basis, select the one that became nonbasic most recently. Likewise, of all candidates for the exiting variable, select the one that became basic most recently. (In either case, ties to the rule may be broken arbitrarily.) Unfortunately, this rule also admits stalling, although it inspires a wide class of anticycling rules (see the Notes and References section).

# **EXERCISES**

[4.1] Consider the following linear programming problem:

- a. Solve the problem graphically.
- b. Solve the problem by the two-phase simplex method. Show that the points generated by Phase I correspond to basic solutions of the original system.
- [4.2] Solve the following problem by the two-phase simplex method:

Minimize	$x_1$	+	$3x_2$		$x_3$		
subject to	$2x_1$	+	$x_2$	$^{+}$	$3x_3$	$\geq$	3
	$-x_1$	+	$x_2$		-	≥	1
	$-x_1$	_	$5x_{2}^{-}$	+	$x_3$	≤	4
	$x_1$ ,		$x_{2}^{-}$ ,		$x_3$	≥	0.

[4.3] Solve the following problem by the two-phase simplex method:

Maximize	$2x_1$	-	$x_2$	+	$x_3$		
subject to	$3x_1$	+	$\bar{x_2}$		$2x_3$	$\leq$	8
	$4x_{1}$	_	$x_2$	+	$2x_{3}^{2}$	≥	2
	$2x_{1}$	+	$3x_2$	_	$2x_3$	≥	4
	$x_1$ ,		$x_2^{-}$ ,		$x_3$	$\geq$	0.

[4.4] Solve the following problem by the two-phase method:

	10
$\geq$	6
$\leq$	14
≥	0.
	$\leq$

[4.5] Solve the following problem by the two-phase method:

$-x_1$	_	$2x_2$		
$3x_1$	+	$4x_2$	$\leq$	12
$x_1$	-	$\bar{x_2}$	$\geq$	2
$x_1$ ,		$x_2^-$	$\geq$	0.
	$3x_1$ $x_1$	$3x_1 + x_1 - x_1$	$\begin{array}{rrrrrrrrrrrrrrrrrrrrrrrrrrrrrrrrrrrr$	$\begin{array}{rrrrrrrrrrrrrrrrrrrrrrrrrrrrrrrrrrrr$

[4.6] Solve the following problem by the two-phase method:

Maximize	$5x_1$	—	$2x_2$	+	$x_3$	
subject to	$2x_1$	+	$4x_{2}^{-}$	+	<i>x</i> ₃	≤6
	$2x_1$	+	$2x_2$	+	$3x_3$	≥ 2
	$x_1$ ,		$x_2^{-}$		5	$\geq 0$
	-		-		$x_3$	unrestricted.

**[4.7]** Phase I of the two-phase method can be made use of to check redundancy. Suppose that we have the following three constraints:

Note that the third constraint can be obtained by adding the first two constraints. Would Phase I detect this kind of redundancy? If not, what kind of redundancy will it detect? Does the type of redundancy in which some inequality holds whenever the other inequalities hold imply degeneracy? Discuss.

**[4.8]** Show how Phase I of the simplex method can be used to solve n simultaneous linear equations in n unknowns. Show how the following cases can be detected:

- a. Inconsistency of the system.
- b. Redundancy of the equations.
- c. Unique solution.

Also show how the inverse matrix corresponding to the system of equations can be found in Part (c). Illustrate using the following system:

[4.9] Solve the following problem by the big–*M* method:

Minimize	$3x_1$	+	$2x_2$	+	$4x_3$	+	$8x_4$		
subject to									8
	$-2x_{1}$	+	$5x_{2}^{-}$	+	$3x_3$	—	$5x_4$	$\leq$	3
	$x_{l}$ ,		$x_{2}^{-}$ ,		$x_{3}^{-}$ ,		$x_4$	$\geq$	0.

[4.10] Use the big–*M* method to solve the following problem:

Minimize	$-2x_{1}$	+	$2x_2$	+	$x_3$	+	$x_4$		
subject to	$x_1$	+	$2x_{2}^{-}$	+	$2x_{3}^{-}$	+	$x_4$	$\leq$	2
-			$2x_{2}^{-}$						
	$2x_1$	-	$\bar{x_2}$	+	$3x_3$		•	$\geq$	2
	$x_1$ ,		$x_{2}^{-}$ ,		<i>x</i> ₃ ,		$x_4$	$\geq$	0.

[4.11] Solve the following problem by the big-*M* method:

Maximize	$2x_1$	—	$x_2$		
subject to	$2x_1$	+	$3x_2$	$\leq$	6
	$-x_1$	+	$\bar{x_2}$	$\geq$	1
	$x_1$ ,		$x_2^-$		

[4.12] Solve the following problem by the big–*M* method:

Maximize 
$$2x_1 + 4x_2 + 4x_3 - 3x_4$$
  
subject to  $2x_1 + x_2 + x_3 = 4$   
 $x_1 + 4x_2 + 3x_4 = 6$   
 $x_1, x_2, x_3, x_4 \ge 0.$ 

[4.13] Solve the following problem by the big-*M* method:

[4.14] Use the big-*M* method to solve the following problem:

Maximize 
$$x_1 - 2x_2 + x_3$$
  
subject to  $x_1 + 2x_2 - x_3 \ge 4$   
 $x_1 - 4x_2 + x_3 \le 2$   
 $x_1, \quad x_2, \quad x_3 \ge 0$ 

[4.15] Solve the following problem by the big-M method:

[4.16] Solve the following linear program by both the two-phase method and the big-M method:

[4.17] Use the single artificial variable technique to solve the following linear programming problem:

Minimize	$-x_1$	_	$2x_2$	+	$x_3$		
subject to			$2x_{2}^{-}$		$x_3$	$\geq$	4
	$2x_1$		-	-	$x_3$	≥	3
			$x_2$	+	$x_3$	$\leq$	2
	$x_{l}$ ,		$x_{2}^{-}$ ,		$x_3$	≥	0.

[4.18] Use the single artificial variable technique to solve the following problem:

Single artific	ciui vui	IuU.		ung	ue 10	501		10	1011
Maximize			$5x_2$						
subject to	$x_1$	+	$x_2$	+	$2x_3$	-	$x_4$	≥	1
	$2x_1$	_	$6x_2$	+	$3x_3$	+	$x_4$	$\leq$	-3
	$-2x_{1}$	+	$4x_{2}^{-}$	+	$2x_{3}$	+	$2x_4$	=	-5
	$x_1$ ,		$x_2,$		5		$x_4$	$\geq$	0
	•		-		$x_3$ un	res	tricte	d.	

[4.19] Discuss in detail all the possible cases that may arise when using the single artificial variable technique with both the two-phase method and the big-M method.

[4.20] Discuss the advantages and disadvantages of using a single artificial variable compared with a method using several artificial variables.

[4.21] Is it possible that the optimal solution value of the big-M problem is unbounded and at the same time the optimal solution of the original problem is bounded? Discuss in detail.

[4.22] Is it possible that the region in  $\mathbb{R}^n$  given by

$$\begin{array}{rcl} \mathbf{x} &=& \mathbf{b} \\ \mathbf{x} &\geq& \mathbf{0} \end{array}$$

is bounded, whereas the region in  $R^{n+m}$ 

$$\begin{array}{rcl} \mathbf{A}\mathbf{x} + \mathbf{x}_a &= \mathbf{b} \\ \mathbf{x}, & \mathbf{x}_a &\geq \mathbf{0} \end{array}$$

is unbounded? What are the implications of your answer on using the big-M method as a solution procedure?

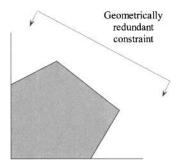
**[4.23]** Suppose that either Phase I is completed or the bounded optimal solution of the big-M problem is found. Furthermore, suppose that there exists at least one artificial at a positive level indicating that the original system Ax = b and and  $x \ge 0$  has no solution. How would you differentiate between the following two cases?

- a. The system Ax = b is inconsistent.
- b. The system Ax = b is consistent but Ax = b implies that  $x \ge 0$ .

Illustrate each case with an example.

**[4.24]** Suppose that the big-*M* method is used to solve a minimization linear programming problem. Furthermore, suppose that  $z_k - c_k = \text{maximum}$   $(z_j - c_j) > 0$ . Show that the original problem is infeasible if not all artificials are equal to zero and  $y_{ik} \le 0$  for each *i* such that  $x_{B_i}$  is an artificial variable.

**[4.25]** Geometric redundancy occurs when deletion of a constraint does not alter the feasible set. How can geometric redundancy be detected? (*Hint*: Consider the objective of minimizing  $x_s$ , where  $x_s$  is a particular slack variable.)



**[4.26]** Suppose that at some iteration of the simplex method the slack variable  $x_s$  is basic in the *i*th row. Show that if  $y_{ij} \le 0, j = 1, ..., n, j \ne s$ , then the constraint associated with  $x_s$  is geometrically redundant.

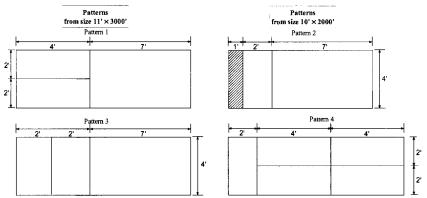
[4.27] Suppose that it is possible to get the constraints of a linear program to the form  $\mathbf{Ix}_B + \mathbf{B}^{-1}\mathbf{Nx}_N = \mathbf{\bar{b}}$ , where  $\mathbf{\bar{b}} = \mathbf{B}^{-1}\mathbf{b} \neq \mathbf{0}$ . Show that a single artificial variable  $x_a$  with activity vector  $\mathbf{\hat{b}}$  (where  $\mathbf{\hat{b}} \leq \mathbf{\bar{b}}$ ) can be added and a basic feasible solution can be obtained thereby.

**[4.28]** A manufacturer wishes to find the optimal weekly production of items A, B, and C that maximizes the profit. The unit profit and the minimal weekly production of these items are, respectively, \$2.00, \$3.00, and \$4.00, and 100 units, 80 units, and 60 units. Items A, B, and C are processed on three machines. The hours required per item per machine are summarized below.

	ITEM					
Machine	А	В	С			
1	0	1	2			
2	1	1	1			
3	2	1	1			

The numbers of hours of machines 1, 2, and 3 available per week are 240, 400, and 380, respectively. Find an optimal production schedule.

[4.29] A manufacturer of metal sheets received an order for producing 2500 sheets of size  $2' \times 4'$  and 1000 sheets of size  $4' \times 7'$ . Two standard sheets are available of sizes  $11' \times 3000'$  and  $10' \times 2000'$ . The engineering staff decided that the four cutting patterns in the figure are suitable for this order. Formulate the problem of meeting the order and minimizing the waste as a linear program and solve it by the simplex method.



**[4.30]** A trucking company owns three types of trucks: type I, type II, and type III. These trucks are equipped to haul three different types of machines per load according to the following chart:

	,	TRUCK TYP	E
	Ι	II	III
Machine A	1	1	1
Machine B	0	1	2
Machine C	2	1	1

Trucks of type I, II, and III cost \$500, \$600, and \$1000 per trip, respectively. We are interested in finding how many trucks of each type should be sent to haul 12 machines of type A, 10 machines of type B, and 16 machines of type C. Formulate the problem and then solve it by the simplex method. (This is an integer programming problem; you may ignore the integrality requirements.)

[4.31] A company produces refrigerators, stoves, and dishwashers. During the coming year, sales are expected to be as shown below. The company wants a production schedule that meets the demand requirements. Management also has decided that the inventory level for each product must be at least 150 units at the end of each quarter. There is no inventory of any product at the start of the first quarter.

	QUARTER						
PRODUCT	1	2	3	4			
Refrigerators	1500	1000	2000	1200			
Stoves	1500	1500	1200	1500			
Dishwashers	1000	2000	1500	2500			

During a quarter only 19,000 hours of production time are available. A refrigerator requires 3 hours, a stove 5 hours, and a dishwasher 4 hours of production time. Refrigerators cannot be manufactured in the fourth quarter because the company plans to modify tooling for a new product line.

Assume that each item left in inventory at the end of a quarter incurs a holding cost of \$5. The company wants to plan its production schedule over the year in such a way that meets the quarterly demands and minimizes the total inventory cost. Formulate the problem and then solve it by the simplex method.

[4.32] A manufacturer wishes to plan the production of two items A and B for the months of March, April, May, and June. The demands that must be met are given below:

	MARCH	APRIL	MAY	JUNE
Item A	400	500	600	400
Item B	600	600	700	600

Suppose that the inventory of A and B at the end of February is 100 and 150, respectively. Further suppose that at least 150 units of item B must be available at the end of June. The inventory holding costs of items A and B during any month are given by \$1.20 and \$1.00 times the inventory of the item at the end of the month. Furthermore, because of space limitation, the sum of items A and B in stock cannot exceed 250 during any month. Finally, the maximum number of items A and B that can be produced during any given month is 550 and 650, respectively.

- a. Formulate the production problem as a linear program. The objective is to minimize the total inventory cost (the production cost is assumed constant).
- b. Find an optimal production/inventory pattern.
- c. Management is considering installing a new manufacturing system for item B at the end of April. This would raise the maximum items

that can be produced per month from 650 to 700, and meanwhile would reduce the unit manufacturing cost from \$8.00 to \$6.50. Assess the benefits of this system in reducing the total manufacturing costs plus inventory costs. If you were a member of the management team, discuss how you would assess whether the new system is cost–effective.

d. Suppose that management decided to introduce the new system. Market research indicated that item B can be backlogged without serious dissatisfaction of customers. It was the management's assessment that each unit of unsatisfied demand during any month must be charged an additional \$1.00. Formulate the production/inventory problem and find an optimal solution by the simplex method.

[4.33] A company manufactures stoves and ovens. The company has three warehouses and two retail stores. Sixty, 80, and 50 stoves and 80, 50, and 50 ovens are available at the three warehouses, respectively. One hundred and 90 stoves, and 60 and 120 ovens are required at the retail stores, respectively. The unit shopping costs, which apply to both the stoves and ovens, from the warehouses to the retail stores are given below:

	ST	ORE
WAREHOUSE	1	2
1	4	5
2	2	4
3	5	3

Find a shipping pattern that minimizes the total transportation cost by the simplex method.

**[4.34]** A farmer has 200 acres and 18,000 man-hours available. He wishes to determine the acreage allocated to the following products: corn, wheat, okra, tomatoes, and green beans. The farmer must produce at least 250 tons of corn to feed his hogs and cattle, and he must produce at least 80 tons of wheat, which he has precontracted. The tonnage and labor in man-hours per acre of the different products are summarized below:

	CORN	WHEAT	OKRA	TOMATOES	BEANS
Tons/acre	10	4	4	8	6
Man-hours/acre	120	150	100	80	120

The corn, wheat, okra, tomatoes, and beans can be sold for \$120.00, \$150.00, \$80.00, \$60.00, and \$75.00 per ton. Find an optimal solution.

**[4.35]** Solve the following problem, using the lexicographic rule for noncycling. Repeat using Bland's Rule:

Maximize	$x_1$	+	$2x_2$	+	$x_3$		
subject to	$x_1$	+	$4x_{2}$	+	$3x_3$	$\leq$	4
	$-x_1$	+	$x_2$	+	$4x_{3}$	$\leq$	1
	$x_1$	+	$3x_2$	+	$x_3$	$\leq$	6
	$x_1$ ,		$x_2,$		$x_3$	$\geq$	0.

[4.36] Consider the following region:

Recall that **d** is a direction of the region if  $Ad \le 0$ ,  $d \ge 0$ , and **d** is nonzero. Thus, in order to find directions of the region, we may solve the following problem:

Maximize 
$$d_1 + d_2 + d_3$$
  
subject to  $2d_1 - 2d_2 + d_3 \le 0$   
 $-d_1 + d_2 - d_3 \le 0$   
 $4d_1 + d_2 - 3d_3 \le 0$   
 $d_1 + d_2 + d_3 \le 1$   
 $d_1, d_2, d_3 \ge 0$ .

The constraint  $d_1 + d_2 + d_3 \le 1$  is added for normalization; otherwise, the optimal objective may reach  $+\infty$ . Solve this direction-finding problem by the simplex method with the additional lexicographic exiting rule. Does this procedure generate extreme directions? Why or why not? Can the normalization constraint  $d_1 + d_2 + d_3 \le 1$  be deleted? If so, describe how to find directions if the simplex method indicates unboundedness. Illustrate by deleting this constraint and resolving the problem.

[4.37] Consider the following problem:

Maximize	$2x_1$	+	$3x_2$		
subject to	$x_1$	+	$2x_{2}^{-}$	$\leq$	10
	$-x_1$	+	$2x_{2}^{-}$	$\leq$	6
	$x_1$	+	$x_2^-$	$\leq$	6
	$x_1$ ,				0.

- a. Solve the problem graphically and verify that the optimal point is a degenerate basic feasible solution.
- b. Solve the problem by the simplex method.
- c. From Part (a), identify the constraint that causes degeneracy and resolve the problem after deleting this constraint. Note that degeneracy disappears and the same optimal solution is obtained.
- d. Is it true in general that degenerate basic feasible solutions can be made nondegenerate by deleting some constraints without affecting the feasible region?

[4.38] Show that cycling can never occur, even in the presence of degeneracy, provided that a unique minimum is obtained in the computation

$$\min_{1 \le i \le m} \left\{ \frac{\overline{b_i}}{y_{ik}} : y_{ik} > 0 \right\}$$

where  $\overline{\mathbf{b}} = \mathbf{B}^{-1}\mathbf{b}$ ,  $\mathbf{y}_k = \mathbf{B}^{-1}\mathbf{a}_k$ , and  $x_k$  is the entering variable.

[4.39] Solve the problem in Example 4.11 using Bland's cycling prevention rule.

**[4.40]** Suppose that we have an optimal extreme point of a minimization linear programming problem. In the presence of degeneracy, is it possible that this extreme point corresponds to a basic feasible solution such that  $z_j - c_j > 0$  for at least one nonbasic variable? If this were the case, are we guaranteed of another basic feasible solution corresponding to the same extreme point where  $z_j - c_j \le 1$ 

0 for all nonbasic variables? Why or why not? Illustrate by a numerical example.

[4.41] In order to prove finite convergence of the simplex method using the lexicographic rule, we assumed that the first m columns of the constraint matrix form the identity. Show that this assumption can be relaxed provided that we have any basic feasible solution. (*Hint*: Let **B** be the starting basis and consider the following equivalent problem.)

Minimize 
$$\mathbf{0}\mathbf{x}_B + (\mathbf{c}_N - \mathbf{c}_B \mathbf{B}^{-1} \mathbf{N}) \mathbf{x}_N$$
  
subject to  $\mathbf{I}\mathbf{x}_B + \mathbf{B}^{-1} \mathbf{N} \mathbf{x}_N = \mathbf{B}^{-1} \mathbf{b}$   
 $\mathbf{x}_B, \mathbf{x}_N \ge \mathbf{0}.$ 

[4.42] We showed that the row vector  $(\mathbf{c}_B \mathbf{B}^{-1}\mathbf{b}, \mathbf{c}_B \mathbf{B}^{-1})$  is lexicographically decreasing from one iteration to another using the lexicographic rule. Give an economic interpretation of this fact. (*Hint*: Note that  $z = \mathbf{c}_B \mathbf{B}^{-1} \mathbf{b}$  and that  $\partial z / \partial \mathbf{b} = \mathbf{c}_B \mathbf{B}^{-1}$ .)

[4.43] Let  $X = {\mathbf{x} : \mathbf{A}\mathbf{x} = \mathbf{b}, \mathbf{x} \ge \mathbf{0}}$  be nonempty, where  $\mathbf{A}$  is  $m \times n$ . Consider the *preemptive priority multiple objective problem* of maximizing  $\mathbf{c}_1\mathbf{x}$  over  $\mathbf{x} \in X$ , and among all alternative optimal solutions, maximizing  $\mathbf{c}_2\mathbf{x}$ , and among all continuing alternative optimal solutions, maximizing  $\mathbf{c}_3\mathbf{x}$ , and so on, until the final problem of maximizing  $\mathbf{c}, \mathbf{x}$  over continuing alternative optimal solutions.

Call any such resulting optimal solution  $\mathbf{x}^*$  a preemptive optimal solution, and assume that one exists. Show that there exists a scalar  $M_0 > 0$  such that for any

 $M \ge M_0$ , a solution  $\mathbf{x}^*$  is a preemptive optimal solution if and only if it solves the following problem:

Maximize 
$$\left\{\sum_{i=1}^{r} M^{r-i} \mathbf{c}_{i} \mathbf{x} : \mathbf{x} \in X\right\}$$
.

[4.44] Suppose that a linear programming problem admits feasible points. Utilize the result of Exercise 4.43 to show that if M is large enough, then a finite optimal solution of the big-M problem must have all artificials equal to zero. Give all details.

[4.45] Consider the linear programming problem to minimize  $\mathbf{cx}$  subject to  $\mathbf{x} \in X = {\mathbf{x}: A\mathbf{x} = \mathbf{b}, \mathbf{x} \ge 0}$ , where X is a nonempty, bounded polyhedral set in  $\mathbb{R}^n$ . Define  $\theta_1 < \theta_2 < \cdots < \theta_r$  as the distinct values taken on by  $\mathbf{cx}$  over the extreme points of X and let  $S_i$  be the set of extreme points of X for which the

objective value is  $\theta_i$  for i = 1, ..., r. An arrangement of the extreme points in  $S_1$  followed by those in  $S_2$ , then  $S_3, ..., S_r$  is said to be a *ranking of the extreme points* of X with respect to the objective function **cx**. Suppose that  $\mathbf{x}_1, ..., \mathbf{x}_{\ell}$  is a partial ranking of the extreme points. Show that a candidate for the next ranked extreme point  $\mathbf{x}_{\ell+1}$  is adjacent to some vertex in  $\mathbf{x}_1, ..., \mathbf{x}_{\ell}$ . How would you use this result to produce all the sets  $S_1, ..., S_r$ ?

[4.46] Consider the following problem:

$$\begin{array}{ll} \text{Minimize} & (\mathbf{cx},\mathbf{cY})\\ \text{subject to} & \mathbf{A}(\mathbf{x},\mathbf{Y}) = (\mathbf{b},\mathbf{I})\\ & (\mathbf{x},\mathbf{Y}) \succeq \mathbf{0} \end{array}$$

where A is an  $m \times n$  matrix, **c** is an *n*-vector, and the variables are the *n*-vector **x** and the  $n \times m$  matrix **Y**. The objective function is a row vector, and the minimization is taken in the lexicographic sense, that is,  $(\mathbf{cx}_2, \mathbf{cY}_2) \prec (\mathbf{cx}_1, \mathbf{cY}_1)$  if and only if  $(\mathbf{cx}_1, \mathbf{cY}_1) - (\mathbf{cx}_2, \mathbf{cY}_2) \succ \mathbf{0}$ . Each row of the matrix  $(\mathbf{x}, \mathbf{Y})$  is restricted to be lexicographically nonnegative, which means that each row is zero or  $\succ \mathbf{0}$ .

a. Let x be a basic feasible solution of the system Ax = b,  $x \ge 0$  with basis **B**. Show that  $x = \begin{pmatrix} B^{-1}b \\ 0 \end{pmatrix}$  and  $Y = \begin{pmatrix} B^{-1} \\ 0 \end{pmatrix}$  is a feasible solution

of the foregoing problem provided that  $(\mathbf{B}^{-1}\mathbf{b}, \mathbf{B}^{-1}) \succ \mathbf{0}$ .

b. Show that the simplex method with the lexicographic exiting rule of Section 4.6 generates the sequence  $(\mathbf{x}_1, \mathbf{Y}_1)$ ,  $(\mathbf{x}_2, \mathbf{Y}_2)$  ..., where  $(\mathbf{c}\mathbf{x}_{j-1}, \mathbf{c}\mathbf{Y}_{j-1}) - (\mathbf{c}\mathbf{x}_j, \mathbf{c}\mathbf{Y}_j) \succ \mathbf{0}$  for all *j*. Interpret this fact emphasizing the relationship between the bases generated by the simplex method and the foregoing problem.

[4.47] Consider the following problem:

$$\begin{array}{rcl} \text{Minimize} & \mathbf{cx} \\ \text{subject to} & \mathbf{Ax} &= \mathbf{b} \\ & \mathbf{x} &\geq \mathbf{0}. \end{array}$$

Assume that the first *m* columns of **A** form the identity and assume that  $\mathbf{b} \ge \mathbf{0}$ . Given a basis **B**, the corresponding feasible solution is nondegenerate if  $\mathbf{B}^{-1}\mathbf{b} > \mathbf{0}$ . Consider the following *perturbation procedure* of Charnes. Replace **b** by  $\mathbf{b} + \sum_{j=1}^{m} \mathbf{a}_{j} \varepsilon^{j}$  where  $\varepsilon$  is a very small positive number. Now, suppose that we have a basis **B**, where  $\mathbf{B}^{-1}(\mathbf{b} + \sum_{j=1}^{m} \mathbf{a}_{j} \varepsilon^{j}) = \overline{\mathbf{b}} + \sum_{j=1}^{m} \mathbf{y}_{j} \varepsilon^{j} > \mathbf{0}$ . Suppose that  $x_{k}$  is chosen to enter the basis and the following minimum ratio test is used:

$$\min_{1\leq i\leq m} \left\{ \frac{\overline{b_i} + \sum\limits_{j=1}^m y_{ij}\varepsilon^j}{y_{ik}} : y_{ik} > 0 \right\}.$$

- a. Show that the minimum ratio occurs at a unique index r for a sufficiently small  $\varepsilon$ . Show that the method of finding this index is precisely the rule of Section 4.6.
- b. Show that the new right-hand-side after pivoting is positive and that the objective function strictly improves even in the presence of degeneracy in the original problem.
- c. Show that cycling will not occur if the rule in Part (a) is adopted. Interpret this in terms of the perturbed problem.
- d. Show that all the computations can be carried out without explicitly replacing the right-hand-side with  $\mathbf{b} + \sum_{j=1}^{m} \mathbf{a}_{j} \varepsilon^{j}$  and without explicitly assigning a value to  $\varepsilon$ .

**[4.48]** Consider an initial tableau for a maximization linear programming problem in the following form, where **B** is a  $2 \times 2$  nonsingular matrix,  $\mathbf{c}_B$  is a 2-vector, and *n* is even:

	z	x _l	<i>x</i> ₂	<i>x</i> ₃	<i>x</i> ₄	$x_5$	<i>x</i> ₆	<b>x</b> 7	<i>x</i> 8	 $x_{n+1}$	$x_{n+2}$	RHS
z	1	0	0	-c	В	-c _B (1	( + <b>B</b> )	$-c_B(1 +$	$\mathbf{B} + \mathbf{B}^2$ )	 $-\mathbf{c}_B(\mathbf{I} + \mathbf{B} + \mathbf{B})$	$\mathbf{p}^2 + \cdots + \mathbf{B}^{\frac{n}{2}-1}$	0
x	0	1	0	B		<b>B</b> ²		-3		n	0	
<i>x</i> ₂	0	0	1	Б	R.	B.	 В	2	0			

Furthermore, suppose that

$$\mathbf{B}^{\frac{n}{2}+1} = \mathbf{I}$$
 and  $-\mathbf{c}_{B}(\mathbf{I} + \mathbf{B} + \mathbf{B}^{2} + \dots + \mathbf{B}^{\frac{n}{2}}) = (0, 0).$ 

- (a) Display the form of the tableau for the cases when the basic variables are selected as (i)  $\{x_3, x_4\}$ ; (ii)  $\{x_5, x_6\}$ , and finally, (iii)  $\{x_{n+1}, x_{n+2}\}$ . In each case, verify that the updated tableau is a (block-wise) permutation of the columns of the initial tableau.
- (b) Explain how the phenomenon observed in Part a can lead to an instance where the above linear program would cycle, starting and ending at the basic feasible solution displayed above.
- (c) Illustrate Part b using n = 8,  $c_B = (1/2, -7/20)$ .

$$\mathbf{B} = \begin{bmatrix} \frac{\sqrt{5}}{2} - 1 & \left(\frac{5}{12}\right)\sqrt{5} & -\frac{5}{2} \\ \frac{3}{5} & \frac{1}{2} \end{bmatrix},$$

and with the simplex cycle proceeding through the following closed loop of bases:  $\{x_1, x_2\}, \{x_2, x_3\}, \{x_3, x_4\}, \{x_4, x_5\}, \{x_5, x_6\}, ..., \{x_9, x_{10}\}, \{x_1, x_{10}\},$  and back to  $\{x_1, x_2\}$ .

## NOTES AND REFERENCES

- 1. The use of artificial variables to obtain a starting basic feasible solution was first published by Dantzig [1951a].
- 2. The single artificial variable technique of Section 4.5 can be viewed as the dual of a similar technique that adds a new row to obtain a starting basic dual feasible solution. The latter is discussed in Section 6.6. Computational results appear in Wolfe and Cutler [1963].
- 3. A general Phase I method in which the sum of infeasibilities is reduced without regard to the feasibility of individual variables has been suggested by Maros [1986].
- 4. The cycling example of Section 4.6 is due to Beale [1955]. The proof of the cycling prevention rule via lexicographic ordering was published by Dantzig, Orden, and Wolfe [1955]. The cycling prevention rule can also be interpreted as a perturbation technique, as briefly described in Exercise 4.47. This technique was independently devised by Charnes [1952].
- 5. Bland's cycling prevention rule [1977] is simple and elegant, although computationally unattractive. The notion of stages and an example of a network structured linear program for which Bland's rule admits stalling has been provided by Cunningham [1979]. The term "affirmative action" for entering variable selection strategies is from Fathi and Tovey [1986]. For stalling prevention in network flow problems using Dantzig's entering variable choice and the lexicographic cycling prevention rule, see Orlin [1985]. Marshall and Suurballe [1969] show that the smallest examples that can exhibit cycling have m = 2, n = 6,  $(n - m) \ge 3$ , and cycle length equal to 6. Related results for network structured problems are studied by Cunningham [1979]. For a practical anticycling rule, see Gill et al. [1988]. Hall and McKinnon [2004] have shown, however, that this technique does not obviate cycling, using a class of simple examples. The LIFO (last-in-first-out) type of anticycling rule has been proposed by Zhang [1991], who also develops a wide class of cycling prevention rules that uphold certain consistent and well-preserved orderings of variable indices within the pivot rule.
- 6. The cycling examples based on a *permutation structure* as explained in Section 4.6 are due to Zornig [2008] (Exercise 4.48 provides some details of this concept based on this paper). Also, see Zornig [2006] for a discussion on constructing cycling examples using Dantzig's entry rule and the steepest edge entry rule (see Chapter 5) based on direct algebraic pivoting relationships. Lee [1997] illustrates the geometry in the requirement space (see Chapter 2) for the dual (see Chapter 6) to Hoffman's [1953] example of cycling. In fact, Hoffman's [1953] example

also conforms to the abovementioned permutation structure. Furthermore, Avis et al. [2008] discuss the *geometry of cycling* from the viewpoint of the sequence of bases for the dual problem (see Chapter 6 and Exercise 6.75) that correspond to the closed cyclic loop of bases in a given (primal) problem. This viewpoint also affords a mechanism for constructing examples that exhibit the phenomenon of cycling.

- 7. Exercise 4.43 addresses the notion of *equivalent weights* for preemptive priority multiple objective programs, as discussed in Sherali and Soyster [1983a] and in Sherali [1982].
- 8. Exercise 4.45 states the basic result of Murty [1968] used for ranking extreme points of polytopes. An alternative ranking technique appears in Sherali and Dickey [1986]. For the special case of ranking vertices of an assignment polytope, see Bazaraa and Sherali [1981]. Also, for related work on enumerating all vertices of polytopes, see Mattheiss [1973] and Mattheiss and Rubin [1980].

This page intentionally left blank

# FIVE: SPECIAL SIMPLEX IMPLEMENTATIONS AND OPTIMALITY CONDITIONS

In this chapter we describe some special implementations of the simplex procedure or slight modifications of it. The formats considered here will prove advantageous in later chapters. The revised simplex method, which proceeds through the same steps as the simplex method but keeps all pertinent information in a smaller array, is described in Section 5.1. Numerically stable forms of this method are also discussed. In Section 5.2 we describe a slight modification of the simplex method for dealing implicitly with lower and upper bounds on the variables without increasing the size of the basis. The remainder of the chapter is devoted to some geometric aspects of the simplex method. In particular, Farkas' Lemma and the Karush–Kuhn–Tucker optimality conditions are discussed.

# 5.1 THE REVISED SIMPLEX METHOD

The *revised simplex* method is a systematic procedure for implementing the steps of the simplex method using a smaller array, thus saving storage space. Let us begin by reviewing the steps of the simplex method.

# Steps of the Simplex Method (Minimization Problem)

Suppose that we are given a basic feasible solution with basis **B** (and basis inverse  $\mathbf{B}^{-1}$ ). Then:

- 1. The basic feasible solution is given by  $\mathbf{x}_B = \mathbf{B}^{-1}\mathbf{b} = \overline{\mathbf{b}}$  and  $\mathbf{x}_N = \mathbf{0}$ . The objective  $z = \mathbf{c}_B \mathbf{B}^{-1} \mathbf{b} = \mathbf{c}_B \overline{\mathbf{b}}$ .
- 2. Calculate the simplex multipliers  $\mathbf{w} = \mathbf{c}_B \mathbf{B}^{-1}$ . For each nonbasic variable, calculate  $z_j c_j = \mathbf{c}_B \mathbf{B}^{-1} \mathbf{a}_j c_j = \mathbf{w} \mathbf{a}_j c_j$ . Let  $z_k c_k = \max \lim_{k \to \infty} z_j c_j$ . If  $z_k c_k \leq 0$ , then stop; the current solution is optimal. Otherwise, go to Step 3.
- 3. Calculate  $\mathbf{y}_k = \mathbf{B}^{-1}\mathbf{a}_k$ . If  $\mathbf{y}_k \leq \mathbf{0}$ , then stop; the optimal objective value is unbounded. Otherwise, determine the index of the variable  $x_{B_r}$  leaving the basis as follows:

$$\frac{\overline{b}_r}{y_{rk}} = \min_{1 \le i \le m} \left\{ \frac{\overline{b}_i}{y_{ik}} : y_{ik} > 0 \right\}.$$

Update **B** by replacing  $\mathbf{a}_{B_r}$  with  $\mathbf{a}_k$  and return to Step 1.

Examining the preceding steps, it becomes clear that the simplex method can be executed using a smaller array. Suppose that we have a basic feasible solution with a known  $\mathbf{B}^{-1}$ . The following array is constructed where  $\mathbf{w} = \mathbf{c}_B \mathbf{B}^{-1}$ and  $\mathbf{\overline{b}} = \mathbf{B}^{-1}\mathbf{b}$ :

BASIS INVERSE	RHS
w	c _B b
<b>B</b> ⁻¹	b

Note that the foregoing tableau, called the *revised simplex tableau*, is also present in the usual simplex tableau, provided that we start with the BASIS INVERSE section having a zero vector in the objective row and an identity matrix in the other rows. (This may correspond to the slack variables, if available as a starting basis, or may simply be a section of this type maintained for bookkeeping purposes.) The RHS is the usual tableau right-hand-side. Now, imagine that we are performing the simplex algorithm on the entire tableau, but we are keeping hidden all but this array and any other required information. Hence, only the "exposed" information is explicitly calculated. The first piece of information that we need to see is the set of  $(z_j - c_j)$ -values. Since **w** is known, these values can be explicitly calculated as in Step 2 to check for optimality. Suppose that  $z_k - c_k > 0$ . Then we wish to examine the updated column of  $x_k$ . Using  $\mathbf{B}^{-1}$ , we may compute  $\mathbf{y}_k = \mathbf{B}^{-1}\mathbf{a}_k$ . If  $\mathbf{y}_k \leq \mathbf{0}$ , we stop with the indication that the optimal objective value is unbounded. Otherwise, the updated column of  $x_k$  can be appended to the revised simplex tableau as shown, while the rest of the tableau is still kept "hidden."

BASIS INVERSE	RHS	$x_k$
w	c _B b	$z_k - c_k$
	$\overline{b}_{l}$	$y_{1k}$
	$\overline{b}_2$	<i>Y</i> 2 <i>k</i>
	÷	:
$\mathbf{B}^{-1}$	$\overline{b}_r$	(y _{rk} )
	:	:
	b _m	Y _{mk}

The index r of Step 3 can now be calculated by the usual minimum ratio test. More importantly, pivoting at  $y_{rk}$  gives as usual the new values of w,  $\mathbf{B}^{-1}$ ,  $\mathbf{\bar{b}}$ , and  $\mathbf{c}_B \mathbf{\bar{b}}$ , and the process is repeated. We leave it as an exercise to the reader to rigorously verify that pivoting indeed updates the  $(m + 1) \times (m + 1)$  revised simplex tableau.

The revised simplex method converges in a finite number of steps provided that a cycling-prevention rule is adopted as discussed in Chapter 4. This is obvious since the revised simplex method performs exactly the same steps as the simplex method, with the exception that only a part of the tableau is explicitly maintained and other information is generated only as required. The following is a summary of the revised simplex method.

# Summary of the Revised Simplex Method in Tableau Format (Minimization Problem)

# INITIALIZATION STEP

Find an initial basic feasible solution with basis inverse  $\mathbf{B}^{-1}$ . Calculate  $\mathbf{w} = \mathbf{c}_B \mathbf{B}^{-1}$ ,  $\mathbf{\bar{b}} = \mathbf{B}^{-1} \mathbf{b}$ , and form the following array (revised simplex tableau):

<b>BASIS INVERSE</b>	RHS
w	c _B b
$\mathbf{B}^{-1}$	b

#### MAIN STEP

For each nonbasic variable, calculate  $z_j - c_j = \mathbf{w}\mathbf{a}_j - c_j$ . Let  $z_k - c_k = \max \lim z_j - c_j$ . If  $z_k - c_k \leq 0$ , stop; the current basic feasible solution is optimal. Otherwise, calculate  $\mathbf{y}_k = \mathbf{B}^{-1}\mathbf{a}_k$ . If  $\mathbf{y}_k \leq \mathbf{0}$ , stop; the optimal objective value is unbounded. If  $\mathbf{y}_k \leq \mathbf{0}$ , insert the column  $\left[\frac{z_k - c_k}{\mathbf{y}_k}\right]$  to the right of the tableau as follows:

BASIS INVERSE	RHS	$x_k$
w	c _B b	$z_k - c_k$
$\mathbf{B}^{-1}$	b	$\mathbf{y}_k$

Determine the index r via the standard minimum ratio test:

$$\frac{\overline{b_r}}{y_{rk}} = \min_{1 \le i \le m} \left\{ \frac{\overline{b_i}}{y_{ik}} : y_{ik} > 0 \right\}$$

Pivot at  $y_{rk}$ . This updates the tableau. Repeat the main step.

#### Example 5.1

Introduce the slack variables  $x_7$ ,  $x_8$ , and  $x_9$ . The initial basis is  $\mathbf{B} = [\mathbf{a}_7, \mathbf{a}_8, \mathbf{a}_9] = \mathbf{I}_3$ . Also,  $\mathbf{w} = \mathbf{c}_B \mathbf{B}^{-1} = (0, 0, 0)$  and  $\overline{\mathbf{b}} = \mathbf{b}$ .

# **Iteration 1**

	BAS	RHS		
Ζ	0	0	0	0
$x_7$	1	0	0	6
$x_8$	0	1	0	4
<i>x</i> 9	0	0	1	4

Here,  $\mathbf{w} = (0, 0, 0)$ . Noting that  $z_j - c_j = \mathbf{w} \mathbf{a}_j - c_j$ , we get

$$z_1 - c_1 = 1$$
,  $z_2 - c_2 = 2$ ,  $z_3 - c_3 = -1$ 

$$z_4 - c_4 = 1$$
,  $z_5 - c_5 = 4$ ,  $z_6 - c_6 = -2$ .

Therefore, k = 5 and  $x_5$  enters the basis:

$$\mathbf{y}_5 = \mathbf{B}^{-1}\mathbf{a}_5 = \begin{bmatrix} 1 & 0 & 0 \\ 0 & 1 & 0 \\ 0 & 0 & 1 \end{bmatrix} \begin{bmatrix} 1 \\ 0 \\ 2 \end{bmatrix} = \begin{bmatrix} 1 \\ 0 \\ 2 \end{bmatrix}.$$

Insert the vector

$$\begin{bmatrix} \frac{z_5 - c_5}{\mathbf{y}_5} \end{bmatrix} = \begin{bmatrix} 4\\1\\0\\2 \end{bmatrix}$$

to the right of the tableau and pivot at  $y_{35} = 2$ .

	BA	SIS INV	ERSE	RHS	$x_5$
z	0	0	0	0	4
<i>x</i> ₇	1	0	0	6	1
<i>x</i> 8	0	1	0	4	0
x ₈ x9	0	0	1	4	(2)
	BA	sis inv	ERSE	RHS	<u> </u>
z	0	0	-2	-8	
$x_7$	1	0	-1/2	4	
$x_8$	0	1	0	4	
x ₈ x ₅	0	0	1/2	2	

#### **Iteration 2**

Now, 
$$\mathbf{w} = (0, 0, -2)$$
. Noting that  $z_j - c_j = \mathbf{w}\mathbf{a}_j - c_j$ , we get  
 $z_1 - c_1 = 1$ ,  $z_2 - c_2 = 2$ ,  $z_3 - c_3 = -3$ ,  
 $z_4 - c_4 = -1$ ,  $z_6 - c_6 = -4$ ,

$$z_9 - c_9 = -2.$$

Therefore, k = 2 and  $x_2$  enters the basis:

$$\mathbf{y}_{2} = \mathbf{B}^{-1}\mathbf{a}_{2} = \begin{bmatrix} 1 & 0 & -1/2 \\ 0 & 1 & 0 \\ 0 & 0 & 1/2 \end{bmatrix} \begin{bmatrix} 1 \\ -1 \\ 0 \end{bmatrix} = \begin{bmatrix} 1 \\ -1 \\ 0 \end{bmatrix}.$$

Insert the vector

$$\begin{bmatrix} \frac{z_2 - c_2}{\mathbf{y}_2} \end{bmatrix} = \begin{bmatrix} 2\\1\\-1\\0 \end{bmatrix}$$

to the right of the tableau and pivot at  $y_{12}$ .

	BA	SIS INV	ERSE	RHS	x
Ζ	0	0	-2	-8	2
<i>x</i> ₇	1	0	-1/2	4	
<i>x</i> 8	0	1	0	4	-1
$x_5$	0	0	1/2	2	0

	BAS	RHS		
z	-2	0	-1	-16
<i>x</i> ₂	1	0	-1/2	4
$x_8$	1	1	-1/2	8
$x_5$	0	0	1/2	2

#### **Iteration 3**

We now have  $\mathbf{w} = (-2, 0, -1)$ . Noting that  $z_j - c_j = \mathbf{w} \mathbf{a}_j - c_j$ , we get

$$z_1 - c_1 = -1$$
,  $z_3 - c_3 = -4$ ,  $z_4 - c_4 = -2$ ,  
 $z_6 - c_6 = -5$ ,  $z_9 - c_9 = -1$ .

Since  $z_j - c_j \le 0$  for all nonbasic variables ( $x_7$  just left the basis and so  $z_7 - c_7 < 0$ ), we stop; the basic feasible solution of the foregoing tableau is optimal.

#### **Comparison Between the Simplex and the Revised Simplex Methods**

It may be helpful to give a brief comparison between the simplex and the revised simplex methods. For the revised method, we need an  $(m + 1) \times (m + 1)$  array as opposed to an  $(m + 1) \times (n + 1)$  array for the simplex method. If n is significantly larger than m, this would result in a substantial saving in computer core storage. The number of multiplications (division is considered a multiplication) and

additions (subtraction is considered an addition) per iteration of both procedures are given in Table 5.1. In Exercise 5.6 we ask the reader to verify the validity of the entries of the table.

From Table 5.1 we see that the number of operations required during an iteration of the simplex method is slightly less than those required for the revised simplex method. Note, however, that most practical problems are sparse, that is, the *density d* of nonzero elements (number of nonzero elements divided by the total number of elements) in the constraint matrix is usually small (in many cases  $d \leq$ 0.05). The revised simplex method can take advantage of this situation while calculating  $z_i - c_i$ . Note that  $z_i = \mathbf{w} \mathbf{a}_i$  and we can skip zero elements of  $\mathbf{a}_i$ while performing the calculation  $\mathbf{w}\mathbf{a}_{j} = \sum_{i=1}^{m} w_{i}a_{ij}$ . Therefore, the number of operations in the revised simplex method for calculating the  $(z_i - c_i)$ -values (this is called the *pricing step*) is given by d times the entries of Table 5.1, substantially reducing the total number of operations. (At the end of this section, we also discuss a partial pricing strategy whereby the  $(z_i - c_i)$ -values are computed at each iteration for only a selected set of nonbasic variables, thus considerably saving on computational effort.) While pivoting, for both the simplex and the revised simplex methods, no operations are skipped because the current tableaux usually fill quickly with nonzero entries, even if the original constraint matrix was sparse. (However, see the section on Implementation Remarks and the Notes and References section on preserving sparsity in a factored-form implementation of the revised simplex method.)

Empirically, it is often suggested that on the average in most instances, the simplex method requires roughly on the order of m to 3m iterations. (However, it has also been suggested that the number of iterations is often proportional to n or even  $\log_2 n$ .) Examining Table 5.1, since the number of operations per iteration is of order O(mn) (that is, it is bounded from above by some constant times mn), the average empirical complexity of the simplex method is  $O(m^2n)$ . However, sparsity is usually present and is exploited in simplex implementations. This is done by storing data in *packed form* (in which only nonzeros are stored with appropriate pointers and are alone used in arithmetic calculations), as well as

		OPERATION			
METHOD		PIVOTING	PRICING	TOTAL	
Simplex	Multipli- cations	(m+1)(n-m+1)	-	m(n-m)+n+1	
-	Additions	m(n-m+1)		m(n-m+1)	
Revised	Multipli cations	$(m+1)^2$	m(n - m)	$m(n-m)+(m+1)^2$	
Simplex	Additions	<i>m</i> ( <i>m</i> + 1)	m(n-m)	m(n+1)	

Table 5.1. Comparison of the Simplex and the Revised Simplex Methods

by maintaining the basis in factored form, as we shall see shortly. Because of this, a regression equation of the form  $Km^{\alpha}nd^{\beta}$ , where  $\alpha \approx 1.25$  –2.5 and  $\beta \approx 0.33$ , usually provides a better fit for overall computational effort.

To summarize, if *n* is significantly larger than *m* and if the density *d* is small, the computational effort of the revised simplex method is significantly smaller than that of the simplex method. Also, in the revised simplex method, the use of the original data for calculating the  $(z_j - c_j)$ -values (pricing) and the updated column  $y_k$  tends to reduce the cumulative round-off error.

#### **Product Form of the Inverse**

We now discuss another implementation of the revised simplex method where the inverse of the basis is stored as the product of elementary matrices. (An *elementary matrix* is a square matrix that differs from the identity in only one row or one column.) For sparse problems, this leads to fewer storage and computational burdens, and it provides greater numerical stability by reducing accumulated round-off errors. Although we describe next a more efficient alternative implementation scheme based on an LU factorization of the basis that is popularly used in practice, the present discussion is relevant because it lays the conceptual foundation of several important constructs and ideas.

Consider a basis **B** composed of the columns  $\mathbf{a}_{B_1}$ ,  $\mathbf{a}_{B_2}$ ,..., $\mathbf{a}_{B_m}$  and suppose that  $\mathbf{B}^{-1}$  is known. Now, suppose that the nonbasic column  $\mathbf{a}_k$  replaces  $\mathbf{a}_{B_r}$ , resulting in the new basis  $\hat{\mathbf{B}}$ . We wish to find  $\hat{\mathbf{B}}^{-1}$  in terms of  $\mathbf{B}^{-1}$ . Noting that  $\mathbf{a}_k = \mathbf{B}\mathbf{y}_k$  and  $\mathbf{a}_{B_i} = \mathbf{B}\mathbf{e}_i$  where  $\mathbf{e}_i$  is a vector of zeros except for 1 at the *i*th position, we have

$$\hat{\mathbf{B}} = (\mathbf{a}_{B_1}, \mathbf{a}_{B_2}, ..., \mathbf{a}_{B_{r-1}}, \mathbf{a}_k, \mathbf{a}_{B_{r+1}}, ..., \mathbf{a}_{B_m}) = (\mathbf{B}\mathbf{e}_1, \mathbf{B}\mathbf{e}_2, ..., \mathbf{B}\mathbf{e}_{r-1}, \mathbf{B}\mathbf{y}_k, \mathbf{B}\mathbf{e}_{r+1}, ..., \mathbf{B}\mathbf{e}_m) = \mathbf{B}\mathbf{T},$$

where **T** is the identity with the *r*th column replaced by  $\mathbf{y}_k$ . The inverse of **T**, which we shall denote by **E**, is given as follows:

$$\mathbf{E} = \begin{bmatrix} \mathbf{I} & -y_{1k} / y_{rk} & \mathbf{0} \\ & -y_{2k} / y_{rk} & \mathbf{0} \\ & \vdots & \\ \hline \mathbf{0} & \mathbf{0} & \cdots & \mathbf{0} & 1 / y_{rk} & \mathbf{0} & \cdots & \mathbf{0} \\ \hline \mathbf{0} & \vdots & \mathbf{I} \\ & & -y_{mk} / y_{rk} & \mathbf{I} \end{bmatrix} \leftarrow r \text{th row.}$$

Therefore,  $\hat{\mathbf{B}}^{-1} = \mathbf{T}^{-1}\mathbf{B}^{-1} = \mathbf{E}\mathbf{B}^{-1}$  where the elementary matrix  $\mathbf{E}$  is specified above. To summarize, the basis inverse at a new iteration can be obtained by premultiplying the basis inverse at the previous iteration by an elementary matrix  $\mathbf{E}$ . Needless to say, only the nonidentity column  $\mathbf{g}$ , known as the *eta vector*, and its position *r* need be stored to specify  $\mathbf{E}$ .

Let the basis  $\mathbf{B}_1$  at the first iteration be the identity I. Then the basis inverse  $\mathbf{B}_2^{-1}$  at Iteration 2 is  $\mathbf{B}_2^{-1} = \mathbf{E}_1 \mathbf{B}_1^{-1} = \mathbf{E}_1 \mathbf{I} = \mathbf{E}_1$ , where  $\mathbf{E}_1$  is the elementary matrix corresponding to the first iteration. Similarly,  $\mathbf{B}_3^{-1} = \mathbf{E}_2 \mathbf{B}_2^{-1} = \mathbf{E}_2 \mathbf{E}_1$ , and in general,

$$\mathbf{B}_t^{-1} = \mathbf{E}_{t-1} \mathbf{E}_{t-2} \cdots \mathbf{E}_2 \mathbf{E}_1.$$
 (5.1)

Equation (5.1), which specifies the basis inverse as the product of elementary matrices through their associated eta vectors, is called the *product form of the inverse*. Using this form, all the steps of the simplex method can be performed without pivoting. First, it will be helpful to elaborate on multiplying a vector by an elementary matrix.

#### POSTMULTIPLYING

Let **E** be an elementary matrix with its nonidentity column **g** appearing at the *r*th position. Let **c** be a row vector. Then  $\mathbf{position} = \mathbf{r}$ 

$$\mathbf{cE} = (c_1, c_2, ..., c_m) \begin{bmatrix} 1 & 0 & \cdots & g_1 & \cdots & 0 \\ 0 & 1 & \cdots & g_2 & \cdots & 0 \\ \vdots & \vdots & \vdots & \vdots & \vdots \\ 0 & 0 & \cdots & g_m & \cdots & 1 \end{bmatrix}$$

$$= \left(c_1, c_2, ..., c_{r-1}, \sum_{i=1}^m c_i g_i, c_{r+1}, ..., c_m\right)$$

$$= (c_1, c_2, ..., c_{r-1}, \mathbf{cg}, c_{r+1}, ..., c_m).$$
(5.2)

In other words, cE is equal to c except that the *r*th component is replaced by cg.

#### PREMULTIPLYING

Let a be an *m*-vector. Then

$$\mathbf{E}\mathbf{a} = \begin{bmatrix} 1 & \cdots & g_1 & \cdots & 0\\ \vdots & \vdots & \vdots & \vdots\\ 0 & \cdots & g_r & \cdots & 0\\ \vdots & \vdots & \vdots & \vdots\\ 0 & \cdots & g_m & \cdots & 1 \end{bmatrix} \begin{bmatrix} a_1\\ \vdots\\ a_r\\ \vdots\\ a_m \end{bmatrix}$$

$$= \begin{bmatrix} a_{1} + g_{1}a_{r} \\ \vdots \\ g_{r}a_{r} \\ \vdots \\ a_{m} + g_{m}a_{r} \end{bmatrix} = \begin{bmatrix} a_{1} \\ \vdots \\ 0 \\ \vdots \\ a_{m} \end{bmatrix} + a_{r} \begin{bmatrix} g_{1} \\ \vdots \\ g_{r} \\ \vdots \\ g_{m} \end{bmatrix}.$$

$$\mathbf{E}\mathbf{a} = \hat{\mathbf{a}} + a_{n}\mathbf{g} \qquad (1)$$

In other words,

$$\mathbf{E}\mathbf{a} = \hat{\mathbf{a}} + a_r \mathbf{g} \tag{5.3}$$

where  $\hat{\mathbf{a}}$  is equal to  $\mathbf{a}$  except that the *r*th component  $a_r$  is replaced by zero.

With the foregoing formulas for postmultiplying and premultiplying a vector by an elementary matrix, the revised simplex method can be executed without pivoting. The following discussion elaborates on the simplex calculations.

# COMPUTING THE SIMPLEX MULTIPLIER VECTOR $\mathbf{w} = \mathbf{c}_B \mathbf{B}^{-1}$

At iteration t we wish to calculate the vector w. Note that

$$\mathbf{w} = \mathbf{c}_B \mathbf{B}_t^{-1} = \mathbf{c}_B \mathbf{E}_{t-1} \mathbf{E}_{t-2} \cdots \mathbf{E}_2 \mathbf{E}_1.$$

Computing w can be iteratively performed as follows. First compute  $\mathbf{c}_B \mathbf{E}_{t-1}$  according to Equation (5.2). Then apply Equation (5.2) to calculate  $(\mathbf{c}_B \mathbf{E}_{t-1})\mathbf{E}_{t-2}$ , and so forth. This backward transformation process is sometimes referred to as a *BTRAN process*. After w is computed, we can calculate  $z_j - c_j = \mathbf{wa}_j - c_j$  for the nonbasic variables. From this we either stop or decide to introduce a nonbasic variable  $x_k$ .

# COMPUTING THE UPDATED COLUMN $\mathbf{y}_k$ AND THE RIGHT-HAND-SIDE $\overline{\mathbf{b}}$

If  $x_k$  is to enter the basis at iteration t, then  $y_k$  is calculated as follows:

$$\mathbf{y}_k = \mathbf{B}_t^{-1} \mathbf{a}_k = \mathbf{E}_{t-1} \mathbf{E}_{t-2} \cdots \mathbf{E}_2 \mathbf{E}_1 \mathbf{a}_k.$$

This computation can be executed by successively applying Equation (5.3) in the order  $\mathbf{E}_1, \mathbf{E}_2, ..., \mathbf{E}_{t-1}$ . This forward transformation process is sometimes referred to as an *FTRAN process*. If  $\mathbf{y}_k \leq \mathbf{0}$ , we stop with the conclusion that the optimal objective value is unbounded. Otherwise, the usual minimum ratio test determines the index *r* of the variable  $x_{B_r}$  that leaves the basis. Thus,  $x_k$  enters and  $x_{B_r}$  leaves the basis. A new elementary matrix  $\mathbf{E}_t$  is generated where the nonidentity column **g** is given by:

$$\begin{bmatrix} -y_{1k} / y_{rk} \\ \vdots \\ 1 / y_{rk} \\ \vdots \\ -y_{mk} / y_{rk} \end{bmatrix}$$

and appears at position r. The new right-hand-side is given by

$$\mathbf{B}_{t+1}^{-1}\mathbf{b} = \mathbf{E}_t \mathbf{B}_t^{-1}\mathbf{b}.$$

Since  $\mathbf{B}_t^{-1}\mathbf{b}$  is known from the last iteration, then a single application of Equation (5.3) updates the right-hand-side vector  $\mathbf{\overline{b}}$ .

# UPDATING THE BASIS INVERSE

The basis inverse is updated by generating  $\mathbf{E}_t$ , as discussed previously. It is worthwhile to note that the number of elementary matrices required to represent the basis inverse increases by 1 at each iteration. If this number becomes large, it would be necessary to reinvert the basis and represent it as the product of *m* elementary matrices (see Exercise 5.9). It is emphasized that each elementary matrix is completely described by its nonidentity column and its position. Therefore, an elementary matrix  $\mathbf{E}$  could be stored as  $\begin{bmatrix} \mathbf{g} \\ r \end{bmatrix}$  where  $\mathbf{g}$  is the nonidentity column and *r* is its position.

# Example 5.2

Introduce the slack variables  $x_4$ ,  $x_5$ , and  $x_6$ . The original basis consists of  $x_4$ ,  $x_5$ , and  $x_6$ .

## **Iteration 1**

$$\mathbf{\overline{b}} = \begin{bmatrix} 4\\6\\5 \end{bmatrix},$$

$$\mathbf{x}_B = \begin{bmatrix} x_{B_1}\\x_{B_2}\\x_{B_3} \end{bmatrix} = \begin{bmatrix} x_4\\x_5\\x_6 \end{bmatrix} = \begin{bmatrix} 4\\6\\5 \end{bmatrix}, \qquad \mathbf{x}_N = \begin{bmatrix} x_1\\x_2\\x_3 \end{bmatrix} = \begin{bmatrix} 0\\0\\0 \end{bmatrix},$$

$$z = 0,$$

$$\mathbf{w} = \mathbf{c}_B = (0, 0, 0).$$

Note that  $z_j - c_j = \mathbf{w}\mathbf{a}_j - c_j$ . Therefore,  $z_1 - c_1 = 1, \ z_2 - c_2 = 2, \ z_3 - c_3 = -1.$ 

Thus, k = 2 and  $x_2$  enters the basis:

$$\mathbf{y}_2 = \mathbf{a}_2 = \begin{bmatrix} 1\\2\\1 \end{bmatrix}$$

Here,  $x_{B_r}$  leaves the basis where r is determined by

minimum 
$$\left\{\frac{\overline{b_1}}{y_{12}}, \frac{\overline{b_2}}{y_{22}}, \frac{\overline{b_3}}{y_{32}}\right\} = \min \left\{\frac{4}{1}, \frac{6}{2}, \frac{5}{1}\right\} = 3.$$

Therefore, r = 2, that is,  $x_{B_2} = x_5$  leaves the basis and  $x_2$  enters the basis. The nonidentity column of  $E_1$  is given by

$$\mathbf{g} = \begin{bmatrix} -y_{12}/y_{22} \\ 1/y_{22} \\ -y_{32}/y_{22} \end{bmatrix} = \begin{bmatrix} -1/2 \\ 1/2 \\ -1/2 \end{bmatrix}$$
$$\begin{bmatrix} \mathbf{g} \\ 2 \end{bmatrix}.$$

and  $\mathbf{E}_1$  is represented by  $\begin{bmatrix} \mathbf{g} \\ 2 \end{bmatrix}$ 

# **Iteration 2**

Update  $\overline{\mathbf{b}}$ . Noting Equation (5.3), we have

$$\overline{\mathbf{b}} = \mathbf{E}_{1} \begin{bmatrix} 4\\6\\5 \end{bmatrix} = \begin{bmatrix} 4\\0\\5 \end{bmatrix} + 6 \begin{bmatrix} -1/2\\1/2\\-1/2 \end{bmatrix} = \begin{bmatrix} 1\\3\\2 \end{bmatrix},$$
$$\mathbf{x}_{B} = \begin{bmatrix} x_{B_{1}}\\x_{B_{2}}\\x_{B_{3}} \end{bmatrix} = \begin{bmatrix} x_{4}\\x_{2}\\x_{6} \end{bmatrix} = \begin{bmatrix} 1\\3\\2 \end{bmatrix}, \qquad \mathbf{x}_{N} = \begin{bmatrix} x_{1}\\x_{5}\\x_{3} \end{bmatrix} = \begin{bmatrix} 0\\0\\0 \end{bmatrix},$$
$$z = 0 - \overline{b}_{2}(z_{2} - c_{2}) = -6,$$
$$\mathbf{w} = \mathbf{c}_{B} \mathbf{E}_{1} = (0, -2, 0)\mathbf{E}_{1}.$$

Noting Equation (5.2), then  $\mathbf{w} = (0, -1, 0)$ . Note that  $z_j - c_j = \mathbf{w}\mathbf{a}_j - c_j$ . Therefore,

$$z_1 - c_1 = 2, \quad z_3 - c_3 = 1.$$

Thus, k = 1 and  $x_1$  enters the basis. Noting Equation (5.3),

$$\mathbf{y}_1 = \mathbf{E}_1 \mathbf{a}_1 = \mathbf{E}_1 \begin{bmatrix} 1\\-1\\2 \end{bmatrix} = \begin{bmatrix} 1\\0\\2 \end{bmatrix} - \begin{bmatrix} -1/2\\1/2\\-1/2 \end{bmatrix} = \begin{bmatrix} 3/2\\-1/2\\5/2 \end{bmatrix}.$$

Then,  $x_{B_r}$  leaves the basis where r is determined by

minimum 
$$\left\{\frac{\overline{b_1}}{y_{11}}, \frac{\overline{b_3}}{y_{31}}\right\} = \min \left\{\frac{1}{3/2}, \frac{2}{5/2}\right\} = \frac{2}{3}.$$

Therefore, r = 1, that is,  $x_{B_1} = x_4$  leaves and  $x_1$  enters the basis. The nonidentity column of  $\mathbf{E}_2$  is given by

$$\mathbf{g} = \begin{bmatrix} 1/y_{11} \\ -y_{21}/y_{11} \\ -y_{31}/y_{11} \end{bmatrix} = \begin{bmatrix} 2/3 \\ 1/3 \\ -5/3 \end{bmatrix}.$$
  
I by  $\begin{bmatrix} \mathbf{g} \\ 1 \end{bmatrix}.$ 

Also,  $\mathbf{E}_2$  is represented by  $\begin{bmatrix} \mathbf{g} \\ 1 \end{bmatrix}$ .

# **Iteration 3**

Update  $\overline{\mathbf{b}}$ . Noting Equation (5.3), we have

$$\overline{\mathbf{b}} = \mathbf{E}_{2} \begin{bmatrix} 1\\3\\2 \end{bmatrix} = \begin{bmatrix} 0\\3\\2 \end{bmatrix} + 1 \begin{bmatrix} 2/3\\1/3\\-5/3 \end{bmatrix} = \begin{bmatrix} 2/3\\10/3\\1/3 \end{bmatrix},$$
$$\mathbf{x}_{B} = \begin{bmatrix} x_{B_{1}}\\x_{B_{2}}\\x_{B_{3}} \end{bmatrix} = \begin{bmatrix} x_{1}\\x_{2}\\x_{6} \end{bmatrix} = \begin{bmatrix} 2/3\\10/3\\1/3 \end{bmatrix}, \qquad \mathbf{x}_{N} = \begin{bmatrix} x_{4}\\x_{5}\\x_{3} \end{bmatrix} = \begin{bmatrix} 0\\0\\0 \end{bmatrix},$$
$$z = -6 - \overline{b}_{1}(z_{1} - c_{1}) = -22/3,$$
$$\mathbf{w} = \mathbf{c}_{B} \mathbf{E}_{2} \mathbf{E}_{1} = (-1, -2, 0) \mathbf{E}_{2} \mathbf{E}_{1}.$$

Applying Equation (5.2) twice, we get

$$\mathbf{c}_B \mathbf{E}_2 = (-4/3, -2, 0),$$
  
 $\mathbf{w} = (\mathbf{c}_B \mathbf{E}_2) \mathbf{E}_1 = (-4/3, -1/3, 0).$ 

Note that  $z_i - c_j = \mathbf{w} \mathbf{a}_i - c_j$ . Therefore,

$$z_3 - c_3 = -5/3, \quad z_5 - c_5 = -1/3.$$

Since  $z_j - c_j \le 0$  for all nonbasic variables, the optimal solution is at hand. The objective value equals -22/3 and

$$(x_1, x_2, x_3, x_4, x_5, x_6) = (2/3, 10/3, 0, 0, 0, 1/3).$$

#### LU Decomposition or Factorization of the Basis

The product form of the inverse essentially records the history of pivots per formed through a collection of the eta vectors. Although this method is conceptually important and useful, it is computationally somewhat obsolete because it is based on a complete *Gauss–Jordan elimination* technique for solving systems of equations. A more popular technique used by computer packages is the *LU* factorization method, which is based on the more efficient Gaussian triangularization strategy. It derives its name from its use of lower and upper triangular factors of the basis **B**. This method is most useful when the problem is

large-scale and sparse, and it is accurate and numerically stable (round-off errors are controlled and do not tend to accumulate).

In implementing the simplex algorithm, the systems of equations that need to be solved are  $\mathbf{B}\mathbf{x}_B = \mathbf{b}$  and  $\mathbf{w}\mathbf{B} = \mathbf{c}_B$ , and then  $\mathbf{B}\mathbf{y}_k = \mathbf{a}_k$  once an entering variable  $x_k$  is determined. The first of these equations gives the basic variable values. Since the variable values are simply updated at every iteration, it only needs to be solved initially or whenever **B** is periodically refactored from scratch in order to maintain numerical accuracy. The second system computes the simplex multiplier vector **w**, which is used to price the nonbasic variables via the relationship  $z_j - c_j = \mathbf{w}\mathbf{a}_j - c_j$ . Once a variable  $x_k$  having  $z_k - c_k > 0$  has been chosen to enter the basis, its updated column  $\mathbf{y}_k$  needs to be computed. This is done via the third system of equations. The vector  $\mathbf{y}_k$  provides the information on how the basic variables change when  $x_k$  is increased and determines the exiting variable via the minimum ratio test. Hence, a new basis is obtained along with the (possibly) revised basic variable values. This process is then repeated.

Now, if **B** happens to be an upper triangular matrix, say, then the foregoing systems of equations can be solved easily and accurately. The systems  $\mathbf{B}\mathbf{x}_B = \mathbf{b}$  and  $\mathbf{B}\mathbf{y}_k = \mathbf{a}_k$  can be solved by a backward substitution process in which the last component of the solution vector is given directly by the last equation. This is substituted in the next to last equation to obtain the next to last component of the solution vector, and so on. The system  $\mathbf{wB} = \mathbf{c}_B$  can be solved similarly by a forward substitution process in which the components of  $\mathbf{w}$  are obtained sequentially in the order  $w_1, w_2, \dots w_m$ .

On the other hand, if **B** is not (upper) triangular, then it can be made so through a series of row operations. Algebraically, this process can be represented as a premultiplication of **B** by a nonsingular, row-operation transformation matrix **R** such that  $\mathbf{RB} = \mathbf{U}$ , an upper triangular matrix. If this is done, then to solve the system  $\mathbf{By}_k = \mathbf{a}_k$ , we can premultiply both sides by **R** to get  $\mathbf{RBy}_k = \mathbf{Ra}_k$ , that is,  $\mathbf{Uy}_k = \mathbf{a}'_k$ , where  $\mathbf{a}'_k \equiv \mathbf{Ra}_k$ . Hence, the upper triangular system  $\mathbf{Uy}_k = \mathbf{a}'_k$  can now be solved by a backward substitution process. An identical strategy can be used to solve the system  $\mathbf{Bx}_B = \mathbf{b}$ . In order to solve the system  $\mathbf{wB} = \mathbf{c}_B$ , consider the affine transformation  $\mathbf{w} = \mathbf{w}'\mathbf{R}$ . Then the foregoing system becomes  $\mathbf{w}'\mathbf{RB} =$  $\mathbf{c}_B$  or  $\mathbf{w}'\mathbf{U} = \mathbf{c}_B$ , from which  $\mathbf{w}'$  can be obtained via a forward substitution process. Knowing  $\mathbf{w}'$ , we can now compute  $\mathbf{w}$  as  $\mathbf{w}'\mathbf{R}$ . Hence, if the row operations involved are not too computationally intensive and are well conditioned (do not involve divisions by small magnitude numbers, for instance), then the systems of equations can again be solved conveniently and accurately.

Observe that if the row operations required to upper triangularize **B** involve a simple row by row Gaussian reduction process, then **R** would be a lower triangular matrix. In other words, the first row of **B** would be left as is, the second row would have a multiple of the first row added to it in order to zero out the (2, 1) element of **B**, the third row of **B** would have a multiple of the first row and a multiple of the second row added to it in order to zero out the (3, 2)

elements, and so on. In this case, we would have  $\mathbf{B} = \mathbf{R}^{-1} \mathbf{U} \equiv \mathbf{L} \mathbf{U}$ , a product of a lower triangular matrix  $\mathbf{L} \equiv \mathbf{R}^{-1}$  and an upper triangular matrix  $\mathbf{U}$ . Hence, such a factorization is called an **LU** factorization, even in instances when **R** is not lower triangular.

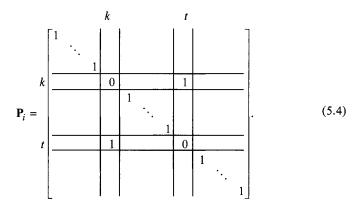
#### **Obtaining the LU Factorization of B**

Typically, in addition to the Gaussian pivots or reductions, we also need to perform permutations of rows in the factorization in order to obtain desirable pivot elements. For example, to begin, we may wish to make that row the first row that has the largest absolute valued coefficient in the first column, so that the Gaussian pivots associated with zeroing out the first column under the (1, 1) element are numerically well conditioned. (Of course, if the starting (1, 1) element in **B** is zero, then some such permutation is imperative.) Hence, the row operation matrix **R** may involve a (row interchange) *permutation matrix* **P**₁ followed by a *Gaussian reduction* or *pivot matrix* **G**₁ used to triangularize the first column (or the first nontriangular column), then possibly another permutation matrix **P**₂ followed by a Gaussian triangularization matrix **G**₂, and so on. Hence, if we use *r* such operations, we will have

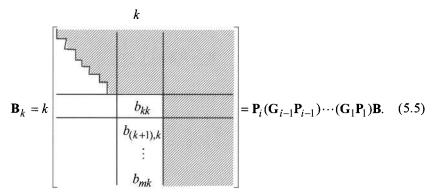
$$\mathbf{R} = (\mathbf{G}_r \mathbf{P}_r) \cdots (\mathbf{G}_2 \mathbf{P}_2) (\mathbf{G}_1 \mathbf{P}_1).$$

Accordingly, a forward transformation process called FTRAN is used to compute  $\mathbf{a}'_k = \mathbf{R}\mathbf{a}_k$  while solving the system  $\mathbf{B}\mathbf{y}_k = \mathbf{a}_k$  by employing the operators  $(\mathbf{G}_i\mathbf{P}_i)$  in the order 1,...,r on  $\mathbf{a}_k$ . Similarly, a backward transformation process called BTRAN is used to compute  $\mathbf{w} = \mathbf{w}'\mathbf{R}$  while solving the system  $\mathbf{w}\mathbf{B} = \mathbf{c}_B$  by postoperatively using  $\mathbf{G}_i\mathbf{P}_i$  on  $\mathbf{w}'$  in the order r, r-1, ..., 1.


Now, let us discuss the construction of the operators defining **R**. Suppose that so far we have upper triangularized columns 1, ..., k - 1 of **B**, and we are now considering the triangularization of a nontriangular column k using, for example, the operator  $G_i P_i$ . Let  $B_k$  be the current partially triangular matrix. Then we first determine the largest absolute valued element in rows k, k + 1, ..., m for column k in  $B_k$ . If this happens to be the (k, k) element itself, then no row interchange (permutation) is necessary, and in this case  $P_i = I$ . Otherwise, if this happens to be the element (t, k), then we need to interchange rows k and t. Hence, the permutation matrix that accomplishes this is given as follows, where the elements not shown are zeros:



Having done this, suppose that the matrix  $\mathbf{B}_k$  now appears as follows, where the blank section has all zeros:



Now, in order to zero out the elements in column k and in rows (k + 1), ..., m, we need to premultiply  $\mathbf{B}_k$  by the following Gaussian pivot matrix  $\mathbf{G}_i$ , where again, all elements not shown are zeros:



Observing  $G_i$ , it is evident why we would not want  $b_{kk}$  to be too small. Also, compare  $G_i$  with the Gauss–Jordan pivot or elementary matrix E used in the product form of the inverse. Needless to say, the matrices  $P_i$  and  $G_i$  are stored in compact or packed form. Namely, only the relevant permutation performed by  $P_i$  is stored, and similarly from  $G_i$ , only the nonzeros in rows k + 1, ..., m in column k, along with their positions are stored. This operation now produces  $G_i B_k = (G_i P_i) \cdots (G_1 P_1) B$  from Equation (5.5). This process may now be continued until we obtain  $RB = (G_r P_r) \cdots (G_1 P_1) B \equiv U$ .

#### Example 5.3

Suppose that the following matrix **B** needs to be factored and we need to solve the system  $\mathbf{B}\mathbf{x}_B = \mathbf{b}$  and  $\mathbf{w}\mathbf{B} = \mathbf{c}_B$ , where

$$\mathbf{B} = \begin{bmatrix} 1 & 3 & 2 \\ 2 & 1 & -1 \\ 1 & 2 & 2 \end{bmatrix}, \qquad \mathbf{b} = \begin{bmatrix} 9 \\ 3 \\ 7 \end{bmatrix}, \qquad \mathbf{c}_B = (1,1,2).$$

Beginning with column 1, we first perform an interchange of rows 1 and 2 in order to make the (1, 1) element the largest (in absolute value) in column 1. This corresponds to the permutation matrix  $P_1$ , which then yields the matrix  $B_1$ .

$$\mathbf{P}_{\mathbf{l}} = \begin{bmatrix} 0 & 1 & 0 \\ 1 & 0 & 0 \\ 0 & 0 & 1 \end{bmatrix}, \qquad \mathbf{B}_{\mathbf{l}} = \mathbf{P}_{\mathbf{l}}\mathbf{B} = \begin{bmatrix} 2 & 1 & -1 \\ 1 & 3 & 2 \\ 1 & 2 & 2 \end{bmatrix}.$$

Next, we triangularize column 1 of  $B_1$  via the Gaussian pivot matrix  $G_1$ , where

$$\mathbf{G}_1 = \begin{bmatrix} 1 & 0 & 0 \\ -1/2 & 1 & 0 \\ -1/2 & 0 & 1 \end{bmatrix},$$

which gives,

$$(\mathbf{G}_{1}\mathbf{P}_{1})\mathbf{B} = \begin{bmatrix} 2 & 1 & -1 \\ 0 & 5/2 & 5/2 \\ 0 & 3/2 & 5/2 \end{bmatrix}.$$

Continuing, we can now take  $\mathbf{P}_2$  as the identity matrix, which gives  $\mathbf{B}_2 = \mathbf{P}_2(\mathbf{G}_1\mathbf{P}_1)\mathbf{B} = (\mathbf{G}_1\mathbf{P}_1)\mathbf{B}$  as before. We then get from Equation (5.6):

$$\mathbf{G}_2 = \begin{bmatrix} 1 & 0 & 0 \\ 0 & 1 & 0 \\ 0 & -3/5 & 1 \end{bmatrix},$$

which gives

$$(\mathbf{G}_{2}\mathbf{P}_{2})(\mathbf{G}_{1}\mathbf{P}_{1})\mathbf{B} = \begin{bmatrix} 2 & 1 & -1 \\ 0 & 5/2 & 5/2 \\ 0 & 0 & 1 \end{bmatrix} \equiv \mathbf{U}.$$

Hence,  $\mathbf{R} = (\mathbf{G}_2 \mathbf{P}_2)(\mathbf{G}_1 \mathbf{P}_1)$  and U is as previously given.

Now, to solve  $\mathbf{B}\mathbf{x}_B = \mathbf{b}$ , we first compute  $\mathbf{R}\mathbf{b}$  as follows using an FTRAN process:

$$\mathbf{Rb} = (\mathbf{G}_{2}\mathbf{P}_{2})(\mathbf{G}_{1}\mathbf{P}_{1})\mathbf{b} = (\mathbf{G}_{2}\mathbf{P}_{2})\mathbf{G}_{1}\begin{bmatrix}3\\9\\7\end{bmatrix} = (\mathbf{G}_{2}\mathbf{P}_{2})\begin{bmatrix}3\\15/2\\11/2\end{bmatrix} = \mathbf{G}_{2}\begin{bmatrix}3\\15/2\\11/2\end{bmatrix} = \begin{bmatrix}3\\15/2\\1\\1/2\end{bmatrix}.$$

Therefore, since  $\mathbf{RBx}_B = \mathbf{Rb}$ , that is,  $\mathbf{Ux}_B = \mathbf{Rb}$ , where U is as given above, we compute  $\mathbf{x}_B = (1, 2, 1)^t$  by backward substitution.


Similarly, in order to solve  $\mathbf{wB} = \mathbf{c}_B$ , we first solve  $\mathbf{w'U} = \mathbf{c}_B$  by forward substitution and then compute  $\mathbf{w} = \mathbf{w'R}$ . This gives  $\mathbf{w'} = (1/2, 1/5, 2)$ . Consequently, applying a BTRAN process, we obtain

$$\mathbf{w} = \mathbf{w}'\mathbf{R} = (1/2, 1/5, 2)[(\mathbf{G}_2\mathbf{P}_2)(\mathbf{G}_1\mathbf{P}_1)]$$
  
=  $(1/2, -1, 2)\mathbf{P}_2(\mathbf{G}_1\mathbf{P}_1) = (1/2, -1, 2)(\mathbf{G}_1\mathbf{P}_1)$   
=  $(0, -1, 2)\mathbf{P}_1 = (-1, 0, 2).$ 

The reader may wish to observe how the foregoing calculations are performed with  $P_i$  and  $G_i$  stored in the previously mentioned compact form.

#### Updating the LU Factors

Suppose that we have selected  $x_k$  as the entering variable and have determined  $x_r$  as the leaving variable in the usual manner. The task now is to update **R** so that when operated on the new basis, it produces an upper triangular matrix. Toward this end, suppose that we delete from **B** the leaving column, say, column *r*, then move the columns (r + 1), ..., *m* leftwards, that is, make the current column *i* as the new (i - 1)th column for i = (r + 1), ..., *m*, and insert the entering column  $\mathbf{a}_k$  of  $x_k$  as the last (*m*th) column. Let this new basis be denoted by  $\mathbf{B}_{new}$ . (We would need to accordingly permute the updated right–hand–side so that the new basic variable values appear in the same order as their columns are arranged in  $\mathbf{B}_{new}$ .) Noting that **RB** is an upper triangular matrix, we now have **RB**_{new} appearing as shown below, where the blank section has all zeros:



(5.7)

Note that the columns 1, ..., r - 1 of  $\mathbf{RB}_{new}$  are as in U; the columns r, ..., m - 1 of  $\mathbf{RB}_{new}$  are precisely the columns (r + 1), ..., m of U, and the final column in  $\mathbf{RB}_{new}$  is  $\mathbf{Ra}_k$ . Note that  $\mathbf{Ra}_k$  is already available from the solution of the system  $\mathbf{By}_k = \mathbf{a}_k$  (why?). Hence, we delete column r from U, move the columns that are to the right of it one position leftwards, and insert  $\mathbf{Ra}_k$  as the last column in U, in order to obtain  $\mathbf{RB}_{new}$ . The type of matrix depicted in Equation (5.7) is called an *upper Hessenberg matrix*. Note that the elements in the black–shaded region in Equation (5.7) used to be along the diagonal of U, and hence are nonzeros, since U is nonsingular. Now, we can perform additional permutations and Gaussian pivots embodied in Equations (5.4) and (5.6) as before in order to triangularize  $\mathbf{RB}_{new}$ . The additional factors of the type ( $\mathbf{G}_i \mathbf{P}_i$ ) used are appended to **R** in order to derive the new factor **R**.

#### Example 5.4

Consider Example 5.3. Suppose that we price the nonbasic variables and select some variable  $x_4$  as the entering variable. Let  $\mathbf{a}_4 = (1, -1, 0)^t$  and  $c_4 = -2$ . Hence,  $z_4 - c_4 = \mathbf{w}\mathbf{a}_4 - c_4 = (-1, 0, 2)(1, -1, 0)^t - (-2) = 1 > 0$ . Furthermore, the system  $\mathbf{B}\mathbf{y}_4 = \mathbf{a}_4$  gives  $\mathbf{R}\mathbf{B}\mathbf{y}_4 = \mathbf{R}\mathbf{a}_4$ , where  $\mathbf{R}\mathbf{B} = \mathbf{U}$ , and where

$$\mathbf{Ra}_{4} = (\mathbf{G}_{2}\mathbf{P}_{2})(\mathbf{G}_{1}\mathbf{P}_{1})\mathbf{a}_{4} = (\mathbf{G}_{2}\mathbf{P}_{2})\mathbf{G}_{1}\begin{bmatrix} -1\\1\\0\end{bmatrix}$$

$$= (\mathbf{G}_{2}\mathbf{P}_{2})\begin{bmatrix} -1\\3/2\\1/2\end{bmatrix} = \mathbf{G}_{2}\begin{bmatrix} -1\\3/2\\1/2\end{bmatrix} = \begin{bmatrix} -1\\3/2\\-2/5\end{bmatrix}.$$
(5.8)

Hence,  $Uy_4 = Ra_4$  gives  $y_4 = (-6/5, 1, -2/5)^t$ . Consequently, performing the minimum ratio test, the basic variable corresponding to the second column of **B** leaves the basis. Eliminating this second column of **B** and appending  $a_4$  as the final column of **B** results in the new basis  $B_{new}$ . From U and Equation (5.8), we get (as in Equation (5.7)):

$$\mathbf{RB}_{new} = \begin{bmatrix} 2 & -1 & -1 \\ 0 & 5/2 & 3/2 \\ 0 & 1 & -2/5 \end{bmatrix}.$$

Furthermore, on pivoting, the right-hand-side updates to  $(17/5, 2, 9/5)^t$ . Because of the rearrangement of the columns of  $\mathbf{B}_{new}$ , the new right-hand-side is  $(17/5, 9/5, 2)^t$ . To triangularize the second column of  $\mathbf{RB}_{new}$ , we use  $\mathbf{P}_3 = \mathbf{I}$  and, from Equation (5.6), we use

$$\mathbf{G}_3 = \begin{bmatrix} 1 & 0 & 0 \\ 0 & 1 & 0 \\ 0 & -2/5 & 1 \end{bmatrix},$$

which gives,

$$(\mathbf{G}_{3}\mathbf{P}_{3})(\mathbf{G}_{2}\mathbf{P}_{2})(\mathbf{G}_{1}\mathbf{P}_{1})\mathbf{B}_{\mathrm{new}} \equiv (\mathbf{G}_{3}\mathbf{P}_{3})\mathbf{R}\mathbf{B}_{\mathrm{new}} = \begin{bmatrix} 2 & -1 & -1 \\ 0 & 5/2 & 3/2 \\ 0 & 0 & -1 \end{bmatrix} \equiv \mathbf{U}_{\mathrm{new}}$$

Hence, the new factors **R** and **U** are, respectively,  $\mathbf{R}_{new} \equiv (\mathbf{G}_3\mathbf{P}_3)(\mathbf{G}_2\mathbf{P}_2)(\mathbf{G}_1\mathbf{P}_1)$ and  $\mathbf{U}_{new}$  as given previously. We now compute the new simplex multiplier vector **w**, and price the nonbasic variables, and then continue.

#### **Some Implementation Remarks**

It should be evident from the foregoing discussion that the LU factorization technique is particularly well suited for sparse problems, and it can benefit greatly if the factors **R** and **U** are themselves sparse. Toward this end, one can initially try to permute the rows and columns of the (sparse) matrix **B** to make it as "upper triangular" as possible, while trying to reduce any "bumps" and "spikes" that protrude below the diagonal. An attempt is also usually made to preserve sparsity in the factors in this fashion, so that although  $B^{-1}$  may tend to fill up (become dense relative to **B**), the number of nonzeros in the Gaussian pivot matrices and in U tend to be of the same order as the number of nonzeros in **B** itself. Of course, in order to maintain accuracy and sparse storage requirements, and to reduce computational effort, the current basis should be periodically refactored from scratch. Exercise 5.59 and the Notes and References section provide further implementation guidelines.

Most problems also benefit by *scaling*, in which both rows and columns are sequentially scaled by dividing throughout with, for example, the average magnitude of the nonzeros in order to make the coefficient magnitudes in the rows and columns compatible with each other. This enhances the numerical accuracy of the algorithm and can also dramatically reduce the solution effort by virtue of the simplex path generated.

Motivated by the same concepts is the use of a *steepest edge* entering variable selection strategy. Here, instead of selecting the variable having simply the most positive  $(z_j - c_j)$ -value to enter the basis (Dantzig's Rule), we base the selection on the most positive value of  $(z_j - c_j)/\gamma_j$ , where  $\gamma_j = \sqrt{1 + \sum_r y_{rj}^2}$ . Note that  $\gamma_j$  is the Euclidean norm of the direction vector along the edge associated with increasing the nonbasic variable  $x_j$  by a unit. Hence,  $(z_j - c_j)/\gamma_j$  is the negative rate of change in the objective function value per unit distance along this direction. Of course, in order to conserve solution effort per iteration, the  $\gamma_j$ -quantities need to be updated rather than recomputed from one iteration to the next (see the Notes and References section). This rule significantly enhances the

performance of the simplex algorithm over the use of Dantzig's Rule, particularly on unscaled problems. (It has also been observed to assist more strongly with the dual simplex method that is discussed in Chapter 6.)

Another related strategy is *partial pricing* or *suboptimization*. Thus far, we have conducted a total pricing of all the nonbasic variables at each iteration. This is convenient and advantageous for problems having no more than 1000 or so variables. However, for larger-sized problems, such a total pricing operation can be computationally expensive. It is usually preferable to perform a partial pricing or a socalled suboptimization process. We describe here one particular implementation of this process using Dantzig's Rule for selecting an entering variable. To begin, all the nonbasic variables are priced and the largest  $(z_j - c_j)$ -value, say,  $z_k - c_k = \Delta_{\max} > 0$ , is found. A list L is constructed of the current basic variables and those nonbasic variables for which  $z_i - c_i$  lies within some  $p_1$  percent of  $\Delta_{max}$ . At this point, the variables not in L are ignored, and the iterations continue by selecting the nonbasic variable having the most positive  $(z_i - c_j)$ -value in L for entering the basis. However, once the most positive  $(z_j - c_j)$ -value falls below some  $p_2$  percent of  $\Delta_{max}$ , or when the simplex method goes through some N consecutive degenerate iterations, the list L is reconstructed. If this list were not reconstructed, then the algorithm would eventually solve the problem where the ignored nonbasic variables are permanently fixed at zero; hence the name "suboptimization" of this technique. Typical values of  $p_1$  and  $p_2$  are, respectively, 0.8 and 0.67 for sparse problems ( $d \le 0.05 - 0.1$ ) and 0.7 and 0.4 for dense problems. (Here, d is the density of the matrix A.) A typical value of N is about 10-30.

Finally, we mention that for large-scale problems, it is useful to have a *matrix generator* program in order to automatically generate the constraints and the objective function based on the structure of the application instead of manually inputting the data. The software would then store the nonzero coefficients in packed form as noted earlier, and then use them appropriately to perform the foregoing computations. Many modeling languages are now available as user-friendly interfaces to enable the specifications of problems in algebraic symbolic format, rather than require a laborious construction of nonzero matrix coefficients in specified packed formats. The interested reader is referred to the Notes and References section for further discussions on these topics.

#### 5.2 THE SIMPLEX METHOD FOR BOUNDED VARIABLES

In most practical problems the variables are usually bounded. A typical variable  $x_j$  is bounded from below by  $\ell_j$  and from above by  $u_j$ , where  $\ell_j < u_j$ . If we denote the lower and upper bound vectors by  $\ell$  and  $\mathbf{u}$ , respectively, we get the following linear program with bounded variables:

Minimize  $\mathbf{c}\mathbf{x}$ subject to  $\mathbf{A}\mathbf{x} = \mathbf{b}$  $\ell \le \mathbf{x} \le \mathbf{u}$ . By standard transformations, we can assume without loss of generality that  $\ell_j$  is finite for each j = 1, ..., n (why?). If  $\ell = 0$ , the usual nonnegativity restrictions are obtained. In fact, any lower bound vector can be transformed into the zero vector by using the change of variables  $\mathbf{x}' = \mathbf{x} - \ell$ . The most straightforward (and the least efficient) method of handling the constraints  $\ell \le \mathbf{x} \le \mathbf{u}$  is to introduce the slack vectors  $\mathbf{x}_1$  and  $\mathbf{x}_2$ , leading to the constraints  $\mathbf{x} + \mathbf{x}_1 = \mathbf{u}$  and  $\mathbf{x} - \mathbf{x}_2 = \ell$ . This increases the number of equality constraints from *m* to m + 2n and the number of variables from *n* to 3n. Even if  $\ell = \mathbf{0}$  or is transformed into  $\mathbf{0}$ , as discussed, the slack vector  $\mathbf{x}_1$  is needed, which increases both the constraints and variables by *n*.

From the foregoing discussion it is clear that the problem size (and hence the computational effort) would increase significantly if the constraints  $\ell \le x \le u$ are treated in the usual manner by introducing slack vectors. The simplex method with bounded variables handles these constraints implicitly in a fashion similar to that used by the simplex method to handle the constraints  $x \ge 0$ . Therefore, the socalled "working basis" remains of size  $m \times m$ , and hence such a method is known as a *compact basis* method. As in the simplex method, the algorithm of this section moves from a basic feasible solution to an improved basic feasible solution of the system Ax = b,  $\ell \le x \le u$  (at a nondegenerate pivot step), until optimality is reached or unboundedness is verified.

Now, observe that the feasible region of the foregoing problem is a polyhedron in  $\mathbb{R}^n$ , and as before, its extreme points are feasible points at which some *n* linearly independent hyperplanes are binding. Since Ax = b gives *m* linearly independent hyperplanes that are binding at each feasible solution, we seek p = n - m appropriate additional binding hyperplanes from the inequalities  $\ell \le \mathbf{x} \le$ **u** in order to make up the required set of *n* linearly independent binding equations for defining each extreme point solution. (Throughout we only consider constraints having finite upper or lower bounds to be binding.) Consequently, there are p = n - 1*m* degrees of freedom remaining after imposing the constraints Ax = b, and so, the given polyhedron is embedded in  $R^{p}$ . We therefore need to associate with an extreme point some p (independent) nonbasic variables fixed either at their lower or their upper bounds such that the remaining m (dependent) basic variables are uniquely determined via the system Ax = b. If more than p, say, q, of the inequalities  $\ell \leq x \leq u$  are binding at an extreme point, then such an extreme point is degenerate and has  $q - p \ge 1$  of the associated basic variables at one of their bounds. Hence, we define a basic feasible solution as follows, so that a solution  $\mathbf{x}$ is an extreme point if and only if it is a basic feasible solution. Details of the proof based on this exposition are very similar to the case of the set  $X = \{x: Ax = b, x \ge x\}$ **0**} and are left to the reader in Exercise 5.17.

#### **Definition (Basic Feasible Solutions)**

Consider the system  $A\mathbf{x} = \mathbf{b}$  and  $\ell \le \mathbf{x} \le \mathbf{u}$ , where **A** is an  $m \times n$  matrix of rank *m*. The solution  $\overline{\mathbf{x}}$  to the equations  $A\mathbf{x} = \mathbf{b}$  is a *basic solution* of this system if **A** can be partitioned into [**B**, N₁, N₂], where the (square) matrix **B** has rank *m*, such that with

**x** partitioned accordingly as  $(\mathbf{x}_B, \mathbf{x}_{N_1}, \mathbf{x}_{N_2})$  we have  $\overline{\mathbf{x}}_{N_1} = \ell_{N_1}, \overline{\mathbf{x}}_{N_2} = \mathbf{u}_{N_2}$ , and accordingly,  $\overline{\mathbf{x}}_B = \mathbf{B}^{-1}\mathbf{b} - \mathbf{B}^{-1}\mathbf{N}_1\ell_{N_1} - \mathbf{B}^{-1}\mathbf{N}_2\mathbf{u}_{N_2}$ . Furthermore, if  $\ell_B \leq \overline{\mathbf{x}}_B \leq \mathbf{u}_B$ , then  $\overline{\mathbf{x}}$  is said to be a *basic feasible solution*. The matrix **B** is called the (working) basis,  $\mathbf{x}_B$  are the basic variables, and  $\mathbf{x}_{N_1}$  and  $\mathbf{x}_{N_2}$  are the nonbasic variables at their lower and upper limits, respectively. If, in addition,  $\ell_B < \overline{\mathbf{x}}_B < \mathbf{u}_B$ , then  $\overline{\mathbf{x}}$  is called a nondegenerate basic feasible solution; otherwise, it is called a degenerate basic feasible solution.

The partition [**B**, **N**₁, **N**₂] corresponding to a basic (feasible) solution is said to be a *basic (feasible) partition*. Two basic (feasible) partitions are said to be *adjacent* if all but one nonbasic variable coincides in the two partitions, being fixed at the same bounds. Note that for a degenerate extreme point,  $\bar{\mathbf{x}}$ , each choice of p = (n - m) defining hyperplanes from the set  $\ell \le \mathbf{x} \le \mathbf{u}$  that, along with the *m* constraints  $A\mathbf{x} = \mathbf{b}$ , yield *n* linearly independent hyperplanes binding at  $\bar{\mathbf{x}}$ , corresponds to a basic feasible partition associated with  $\bar{\mathbf{x}}$ .

#### Example 5.5

Consider the region given by

First introduce the slack variables  $x_3$  and  $x_4$ . This gives the following system (note that a close examination of the system shows that  $u_3$  and  $u_4$  can be replaced by 6 and 10, respectively, if so desired):

We would like to find all the basic feasible solutions of this system. This can be accomplished by extracting a basis of the first two constraints, solving the basic variables in terms of the nonbasic variables, and then fixing the nonbasic variables at their lower or upper bounds. To illustrate the method select, say,  $\mathbf{a}_2$  and  $\mathbf{a}_4$  as the basic vectors. Then

$$\mathbf{B} = [\mathbf{a}_2, \mathbf{a}_4] = \begin{bmatrix} 1 & 0 \\ 2 & 1 \end{bmatrix}, \quad \text{and} \quad \mathbf{B}^{-1} = \begin{bmatrix} 1 & 0 \\ -2 & 1 \end{bmatrix}.$$

Multiplying the first two constraints by  $\mathbf{B}^{-1}$  and transferring  $x_1$  and  $x_3$  to the right-hand-side, we get

Now, fix  $x_1$  at its lower or upper bound,  $x_3$  at its lower bound, and solve for  $x_2$  and  $x_4$ :

- 1.  $x_1 = 0$ ,  $x_3 = 0 \Rightarrow x_2 = 5$ , and  $x_4 = -6$ . Since  $x_4 < 0$ , this basic solution is not a basic feasible solution.
- 2.  $x_1 = 4$ ,  $x_3 = 0 \Rightarrow x_2 = 1$ , and  $x_4 = 6$ . Therefore,  $(x_1, x_2, x_3, x_4) = (4, 1, 0, 6)$  is a basic feasible solution.

The other basic solutions can be obtained in a similar manner. If all of the possible bases were enumerated, we would see that the basic feasible solutions are (2,3,0,0), (0,2,3,0), (4,1,0,6), (0, -1,6,6), and (4, -1,2,10). Projecting these points in the  $(x_1, x_2, 1)$  $x_2$ ) space, we get the extreme points  $v_1, ..., v_5$  shown in Figure 5.1. In this example, n = 4, m = 2, and so p = n - m = 2. In fact, the representation shown in Figure 5.1 is in the p = 2-dimensional space corresponding to  $x_1$  and  $x_2$  as the independent variables. Note how each extreme point is formed by some p = 2linearly independent defining hyperplanes binding in this space. In particular,  $(x_3 =$  $\ell_3, x_4 = \ell_4$ ) gives  $\mathbf{v}_1, (x_1 = \ell_1, x_4 = \ell_4)$  gives  $\mathbf{v}_2, (x_1 = u_1, x_3 = \ell_3)$  gives  $\mathbf{v}_3, (x_1 = \ell_3)$  $= \ell_1, x_2 = \ell_2$  gives  $\mathbf{v}_4$ , and  $(x_1 = u_1, x_2 = \ell_2)$  gives  $\mathbf{v}_5$ . Hence, as noted previously, the basic feasible solutions and the extreme points coincide. Observe also that the extreme points  $v_4$  and  $v_5$  have the same working basis associated with them, namely, the columns of the variables  $x_3$  and  $x_4$ . However, they differ in the bound values assigned to the (independent) nonbasic variables  $x_1$  and  $x_2$ , and hence produce distinct basic feasible partitions and distinct basic feasible solutions. Furthermore, since all extreme points are nondegenerate here, each has a unique basic feasible partition associated with it, and the adjacent basic feasible partitions correspond to adjacent extreme points. We ask the reader to explore a generalization of this in Exercise 5.18 by imitating the analysis for the nonnegatively constrained case.

#### **Improving a Basic Feasible Solution**

We now know how to characterize a basic feasible solution. We also know that an optimal basic feasible solution exists provided that the feasible region is not empty and the optimum is finite (why?). Note, however, that the number of basic feasible

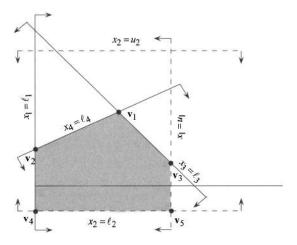


Figure 5.1. Basic feasible solutions.

solutions is large. (The number of basic feasible solutions is bounded above by  $\binom{n}{m}2^{n-m}$ . For each possible way of extracting a basis there are  $2^{n-m}$  ways of fixing each of the nonbasic variables at their lower and/or upper bounds.) Therefore, a systematic way of moving among the basic feasible solutions is needed.

Now, suppose that we have a basis **B** and suppose that the nonbasic matrix is decomposed into  $N_1$  and  $N_2$ , that is,  $A = [B, N_1, N_2]$ . Accordingly, the vector **x** is decomposed into  $[\mathbf{x}_B, \mathbf{x}_{N_1}, \mathbf{x}_{N_2}]$  and **c** is decomposed into  $[\mathbf{c}_B, \mathbf{c}_{N_1}, \mathbf{c}_{N_2}]$ . Both the basic variables and the objective function can be represented in terms of the independent (that is, nonbasic) vectors  $\mathbf{x}_{N_1}$  and  $\mathbf{x}_{N_2}$  as follows:

$$\mathbf{x}_{B} = \mathbf{B}^{-1}\mathbf{b} - \mathbf{B}^{-1}\mathbf{N}_{1}\mathbf{x}_{N_{1}} - \mathbf{B}^{-1}\mathbf{N}_{2}\mathbf{x}_{N_{2}}$$

$$z = \mathbf{c}_{B}\mathbf{x}_{B} + \mathbf{c}_{N_{1}}\mathbf{x}_{N_{1}} + \mathbf{c}_{N_{2}}\mathbf{x}_{N_{2}}$$

$$= \mathbf{c}_{B}(\mathbf{B}^{-1}\mathbf{b} - \mathbf{B}^{-1}\mathbf{N}_{1}\mathbf{x}_{N_{1}} - \mathbf{B}^{-1}\mathbf{N}_{2}\mathbf{x}_{N_{2}}) + \mathbf{c}_{N_{1}}\mathbf{x}_{N_{1}} + \mathbf{c}_{N_{2}}\mathbf{x}_{N_{2}}$$

$$= \mathbf{c}_{B}\mathbf{B}^{-1}\mathbf{b} + (\mathbf{c}_{N_{1}} - \mathbf{c}_{B}\mathbf{B}^{-1}\mathbf{N}_{1})\mathbf{x}_{N_{1}} + (\mathbf{c}_{N_{2}} - \mathbf{c}_{B}\mathbf{B}^{-1}\mathbf{N}_{2})\mathbf{x}_{N_{2}}.$$

$$(5.9)$$

Suppose that we have a current basic feasible solution where  $\mathbf{x}_{N_1} = \ell_{N_1}$ ,  $\mathbf{x}_{N_2} = \mathbf{u}_{N_2}$ , and  $\ell_B \leq \mathbf{x}_B \leq \mathbf{u}_B$ . This solution is represented by the following tableau. The right-hand-side column gives the *true values* of z and  $\mathbf{x}_B$  (denoted by  $\hat{z}$  and  $\hat{\mathbf{b}}$ , respectively) when  $\mathbf{x}_{N_1} = \ell_{N_1}$  and  $\mathbf{x}_{N_2} = \mathbf{u}_{N_2}$  are substituted in Equations (5.9) and (5.10). We emphasize that this column does *not* give  $\mathbf{c}_B \mathbf{B}^{-1} \mathbf{b}$  and  $\mathbf{B}^{-1} \mathbf{b}$ , which are the right-hand-sides of Equations (5.10) and (5.9), respectively.

#### **Special Simplex Implementations and Optimality Conditions**

	Z	<b>x</b> <i>B</i>	$\mathbf{x}_{N_{\mathbf{l}}}$	$\mathbf{x}_{N_2}$	RHS
Z	1	0	$\mathbf{c}_B \mathbf{B}^{-1} \mathbf{N}_1 - \mathbf{c}_{N_1}$	$\mathbf{c}_B \mathbf{B}^{-1} \mathbf{N}_2 - \mathbf{c}_{N_2}$	ź
$\mathbf{x}_B$	0	I	$\mathbf{B}^{-1}\mathbf{N}_{1}$	$\mathbf{B}^{-1}\mathbf{N}_2$	ĥ

Now, we try to improve the objective by investigating the possibility of modifying the nonbasic variables. From Equation (5.10) and noting that  $\mathbf{c}_{N_1} - \mathbf{c}_B \mathbf{B}^{-1} \mathbf{N}_1$  and  $\mathbf{c}_{N_2} - \mathbf{c}_B \mathbf{B}^{-1} \mathbf{N}_2$  give the reduced costs  $c_j - z_j$  of the lower and upper bounded nonbasic variables, respectively, we get

$$z = \mathbf{c}_B \mathbf{B}^{-1} \mathbf{b} - \sum_{j \in J_1} (z_j - c_j) x_j - \sum_{j \in J_2} (z_j - c_j) x_j$$
(5.11)

where  $J_1$  is the set of indices of nonbasic variables at their lower bounds and  $J_2$  is the set of indices of nonbasic variables at their upper bounds. For  $j \in J_1$  if  $z_j - c_j > 0$ , it would be to our benefit to increase  $x_j$  from its current value of  $\ell_j$ . Similarly, for  $j \in J_2$ , if  $z_j - c_j < 0$ , it would be to our benefit to decrease  $x_j$  from its current value of  $u_j$ . As in the simplex method, we shall modify the value of only one nonbasic variable while all other nonbasic variables are fixed, and hence obtain a movement along an edge of the underlying polyhedral set. The index k of this nonbasic variable is determined as follows. First, examine

$$\max \left\{ \max_{j \in J_1} \left\{ z_j - c_j \right\}, \max_{j \in J_2} \left\{ c_j - z_j \right\} \right\}.$$

If this maximum is positive, then let k be the index for which the maximum is achieved. If  $k \in J_1$ , then  $x_k$  is increased from its current level of  $\ell_k$ , and if  $k \in J_2$ , then  $x_k$  is decreased from its current level of  $u_k$ . If the maximum is nonpositive, then  $z_j - c_j \leq 0$  for all  $j \in J_1$  and  $z_j - c_j \geq 0$  for all  $j \in J_2$ . Examining Equation (5.11), this indicates that the current solution is optimal.

To summarize, given a basic feasible solution, if  $z_j - c_j \le 0$  for all nonbasic variables at their lower bounds, and if  $z_j - c_j \ge 0$  for all nonbasic variables at their upper bounds, then we stop with the conclusion that the current solution is optimal. Otherwise, we choose a nonbasic variable  $x_k$  according to the foregoing rule. If  $x_k$  is at its lower bound, then it is increased; otherwise, it is decreased. These two cases are discussed in detail next.

#### Increasing $x_k$ from its Current Level $\ell_k$

Let  $x_k = \ell_k + \Delta_k$  where  $\Delta_k$  is the increase in  $x_k$  (currently  $\Delta_k = 0$ ). Noting that all other nonbasic variables are fixed and that the current value of  $\mathbf{x}_B$  and z are  $\hat{\mathbf{b}}$ and  $\hat{z}$ , respectively, substituting  $x_k = \ell_k + \Delta_k$  in Equations (5.9) and (5.11), or by the usual  $\partial \mathbf{x}_B / \partial x_k$  and  $\partial z / \partial x_k$  information, we get

$$\begin{bmatrix} \mathbf{x}_B \\ x_k \end{bmatrix} = \begin{bmatrix} \hat{\mathbf{b}} \\ \ell_k \end{bmatrix} + \Delta_k \begin{bmatrix} -\mathbf{y}_k \\ 1 \end{bmatrix}$$
(5.12)

$$z = \hat{z} + \Delta_k [-(z_k - c_k)].$$
 (5.13)

Since  $z_k - c_k > 0$  (why?), then from Equation (5.13), it is to our benefit to increase  $\Delta_k$  as much as possible. However, as  $\Delta_k$  increases, the basic variables are modified according to Equation (5.12). The increase in  $\Delta_k$  may be blocked as follows.

#### 1. A BASIC VARIABLE DROPS TO ITS LOWER BOUND

Denote the value of  $\Delta_k$  at which a basic variable drops to its lower bound by  $\gamma_1$ . From Equation (5.12) we have  $\ell_B \leq \mathbf{x}_B = \hat{\mathbf{b}} - \mathbf{y}_k \Delta_k$ . Therefore,  $\mathbf{y}_k \Delta_k \leq \hat{\mathbf{b}} - \ell_B$ . If  $\mathbf{y}_k \leq \mathbf{0}$ , then  $\Delta_k$  can be made arbitrarily large without violating this inequality and so  $\gamma_1 = \infty$  (that is, no basic variable drops to its lower bound). Otherwise,  $\gamma_1$  is given by the following minimum ratio:

$$\gamma_{1} = \begin{cases} \min_{1 \le i \le m} \left\{ \frac{\hat{b}_{i} - \ell_{B_{i}}}{y_{ik}} : y_{ik} > 0 \right\} = \frac{\hat{b}_{r} - \ell_{B_{r}}}{y_{rk}} & \text{if } \mathbf{y}_{k} \not\leq \mathbf{0} \\ \infty & \text{if } \mathbf{y}_{k} \le \mathbf{0}. \end{cases}$$
(5.14)

The basic variable that reaches its lower bound is a candidate for  $x_{B_a}$ .

#### 2. A BASIC VARIABLE REACHES ITS UPPER BOUND

Denote the value of  $\Delta_k$  at which a basic variable reaches its upper bound by  $\gamma_2$ . From Equation (5.12),  $\hat{\mathbf{b}} - \mathbf{y}_k \Delta_k = \mathbf{x}_B \leq \mathbf{u}_B$ , and hence  $-\mathbf{y}_k \Delta_k \leq \mathbf{u}_B - \hat{\mathbf{b}}$ . If  $\mathbf{y}_k \geq \mathbf{0}$ , then  $\Delta_k$  can be made arbitrarily large without violating this inequality, and so  $\gamma_2 = \infty$  (that is, no basic variable reaches its upper bound). Otherwise,  $\gamma_2$  is given by the following minimum ratio:

$$\gamma_{2} = \begin{cases} \min_{1 \le i \le m} \left\{ \frac{u_{B_{i}} - \hat{b}_{i}}{-y_{ik}} : y_{ik} < 0 \right\} = \frac{u_{B_{r}} - \hat{b}_{r}}{-y_{rk}} & \text{if } \mathbf{y}_{k} \not\ge \mathbf{0} \\ \infty & \text{if } \mathbf{y}_{k} \ge \mathbf{0}. \end{cases}$$
(5.15)

The basic variable that reaches its upper bound is a candidate for  $x_{B_r}$ .

# 3. $x_k$ ITSELF REACHES ITS UPPER BOUND

The value of  $\Delta_k$  at which  $x_k$  reaches its upper bound,  $u_k$ , is obviously  $u_k - \ell_k$ .

These three cases give the maximum increase in  $\Delta_k$  before being blocked by a basic variable or by  $x_k$  itself. Obviously  $\Delta_k$  is given by

$$\Delta_k = \min(\{\gamma_1, \gamma_2, u_k - \ell_k\}).$$
(5.16)

If  $\Delta_k = \infty$ , then the increase in  $x_k$  is not blocked, and by Equation (5.13), the optimal objective value is unbounded. If, on the other hand,  $\Delta_k < \infty$ , a new basic feasible solution is obtained where  $x_k = \ell_k + \Delta_k$  and the basic variables are modified according to Equation (5.12).

#### Updating the Tableau When the Nonbasic Variable Increases

The current tableau must be updated to reflect the new basic feasible solution. If  $\Delta_k = u_k - \ell_k$ , then no change of the working basis is made and  $x_k$  is still nonbasic, except this time it is nonbasic at its upper bound. Only the RHS column is changed to reflect the new value of the objective function and the new values of the basic variables. According to Equations (5.13) and (5.12),  $\hat{z}$  is replaced by  $\hat{z} - (z_k - c_k)\Delta_k$  and  $\hat{\mathbf{b}}$  is replaced by  $\hat{\mathbf{b}} - \mathbf{y}_k\Delta_k$ . On the other hand, if  $\Delta_k$  is given by  $\gamma_1$  or  $\gamma_2$ , then  $x_k$  enters the basis and  $x_{B_r}$  leaves the basis, where the index r is determined according to Equation (5.14) if  $\Delta_k = \gamma_1$  or according to (5.15) if  $\Delta_k = \gamma_2$ . Except for the RHS column, the tableau is updated by pivoting at  $y_{rk}$ . Note that  $y_{rk}$  may be either positive or negative. Since the right-hand-side is computed separately, this should cause no alarm. The right-hand-side column is updated according to Equations (5.12), except that the *rth* component of the new vector  $\hat{\mathbf{b}}$  is replaced by  $\ell_k + \Delta_k$  to reflect the value of  $x_k$ , which has just entered the basis.

Alternatively, the right-hand-side vector can be updated directly with the rest of the tableau (although this is not the method of choice in practice). This, however, requires three distinct operations (which may be performed in any order). First, we multiply the nonbasic entering column by its current value (either  $\ell_k$  or  $u_k$ ) and add the result to the RHS vector. Next, we multiply the basic leaving

column by the value it will assume (either  $\ell_{B_r}$  or  $u_{B_r}$ ) and subtract the result from the RHS. Finally, we perform a normal pivot operation on the adjusted RHS vector.

#### Decreasing $x_k$ from its Current Level $u_k$

This case is very similar to that of increasing  $x_k$  and is discussed only briefly. In this case,  $z_k - c_k < 0$  and  $x_k = u_k - \Delta_k$  where  $\Delta_k \ge 0$  denotes the decrease in  $x_k$ . Noting Equations (5.9) and (5.11), we get

$$\begin{bmatrix} \mathbf{x}_B \\ x_k \end{bmatrix} = \begin{bmatrix} \hat{\mathbf{b}} \\ u_k \end{bmatrix} + \Delta_k \begin{bmatrix} \mathbf{y}_k \\ -1 \end{bmatrix}$$
(5.17)

$$z = \hat{z} + \Delta_k [z_k - c_k].$$
 (5.18)

The maximum value of  $\Delta_k$  is given by Equation (5.16) where  $\gamma_1$  and  $\gamma_2$  are specified below:

$$\gamma_{1} = \begin{cases} \min_{1 \le i \le m} \left\{ \frac{\hat{b}_{i} - \ell_{B_{i}}}{-y_{ik}} : y_{ik} < 0 \right\} = \frac{\hat{b}_{r} - \ell_{B_{r}}}{-y_{rk}} & \text{if } \mathbf{y}_{k} \not\geq \mathbf{0} \\ \infty & \text{if } \mathbf{y}_{k} \ge \mathbf{0}; \end{cases}$$

$$\gamma_{2} = \begin{cases} \min_{1 \le i \le m} \left\{ \frac{u_{B_{i}} - \hat{b}_{i}}{y_{ik}} : y_{ik} > 0 \right\} = \frac{u_{B_{r}} - \hat{b}_{r}}{y_{rk}} & \text{if } \mathbf{y}_{k} \not\leq \mathbf{0} \\ \infty & \text{if } \mathbf{y}_{k} \le \mathbf{0}. \end{cases}$$
(5.19)

If  $\Delta_k = \infty$ , then the decrease of  $x_k$  is not blocked, and by Equation (5.18), the optimal objective value is unbounded. If  $\Delta_k < \infty$ , then a new basic feasible solution is obtained where  $x_k = u_k - \Delta_k$ , and the basic variables are modified according to Equation (5.17).

#### Updating the Tableau When the Nonbasic Variable Decreases

If  $\Delta_k = u_k - \ell_k$ , then  $x_k$  is still nonbasic, but at its lower bound. The tableau is unchanged except for the RHS column, which is updated according to Equations (5.18) and (5.17). If  $\Delta_k$  is given by  $\gamma_1$  or  $\gamma_2$ , then  $x_k$  enters the basis, and  $x_{B_r}$ leaves the basis where r is determined by Equation (5.19) if  $\Delta_k = \gamma_1$  and by Equation (5.20) if  $\Delta_k = \gamma_2$ . Except for the RHS, the tableau is updated by pivoting at  $y_{rk}$ . Again  $y_{rk}$  could be either positive or negative. The RHS column is updated according to Equations (5.18) and (5.17), except that the rth component of the new vector  $\hat{\mathbf{b}}$  is replaced by  $u_k - \Delta_k$  to reflect the value of  $x_k$  that has just

#### **Special Simplex Implementations and Optimality Conditions**

entered the basis. We may also again utilize the alternative method described previously to update the RHS vector.

# **Getting Started**

If no basic feasible solution is conveniently available, we may start the lowerupper bounded simplex method with artificial variables. This is accomplished by: (1) setting all of the original variables to one of their bounds; (2) adjusting the RHS values accordingly; (3) multiplying rows, as necessary, by -1 to get  $\hat{\mathbf{b}} \ge \mathbf{0}$ , and (4) adding artificial columns. The two-phase or the big-*M* method may be employed to drive the artificial variables out of the basis.

# Finite Convergence: Degeneracy and Cycling

In the absence of degeneracy, at any iteration, the procedure described previously either moves from one basic feasible solution to an improved basic feasible solution, or declares unboundedness. Hence, it must terminate finitely, either with an optimal solution or with an indication of unboundedness. However, in the presence of degeneracy, it is possible to perform a *degenerate pivot* in which  $\gamma_1$  or

 $\gamma_2$  is zero. Hence, the working basis changes, but we still remain at the same extreme point solution. Consequently, it is possible to *cycle*, that is, go through a sequence of consecutive degenerate pivots, and loop through the same set of working bases. Therefore, we need some cycling prevention rule as for the nonnegatively constrained case. For example, the following lexicographic rule may be used.

Suppose that for all basic feasible solutions encountered by the algorithm, the rows of  $\mathbf{B}^{-1}$  that correspond to degenerate basic variables at their lower bounds are lexicographic positive, and the rows of  $\mathbf{B}^{-1}$  that correspond to degenerate basic variables at their upper bounds are lexicographic negative. A basic feasible partition  $[\mathbf{B}, \mathbf{N}_1, \mathbf{N}_2]$  that satisfies this property is called a *strongly* feasible basic partition. This is readily achieved to begin with by using artificial variables if necessary. In order to maintain strongly feasible basic partitions, the following rule can be adopted whenever  $\Delta_k < \infty$ . (The reader is asked to justify this rule in Exercise 5.21.) Suppose that the entering variable  $x_k$  is increased from its lower bound. If  $x_k$  blocks itself ( $\Delta_k = u_k - \ell_k$ ) and if the resulting partition with the same basis remains strongly feasible, then no pivot is required. Otherwise (whether  $x_k$  blocks itself or not), let  $S_1$  be the set of basic variable indices *i* for which  $y_{ik} < 0$  and  $x_i$  is at its upper bound when  $x_k = \ell_k + \Delta_k$ . Let  $S_2$  be the set of basic variable indices *i* for which  $y_{ik} > 0$  and  $x_i$  is at its lower bound when  $x_k =$  $\ell_k + \Delta_k$ . Letting  $\mathbf{B}_i^{-1}$  denote the row of  $\mathbf{B}^{-1}$  corresponding to the basic variable  $x_i$ , determine the unique index r for which  $\mathbf{B}_i^{-1}/y_{ik}$ ,  $i \in S_1 \cup S_2$  is lexicographically minimum, and pivot  $x_r$  out of the (working) basis. Similarly,

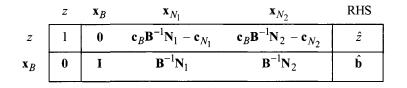
suppose that the entering variable  $x_k$  is being decreased from its upper bound. If  $x_k$  blocks itself and if the resulting partition with the same basis remains strongly feasible, then no pivot is required. Otherwise, let  $S_1 = \{i: x_i \text{ is basic}, y_{ik} < 0, \text{ and } x_i = \ell_i \text{ when } x_k = u_k - \Delta_k\}$ . Let  $S_2 = \{i: x_i \text{ is basic}, y_{ik} > 0, \text{ and } x_i = u_i \text{ when } x_k = u_k - \Delta_k\}$ . Let  $S_2 = \{i: x_i \text{ is basic}, y_{ik} > 0, \text{ and } x_i = u_i \text{ when } x_k = u_k - \Delta_k\}$ . Then, select  $x_r$  to exit from the basis where r is the unique index for which  $\mathbf{B}_i^{-1}/y_{ik}$ ,  $i \in S_1 \cup S_2$  is lexicographically maximum. With this rule, whenever a sequence of *degenerate pivots* is performed, the vector  $\mathbf{c}_B \mathbf{B}^{-1}$  can be readily verified to be lexicographically decreasing, and hence, cycling cannot occur. (We ask the reader to provide a proof for this in Exercise 5.21.)

In a similar manner, we can generalize Bland's cycling prevention rule, for example, to the present case. Suppose that by performing suitable transformations if necessary, we have the lower bound vector  $\ell = 0$ . Furthermore, for convenience, assume that  $0 < u_i < \infty$  for each i = 1, ..., n, and suppose that the upper bounding constraints are written as  $\mathbf{x} + \mathbf{s} = \mathbf{u}$  in the problem, where  $\mathbf{s} \ge \mathbf{0}$  are the slack variables. Note that given a basic feasible partition  $[\mathbf{B}, \mathbf{N}_1, \mathbf{N}_2]$  for the system Ax = b,  $0 \le x \le u$ , there is an associated basis for the nonnegatively constrained system Ax = b, x + s = u, x and  $s \ge 0$ , in which the (m + n) basic variables are  $\mathbf{x}_B$ ,  $\mathbf{x}_{N_2}$ ,  $\mathbf{s}_B$ , and  $\mathbf{s}_{N_1}$ , and the (n - m) nonbasic variables (at value zero) are  $\mathbf{x}_{N_1}$  and  $\mathbf{s}_{N_2}$ , and vice versa. But as in Section 4.5, Bland's Rule applied to the latter system would require that the variables be arranged in some order, say,  $x_1, ..., x_n, s_1, ..., s_n$ , and ties for the entering and leaving candidates be broken by picking the first candidate from this list. The translation of this rule in the present context is now readily evident using the foregoing equivalence of partitions into sets of basic and nonbasic variables. (We leave the details to the reader in Exercise 5.22.)

# Summary of the Simplex Method for Bounded Variables (Minimization Problem)

#### INITIALIZATION STEP

Find a starting basic feasible solution (use artificial variables if necessary). Let  $\mathbf{x}_B$  be the basic variables and let  $\mathbf{x}_{N_1}$  and  $\mathbf{x}_{N_2}$  be the nonbasic variables at their lower and upper bounds, respectively. Form the following tableau where  $\hat{z} = \mathbf{c}_B \mathbf{B}^{-1} \mathbf{b} + (\mathbf{c}_{N_1} - \mathbf{c}_B \mathbf{B}^{-1} \mathbf{N}_1) \ell_{N_1} + (\mathbf{c}_{N_2} - \mathbf{c}_B \mathbf{B}^{-1} \mathbf{N}_2) \mathbf{u}_{N_2}$  and  $\hat{\mathbf{b}} = \mathbf{B}^{-1} \mathbf{b} - \mathbf{B}^{-1} \mathbf{N}_1 \ell_{N_1} - \mathbf{B}^{-1} \mathbf{N}_2 \mathbf{u}_{N_2}$ :



#### MAIN STEP

- 1. If  $z_j c_j \le 0$  for nonbasic variables at their lower bounds and  $z_j c_j \ge 0$  for nonbasic variables at their upper bounds, then the current solution is optimal. Otherwise, if one of these conditions is violated for the index k, then go to Step 2 if  $x_k$  is at its lower bound and Step 3 if  $x_k$  is at its upper bound.
- 2. The variable  $x_k$  is increased from its current value of  $\ell_k$  to  $\ell_k + \Delta_k$ . The value of  $\Delta_k$  is given by Equation (5.16) where  $\gamma_1$  and  $\gamma_2$  are given by Equations (5.14) and (5.15). If  $\Delta_k = \infty$ , stop; the optimal objective value is unbounded. Otherwise, the tableau is updated, as described previously. Repeat Step 1.
- 3. The variable  $x_k$  is decreased from its current value of  $u_k$  to  $u_k \Delta_k$ . The value of  $\Delta_k$  is given by Equation (5.16) where  $\gamma_1$  and  $\gamma_2$  are given by Equations (5.19) and (5.20). If  $\Delta_k = \infty$ , stop; the optimal objective value is unbounded. Otherwise, the tableau is updated as described previously. Repeat Step 1.

It will be helpful to distinguish between nonbasic variables at their lower and upper bounds during the simplex iterations. This is done by flagging the corresponding columns by  $\ell$  and u, respectively.

#### Example 5.6

Introduce the slack variables  $x_4$  and  $x_5$ . These are bounded below by 0 and bounded above by  $\infty$ . Initially, the basic variables are  $x_4$  and  $x_5$ , and the nonbasic variables at their lower bound are  $x_1 = x_2 = 0$  and  $x_3 = 1$ . Note that the objective value is -1 and that the values of the basic variables  $x_4$  and  $x_5$  are given by 10 - 1 = 9 and 4 + 1 = 5, respectively.

#### **Iteration 1**

		$\ell$	l	$\ell$			
	Ζ	$x_{l}$	<i>x</i> ₂	<i>x</i> ₃	<i>x</i> ₄	$x_5$	RHS
Z	1	2	4	1	0	0	-1
<i>x</i> ₄	0	2	1	1	1	0	9
<i>x</i> ₅	0	1	(1)	1	0	1	5

The maximum value of  $z_j - c_j$  for lower bounded nonbasic variables is 4 corresponding to  $x_2$ . Therefore,  $x_k = x_2$  is increased. Then  $\mathbf{y}_2 = \begin{bmatrix} 1 \\ 1 \end{bmatrix}$  and  $\Delta_2$  is given by minimum{ $\gamma_1, \gamma_2, u_2 - \ell_2$ } = minimum { $\gamma_1, \gamma_2, 6$ }. Also,  $\gamma_1$  and  $\gamma_2$  are given, according to Equations (5.14) and (5.15), as follows. First,

$$\gamma_1 = \min \left\{\frac{9-0}{1}, \frac{5-0}{1}\right\} = 5$$

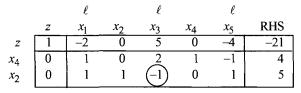
corresponding to  $x_{B_2} = x_5$ , that is, r = 2. This means that  $\Delta_2$  can be increased to value 5 before a basic variable drops to its lower bound. Second,  $\gamma_2 = \infty$ , which means that  $\Delta_2$  can be increased indefinitely without any basic variable reaching its upper bound.

Therefore,  $\Delta_2 = \text{minimum } \{5, \infty, 6\} = 5$ . The objective value is replaced by  $-1 - (z_2 - c_2) \Delta_2 = -1 - 4 \times 5 = -21$  and

$$\begin{bmatrix} x_4\\x_5 \end{bmatrix} = \begin{bmatrix} 9\\5 \end{bmatrix} - \mathbf{y}_2 \Delta_2 = \begin{bmatrix} 9\\5 \end{bmatrix} - \begin{bmatrix} 1\\1 \end{bmatrix} 5 = \begin{bmatrix} 4\\0 \end{bmatrix}.$$

The value of  $x_2$  is given by  $\Delta_2 = 5$ . Moreover,  $x_2$  enters and  $x_5$  leaves. The tableau is updated by pivoting at  $y_{22}$ .

#### **Iteration 2**



All nonbasic variables are at their lower bounds and the maximum value of  $z_j - c_j$  is 5, corresponding to  $x_3$ . Therefore,  $x_3$  enters,  $\mathbf{y}_3 = \begin{bmatrix} 2 \\ -1 \end{bmatrix}$ , and  $\Delta_3$  is given by

$$\Delta_3 = \min(\{\gamma_1, \gamma_2, u_3 - \ell_3\}) = \min(\{\gamma_1, \gamma_2, 3\})$$

Special Simplex Implementations and Optimality Conditions

The values of  $\gamma_1$  and  $\gamma_2$  are obtained from Equations (5.14) and (5.15) as follows:

$$\gamma_1 = \frac{4-0}{2} = 2$$

corresponding to  $x_{B_r} = x_{B_1} = x_4$ , that is, r = 1. This means that  $x_4$  would drop to its lower limit if  $x_3$  were increased by 2. Second,

$$\gamma_2 = \frac{6-5}{1} = 1$$

corresponding to  $x_{B_r} = x_{B_2} = x_2$ , that is, r = 2. This means that  $x_2$  would reach its upper bound if  $x_3$  were increased by 1. Therefore,  $\Delta_3 = \min \{2, 1, 3\} = 1 = \gamma_2$ . Now,  $x_3 = 1 + \Delta_3 = 2$ .

The objective value is replaced by  $-21 - (z_3 - c_3)\Delta_3 = -21 - 5 \times 1 = -26$ .

$$\begin{bmatrix} x_4 \\ x_2 \end{bmatrix} = \begin{bmatrix} 4 \\ 5 \end{bmatrix} - \mathbf{y}_3 \Delta_3 = \begin{bmatrix} 4 \\ 5 \end{bmatrix} - \begin{bmatrix} 2 \\ -1 \end{bmatrix} \mathbf{1} = \begin{bmatrix} 2 \\ 6 \end{bmatrix}.$$

Here,  $x_3$  enters the basis and  $x_2$  reaches its upper bound and leaves the basis. The tableau (except the RHS, which was updated separately) is updated by pivoting at  $y_{r3} = y_{23} = -1$ .

**Iteration 3** 

		$\ell$	u			$\ell$	
	Z	$x_{l}$	<i>x</i> ₂	<i>x</i> ₃	<i>x</i> ₄	<i>x</i> ₅	RHS
Z	1	3	5	0	0	1	-26
<i>x</i> ₄	0	(3)	2	0	1	1	2
<i>x</i> ₃	0	-1	-1	1	0	-1	2

The maximum value of  $z_j - c_j$  for nonbasic variables at their lower bounds is 3, corresponding to  $x_1$ . Therefore,  $x_1$  is increased. Here,  $\mathbf{y}_1 = \begin{bmatrix} 3 \\ -1 \end{bmatrix}$  and  $\Delta_1$  is given by

 $\Delta_1 = \min \{\gamma_1, \gamma_2, u_1 - \ell_1\} = \min \{\gamma_1, \gamma_2, 4\}.$ 

The values of  $\gamma_1$  and  $\gamma_2$  are given by Equations (5.14) and (5.15) as follows. First,

$$\gamma_1 = \frac{2-0}{3} = \frac{2}{3}$$

corresponding to  $x_{B_r} = x_{B_1} = x_4$ , that is, r = 1. This means that if  $x_1$  was increased by 2/3,  $x_4$  would drop to its lower limit and would leave the basis. Second,

$$\gamma_2 = \frac{4-2}{1} = 2$$

corresponding to  $x_{B_r} = x_{B_2} = x_3$ , that is, r = 3. This means that if  $x_1$  was increased by 2,  $x_3$  would reach its upper limit and would leave the basis.

Therefore,  $\Delta_1 = \min(2/3, 2, 4) = 2/3$ . So,  $x_1 = 2/3$ . The objective value is replaced by  $-26 - (z_1 - c_1)\Delta_1 = -26 - 3 \times (2/3) = -28$ .

$$\begin{bmatrix} x_4 \\ x_3 \end{bmatrix} = \begin{bmatrix} 2 \\ 2 \end{bmatrix} - \mathbf{y}_1 \Delta_1 = \begin{bmatrix} 2 \\ 2 \end{bmatrix} - \begin{bmatrix} 3 \\ -1 \end{bmatrix} (2/3) = \begin{bmatrix} 0 \\ 8/3 \end{bmatrix}.$$

Here,  $x_1$  enters the basis and  $x_4$  leaves the basis.

The tableau is updated by pivoting at  $y_{11} = 3$ , and the RHS is updated separately where z = -28,  $x_1 = 2/3$ , and  $x_3 = 8/3$ .

#### **Iteration 4**

			и		l	l	
	Z	$x_{l}$	<i>x</i> ₂	<i>x</i> ₃	$x_4$	$x_5$	RHS
Ζ	1	0	3	0	-1	0	-28
$x_1$	0	1	2/3	0	1/3	1/3	2/3
$x_3$	0	0	-1/3	1	1/3	-2/3	8/3
	ł						

Since  $z_j - c_j \ge 0$  for nonbasic variables at their upper bounds and  $z_j - c_j \le 0$  for nonbasic variables at their lower bounds, then the foregoing tableau gives an optimal solution (is it unique?). The variable values are given by  $(x_1, x_2, x_3, x_4, x_5) = (2/3, 6, 8/3, 0, 0)$  and the objective value is -28.

## 5.3 FARKAS' LEMMA VIA THE SIMPLEX METHOD

Farkas' Lemma is a key ingredient to establishing the Karush–Kuhn–Tucker optimality conditions that are both necessary and sufficient for linear programming problems. The result deals with two linear systems of equations and inequalities, exactly one of which has a solution in any instance. It turns out that the simplex method can be used to provide a constructive proof for this result. We state the lemma, give an insightful proof, and then discuss its geometric interpretation.

#### Lemma 5.1 (Farkas' Lemma)

One and only one of the following two systems has a solution:

System 1: $Ax \ge 0$	and	$\mathbf{cx} < 0;$
System 2: $wA = c$	and	$\mathbf{w} \ge 0,$

where A is a given  $m \times n$  matrix and c is a given *n*-vector.

# Proof

The variables in the two systems are x and w, respectively. The theorem can be restated as follows. If there exists an x with  $Ax \ge 0$  and cx < 0, then there is no  $w \ge 0$  with wA = c. Conversely, if there exists no x with  $Ax \ge 0$  and cx < 0, then there exists a  $w \ge 0$  such that wA = c.

Suppose that System 1 has a solution **x**. If System 2 also has a solution **w**, then  $\mathbf{cx} = \mathbf{wAx} \ge 0$ , since  $\mathbf{w} \ge \mathbf{0}$  and  $\mathbf{Ax} \ge \mathbf{0}$ . This contradicts  $\mathbf{cx} < 0$ ; therefore, System 2 cannot have a solution.

Next, suppose that System 1 does not have a solution. Consider the Problem P: Minimize  $\{cx : Ax \ge 0\}$ . Note that zero is the optimal value for Problem P (why?). Putting P in standard form by writing x = x' - x'', where x',  $x'' \ge 0$ , and denoting the surplus variable vector in the inequality constraints as s, we obtain the equivalent problem:

P': Minimize 
$$\{cx' - cx'' : Ax' - Ax'' - s = 0, x', x'', s \ge 0\}$$
.

Note that  $\mathbf{x}' = \mathbf{x}'' = \mathbf{0}$ ,  $\mathbf{s} = \mathbf{0}$  is an optimal extreme point solution to P'. Starting with  $\mathbf{s}$  as the initial set of basic variables, we can use a cycling prevention rule to obtain an optimal basis for P' such that " $z_j - c_j$ "  $\leq 0$  for all the variables. (Such a

basis exists by Theorem 4.1.) Let  $\mathbf{w} = \mathbf{c}_B \mathbf{B}^{-1}$  be the set of simplex multipliers associated with this basis **B**, say. Since  $\mathbf{z}_j - \mathbf{c}_j = \mathbf{w}\mathbf{a}_j - \mathbf{c}_j^* \le 0$  for all the variables, we get  $\mathbf{w}\mathbf{A} - \mathbf{c} \le \mathbf{0}$ ,  $-\mathbf{w}\mathbf{A} + \mathbf{c} \le \mathbf{0}$ , and  $-\mathbf{w} \le \mathbf{0}$  from the columns of the variables  $\mathbf{x}'$ ,  $\mathbf{x}''$ , and  $\mathbf{s}$ , respectively. Hence, we have constructively obtained a  $\mathbf{w} \ge \mathbf{0}$  such that  $\mathbf{w}\mathbf{A} = \mathbf{c}$ . The proof is complete.

# Alternative Forms of Farkas' Lemma

Several variants of Lemma 5.1 exist that deal with other pairs of systems of equations and inequalities, exactly one of which has a solution in any instance. These results are collectively known as *Theorems of the Alternative*. We state one such variant as Corollary 5.1 for the sake of illustration and present another form of this result in Exercise 5.34.

## Corollary 5.1 (Alternative Form of Farkas' Lemma)

One and only one of the following two systems has a solution:

System 1: $Ay \leq 0, y \leq 0$ ,	and	cy > 0;
System 2: $wA \le c$	and	$\mathbf{w} \ge 0$ .

This form can be easily deduced from the format in Lemma 5.1 by changing

System 2 into equality form. Since  $\mathbf{wA} \le \mathbf{c}$  and  $\mathbf{w} \ge \mathbf{0}$  is equivalent to  $(\mathbf{w}, \mathbf{v}) \begin{pmatrix} \mathbf{A} \\ \mathbf{I} \end{pmatrix} = \mathbf{c}$ and  $(\mathbf{w}, \mathbf{v}) \ge (\mathbf{0}, \mathbf{0})$ , then from Lemma 5.1, System 1 must read  $\begin{pmatrix} \mathbf{A} \\ \mathbf{I} \end{pmatrix} \mathbf{x} \ge \begin{pmatrix} \mathbf{0} \\ \mathbf{0} \end{pmatrix}$  and  $\mathbf{cx} < \mathbf{0}$ , that is,  $\mathbf{Ax} \ge \mathbf{0}$ ,  $\mathbf{x} \ge \mathbf{0}$ , and  $\mathbf{cx} < \mathbf{0}$ . Putting  $\mathbf{y} = -\mathbf{x}$  gives the desired result.

#### **Geometric Interpretation of Farkas' Lemma**

Denote the *i*th row of **A** by  $\mathbf{a}^i$ , i = 1, ..., m, and consider System 2. Here,  $\mathbf{wA} = \mathbf{c}$ and  $\mathbf{w} \ge \mathbf{0}$  simply means that  $\mathbf{c} = \sum_{i=1}^m w_i \mathbf{a}^i$ ,  $w_i \ge 0$  for i = 1, ..., m. In other words, System 2 has a solution if and only if **c** belongs to the cone generated by the rows of **A**, namely the vectors  $\mathbf{a}^1$ , ...,  $\mathbf{a}^m$ . Hence, Farkas' Lemma asserts that either **c** belongs to the cone generated by the rows **A** or it does not. In the former case, System 1 has no solution, and in the latter case, it does. For convenience in illustration, let us equivalently restate System 1 as requiring to find a solution **y** satisfying  $\mathbf{Ay} \le \mathbf{0}$  and  $\mathbf{cy} > 0$  (put  $\mathbf{y} = -\mathbf{x}$ ). Geometrically, such a vector **y** should make an angle  $\ge 90^\circ$  with each row of **A** since  $\mathbf{a}^i \mathbf{y} \le 0$  for i = 1, ..., m, and it

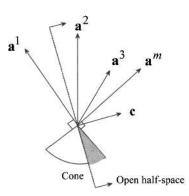


Figure 5.2. System 1 has a solution.

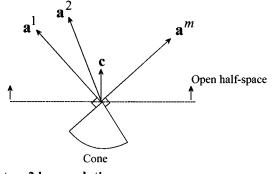


Figure 5.3. System 2 has a solution.

should make an angle  $< 90^{\circ}$  with the vector **c** since  $\mathbf{cy} > 0$ . Therefore, System 1 has a solution if and only if the intersection of the *cone* {**y**:  $\mathbf{Ay} \le \mathbf{0}$ } and the *open half–space* {**y**:  $\mathbf{cy} > 0$ } is not empty. Figure 5.2 shows a case where System 1 has a solution (with any **y** in the shaded region yielding a solution  $\mathbf{x} = -\mathbf{y}$  to System 1). Figure 5.3 shows a case where System 2 has a solution. Accordingly, System 2 has no solution in Figure 5.2, and System 1 has no solution in Figure 5.3.

## 5.4 THE KARUSH-KUHN-TUCKER OPTIMALITY CONDITIONS

The Karush–Kuhn–Tucker (KKT) conditions form the backbone of nonlinear programming in general. These conditions are necessary for optimality for differentiable nonlinear programming problems that satisfy certain regularity conditions (known as constraint qualifications) and suffice to indicate optimality for certain differentiable nonlinear programming problems that satisfy various generalized convexity properties (see the Notes and References section). For linear programming problems, these conditions are both necessary and sufficient, as we shall be seeing, and hence form an important characterization of optimality. These conditions will be widely used in the remainder of this book. Later, we present a simple, geometrically motivated derivation of this result for linear programming problems. (In fact, this derivation can be readily generalized to obtain necessary optimality conditions for differentiable nonlinear programming problems under suitable constraint qualifications by considering appropriate first–order linearizations at an optimal solution.)

## The Karush–Kuhn–Tucker Conditions for Inequality Constrained Problems

Consider the following linear programming problem:

 $\begin{array}{ll} \text{Minimize} & \mathbf{cx} \\ \text{subject to} & \mathbf{Ax} \geq \mathbf{b} \\ & \mathbf{x} \geq \mathbf{0}, \end{array}$ 

where **c** is an *n*-vector, **b** is an *m*-vector, and **A** is an  $m \times n$  matrix. Let  $\overline{\mathbf{x}}$  be any feasible solution to this problem. Denote by  $\mathbf{G}\mathbf{x} \ge \mathbf{g}$  the set of inequalities from  $\mathbf{A}\mathbf{x} \ge \mathbf{b}$  and  $\mathbf{x} \ge \mathbf{0}$  that are binding at  $\overline{\mathbf{x}}$ . Observe that if  $\overline{\mathbf{x}}$  is an optimal solution, then there cannot be any improving feasible direction **d** at  $\overline{\mathbf{x}}$ . Mathematically, there cannot be a direction **d** such that  $\mathbf{cd} < 0$  and  $\mathbf{Gd} \ge \mathbf{0}$ . Otherwise, by moving along such a direction from  $\overline{\mathbf{x}}$ , the objective function value would fall, since  $\mathbf{cd} < 0$ , and we would remain feasible to the constraints  $\mathbf{G}\mathbf{x} \ge \mathbf{g}$ , since  $\mathbf{G}(\overline{\mathbf{x}} + \lambda \mathbf{d}) = \mathbf{G}\overline{\mathbf{x}} + \lambda \mathbf{G}\mathbf{d} = \mathbf{g} + \lambda \mathbf{G}\mathbf{d} \ge \mathbf{g}$ , for any  $\lambda \ge 0$ . Moreover, for some step length  $\lambda > 0$ , we would also remain feasible to the constraints that are nonbinding at  $\overline{\mathbf{x}}$ . Since the system  $\mathbf{cd} < 0$  and  $\mathbf{Gd} \ge \mathbf{0}$  cannot have a solution, by using Farkas' Lemma, we deduce that there exists a  $\mathbf{u} \ge \mathbf{0}$  such that  $\mathbf{u}\mathbf{G} = \mathbf{c}$ . Let us now rewrite this statement in terms of the constraints  $\mathbf{A}\mathbf{x} \ge \mathbf{b}$  and  $\mathbf{x} \ge \mathbf{0}$ . Toward this end, let  $\mathbf{a}^i$  be the *i*th row of  $\mathbf{A}$ , i = 1, ..., m, and let  $\mathbf{e}_i$  be a vector of zeros except for a 1 in the *j*th position. Define

$$I = \{i : \mathbf{a}^{t} \,\overline{\mathbf{x}} = b_{i}\}$$

as the set of binding constraints at  $\overline{\mathbf{x}}$  from the set  $A\mathbf{x} \ge \mathbf{b}$ , and define

$$J = \{j : \overline{x}_j = 0\}$$

as the set of binding constraints at  $\overline{\mathbf{x}}$  from the set  $\mathbf{x} \ge \mathbf{0}$ . Hence, the rows of **G** are comprised of  $\mathbf{a}^i$ ,  $i \in I$ , and  $\mathbf{e}_j$ ,  $j \in J$ . Accordingly, letting  $\mathbf{u} = (w_i \text{ for } i \in I, v_j \text{ for } j \in J) \ge 0$ , we can rewrite the conditions  $\mathbf{u}\mathbf{G} = \mathbf{c}, \mathbf{u} \ge \mathbf{0}$  as

$$\sum_{i \in I} w_i \mathbf{a}^i + \sum_{i \in J} v_j \mathbf{e}_j = \mathbf{c}$$
(5.21)

$$w_i \ge 0 \text{ for } i \in I, \quad \text{and} \quad v_j \ge 0 \text{ for } j \in J.$$
 (5.22)

Equations (5.21) and (5.22), along with the feasibility of  $\bar{\mathbf{x}}$  are the KKT conditions for the foregoing linear programming problem. So far, we have shown that these conditions must necessarily hold at an optimal solution  $\bar{\mathbf{x}}$  to this problem. *Geometrically*, Equations (5.21) and (5.22) assert that the objective gradient  $\mathbf{c}$  can be represented as a nonnegative linear combination of the gradients of the binding constraints at an optimal solution, where  $\mathbf{a}^i$  is the gradient of the constraint  $\mathbf{a}^i \mathbf{x} \ge b_i$  and  $\mathbf{e}_j$  is the gradient of the constraint  $x_j \ge 0$ . In other words, Equations (5.21) and (5.22) say that the objective gradient  $\mathbf{c}$  must lie in the cone generated by the gradients of the binding constraints.

Conversely, suppose that Equations (5.21) and (5.22) hold at some feasible point  $\overline{\mathbf{x}}$  with *I* and *J* as defined. Consider any other feasible solution  $\hat{\mathbf{x}}$  to the linear program. Then, multiplying both sides of Equation (5.21) by  $(\hat{\mathbf{x}} - \overline{\mathbf{x}})$  and using the fact that  $\mathbf{a}^i \overline{\mathbf{x}} = b_i$  for  $i \in I$  and  $\mathbf{e}_i \overline{\mathbf{x}} = 0$  for  $j \in J$ , we obtain

$$\mathbf{c}\hat{\mathbf{x}} - \mathbf{c}\overline{\mathbf{x}} = \sum_{i \in I} w_i (\mathbf{a}^i \hat{\mathbf{x}} - b_i) + \sum_{j \in J} v_j \mathbf{e}_j \hat{\mathbf{x}} \ge 0$$

since  $\mathbf{a}^i \hat{\mathbf{x}} \ge b_i$  for  $i \in I$ ,  $\mathbf{e}_j \hat{\mathbf{x}} \ge 0$  for  $j \in J$ , and Equation (5.22) holds true. Hence,  $\mathbf{c}\hat{\mathbf{x}} \ge \mathbf{c}\overline{\mathbf{x}}$  for any feasible solution  $\hat{\mathbf{x}}$  (in fact, feasible simply to the inequalities binding at  $\overline{\mathbf{x}}$ ), and so,  $\overline{\mathbf{x}}$  is an optimal solution.

Consequently, we have shown that a feasible solution  $\overline{\mathbf{x}}$  is optimal to the foregoing linear program if and only if Equations (5.21) and (5.22) hold true, that is, *if and only if the objective gradient* **c** *lies in the cone generated by the gradients of the binding constraints at*  $\overline{\mathbf{x}}$ . Hence, the KKT conditions given by Equations (5.21) and (5.22) along with the feasibility of  $\overline{\mathbf{x}}$  are both necessary and sufficient for the optimality of  $\overline{\mathbf{x}}$ . These conditions are usually written in the following convenient form. Define the vectors  $\mathbf{w} = (w_1, ..., w_m) \ge \mathbf{0}$  and  $\mathbf{v} = (v_1, ..., v_n) \ge \mathbf{0}$ . Note that  $w_i$  and  $v_j$  must be zero corresponding to the nonbinding constraints. Under this restriction, Equation (5.21) can be written as  $\mathbf{wA} + \mathbf{vI} = \mathbf{c}$ , or simply,  $\mathbf{wA} + \mathbf{v} = \mathbf{c}$ . Hence, the KKT conditions can be equivalently stated as requiring a solution ( $\mathbf{x}, \mathbf{w}, \mathbf{v}$ ) to the following system:

$$\mathbf{A}\mathbf{x} \ge \mathbf{b}, \qquad \mathbf{x} \ge \mathbf{0} \tag{5.23}$$

$$\mathbf{wA} + \mathbf{v} = \mathbf{c}, \qquad \mathbf{w} \ge \mathbf{0}, \mathbf{v} \ge \mathbf{0} \tag{5.24}$$

$$w(Ax - b) = 0, vx = 0.$$
 (5.25)

The first condition (5.23) merely states that the candidate point must be feasible; that is, it must satisfy the constraints of the problem. This is usually referred to as *primal feasibility*. The second condition (5.24) is usually referred to as *dual feasibility*, since it corresponds to feasibility of a problem closely related to the original problem. This problem is called the *dual problem* and will be discussed in detail in Chapter 6. Here, w and v are called the *Lagrangian multipliers* (or *Lagrange multipliers*, or *dual variables*) corresponding to the constraints  $Ax \ge b$ and  $x \ge 0$ , respectively. Finally, the third condition (5.25) is usually referred to as *complementary slackness*. Since  $w \ge 0$  and  $Ax \ge b$ , then w(Ax - b) = 0 if and only if either  $w_i$  is 0 or else the *i*th slack variable is 0, that is, the *i*th constraint in  $Ax \ge$ **b** is binding. Similarly, vx = 0 if and only if either  $x_j$  is 0 or else  $v_j$  is 0. Hence, Equations (5.24) and (5.25) are equivalent to Equations (5.21) and (5.22).

The following example illustrates the Karush-Kuhn-Tucker conditions.

#### Example 5.7

Equations (5.23), (5.24), and (5.25) represent a useful tool in verifying whether a certain point is optimal. To illustrate, suppose we were told that the optimal solution of the foregoing problem is the point (0, 0). We see geometrically in Figure 5.4 or by using the simplex method that (0, 0) is not an optimal solution. First, inequality (5.23) holds since (0, 0) is indeed a feasible solution. Since none of the first two constraints is binding (that is,  $x_1 - 2x_2 > -4$  and  $-x_1 - x_2 > -4$ ), then  $w_1 = w_2 = 0$ , in order to satisfy Equation (5.25). Since  $\mathbf{w} = \mathbf{0}$ , then from

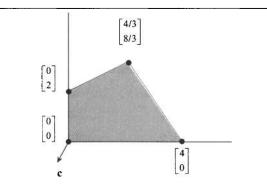


Figure 5.4. Verification of the KKT conditions.

Equation (5.24) we must have  $\mathbf{c} = \mathbf{v}$ , that is,  $\mathbf{v} = (-1, -3)$ . However, this violates the nonnegativity of  $\mathbf{v}$ . Therefore, (0, 0) could not be an optimal solution for this problem.

Now, suppose that we were told that the optimal point is (4/3, 8/3). In order to check whether this is a true statement, we can use the KKT conditions. Since  $x_1$ ,  $x_2 > 0$ , then  $v_1 = v_2 = 0$  in order to satisfy complementary slackness. From Equation (5.24), w must satisfy the system  $\mathbf{c} - \mathbf{wA} = \mathbf{0}$ , that is,

$$w_1 - w_2 = -1$$
  
$$-2w_1 - w_2 = -3$$

and hence  $w_1 = 2/3$  and  $w_2 = 5/3$ . Note that  $\mathbf{w} \ge \mathbf{0}$  and  $\mathbf{A}\mathbf{x} = \mathbf{b}$ , and hence,  $\mathbf{w}(\mathbf{A}\mathbf{x} - \mathbf{b}) = 0$ . Therefore, conditions (5.23), (5.24), and (5.25) hold true, and (4/3,8/3) is indeed an optimal solution.

The following example illustrates the geometric interpretation of the KKT conditions.

## Example 5.8

The gradients of the objective function and the constraints are given below:

$$c = (-1, -3)$$
  

$$a^{1} = (1, -2)$$
  

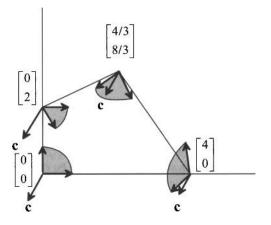
$$a^{2} = (-1, -1)$$
  

$$e_{1} = (1, 0)$$
  

$$e_{2} = (0, 1).$$

Let us consider the four extreme points of Figure 5.5.

- 1. The extreme point  $\mathbf{x} = (0, 0)^t$ : The binding constraints are the nonnegativity constraints. We see from Figure 5.5 that **c** does not belong to the cone of the gradients  $\mathbf{e}_1$  and  $\mathbf{e}_2$  of the binding constraints. Therefore,  $(0,0)^t$  is not optimal.
- 2. The extreme point  $\mathbf{x} = (0,2)^t$ : The binding constraints are  $x_1 2x_2 \ge -4$  and  $x_1 \ge 0$ . Here, **c** does not belong to the cone generated by the gradients  $\mathbf{a}^1$  and  $\mathbf{e}_1$  of the binding constraints. So,  $(0,2)^t$  is not optimal.



## Figure 5.5. Geometry of the KKT conditions.

- 3. The extreme point  $\mathbf{x} = (4/3, 8/3)^t$ : The binding constraints are  $x_1 2x_2 \ge -4$  and  $-x_1 x_2 \ge -4$ . Here, **c** belongs to the cone of the gradients  $\mathbf{a}^1$  and  $\mathbf{a}^2$  of the binding constraints. Therefore,  $(4/3, 8/3)^t$  is an optimal point.
- 4. The extreme point  $\mathbf{x} = (4,0)^t$ : The binding constraints are  $-x_1 x_2 \ge -4$  and  $x_2 \ge 0$ . Here, **c** does not belong to the cone generated by the gradients  $\mathbf{a}^2$  and  $\mathbf{e}_2$  of the binding constraints, and hence,  $(4,0)^t$  is not optimal.

## The Karush-Kuhn-Tucker Conditions for Equality Constraints

Consider the following linear programming problem in equality form:

$$\begin{array}{ll} \text{Minimize} & \mathbf{cx} \\ \text{subject to} & \mathbf{Ax} = \mathbf{b} \\ & \mathbf{x} \ge \mathbf{0}. \end{array}$$

By changing the equality into two inequalities of the form  $Ax \ge b$  and  $-Ax \ge -b$ , the KKT conditions developed earlier would simplify to

$$\mathbf{A}\mathbf{x} = \mathbf{b}, \qquad \mathbf{x} \ge \mathbf{0} \tag{5.26}$$

 $\mathbf{wA} + \mathbf{v} = \mathbf{c}, \quad \mathbf{w} \text{ unrestricted}, \quad \mathbf{v} \ge \mathbf{0}$  (5.27)

$$\mathbf{v}\mathbf{x} = \mathbf{0}.\tag{5.28}$$

The main difference between these conditions and the conditions for the inequality problem is that the Lagrangian multiplier vector (or dual vector) w corresponding to the constraint Ax = b is unrestricted in sign.

## **Optimality at a Basic Feasible Solution**

Consider the following problem:

$$\begin{array}{ll} \text{Minimize} & \mathbf{cx} \\ \text{subject to} & \mathbf{Ax} = \mathbf{b} \\ & \mathbf{x} \ge \mathbf{0}. \end{array}$$

Assume that rank (A) = m. Let us reinvestigate how the simplex method recognizes an optimal basic feasible solution. Suppose that we have a basic feasible solution **x** with basis **B** and let us examine conditions (5.26), (5.27), and (5.28). Obviously, (5.26) holds true. The condition  $\mathbf{c} - \mathbf{wA} - \mathbf{v} = \mathbf{0}$  can be rewritten as follows, where **v** is decomposed into  $\mathbf{v}_B$  and  $\mathbf{v}_N$ :

$$(\mathbf{c}_B, \mathbf{c}_N) - \mathbf{w}(\mathbf{B}, \mathbf{N}) - (\mathbf{v}_B, \mathbf{v}_N) = (\mathbf{0}, \mathbf{0}).$$
(5.29)

To satisfy the complementary slackness condition  $\mathbf{vx} = 0$ , since  $\mathbf{x}_N = \mathbf{0}$ , it suffices to have  $\mathbf{v}_B = \mathbf{0}$ , so that  $\mathbf{vx} = \mathbf{v}_B \mathbf{x}_B + \mathbf{v}_N \mathbf{x}_N = 0$ . With  $\mathbf{v}_B = \mathbf{0}$ , Equation (5.29) reduces to the following two equations:

$$\mathbf{c}_B - \mathbf{w}\mathbf{B} = \mathbf{0}$$
$$\mathbf{c}_N - \mathbf{w}\mathbf{N} - \mathbf{v}_N = \mathbf{0}$$

From the first equation we get  $\mathbf{w} = \mathbf{c}_B \mathbf{B}^{-1}$ , and from the second equation we get  $\mathbf{v}_N = \mathbf{c}_N - \mathbf{w}\mathbf{N} = \mathbf{c}_N - \mathbf{c}_B \mathbf{B}^{-1}\mathbf{N}$ .

To summarize, given a basic feasible solution, condition (5.26) automatically holds true. Equation (5.28) is satisfied by letting  $\mathbf{v}_B = \mathbf{0}$ , and the condition  $\mathbf{wA} + \mathbf{v} = \mathbf{c}$  is satisfied by letting  $\mathbf{w} = \mathbf{c}_B \mathbf{B}^{-1}$  and  $\mathbf{v}_N = \mathbf{c}_N - \mathbf{c}_B \mathbf{B}^{-1} \mathbf{N}$ . The only possible source of violation of the Karush–Kuhn–Tucker conditions is that  $\mathbf{v}_N$  might not be nonnegative. Note, however, that  $\mathbf{v}_N$  consists of the  $(c_j - z_j)$ –values for the nonbasic variables. Therefore, the nonnegativity of  $\mathbf{v}_N$  in Equation (5.27) is violated if  $c_j - z_j < 0$  for some nonbasic variable. Of course, if  $c_j - z_j \ge 0$  for each nonbasic variable, then  $\mathbf{v}_N \ge \mathbf{0}$  and all the Karush–Kuhn–Tucker conditions are met. These are precisely the simplex termination criteria.

#### **Reinterpretation of the Simplex Method**

From the previous discussion, the simplex method can be interpreted as a systematic procedure for approaching an optimal extreme point satisfying the Karush–Kuhn–Tucker conditions. At each iteration, feasibility (called primal feasibility) is satisfied, and hence, condition (5.26) always holds true. Also, complementary slackness is always satisfied, since either a variable  $x_j$  is nonbasic

and has value zero, or else  $v_j = c_j - z_j = 0$ , and hence  $v_j x_j = 0$  for all j, i.e.,

#### **Special Simplex Implementations and Optimality Conditions**

 $\mathbf{vx} = 0$ . Therefore, condition (5.28) is always satisfied during the simplex method. Condition (5.27) (called *dual feasibility*; more on this in Chapter 6) is partially violated during the iterations of the simplex method. Condition (5.27) has two portions, namely,  $\mathbf{wA} + \mathbf{v} = \mathbf{c}$  and  $\mathbf{v} \ge \mathbf{0}$ . The first portion always holds true by letting  $\mathbf{w} = \mathbf{c}_B \mathbf{B}^{-1}$  and  $\mathbf{v} = (\mathbf{v}_B, \mathbf{v}_N) = (\mathbf{0}, \mathbf{c}_N - \mathbf{c}_B \mathbf{B}^{-1} \mathbf{N})$ . However, the second portion, namely nonnegativity of  $\mathbf{c}_N - \mathbf{c}_B \mathbf{B}^{-1} \mathbf{N}$ , which is part of dual feasibility, is violated, until of course, an optimal basis is reached. To summarize, the simplex method always satisfies primal feasibility and complementary slackness. Dual feasibility is violated, and the violation is used to try and improve the objective function value by increasing the nonbasic variable having the most negative  $c_j - z_j$ , for example, until dual feasibility is also satisfied.

## Finding the Lagrangian Multipliers from the Simplex Tableau

We already know that  $\mathbf{v}_B = \mathbf{0}$  and  $\mathbf{v}_N = \mathbf{c}_N - \mathbf{c}_B \mathbf{B}^{-1} \mathbf{N}$ . Therefore, the Lagrangian multiplier  $v_j$  corresponding to the constraint  $x_j \ge 0$  can be easily obtained from row 0 of the simplex tableau. More precisely,  $v_j$  is the negative of the  $z_j - c_j$  entry in row 0 under the  $x_j$  column.

Now, we turn to the Lagrangian vector  $\mathbf{w} = \mathbf{c}_B \mathbf{B}^{-1}$  corresponding to the constraints  $\mathbf{A}\mathbf{x} = \mathbf{b}$ . The method for obtaining  $\mathbf{w}$  from the simplex tableau was discussed in Chapter 3. We shall elaborate on this further. Recall that row 0 of the simplex method consists of  $z_j - c_j$  for j = 1,...,n, which is given by the vector  $\mathbf{c}_B \mathbf{B}^{-1} \mathbf{A} - \mathbf{c}$ . If the matrix  $\mathbf{A}$  has an identity matrix as a portion of its columns, then in row 0 under these columns, we have  $\mathbf{c}_B \mathbf{B}^{-1} \mathbf{I} - \hat{\mathbf{c}} = \mathbf{w} - \hat{\mathbf{c}}$ , where  $\hat{\mathbf{c}}$  is the part of the cost vector  $\mathbf{c}$  corresponding to the identity columns in the original problem. By simply adding the vector  $\hat{\mathbf{c}}$  to  $\mathbf{w} - \hat{\mathbf{c}}$  in row 0, we get  $\mathbf{w}$ .

## EXERCISES

[5.1] Solve the following linear program by the revised simplex method:

Minimize	$x_1$	+	$4x_2$		$7x_{3}$	+	$x_4$	+	$5x_5$		
subject to	$x_1$	_	$(3/4)x_2$	+	$2x_{3}$	_	$(1/4) x_4$		-	Ŧ	
		_	$(1/4) x_2^{-}$	+	$3x_3$	—	$(3/4) x_4$	+	$x_5$	=	5
	$x_1$ ,		$x_{2},$		$x_{3},$		$x_4$ ,		$x_5$	≥	0.

[5.2] Solve the following linear program by the revised simplex method:

Maximize			$2x_2$	+	$x_3$		
subject to	$x_1$		$2x_2$			≥	4
	$x_1$	+	$x_2^-$	+	$x_3$	$\leq$	7
	$2x_1$	_	$x_2^-$	—	$x_3$	≤	5
	$x_1$ ,		$x_{2}^{-}$ ,		$x_3$	≥	0.

[5.3] Solve the following problem by the revised simplex method using the product form of the inverse:

Maximize	$3x_1$	+	$2x_{2}$	+	$x_3$	+	$x_4$		
subject to									
			$\bar{x_2}$						
			$4x_{2}^{-}$						
	$x_1$ ,		$x_{2}^{-}$ ,		$x_{3}^{2}$ ,		$x_4$	$\geq$	0.

[5.4] Repeat Exercise 5.3 using an LU-factorization of the basis.

[5.5] Solve Exercise 5.1 using the product form of the inverse.

[5.6] Verify the entries in Table 5.1.

[5.7] An automobile manufacturer has contracted to export 400 cars of model A and 500 cars of model B overseas. The model A car occupies a volume of 12 cubic meters, and the model B car occupies a volume of 16 cubic meters. Three ships for transporting the automobiles are available. These arrive at the port of destination at the beginning of January, the middle of February, and the end of March, respectively. The first ship only transports model A cars at \$450 per automobile. The second and third ships transport both types at a cost of \$35 and \$40 per cubic meter, respectively. The first ship can only accommodate 200 cars, and the second and third ships have available volumes of 4500 and 6000 cubic meters, respectively. If the manufacturer has contracted to deliver at least 250 and 200 cars of models A and B by the middle of February and the remainder by the end of March, what is the shipping pattern that minimizes the total cost? Use the revised simplex method.

**[5.8]** Apply the revised simplex method to the following problem, both with and without the lexicographic cycling prevention rule. (This is the example used in Chapter 4 to illustrate cycling.)

Minimize				_	$(3/4) x_4$	ł	$20x_5$	-	$(1/2) x_6$	+	$6x_7$		0
subject to	$x_1$			+	$(1/4) x_4$	-	$\delta x_5$	-	$x_6$	+	$9x_{7}$	=	0
	-	$x_2$		+	$(1/2) x_4$	_	$12x_{5}$	_	$(1/2)x_6$	+	$3x_7$	=	0
			$x_3$					+	$x_6$			=	1
	$x_1$ ,	$x_2,$	<i>x</i> ₃ ,		$x_4$ ,		$x_5$ ,		$x_6$ ,		<i>x</i> ₇	≥	0.

[5.9] In the revised simplex method with the product form of the inverse, the number of elementary matrices increases by 1 at each iteration. If the number of elementary matrices becomes excessive, it would be necessary to reinvert **B**. Let **B** 

be a basis. Show how **B** can be reinverted such that  $\mathbf{B}^{-1}$  is represented as the product of *m* elementary matrices. Illustrate by an example.

[5.10] Determine the number of multiplications and additions needed per iteration of the revised simplex method using the product form of the inverse. How can we take advantage of sparsity of nonzero elements in the matrix A? Give a detailed comparison between the simplex method and the revised simplex method using the product form of the inverse. Repeat using an LU-factorization of the basis.

[5.11] How would you use the revised simplex method to solve a bounded variables linear programming problem? Consider the following bounded variables linear program:

Maximize  $z = x_1 - 2x_2$ subject to  $-x_1 - x_2 \le 1$  $2x_1 - x_2 \le 1$  $-2 \le x_1 \le 1$  $x_2 \le 2.$ 

- a. Draw the feasible region in the  $(x_1, x_2)$  space and identify the optimal solution. Is this degenerate? Why or why not?
- b. For the extreme point  $(x_1, x_2) = (1, 1)$ , identify the working basis **B** and set up the revised simplex tableau by determining  $\mathbf{B}^{-1}$ ,  $\mathbf{c}_B \mathbf{B}^{-1}$ , the objective function value, and the basic variable values. Continue solving the problem from this basic feasible solution using the bounded variables *revised* simplex algorithm.
- c. Denote the right-hand-sides of the first two constraints by  $b_1$  and  $b_2$ . What conditions must  $b_1$  and  $b_2$  satisfy for the optimal partition to remain optimal?

[5.12] Use the simplex method for bounded variables to solve the following problem:

Minimize	$x_1$	+	$2x_2$	+	$3x_3$	_	$x_4$		
subject to									6
	$-x_1$	+	$2x_2$	_	$x_3$	+	$x_4$	$\leq$	8
	$2x_1$	+	$x_2^-$	-	x3		·	$\geq$	2
	•		-				$x_1$	$\leq$	3
					1	$\leq$	$x_2$	$\leq$	4
					0	$\leq$	$\bar{x_3}$	$\leq$	8
					2	$\leq$	$x_4$	$\leq$	5.

[5.13] Use the simplex method for bounded variables to solve the following problem:

Maximize	$2x_1$	+	$x_2$	+	$3x_3$		
subject to							12
	$-x_1$	+	$x_2$		-	$\leq$	4
	-		$x_2$	+	$2x_3$	$\leq$	8
			Ō	$\leq$	$x_1$	$\leq$	3
			0	$\leq$	$x_2$	$\leq$	5
			0	$\leq$	$\bar{x_3}$	$\leq$	4.

[5.14] Solve the following problem by the simplex method for bounded variables:

Maximize 
$$2x_1 + 3x_2 - 2x_3$$
  
subject to  $x_1 + 3x_2 + x_3 \le 8$   
 $2x_1 + x_2 - x_3 \ge 3$   
 $x_1 \le 4$   
 $-2 \le x_2 \le 3$   
 $x_3 \ge 2$ .

[5.15] A manufacturing firm would like to plan its production/inventory policy for the months of August, September, October, and November. The product under consideration is seasonal, and its demand over the particular months is estimated to be 500, 600, 800, and 1200 units, respectively. Currently, the monthly production capacity is 600 units with a unit cost of \$30. Management has decided to install a new production system with a monthly capacity of 1200 units at a unit cost of \$35. However, the new system cannot be installed until the middle of November. Assume that the starting inventory is 250 units and that at most 400 units can be stored during any given month. If the holding inventory cost per month per item is \$5, find the production schedule that minimizes the total production and inventory cost using the bounded simplex method. Assume that demand must be satisfied and that 100 units are required in inventory at the end of November.

[5.16] a. Solve the following (knapsack) problem.

b. Give a generalized closed-form solution for the following problem in terms of the ratios  $c_j/a_j$ , j = 1, ..., n:

where  $c_i$  and  $a_i$  are positive scalars for each j.

- c. What is the form of the optimal solution if  $c_j$  and  $a_j$  are allowed to be any scalars in Part (b)?
- d. Extend Parts (b) and (c) to include upper bounds on the variables.

[5.17] Consider the problem: Minimize  $\mathbf{cx}$  subject to  $\mathbf{Ax} = \mathbf{b}, \ell \le \mathbf{x} \le \mathbf{u}$ . Show in detail that the collection of extreme points and the collection of basic feasible solutions as defined in Section 5.2 are nonempty and equal, given that the problem is feasible and that  $\ell$  is finite.

**[5.18]** For the bounded variables linear program, what is the relationship between basic feasible partitions  $[\mathbf{B}, \mathbf{N}_1, \mathbf{N}_2]$  and extreme points? What is the relationship between adjacent basic feasible partitions and adjacent extreme points, both for the nondegenerate and the degenerate cases?

[5.19] Consider the problem: Minimize  $\mathbf{cx}$  subject to  $\mathbf{Ax} = \mathbf{b}$ ,  $\mathbf{0} \le \mathbf{x} \le \mathbf{u}$ . Show that the basic feasible solutions defined in Section 5.2, and the basic feasible solutions that would be obtained if the constraint  $\mathbf{x} \le \mathbf{u}$  is transformed into  $\mathbf{x} + \mathbf{x}_s = \mathbf{u}$  and

 $\mathbf{x}_s \geq \mathbf{0}$  are equivalent.

[5.20] Compare the simplex method of Chapter 3 with the lower-upper bounded simplex method. Determine the number of operations (additions, multiplications, and so on) when each of the two methods is applied to the same lower-upper bounded linear program.

[5.21] Show in detail that the simplex method for bounded variables discussed in Section 5.2 converges in a finite number of steps in the absence of degeneracy. Discuss in detail the problem of degeneracy and prove that the lexicographic rule given in Section 5.2 maintains strongly feasible basic partitions and prevents cycling.

[5.22] Using the characterization in Exercise 5.19 for the problem: Minimize cx subject to Ax = b,  $0 \le x \le u$ , and the discussion on Bland's cycling prevention rule in Section 4.5, devise a version of Bland's Rule for this bounded variables linear program.

**[5.23]** Illustrate the lexicographic as well as Bland's cycling prevention rules on the following bounded variables linear program:

Maximize 
$$z = 2x_1 + x_2$$
  
subject to  $-2x_1 + x_2 \le 0$   
 $2x_1 + 3x_2 \le 6$   
 $x_1 - x_2 \le 1$   
 $0 \le x_1 \le 1, \quad 0 \le x_2 \le 3/2.$ 

[5.24] Solve the following problem by the simplex method for bounded variables:

[5.25] Solve the following problem by the simplex method for bounded variables:

Minimize	$2x_1$	+	$6x_2$	_	$x_3$		$4x_4$	+	$x_5$		
subject to										=	10
-	$2x_1$	+	$8x_2$	_	$3x_3$	+	$x_4$		2	=	7
	•		-		5				$x_1$	$\leq$	3
							1	$\leq$	$x_2$	$\leq$	4
							0	$\leq$	$\bar{x_3}$	$\leq$	8
							1	$\leq$	$x_4$	$\leq$	2
							0	$\leq$	$x_5$	$\leq$	4.

[5.26] Consider the following problem:

Minimize	$x_1$	+	$3x_2$	+	$4x_3$		
subject to	$-x_1$	_	$2x_2$	-	$x_3$	$\leq$	-12
	$-x_1$	-	$x_2$	+	$2x_3$	$\leq$	-6
	$3x_1$	_	$3x_{2}^{-}$	-	$4x_3$	$\leq$	-24
	$x_{l}$ ,		$x_{2}^{-}$ ,		$x_3$	≥	0.

Let  $x_a$  be an artificial variable with an activity vector  $\hat{\mathbf{b}} \leq \mathbf{b} = (-12, -6, -24)^t$ . Introducing the restrictions  $0 \leq x_a \leq 1$  and letting  $x_a = 1$  would lead to a starting basic feasible solution of the new system. Use the bounded simplex method to find a basic feasible solution of the original system.

[5.27] Solve the following problem by the simplex method for bounded variables:

**[5.28]** Solve the following problem by the simplex method for bounded variables. Begin with  $x_1$  at its lower bound and  $x_2$  at its upper bound.

Maximize	$3x_1$	+	$2x_2$		
subject to	$x_1$	+	$2x_{2}^{-}$	$\leq$	8
	$x_1$	+	$x_2^-$	$\leq$	5
	Ò	$\leq$	$x_1$	$\leq$	3
	0	$\leq$	$x_2$	$\leq$	4.

[5.29] Solve Exercise 1.12.

[5.30] A farmer who raises chickens would like to determine the amounts of the available ingredients that will meet certain nutritional requirements. The available ingredients and their costs per serving, the units of nutrients per serving of the ingredients, and the units of daily nutrient requirements are summarized below:

		INGREDIE	MINIMUM DAILY	
NUTRIENT	CORN	LIME	ALFALFA	REQUIREMENT
Protein	8	4	4	10
Carbohydrates	4	2	4	6
Vitamins	2	3	4	5
\$cost/serving	0.15	0.08	0.05	

Find an optimal mix using the revised simplex method with the product form of the inverse. Use only one artificial variable.

[5.31] Show that the following two problems are equivalent:

P1: Minimize  $\mathbf{cx}$ <br/>subject to  $\mathbf{b}_1 \leq \mathbf{Ax} \leq \mathbf{b}_2$ <br/> $\mathbf{x} \geq \mathbf{0}.$ P2: Minimize  $\mathbf{cx}$ <br/>subject to  $\mathbf{Ax} + \mathbf{s} = \mathbf{b}_2$ <br/> $\mathbf{x} \geq \mathbf{0}.$  $\mathbf{cx} \geq \mathbf{0}.$  $\mathbf{cx} \geq \mathbf{0}$ <br/> $\mathbf{0} \leq \mathbf{s} \leq \mathbf{b}_2 - \mathbf{b}_1.$ 

Use the simplex method for bounded variables to solve the following problem after reformulating it as above:

**[5.32]** A government has allocated \$20 billion of its budget for military purposes. Sixty percent of the military budget will be used to purchase tanks, planes, and missile batteries. These can be acquired at a unit cost of \$600,000, \$2 million, and \$800,000, respectively. It is decided that at least 200 tanks and 200 planes must be

#### **Special Simplex Implementations and Optimality Conditions**

acquired. Because of the shortage of experienced pilots, it is also decided not to purchase more than 300 planes. For strategic purposes the ratio of the missile batteries to the planes purchased must fall in the range from 1/4 to 1/2. The objective is to maximize the overall utility of these weapons where the individual utilities are given as 1, 3, and 2, respectively. Find an optimal solution.

[5.33] Let  $Q = \{1,...,n\}$ ,  $P_i \subset Q$  with  $P_i \cap P_j = \emptyset$  for i, j = 1,...,r and  $i \neq j$ , and  $\bigcup_{i=1}^r P_i = Q$ . Develop an efficient method to solve the following problem

where  $c_j \ge 0$  for each *j*:

Apply the method to the following problem:

[5.34] Suppose that the following system has no solution:

Ax = 0,  $x \ge 0$ , and cx > 0.

Devise another system that must have a solution. (Hint: Use Farkas' Lemma.)

[5.35] Let  $\mathbf{A} = \begin{bmatrix} 1 & 1 \\ 0 & 2 \\ -1 & 4 \end{bmatrix}$  and  $\mathbf{c} = (-1, 5)$ . Which of the following two systems has

a solution?

System 1: 
$$Ax \le 0$$
, $cx > 0$ ;System 2:  $wA = c$  $w \ge 0$ .

Illustrate geometrically.

**[5.36]** Consider the problem: Minimize **cx** subject to  $A\mathbf{x} = \mathbf{b}, \mathbf{x} \ge \mathbf{0}$ . Let **B** be a basis. After adding the redundant constraints  $\mathbf{x}_N - \mathbf{x}_N = \mathbf{0}$ , the following equations represent all the variables in terms of the independent variables  $\mathbf{x}_N$ :

	$\mathbf{x}_N$	RHS
Z	$\mathbf{c}_B \mathbf{B}^{-1} \mathbf{N} - \mathbf{c}_N$	c _B b
x _B	$\mathbf{B}^{-1}\mathbf{N}$	b
$\mathbf{x}_N$	-I	0

The simplex method proceeds by choosing the most positive  $z_j - c_j$ , say,  $z_k - c_k$ . Then  $x_k$  enters the basis and the usual minimum ratio test indicates that  $x_{B_r}$  leaves the basis. The foregoing array can be updated by *column pivoting* at  $y_{rk}$  as follows:

- 1. Divide the *k*th column (pivot column) by  $-y_{rk}$ .
- 2. Multiply the *k*th column (pivot column) by  $y_{rj}$  and add to the *j*th column.
- 3. Multiply the kth column by  $\overline{b}_r$  and add to the right-hand-side.
- 4. Remove the variable  $x_k$  from the list of nonbasic variables and add  $x_{B_r}$  instead in its place. Note that no row designations are changed.

This method of displaying the tableau and updating it is usually called the *column simplex method*. Show that pivoting gives the representation of all the variables in terms of the new nonbasic variables. In particular, show that pivoting updates the tableau such that the new  $\mathbf{c}_B \mathbf{B}^{-1} \mathbf{N} - \mathbf{c}_N$ ,  $\mathbf{B}^{-1} \mathbf{N}$ ,  $\mathbf{B}^{-1} \mathbf{b}$ , and  $\mathbf{c}_B \mathbf{B}^{-1} \mathbf{b}$  are immediately available.

**[5.37]** Referring to Problem 5.36, solve the following problem using the column simplex method:

Maximize	$x_1$	+	$2x_2$	+	$3x_3$		
subject to							6
-	$-x_1$	+	$3x_2$	+	$4x_3$	$\leq$	8
	$2x_1$	+	$x_2^-$	_	$x_3$	$\leq$	2
	$x_1$ ,		$x_2^-$ ,		$x_3$	$\geq$	0.

**[5.38]** Referring to Problem 5.36, is it possible to extract the inverse basis from a typical column simplex tableau? If so, how can this be done?

**[5.39]** Consider the problem: Minimize **cx** subject to  $A\mathbf{x} = \mathbf{b}$ ,  $\mathbf{x} \ge \mathbf{0}$ . Suppose that  $\mathbf{x}$  is an optimal solution. Further suppose that  $x_j > 0$  for j = 1, ..., p, and  $x_j = 0$  for j = 0

p + 1,..., n. Show that the system  $\mathbf{Ad} = \mathbf{0}, d_{p+1},..., d_n \ge 0$ , and  $\mathbf{cd} < 0$  has no

solution **d** in  $\mathbb{R}^n$ . Hence, use Farkas' Lemma to derive the KKT conditions for this problem. Also, *directly* show that any solution to these KKT conditions is optimal for this problem.

[5.40] Consider the following problem:

Starting at the origin, solve the problem by the simplex method, and exhibit that the optimal solution satisfies the KKT conditions. At each iteration, point out the source of violation of the optimality conditions. Interpret the KKT conditions geometrically at each extreme point encountered.

[5.41] Write the KKT optimality conditions for each of the following problems:

a. Maximize cx subject to  $Ax \leq b$  $x \geq 0$ . b. Maximize cx subject to  $Ax \ge b$  $\mathbf{x} \geq \mathbf{0}$ . Minimize cx c. subject to  $Ax \leq b$  $\mathbf{x} \geq \mathbf{0}$ . d. Minimize cx subject to  $\mathbf{A}_1 \mathbf{x} = \mathbf{b}_1$  $\begin{array}{rcl} \mathbf{A}_{2}\mathbf{x} & \geq & \mathbf{b}_{2} \\ \mathbf{x} & \geq & \mathbf{0}. \end{array}$ Minimize e сх subject to Ax = b $\ell \leq x \leq u$ .

[5.42] Consider the problem: Maximize  $\mathbf{cx}$  subject to  $\mathbf{Ax} \leq \mathbf{b}$ ,  $\mathbf{x} \geq \mathbf{0}$ . Introducing the slack vector  $\mathbf{x}_s$ , we get the equivalent problem: Maximize  $\mathbf{cx}$  subject to  $\mathbf{Ax} + \mathbf{x}_s = \mathbf{b}$ ,  $\mathbf{x} \geq \mathbf{0}$ ,  $\mathbf{x}_s \geq \mathbf{0}$ . Write the Karush-Kuhn-Tucker optimality conditions for both problems. Show equivalence of these optimality conditions, and show that the Lagrangian multipliers corresponding to the nonnegativity constraints  $\mathbf{x}_s \geq \mathbf{0}$  are equal to the Lagrangian multipliers of each of the constraint sets  $\mathbf{Ax} + \mathbf{x}_s = \mathbf{b}$  and  $\mathbf{Ax} \leq \mathbf{b}$  in the two respective problems.

[5.43] Consider the problem: Minimize  $\mathbf{cx}$  subject to  $\mathbf{Ax} \ge \mathbf{b}$ ,  $\mathbf{x} \ge \mathbf{0}$ . Let  $\mathbf{x}^*$  be an optimal solution. Suppose that  $\mathbf{A}$  is decomposed into  $\begin{bmatrix} \mathbf{A}_1 \\ \mathbf{A}_2 \end{bmatrix}$  and  $\mathbf{b}$  is decomposed into  $\begin{bmatrix} \mathbf{b}_1 \\ \mathbf{b}_2 \end{bmatrix}$  such that  $\mathbf{A}_1 \mathbf{x}^* = \mathbf{b}_1$  and  $\mathbf{A}_2 \mathbf{x}^* > \mathbf{b}_2$ . Show that  $\mathbf{x}^*$  is also an optimal solution to the much the problem.

solution to the problem: Minimize cx subject to  $A_1x \ge b_1$ ,  $x \ge 0$ , and to the problem: Minimize cx subject to  $A_1x = b_1$ ,  $x \ge 0$ .

[5.44] Consider the linear programming problem: Minimize cx subject to Ax = b,  $x \ge 0$ . It is well known that a feasible point x is an optimal solution if and only if there exist vectors w and v such that

$$\begin{aligned} \mathbf{c} - \mathbf{w}\mathbf{A} - \mathbf{v} &= \mathbf{0} \\ \mathbf{v} &\geq \mathbf{0} \\ \mathbf{v}\mathbf{x} &= \mathbf{0}. \end{aligned}$$

Is it possible that **x** is optimal if  $v_i \ge 0$  for all  $i \ne j$ , for some *j*, whereas  $v_j < 0$  and the corresponding  $x_j = 0$ ? In other words, is it possible to have an optimal solution with one of the Lagrangian multipliers (shadow prices) of the nonnegativity constraints being negative? Explain why or why not. Illustrate by a numerical example. (*Hint*: Construct a linear program with an optimal degenerate basic feasible solution. Try different basis representations. See Exercise 3.43b.)

[5.45] Consider the following problem:

Maximize	$2x_1$		$2x_2$	+	$x_3$		
subject to	$x_1$	+	$x_2^-$	+	$x_3$		8
			$x_2^-$			$\leq$	4
	$-x_1$	+	$2x_{2}^{-}$	_	$x_3$	$\leq$	4
	$x_1$ ,		$x_{2}^{-}$ ,		$x_3$	$\geq$	0.

Solve the problem by the simplex method, illustrating at each iteration any source of violation of the KKT conditions.

[5.46] Consider the following problem:

Maximize	$2x_1$	+	$3x_2$		
subject to	$x_1$	+	$\bar{x_2}$	$\leq$	-8
-	$-2x_{1}$	+	$3x_{2}^{-}$	$\leq$	0
	$x_1$ ,		$\bar{x_2}$	$\geq$	0.

- a. Solve the problem geometrically. Starting at the origin, at each iteration identify the variable that enters and the variable that leaves the basis.
- b. Write the KKT conditions and show that they hold at optimality.

[5.47] Convert the KKT conditions for the linear programming problem: Minimize  $\{cx : Ax \ge b, x \ge 0\}$  to equivalently requiring a solution to a system of linear inequalities. Is there a computational advantage in such a transformation?

**[5.48]** A manufacturer produces two items with unit profits \$12.00 and \$15.00. Each unit of item 1 uses 4 man-hours and 3 machine-hours. Each unit of item 2 uses 5 man-hours and 4 machine-hours. If the total man-hours and machine-hours available are 300 and 450, respectively, find an optimal solution and verify optimality by the KKT conditions. Interpret the optimality conditions geometrically. Give an economic interpretation of the KKT conditions at the optimal point. (*Hint*: Recall the economic interpretation of  $w_1$  and  $w_2$ .)

[5.49] Consider the problem: Minimize cx subject to Ax = b,  $x \ge 0$ . Given a feasible point x, formulate a problem that will find a feasible direction that best improves the objective function for a unit step length, if one exists. How does this problem relate to the original problem?

**[5.50]** Consider the linear programming problem: Minimize **cx** subject to Ax = b,  $x \ge 0$ . Let x be a basic feasible solution with basis **B**. The simplex method (with Dantzig's Rule) proceeds by increasing a nonbasic variable having the most positive  $z_j - c_j$ .

- a. Devise a procedure in which all nonbasic variables with positive  $(z_j c_j)$ -values are increased. How are the basic variables modified? By how much would you increase the nonbasic variables? Interpret increasing several variables simultaneously.
- b. At some iterations we may have more than *m* positive variables. How would you represent the corresponding point in a tableau format? (*Hint:* Nonbasic variables may be either positive or zero.)
- c. At some iteration you may have a positive nonbasic variable that has a negative  $z_j c_j$ . What happens if you decrease  $x_j$ ?
- d. Use the ideas of Parts (a), (b), and (c) to construct a complete algorithm for solving linear programs where several nonbasic variables are simultaneously modified. How do you recognize optimality? What are the advantages and disadvantages of your procedure?
- e. Illustrate your procedure by solving the following problem:

f. Consider the following alternative procedure for modifying the nonbasic variables. For each nonbasic variable  $x_i$ , let

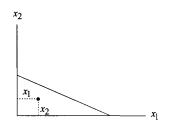
$$d_j = \begin{cases} z_j - c_j & \text{if } x_j > 0\\ \text{maximum } \{0, z_j - c_j\} & \text{if } x_j = 0. \end{cases}$$

Modify the nonbasic variables according to the  $d_j$ -values and the basic variables according to the relationship

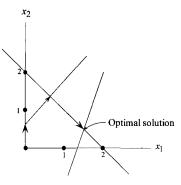
$$\mathbf{x}_B = \hat{\mathbf{b}} - \lambda \sum_{j \in J} \mathbf{y}_j d_j,$$

where J is the index set of the nonbasic variables, the vector **b** represents the current values of the basic variables, and  $\lambda \ge 0$  is to be determined. Interpret this method and compare it with the method in Part (d). Solve the problem in Part (e) by this procedure.

**[5.51]** The accompanying diagram depicts the region given by  $a_1x_1 + a_2x_2 \le b$  and  $x_1$ ,  $x_2 \ge 0$ . Let  $(x_1, x_2)$  be the shown point. Indicate on the diagram the value of the slack variable. How can you generalize the result to *n* variables?



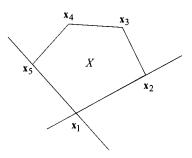
**[5.52]** The following is an idea of a graphical example of the simplex method at work:



- a. Give the starting basis and each succeeding basis until the optimal point is reached. Specify the entering and leaving variables.
- b. If the optimal point is unique, could the simplex method have gone in the direction it did assuming that the entering variable is that with the most positive  $z_j c_j$ ? Explain.

[5.53] Consider the problem: Minimize cx subject to Ax = b,  $x \ge 0$ . Let  $x^*$  be the unique optimal extreme point. Show that the second best extreme point must be adjacent to  $x^*$ . What happens if the uniqueness assumption is relaxed?

[5.54] Suppose that we are given an extreme point x of a polyhedral set X. Consider the following alternative definition to that given in Section 2.6. An extreme point  $y \neq x$  is called *adjacent* to x if there exists a hyperplane that supports X and its intersection with X is the line segment joining x and y. In the accompanying diagram, obviously  $x_2$  and  $x_5$  are extreme points of X that are adjacent to  $x_1$ , whereas  $x_3$  and  $x_4$  are not adjacent to  $x_1$ . Now, let X consist of all points satisfying Ax = b and  $x \ge 0$ , where A is an  $m \times n$  matrix with rank m. Further suppose that X is bounded. Let x be a nondegenerate basic feasible solution (extreme point). Characterize the collection of adjacent extreme points. What is their number? What happens if the nondegeneracy assumption is relaxed? In each case justify your answer. Also, formally establish the equivalence of this definition with that in Section 2.6.



**[5.55]** Referring to Exercise 5.54, show that the simplex method moves from an extreme point to an adjacent extreme point in a nondegenerate pivot. (*Hint:* Suppose you have a basic feasible solution  $\mathbf{x}$  with basis  $\mathbf{B}$  consisting of the first m columns of  $\mathbf{A}$ . Further suppose that  $x_k$  entered the basis. Consider the hyperplane

passing through x, and whose normal vector is ( $\mathbf{p}$ ,  $\mathbf{p} \mathbf{B}^{-1} \mathbf{N} + (1, 1, ..., 1, 0, 1, ..., 1)$ ), where  $\mathbf{p}$  is an arbitrary *m*-vector and the zero component of (1, 1, ..., 1, 0, 1, ..., 1) appears at position k - m.)

[5.56] Consider the collection of points satisfying  $\mathbf{x} \ge \mathbf{0}$  and  $\mathbf{A}\mathbf{x} = \mathbf{b}$ , where A is an  $m \times n$  matrix with rank m. Further suppose that the region is bounded. Let  $\mathbf{x}_0$  be an extreme point of the region, and let  $\mathbf{x}_1$ ,  $\mathbf{x}_2$ ,...,  $\mathbf{x}_k$  be its adjacent extreme points in the region (refer to Exercise 5.54). Let  $\mathbf{x}$  be any point in the region. Show that  $\mathbf{x}$  can be represented as

$$\mathbf{x} = \mathbf{x}_0 + \sum_{j=1}^k \mu_j (\mathbf{x}_j - \mathbf{x}_0)$$
, where  $\mu_j \ge 0$ ,  $\forall j = 1, ..., k$ .

Interpret this result geometrically. [*Hint*: Let  $\mathbf{x}_0 = \begin{bmatrix} \mathbf{0} \\ \mathbf{B}^{-1}\mathbf{b} \end{bmatrix} = \begin{bmatrix} \mathbf{0} \\ \mathbf{\overline{b}} \end{bmatrix}$  (the nonbasic

0

variables are placed first for convenience). Show that

$$\mathbf{x}_{j} = \begin{bmatrix} \mathbf{0} \\ \vdots \\ \lambda_{j} \\ \vdots \\ \mathbf{0} \\ \mathbf{\overline{b}} - \lambda_{j} \mathbf{y}_{j} \end{bmatrix}$$

for j = 1,...,k = n - m where  $\mathbf{y}_j = \mathbf{B}^{-1}\mathbf{a}_j$  and

$$\lambda_j = \min_{1 \le i \le m} \left\{ \frac{\overline{b_i}}{y_{ij}} : y_{ij} > 0 \right\} .$$

[5.57] Suppose that the boundedness restriction in Exercise 5.56 is dropped. Can you generalize the foregoing result? Interpret your result geometrically. (*Hint:* Introduce the notion of an adjacent direction. Then  $\mathbf{x}$  in the region can be represented as

$$\mathbf{x} = \mathbf{x}_0 + \sum_{j \in I} \mu_j (\mathbf{x}_j - \mathbf{x}_0) + \sum_{j \in J} \mu_j \mathbf{d}_j$$

where  $\mu_j \ge 0$  for  $j \in I \cup J$ ,  $\mathbf{x}_j$  for  $j \in I$  are adjacent extreme points, and  $\mathbf{d}_j$  for  $j \in J$  are adjacent extreme directions.)

[5.58] Show that an extreme point of a bounded polyhedral set has a minimal objective if and only if it has an objective that is smaller than or equal to that of any adjacent extreme point. Can you generalize the result to the unbounded case? (*Hint*: Use Exercises 5.56 and 5.57.)

[5.59] Given a basis **B**, consider an **LU** factorization such that **PBQ** = **LU**, where **P** and **Q** respectively permute the rows and columns of **B**, and where **L** and **U** are resultant lower and upper triangular factors. Show how each of the systems  $\mathbf{wB} = \mathbf{c}_B$  for computing the simplex multiplier vector **w**, and  $\mathbf{By}_k = \mathbf{a}_k$  for determining the updated column of an entering variable  $x_k$  can be solved via the solution of two appropriate triangular equation systems.

## NOTES AND REFERENCES

- 1. The revised simplex method was devised by Dantzig and Orchard-Hays [1953] (also see Dantzig and Orchard-Hays [1954] for the product form of the inverse). For further reading on this topic, refer to Dantzig [1963a].
- 2. The experimentation related to fitting the regression equation  $Km^{\alpha}nd^{\beta}$  for computational effort in solving linear programs appears in Knolmayer [1982]. For information on *theoretical* bounds on computational effort using the simplex method, see Chapter 8.
- 3. The simplex method using the LU-factorization of the basis was introduced by Bartels and Golub [1969] and is said to employ the "elimination form of the inverse." For more information on this subject, see Gill et al. [1974] and Saunders [1976a, b]. For factorizations designed for use in a parallel computing environment, refer to Helgason et al. [1987]. In an alternative LU factorization approach, the rows and columns of **B** are suitably permuted (using permutation matrices **P** and **Q**), based on which the lower and upper triangular factors L and U, respectively, are computed such that **PBQ** = LU. In particular, when determining the simplex multiplier vector **w** via the system **wB** =  $c_B$ , this entails solving two triangular systems (see Exercise 5.59). However, Hu and Pan [2008] show how the simplex multiplier vector can be updated from one iteration to the next based on updates to the LU factors such that only one triangular system is solved. This yields a computational advantage, particularly for dense problems.
- 4. The steepest edge variations of the rules for selecting entering variables are discussed in Harris [1975] and in Goldfarb and Reid [1977]. For problem scaling, see Kuhn and Quandt [1962], Tomlin [1975], and Sherali et al. [1983]. The concept of partial pricing or suboptimization discussed in Section 5.1 is standard and in widespread use. The particular description given here has been adapted from Frendewey and Glover's [1981] experiments on large-scale linear programs with embedded networks. Also,

see Gibbs et al. [1983]. For model and input/output management of largescale linear programs, see Greenberg [1983] and Murphy and Stohr [1986]. Several modeling languages have been developed to enable a convenient input of a linear programming model into a solver, without requiring the user to manipulate the data into a particular packed-form representation as needed by the solver. Examples of commercial modeling languages include AMPL, OPL, GAMS, and LINGO. Examples of commercial solvers include CPLEX, OSL (see Forrest and Tomlin (1990)), and LINDO. (Refer to their respective online Web sites.)

- 5. In Chapter 7 we describe the use of the revised simplex method in solving large-scale problems in the context of decomposition by generating columns at each iteration.
- 6. The simplex method for bounded variables was developed by Dantzig [1955] at the RAND corporation to provide a shortcut routine for solving a problem of assigning personnel. The method was independently developed by Charnes and Lemke [1954].
- 7. The strongly feasible partition lexicographic cycling prevention rule for bounded variables linear programming problems was proposed by Cunningham [1976] and Murty [1978]. For further developments involving generalized upper bounds (GUBs) and variable upper bounds (VUBs), the interested reader is referred to Dantzig and Van Slyke [1965] and Schrage [1975, 1978].
- 8. The Karush-Kuhn-Tucker optimality conditions for nonlinear programs were developed independently by Karush [1939] in his master's thesis, and by Kuhn and Tucker [1950]. A specialization of these conditions for linear programs is given in Section 5.4. For further reading on the theorems of the alternative and the KKT conditions, the reader may refer to Bazaraa, Sherali, and Shetty [2006], Mangasarian [1969], and Zangwi11 [1969]. The KKT conditions for linear programming and the subject of duality are very closely associated. This fact will become apparent when the reader studies Chapter 6.

This page intentionally left blank

# SIX: DUALITY AND SENSITIVITY ANALYSIS

For every linear program we solve, there is another associated linear program that we happen to be simultaneously solving. This new linear program satisfies some very important properties. It may be used to obtain the solution to the original program, and its variables provide extremely useful information about the set of optimal solutions to the original linear program.

This leads to rich economic interpretations related to the original linear programming problem. In fact, the roots of this problem lie in the characterization of the optimality conditions for the original linear program. For the sake of expository reference, we shall call the original linear programming problem the *primal* (linear programming) problem, and we shall call this related linear program the *dual* (linear programming) problem. Although the term "dual" comes from linear algebra, the term "primal" was suggested as an appropriate Latin antonym by Dantzig's father, Tobias Dantzig (who was a mathematician), to substitute for the cumbersome phrase, "the original problem of which this is the dual." Actually, the terms primal and dual for this related pair of linear programming problems are only relative, because the dual of the "dual" is the "primal" itself.

We shall begin by formulating this new dual (linear programming) problem and proceed to develop some of its important properties. These properties will lead to two new algorithms, the dual simplex method and the primal-dual algorithm, for solving linear programs. Finally, we shall discuss the effect of variations in the data, that is, the cost coefficients, the right-hand-side coefficients, and the constraint coefficients, on the optimal solution to a linear program.

# 6.1 FORMULATION OF THE DUAL PROBLEM

Associated with each linear programming problem there is another linear programming problem called the dual. The dual linear program possesses many important properties relative to the original primal linear program. There are two important forms (definitions) of duality: the *canonical form* of duality and the *standard form* of duality. These two forms are completely equivalent. They arise respectively from the canonical and the standard representation of linear programming problems.

# **Canonical Form of Duality**

Suppose that the *primal linear program* is given in the (canonical) form:

P: Minimize 
$$\mathbf{cx}$$
  
subject to  $\mathbf{Ax} \ge \mathbf{b}$   
 $\mathbf{x} \ge \mathbf{0}$ .

Then the *dual linear program* is defined by:

D: Maximize wb subject to wA  $\leq$  c w  $\geq$  0.

Note that there is exactly one dual variable for each primal constraint and exactly one dual constraint for each primal variable. We shall say more about this later.

#### Example 6.1

Consider the following linear program and its dual:

P :	Minimize subject to	$3x_1$ $5x_1$	+ +	≥	7
D:	Maximize subject to	3w ₁ w ₁	+ +	≤ ≤	8

Before proceeding further, try solving both problems and comparing their optimal objective values. This will provide a hint of things to come.

In the canonical definition of duality it is important for Problem P to have a "minimization" objective with all "greater than or equal to" constraints and all "nonnegative" variables. In theory, to apply the canonical definition of duality we must first convert the primal linear program to the foregoing format. However, in practice it is possible to immediately write down the dual of any linear program. We shall discuss this shortly.

## **Standard Form of Duality**

Another equivalent definition of duality may be given with the primal linear program stated in the following standard form:

P: Minimize 
$$\mathbf{cx}$$
  
subject to  $\mathbf{Ax} = \mathbf{b}$   
 $\mathbf{x} \ge \mathbf{0}$ .

Then the dual linear program is defined by:

D: Maximize wb subject to wA  $\leq$  c w unrestricted.

## Example 6.2

Consider the following linear program and its dual (compare this with Example 6.1 above):

```
P: Minimize 6x_1 + 8x_2

subject to 3x_1 + x_2 - x_3 = 4

5x_1 + 2x_2 - x_3, - x_4 = 7

x_1, - x_2, - x_3, - x_4 \ge 0.

D: Maximize 4w_1 + 7w_2

subject to 3w_1 + 5w_2 \le 6

w_1 + 2w_2 \le 8

-w_1 - w_2 \le 0

w_1, - w_2 unrestricted.
```

Given one of the definitions, canonical or standard, it is easy to demonstrate that the other definition is valid. For example, suppose that we accept the standard form as a definition and wish to demonstrate that the canonical form is correct. By adding slack variables to the canonical form of a linear program, we may apply the standard form of duality to obtain the dual problem.

But since  $-wI \le 0$  is the same as  $w \ge 0$ , we obtain the canonical form of the dual problem.

## Dual of the Dual

Since the dual linear program is itself a linear program, we may wonder what its dual might be. Consider the dual in canonical form:

Applying the transformation techniques of Chapter 1, we may rewrite this problem in the form:

$$\begin{array}{rcl} \text{Minimize} & (-\mathbf{b}^t)\mathbf{w}^t \\ \text{subject to} & (-\mathbf{A}^t)\mathbf{w}^t \geq (-\mathbf{c}^t) \\ & \mathbf{w}^t \geq \mathbf{0}. \end{array}$$

The dual linear program for this linear program is given by (letting  $\mathbf{x}^t$  play the role of the row vector of dual variables):

Maximize 
$$\mathbf{x}^{t}(-\mathbf{c}^{t})$$
  
subject to  $\mathbf{x}^{t}(-\mathbf{A}^{t}) \leq (-\mathbf{b}^{t})$   
 $\mathbf{x}^{t} \geq \mathbf{0}.$ 

But this is the same as:

P: Minimize 
$$\mathbf{cx}$$
  
subject to  $\mathbf{Ax} \ge \mathbf{b}$   
 $\mathbf{x} \ge \mathbf{0}$ ,

which is precisely the original primal problem. Thus, we have the following lemma, which is known as the *involutory property of duality*.

## Lemma 6.1

The dual of the dual is the primal.

This lemma indicates that the definitions may be applied in reverse. The terms "primal" and "dual" are relative to the frame of reference we choose.

## **Mixed Forms of Duality**

In practice, many linear programs contain some constraints of the "less than or equal to" type, some of the "greater than or equal to" type, and some of the "equal to" type. Also, variables may be " $\geq 0$ ," " $\leq 0$ ," or "unrestricted." In theory, this presents no problem since we may apply the transformation techniques of Chapter 1 to convert any "mixed" problem to one of the primal or dual forms discussed, after which the dual can be readily obtained. However, such conversions can be tedious. Fortunately, it is not actually necessary to make these conversions, and it is possible to state immediately the dual of any linear program.

Consider the following linear program:

Converting this problem to canonical form by multiplying the second set of inequalities by -1, writing the equality constraint set equivalently as two inequalities, and substituting,  $\mathbf{x}_2 = -\mathbf{x}'_2$ ,  $\mathbf{x}_3 = \mathbf{x}'_3 - \mathbf{x}''_3$ , we get:

Minimize	$\mathbf{c}_1 \mathbf{x}_1$	-	<b>c</b> ₂ <b>x</b> ₂ '	+	<b>c</b> ₃ <b>x</b> ' ₃	_	<b>c</b> ₃ <b>x</b> ₃ "		
subject to	$\mathbf{A}_{11}\mathbf{x}_1$	-	$A_{12}x'_{2}$	+	$A_{13}x'_{3}$	_	$A_{13}x_{3}''$	≥	$\mathbf{b}_1$
	$-A_{21}x_1$	+	$\mathbf{A}_{22}\mathbf{x}_{2}^{\prime}$	-	$A_{23}x'_{3}$	+	$A_{23}x_{3}''$	≥	- <b>b</b> ₂
	$A_{31}x_1$	-	$A_{32}x'_{2}$	+	$A_{33}x'_{3}$	-	$A_{33}x_{3}''$	≥	b ₃
	$-A_{31}x_1$	+	$A_{32}x'_{2}$	-	A ₃₃ x' ₃	+	$A_{33}x_{3}''$	≥	- <b>b</b> ₃
	X	$1 \ge 0$	), x'	′ ₂ ≥ (	), x' ₃	≥0	, <b>x</b> ₃ "	≥0	I.

Denoting the dual variables associated with the four constraint sets as  $w_1$ ,  $w'_2$ ,  $w'_3$ , and  $w''_3$ , respectively, we obtain the dual to this problem as follows:

Finally, using  $\mathbf{w}_2 = -\mathbf{w}'_2$  and  $\mathbf{w}_3 = \mathbf{w}'_3 - \mathbf{w}''_3$ , the foregoing problem may be equivalently stated as follows:

Note how this form of the dual D relates to the original primal problem P, where  $\mathbf{w}_1$ ,  $\mathbf{w}_2$ , and  $\mathbf{w}_3$  are the dual variables associated with the three sets of constraints in P; similarly,  $\mathbf{x}_1$ ,  $\mathbf{x}_2$ , and  $\mathbf{x}_3$  are the "dual" variables associated with the three sets of constraints in D. Furthermore, note that the first set of constraints in P were already in the required form, and hence,  $\mathbf{w}_1 \ge \mathbf{0}$  in D. The second constraint set needed to be multiplied by -1 in order to be put in the required form, and hence,  $\mathbf{w}_2 \le \mathbf{0}$  in D. Similarly, because of the transformation needed on the third set of constraints in P, we obtain  $\mathbf{w}_3$  as unrestricted in D. Likewise, the transformations needed on the variables in P to put it in the required canonical form dictate the form of the constraints in D. With these observations, the dual D to the problem P can now be written directly without using the intermediate transformation steps. These results are summarized in Table 6.1. In Exercise 6.1, we ask the reader to repeat this derivation using the standard form of duality.

#### Example 6.3

Consider the following linear program:

Maximize 
$$8x_1 + 3x_2 - 2x_3$$
  
subject to  $x_1 - 6x_2 + x_3 \ge 2$   
 $5x_1 + 7x_2 - 2x_3 = -4$   
 $x_1 \le 0, \quad x_2 \ge 0, \quad x_3 \quad \text{unrestricted.}$ 

Applying the results of the table, we can immediately write down its dual:

Variables	$\begin{array}{l} \text{MINIMIZATION} \\ \text{PROBLEM} \\ \geq 0 \end{array}$	$\longleftrightarrow$	MAXIMIZATION PROBLEM ≤	Constraints
Vari	$\leq 0$ Unrestricted	$\longleftrightarrow$	2 =	Cons
Constrai nts	2	$ \stackrel{\longleftrightarrow}{\longleftrightarrow} $	$\geq 0$ $\leq 0$	Variable s
Ŭ 	= Minimize	214 414	Unrestricted	Ň
	subject to	$ \begin{array}{rcrcrc} 2w_{1} & - & 4w_{2} \\ w_{1} & + & 5w_{2} \\ -6w_{1} & + & 7w_{2} \\ w_{1} & - & 2w_{2} \end{array} $	$\leq$ 8 $\geq$ 3	

Table 6.1 Relationships Between Primal and Dual Problems

## **6.2 PRIMAL-DUAL RELATIONSHIPS**

The definition we have selected for the dual problem leads to many important relationships between the primal and dual linear programs.

 $w_1 \leq 0, w_2$  unrestricted.

#### The Relationship Between Objective Values

Consider the canonical form of duality and let  $\mathbf{x}_0$  and  $\mathbf{w}_0$  be any feasible solutions to the primal and dual programs, respectively. Then  $A\mathbf{x}_0 \ge \mathbf{b}$ ,  $\mathbf{x}_0 \ge \mathbf{0}$ ,  $\mathbf{w}_0 \mathbf{A} \le \mathbf{c}$ , and  $\mathbf{w}_0 \ge \mathbf{0}$ . Multiplying  $A\mathbf{x}_0 \ge \mathbf{b}$  on the left by  $\mathbf{w}_0 \ge \mathbf{0}$  and  $\mathbf{w}_0 \mathbf{A} \le \mathbf{c}$  on the right by  $\mathbf{x}_0 \ge \mathbf{0}$ , we get

$$\mathbf{c}\mathbf{x}_0 \geq \mathbf{w}_0 \mathbf{A}\mathbf{x}_0 \geq \mathbf{w}_0 \mathbf{b}.$$

The result is the following. This is known as the weak duality property.

## Lemma 6.2

The objective function value for any feasible solution to the minimization problem is always greater than or equal to the objective function value for any feasible solution to the maximization problem. In particular, the objective value of any feasible solution of the minimization problem gives an upper bound on the optimal objective of the maximization problem. Similarly, the objective value of any feasible solution of the maximization problem gives a lower bound on the optimal objective of the minimization problem.

As an illustration of the application of this lemma, suppose that in Example 6.1 we select the feasible primal and dual solutions  $\mathbf{x}_0 = (7/5, 0)^t$  and  $\mathbf{w}_0 = (2, 0)$ . Then  $\mathbf{c}\mathbf{x}_0 = 42/5 = 8.4$  and  $\mathbf{w}_0\mathbf{b} = 8$ . Thus, the optimal solution for either problem has objective value between 8 and 8.4. This property can be

invoked to terminate the solution of a linear programming problem with a near optimal solution.

The following corollaries are immediate consequences of Lemma 6.2.

# Corollary 6.1

If  $\mathbf{x}_0$  and  $\mathbf{w}_0$  are feasible solutions to the primal and dual problems, respectively, such that  $\mathbf{c}\mathbf{x}_0 = \mathbf{w}_0\mathbf{b}$ , then  $\mathbf{x}_0$  and  $\mathbf{w}_0$  are optimal solutions to their respective problems.

# Corollary 6.2

If either problem has an unbounded objective value, then the other problem possesses no feasible solution.

Corollary 6.2 indicates that unboundedness in one problem implies infeasibility in the other problem. Is this property symmetric? Does infeasibility in one problem imply unboundedness in the other? The answer is, "Not necessarily." This is best illustrated by the following example:

# Example 6.4

Consider the following primal and dual problems:

P :	Minimize subject to		+	$ \begin{array}{c} x_2 \\ x_2 \\ x_2 \\ x_2 \\ x_2 \end{array} $		1
D:	Maximize subject to	1	_	$w_2 \\ w_2 \\ w_2 \\ w_2 \\ w_2 \\ w_2$	$\leq$	-1

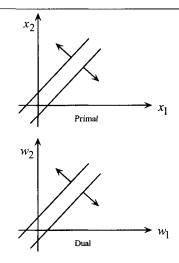
On graphing both problems (in Figure 6.1), we find that neither problem possesses a feasible solution.

# Origin of Duality and the Karush–Kuhn–Tucker (KKT) Optimality Conditions

Recall from Chapter 5 that the optimality conditions for a linear program state that a necessary and sufficient condition for  $\mathbf{x}^*$  to be an optimal point to the linear program: Minimize  $\mathbf{cx}$  subject to  $\mathbf{Ax} \ge \mathbf{b}$ ,  $\mathbf{x} \ge \mathbf{0}$  is that there exists a vector

 $\mathbf{w}^*$  such that

1. 
$$Ax^* \ge b, x^* \ge 0$$
  
2.  $w^*A \le c, w^* \ge 0$   
3.  $w^*(Ax^* - b) = 0$   
 $(c - w^*A)x^* = 0$ 



# Figure 6.1. An example of infeasible primal and dual problems.

Condition 1 simply requires that the optimal point  $\mathbf{x}^*$  must be feasible to the primal. In light of our discussion of duality, we can now interpret Condition 2. This condition indicates that the vector  $\mathbf{w}^*$  must be a feasible point for the dual problem. From complementary slackness (Condition 3), we find that  $\mathbf{cx}^* = \mathbf{w}^*\mathbf{b}$ . Hence,  $\mathbf{w}^*$  must be an optimal solution to the dual problem. Consequently, the feasible region of the dual problem arises from Condition 2. Its objective function arises from the fact that any  $\mathbf{w}$  feasible to the dual must satisfy  $\mathbf{wb} \leq \mathbf{cx}^*$  by the weak duality property. Conditions 2 and 3 state, however, that the KKT solution provides a  $\mathbf{w}^*$  that is feasible to the dual and for which  $\mathbf{w}^*\mathbf{b} = \mathbf{cx}^*$ . Hence,  $\mathbf{w}^*$  must maximize  $\mathbf{wb}$  over the dual problem imply the existence of a primal feasible solution whose objective is equal to that of the optimal dual (why?). This leads to the following lemma, which is known as the *strong duality property*.

## Lemma 6.3

If one problem possesses an optimal solution, then both problems possess optimal solutions and the two optimal objective values are equal.

It is also possible to see how the dual problem arises naturally in the context of the simplex algorithm. Each tableau in canonical form represents a situation in which some multiples  $w_1, ..., w_m$  of the *m* rows in  $A\mathbf{x} - \mathbf{x}_s = \mathbf{b}$  have been added to the objective row, where  $\mathbf{x}_s \ge \mathbf{0}$  is the vector of slack variables. This means that the objective row coefficients for the **x**-variables are  $-\mathbf{c} + \mathbf{w}\mathbf{A}$ , those for the  $\mathbf{x}_s$  variables are  $-\mathbf{w}$ , and the right-hand-side is **wb**. Note that dual

feasibility (Condition 2) requires a set of these so-called *simplex multipliers*  $\mathbf{w}^*$  such that the canonical objective row coefficients are nonpositive for all the  $\mathbf{x}$ - and  $\mathbf{x}_s$ -variables. Indeed, if the primal problem has been solved to optimality, then the available simplex multipliers  $\mathbf{w}^* = \mathbf{c}_B \mathbf{B}^{-1}$ , where **B** is the optimal basis matrix, satisfy these dual feasibility conditions. Moreover, if  $\mathbf{x}^*$  is a primal optimal solution, its objective value  $\mathbf{cx}^*$  coincides with  $\mathbf{w}^*\mathbf{b}$ , the right-hand-side value in the objective row of the optimal tableau. In view of the weak duality property of Lemma 6.2, we have that, at optimality, the simplex multipliers  $\mathbf{w}^*$  must be a maximizing solution to  $\mathbf{wb}$  subject to the constraints  $\mathbf{wA} \leq \mathbf{c}$  and  $\mathbf{w} \geq \mathbf{0}$ , that is, to the so-called dual linear programming problem.

Lemma 6.3 provides an insightful result that is related to Corollary 6.2. For the linear program P: Minimize cx, subject to  $Ax \ge b$ ,  $x \ge 0$ , consider the *homogeneous form* of its dual problem, namely, HD: Maximize wb, subject to  $wA \le 0$ ,  $w \ge 0$ . Note that the dual to HD has the same feasible region as P. Hence, if HD is unbounded, then by Corollary 6.2, P is infeasible. Conversely, if P is infeasible, then HD must be unbounded, or else, since HD is feasible (w = 0 is a feasible solution), it must have an optimal solution. But Lemma 6.3 tells us that the dual to HD then has an optimal solution; that is, P is feasible, a contradiction. Therefore, we have the following result. We ask the reader to verify this using Example 6.4. It is insightful to note that the homogeneous form of the dual arises from the dual problem via a characterization of its recession directions as in Chapter 2.

## Corollary 6.3

The primal problem is infeasible if and only if the homogeneous form of the dual problem is unbounded (and vice versa).

By utilizing the foregoing results we obtain two important basic theorems of duality. These two theorems will permit us to use the dual problem to solve the primal problem and, also, to develop new algorithms to solve both problems.

## The Fundamental Theorem of Duality

Combining the results of the lemmas, corollaries, and examples of the previous section we obtain the following:

## **Theorem 6.1 (Fundamental Theorem of Duality)**

With regard to the primal and dual linear programming problems, exactly one of the following statements is true:

- 1. Both possess optimal solutions  $\mathbf{x}^*$  and  $\mathbf{w}^*$  with  $\mathbf{cx}^* = \mathbf{w}^*\mathbf{b}$ .
- 2. One problem has an unbounded optimal objective value, in which case the other problem must be infeasible.
- 3. Both problems are infeasible.

From this theorem we see that duality is not completely symmetric. The best we can say is that (here optimal means having a finite optimum, and unbounded means having an unbounded optimal objective value):

Р	OPTIMAL	$\Leftrightarrow$	D	OPTIMAL
P(D)	UNBOUNDED	$\Rightarrow$	D(P)	INFEASIBLE
P(D)	INFEASIBLE	$\Rightarrow$	D(P)	UNBOUNDED OR INFEASIBLE
P(D)	INFEASIBLE	$\Leftrightarrow$	D(P)	UNBOUNDED IN
				HOMOGENEOUS FORM

#### **Complementary Slackness and the Supervisor's Principle**

We have seen that if **x** and **w** are any pair of primal and dual feasible solutions to the linear program: Minimize **cx**, subject to  $\mathbf{Ax} \ge \mathbf{b}$ ,  $\mathbf{x} \ge \mathbf{0}$ , then they are both optimal to their respective problems if and only if they have the same objective value (that is,  $\mathbf{cx} = \mathbf{wb}$ ). This is known as the *supervisor's principle* because it provides a simple check by which a "supervisor" can verify the (simultaneous) optimality of a pair of candidate primal and dual feasible solutions. The KKT conditions tell us that another equivalent supervisor's principle is to check for the complementary slackness conditions (written as Condition 3). Indeed, if  $\mathbf{x}^*$ and  $\mathbf{w}^*$  respectively satisfy primal and dual feasibility (Conditions 1 and 2), then  $\mathbf{cx}^* = \mathbf{w}^*\mathbf{b}$ , that is,  $\mathbf{w}^*(\mathbf{Ax}^* - \mathbf{b}) + (\mathbf{c} - \mathbf{w}^*\mathbf{A})\mathbf{x}^* = 0$  holds true, if and only if Condition 3 is satisfied, since  $\mathbf{w}^* \ge \mathbf{0}$ ,  $\mathbf{Ax}^* - \mathbf{b} \ge \mathbf{0}$ ,  $\mathbf{c} - \mathbf{w}^*\mathbf{A} \ge \mathbf{0}$ , and  $\mathbf{x}^* \ge \mathbf{0}$ . In expanded form, since  $\mathbf{w}^* \ge \mathbf{0}$  and  $\mathbf{Ax}^* - \mathbf{b} \ge \mathbf{0}$ , then  $\mathbf{w}^*(\mathbf{Ax}^* - \mathbf{b}) = 0$  implies  $w_i^*(\mathbf{a}^i\mathbf{x}^* - b_i) = 0$  for i = 1,..., m. Similarly,  $(\mathbf{c} - \mathbf{w}^*\mathbf{A})\mathbf{x}^* = 0$  implies  $(c_j - \mathbf{w}^*\mathbf{a}_j)x_j^* = 0$  for j = 1,..., n.

Thus, we have the following theorem:

# Theorem 6.2 (Complementary Slackness Theorem)

Let  $\mathbf{x}^*$  and  $\mathbf{w}^*$  be *any* feasible solutions to the primal and dual problems in the canonical form. Then they are respectively optimal if and only if

$$(c_j - \mathbf{w}^* \mathbf{a}_j) x_j^* = 0, \quad j = 1, ..., n$$

and

$$w_i^*(\mathbf{a}^i \mathbf{x}^* - b_i) = 0, \quad i = 1, ..., m.$$

This is a very important theorem relating the primal and dual problems. It obviously indicates that at least one of the two terms in each expression must be zero. In particular,

$$x_j^* > 0 \Rightarrow \mathbf{w}^* \mathbf{a}_j = c_j$$

$$\mathbf{w}^* \mathbf{a}_j < c_j \Rightarrow x_j^* = 0$$
$$w_i^* > 0 \Rightarrow \mathbf{a}^i \mathbf{x}^* = b_i$$
$$\mathbf{a}^i \mathbf{x}^* > b_i \Rightarrow w_i^* = 0.$$

Hence, at optimality, if a variable in one problem is positive, then the corresponding constraint in the other problem must be tight. If a constraint in one problem is not tight, then the corresponding variable in the other problem must be zero.

Suppose that we let  $x_{n+i} = \mathbf{a}^i \mathbf{x} - b_i \ge 0$ , i = 1,...,m, be the *m* slack variables in the primal problem and let  $w_{m+j} = c_j - \mathbf{w}\mathbf{a}_j \ge 0$ , j = 1, ..., n, be the *n* slack variables in the dual problem (in Chapter 5 while stating the KKT conditions,  $w_{m+j}$  was denoted by  $v_j$ ). Then we may rewrite the complementary slackness conditions as follows:

$$x_j^* w_{m+j}^* = 0, \qquad j = 1,...,n$$
  
 $w_i^* x_{n+i}^* = 0, \qquad i = 1,...,m.$ 

This relates variables in one problem to slack variables in the other problem. In particular,  $x_j$  and  $w_{m+j}$  for j = 1, ..., n, and similarly,  $x_{n+i}$  and  $w_i$  for i = 1,...,m, are known as *complementary pairs of variables*.

## Using the Dual to Solve the Primal Problem

We now have at hand some powerful analytical tools, in the form of the two theorems of this section, to utilize the dual problem in solving the primal problem. Let us illustrate this potential usefulness by the following example:

## Example 6.5

Consider the following primal and dual problems:

P: Minimize 
$$2x_1 + 3x_2 + 5x_3 + 2x_4 + 3x_5$$
  
subject to  $x_1 + x_2 + 2x_3 + x_4 + 3x_5 \ge 4$   
 $2x_1 - 2x_2 + 3x_3 + x_4 + x_5 \ge 3$   
 $x_1, x_2, x_3, x_4, x_5 \ge 0.$   
D: Maximize  $4w_1 + 3w_2$   
subject to  $w_1 + 2w_2 \le 2$   
 $w_1 - 2w_2 \le 3$   
 $2w_1 + 3w_2 \le 5$   
 $w_1 + w_2 \le 2$   
 $3w_1 + w_2 \le 3$   
 $w_1, w_2 \ge 0.$ 

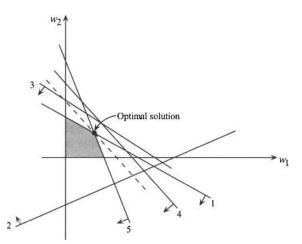


Figure 6.2. Solving the dual problem graphically.

Since the dual has only two variables, we may solve it graphically as shown in Figure 6.2. The optimal solution to the dual is  $w_1^* = 4/5$ ,  $w_2^* = 3/5$  with objective value 5. Right away we know that  $z^* = 5$ . Utilizing the theorem of complementary slackness, we further know that  $x_2^* = x_3^* = x_4^* = 0$  since none of the corresponding complementary dual constraints are tight. Since  $w_1^*$ ,  $w_2^* > 0$ , then  $x_1^* + 3x_5^* = 4$  and  $2x_1^* + x_5^* = 3$ . From these two equations we get  $x_1^* = 1$  and  $x_5^* = 1$ . Thus, we have obtained a primal optimal solution by using the duality theorems and the foregoing dual optimal solution.

## 6.3 ECONOMIC INTERPRETATION OF THE DUAL

Consider the following linear program and its dual:

Let **B** be an optimal basis for the primal problem with  $\mathbf{c}_B$  as its associated cost vector. Suppose that this optimal basic feasible solution  $\mathbf{x}^*$  is nondegenerate. Denoting J as the index set for the nonbasic variables  $x_j$ , which may include both slack and structural variables (that is,  $J \subseteq \{1, ..., n+m\}$ ), we have

$$z = \mathbf{c}_{B}\mathbf{B}^{-1}\mathbf{b} - \sum_{j \in J} (z_{j} - c_{j})x_{j} = \mathbf{w}^{*}\mathbf{b} - \sum_{j \in J} (z_{j} - c_{j})x_{j}.$$
 (6.2)

If the *i*th right-hand-side  $b_i$  is perturbed slightly (positively or negatively), since the current basic feasible solution remains feasible, we maintain its

optimality. Hence, if  $z^*$  is the optimal objective function value and  $\mathbf{B}_i^{-1}$  is the *i*th column of  $\mathbf{B}^{-1}$ , we have

$$\frac{\partial z^*}{\partial b_i} = \mathbf{c}_B \mathbf{B}_i^{-1} = w_i^*. \tag{6.3}$$

Thus,  $w_i^*$  is the rate of change of the optimal objective value with a unit increase in the *i*th right-hand-side value, given that the current nonbasic variables are held at zero (regardless of feasibility). Because  $w_i^* \ge 0$ ,  $z^*$  will increase (respectively, decrease) or stay constant as  $b_i$  increases (respectively, decreases).

Economically, we may think of  $\mathbf{w}^*$  as a vector of *shadow prices* for the right-hand-side vector. To illustrate, if the *i*th constraint represents a demand for production of at least  $b_i$  units of the *i*th product and **cx** represents the total cost of production, then  $w_i^*$  is the *incremental cost* of producing one more unit of the *i*th product. Put another way,  $w_i^*$  is the *fair price* we would pay to have an extra unit of the *i*th product.

We may also interpret the entire dual problem economically. Suppose that we engage a firm to produce specified amounts  $b_1$ ,  $b_2$ ,..., $b_m$  of *m* outputs or goods. The firm may engage in any of *n* activities at varying levels to produce the outputs. Each activity *j* has its own unit cost  $c_j$ , and we agree to pay the total cost of production. From our point of view, we would like to have control over the firm's operations so that we can specify the mix and levels of activities that the firm will engage in so as to minimize the total production cost. If  $a_{ij}$ denotes the amount of product *i* generated by one unit of activity *j*, then  $\sum_{j=1}^{n} a_{ij} x_j$  represents the units of output *i* that are produced. These must be greater than or equal to the required amount  $b_i$ . Therefore, we wish to solve the following problem, which is precisely the primal problem:

Minimize 
$$\sum_{j=1}^{n} c_j x_j$$
  
subject to  $\sum_{j=1}^{n} a_{ij} x_j \ge b_i$ ,  $i = 1, ..., m$   
 $x_j \ge 0$ ,  $j = 1, ..., n$ .

Instead of trying to control the operation of the firm to obtain the most desirable mix of activities, suppose that we agree to pay the firm unit prices  $w_1, w_2, ..., w_m$  for each of the *m* outputs. However, we also stipulate that these prices announced by the firm must be *fair*. Since  $a_{ij}$  is the number of units of output *i* produced by one unit of activity *j* and  $w_i$  is the unit price of output *i*, then

 $\sum_{i=1}^{m} a_{ij} w_i$  can be interpreted as the unit price of activity *j* consistent with the prices  $w_1, w_2, ..., w_m$ . Therefore, we tell the firm that the implicit price of activity *j*, namely  $\sum_{i=1}^{m} a_{ij} w_i$ , should not exceed the actual cost  $c_j$ . Therefore, the firm must observe the constraints  $\sum_{i=1}^{m} a_{ij} w_i \leq c_j$  for j = 1, ..., n. Within these constraints the firm would like to choose a set of prices that maximizes its return  $\sum_{i=1}^{m} w_i b_i$ . This leads to the following dual problem considered by the firm:

Maximize 
$$\sum_{i=1}^{m} w_i b_i$$
  
subject to 
$$\sum_{i=1}^{m} a_{ij} w_i \leq c_j, \qquad j = 1,...,n$$
$$w_i \geq 0, \qquad i = 1,...,m.$$

The main duality theorem states that, provided an optimum exists, there is an equilibrium set of activities and set of prices where the minimal production cost is equal to the maximal return. That the two objectives are equal at optimality becomes intuitively clear by noting that they represent the fair charge to the customer, where the primal objective is derived by cost considerations and the dual objective is arrived at by a pricing mechanism. These shadow prices are often used by regulated industries, such as electric utilities, to set and *justify* prices.

Observe that the complementary slackness theorem says that if, at optimality,  $\sum_{j=1}^{n} a_{ij} x_j^* > b_i$ , then  $w_i^* = 0$ , that is, if the optimal level of activities that meets all demand requirements automatically produces an excess of product *i*, then the incremental cost associated with marginally increasing  $b_i$  is naturally zero. Similarly, if  $\sum_{i=1}^{m} a_{ij} w_i^* < c_j$ , then  $x_j^* = 0$ , that is, if the total revenue generated via the items produced by a unit level of activity *j* is less than the associated production cost, then the level of activity *j* should be zero at optimality.

Interchanging the roles of the previous primal and dual problems, there is another interesting economic interpretation that can be given. Consider the following pair of dual problems, where the problems D and P have been rewritten as P and D, respectively:

P: Maximize 
$$\sum_{j=1}^{n} c_j x_j$$
  
subject to  $\sum_{j=1}^{n} a_{ij} x_j \le b_i$ , for  $i = 1, ..., m$   
 $\mathbf{x} \ge \mathbf{0}$ .

D: Minimize 
$$\sum_{i=1}^{m} b_i w_i$$
  
subject to  $\sum_{i=1}^{m} a_{ij} w_i \ge c_j$ , for  $j = 1, ..., n$   
 $\mathbf{w} \ge \mathbf{0}$ .

Assume that problem P is a product-mix problem in which *n* products are being manufactured using some *m* types of resources. Here,  $x_j$  represents the number of units (per year) produced of product *j*, and  $b_i$  represents the number of units available for resource *i* for j = 1, ..., n and i = 1, ..., m. A unit of product *j* fetches a profit of  $c_i$  units and consumes  $a_{ij}$  units of resource *i* for i = 1, ..., m.

As before, let  $w_i$  denote the shadow price or the imputed value or the fair market price/rent for a unit of resource i. Then the dual constraints have the following interpretation. Observe that if the manufacturer considers renting out the *m* resources at unit prices  $w_1, ..., w_m$  instead of manufacturing the mix of products, then every unit of product j not manufactured would result in a loss of profit of  $c_i$  units but would earn a rent of  $\sum_{i=1}^{m} a_{ii} w_i$  units by virtue of the resources this releases. The dual constraints ensure that this venture is at least as profitable as manufacturing the products. However, in order to maintain fair or competitive prices while guaranteeing this profitability, the dual objective seeks to minimize the total rent. The main duality result tells us that, provided an optimum exists, the resulting total rent will match the total optimal profit obtainable by manufacturing the products. Hence,  $w_i$  imputes a value that the manufacturer ascribes to a unit of the *i*th resource from the viewpoint of optimally operating the production process. In particular, at optimality, the complementary slackness theorem says that if not all available units of resource *i* are utilized, then the marginal worth  $w_i^*$  of an extra unit of resource *i* is naturally zero. Similarly, if the net value  $\sum_{i=1}^{m} a_{ii} w_i^*$  of the resources consumed by a unit level of production of product j exceeds the realizable profit  $c_j$ , then the optimal production level of product *j* should be zero.

#### Shadow Prices Under Degeneracy

Now, consider the pair of primal and dual problems given in Equation (6.1), and assume that we have a degenerate optimal basic feasible solution. Then, while the derivative of z in Equation (6.2) with respect to  $b_i$  remains  $w_i^*$  in the usual sense of the derivative where all other parameters  $b_k$ ,  $k \neq i$ , and  $x_j$ ,  $j \in J$ , are held constant at their present values, this may not reflect the true "shadow price." That is, Equation (6.3) may not be valid. In fact, as will be seen later,  $z^*$ 

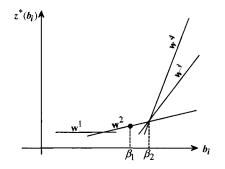


Figure 6.3. Variation in  $z^*$  as a function of  $b_i$ .

may not be a differentiable function of  $b_i$ . In other words, a perturbation in  $b_i$  may make the current optimal basis infeasible and a change in basis may be required.

To be more precise, let us assume that D in Equation (6.1) is feasible so that P is not unbounded for *any* value of **b**. Let us denote by  $z^*(b_i)$  the optimal objective function value as a function of the right-hand-side (parameter)  $b_i$ . Then, as long as  $b_i$  varies in a region that leaves P feasible, by the extreme point optimality property and the duality theorem, we have  $z^*(b_i) = \text{maximum } \{\mathbf{w}^j \mathbf{b} :$  $j = 1,...,E\}$ , where  $\mathbf{w}^j$ , j = 1,...,E, are the extreme points of the dual feasible region. Note that this admissible region for  $b_i$ , which leaves P feasible, is a polyhedral set  $F \subseteq R$ , given by  $\mathbf{b}^t \mathbf{d} \leq 0$  for all extreme directions **d** of the dual feasible region (why?). Denoting  $\sum_{k\neq i} w_k^j b_k$  as  $w_0^j$  for j = 1,...,E, we can rewrite  $z^*(b_i)$  as follows:

$$z^{*}(b_{i}) = \max \{w_{0}^{j} + w_{i}^{j}b_{i} : j = 1, ..., E\}.$$
(6.4)

Observe that  $z^*(b_i)$  is the pointwise maximum of a finite number of affine functions in the variable  $b_i$ , as long as  $b_i \in F$ . Hence, as is shown in Figure 6.3,  $z^*(b_i)$  is piecewise linear and convex over F. Also, since an increase in  $b_i$  makes the feasible region of P more restrictive,  $z^*(b_i)$  is also nondecreasing as  $b_i$  increases.

Referring to Figure 6.3 and assuming that  $z^*(\cdot)$  is composed of four affine functions with the associated dual extreme points as shown in the figure, consider  $b_i = \beta_1$ . At this point,  $z^*(b_i)$  is differentiable, and in fact,  $\partial z^*/\partial b_i = w_i^2$ , which agrees with Equation (6.3). However, when  $b_i = \beta_2$ , for example,  $z^*(b_i)$  has a kink at this point and is nondifferentiable. Note that when  $b_i = \beta_2$ ,

the dual has alternative optimal extreme point solutions  $\mathbf{w}^2$ ,  $\mathbf{w}^3$ , and  $\mathbf{w}^4$ . This implies degeneracy at optimality in the primal problem, for if an optimal primal basic feasible solution  $\mathbf{x}^*$  with basis B is nondegenerate, then by the complementary slackness theorem, any dual optimal solution w must satisfy the dual constraints with respect to the basic variable columns as equalities, that is, wB = $\mathbf{c}_B$  must hold true. This gives  $\mathbf{w} = \mathbf{c}_B \mathbf{B}^{-1}$  as the unique dual optimum, a contradiction. In fact, since any optimal dual extreme point solution must be complementary to  $\mathbf{x}^*$ , the dual constraints corresponding to the q < m positive basic variables in  $\mathbf{x}^*$  must be binding. This gives *a* linearly independent binding hyperplanes at optimality in the dual from the (m + n) inequalities defining the dual feasible region. Each choice of (m - q) additional (linearly independent) hyperplanes that gives some optimal dual extreme point corresponds to a choice of the (m - q) columns of the variables (structural or slacks) in P associated with these constraints. Therefore, because of the linear independence, this corresponds to a choice of a basis in P, and since the nonbasic variables for this basis are zero in  $\mathbf{x}^*$ , this is a basis associated with  $\mathbf{x}^*$ . Hence, the alternative optimal dual extreme point solutions all correspond to alternative bases associated with the primal degenerate vertex  $\mathbf{x}^*$ .

Now, from Equation (6.4), we can define the one-sided (right-hand and left-hand) directional derivatives of  $z^*(b_i)$  with respect to  $b_i$ . The right-hand derivative, denoted  $\partial^+ z^* / \partial b_i$ , gives the rate of change in  $z^*$  with an *increase* in  $b_i$ . As evident from Equation (6.4) (see Figure 6.3), so long as P remains feasible as  $b_i$  increases marginally (else, the right-hand shadow price is infinite), we have

$$\frac{\partial^+ z^*}{\partial b_i} = \max\{w_i^j : \mathbf{w}^j \text{ is an optimal dual vertex at } b_i\}.$$
 (6.5)

Similarly, the left-hand derivative, denoted  $\partial^{-}z^{*}/\partial b_{i}$ , gives the negative of the rate of change in  $z^{*}$  as  $b_{i}$  decreases. Again, from Equation (6.4), referring to Figure 6.3, this is given by

$$\frac{\partial^{-} z^{*}}{\partial b_{i}} = \min \{w_{i}^{j} : \mathbf{w}^{j} \text{ is an optimal dual vertex at } b_{i}\}.$$
(6.6)

Equations (6.5) and (6.6) respectively give the *right-hand* and *left-hand shadow* prices associated with the *i*th right-hand-side. Observe that if  $\mathbf{x}^*$  is nondegenerate, so that there is a unique dual optimal extreme point  $\mathbf{w}^*$ , we get  $\partial^+ z^* / \partial b_i = \partial^- z^* / \partial b_i = w_i^*$ , as in Equation (6.3). Later, we shall comment on how these right-hand and left-hand shadow prices can be easily computed in general via a parametric analysis.

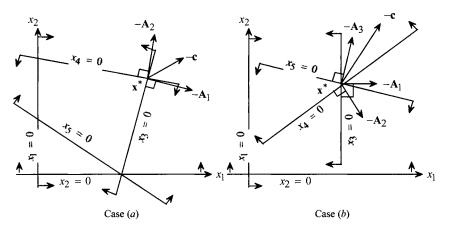
#### Example 6.6

Consider the (generic) instance of Problem P of Equation (6.1) as depicted in Figure 6.4. Here, m = 3; n = 2;  $x_3$ ,  $x_4$ , and  $x_5$  are the slack variables associated with the three primal constraints, and  $A_1$ ,  $A_2$ , and  $A_3$  denote the gradients of the three rows of A. Observe that since the feasible half-spaces are  $Ax \ge b$ , the normal vectors  $-A_1$ ,  $-A_2$ , and  $-A_3$  are as shown in the figure. Note that each dual basis has two basic variables.

First, consider Figure 6.4a. This problem has a unique primal optimal solution  $\mathbf{x}^*$ . The KKT conditions at  $\mathbf{x}^*$  require  $-\mathbf{c}$  to be written as  $-w_1\mathbf{A}_1 - w_2\mathbf{A}_2$ , and hence,  $w_1$  and  $w_2$  are both positive and are uniquely determined. That is, there is a unique dual extreme point solution given by  $\mathbf{w}^* = \mathbf{c}_B \mathbf{B}^{-1}\mathbf{w}$ . (Here,  $w_1$  and  $w_2$  are the basic variables, and  $w_3$ ,  $w_4$ , and  $w_5$  are nonbasic, where  $w_4$  and  $w_5$  are the slack variables for the two dual constraints.) Because the maximum in Equation (6.4) is unique, Equation (6.3) holds and we have  $\partial z^*/\partial b_1 = w_1^* > 0$ ,  $\partial z^*/\partial b_2 = w_2^* > 0$ , and  $\partial z^*/\partial b_3 = w_3^* = 0$ . It is instructive to note that in the optimal tableau representing  $\mathbf{x}^*$ ,  $\partial z^*/\partial x_3 = -(z_3 - c_3) = w_1^*$ . Note that the edge along which we move when we hold  $x_4 = 0$  and increase  $x_3$  is precisely the direction in which the optimal solution moves when  $b_1$  is (marginally) increased.

Second, in Figure 6.4a, rotate  $-\mathbf{c}$  so that it aligns with the vector  $-\mathbf{A}_1$ . We now have alternative optimal primal solutions, one of which is degenerate. However, since  $\mathbf{x}^*$  is still optimal, and since by the KKT conditions, all optimal dual solutions must be complementary to  $\mathbf{x}^*$ , we only need to examine any one primal optimal solution, say,  $\mathbf{x}^*$ , in order to capture *all* dual optimal solutions. Applying the KKT conditions at  $\mathbf{x}^*$ , we find that again there is only one dual optimal solution  $\mathbf{w}^*$  where  $w_1^* > 0$  is a solution to  $-w_1\mathbf{A}_1 = -\mathbf{c}$ , and  $w_2^* = w_3^* = 0$ . Hence, Equation (6.3) again holds true, although the primal problem has a degenerate optimum.

Finally, consider Figure 6.4b, where  $\mathbf{x}^*$  is the unique optimum. However, it is degenerate and there are two optimal bases, having either  $x_3$  and  $x_5$  as nonbasic variables, or  $x_4$  and  $x_5$  as nonbasic variables. (Note that not all  $z_j - c_j \le 0$  for the choice of nonbasic variables  $x_3$  and  $x_4$ ; in fact, for this choice,  $z_4 - c_4 > 0$  (why?).) Hence, each of these two optimal bases gives a dual optimal vertex  $\mathbf{w}^1$  in





which  $w_1$  and  $w_3$  are basic, with  $w_1^1 > 0$ ,  $w_3^1 > 0$ , and  $w_2^1 = 0$ . The second basis gives a dual optimal vertex  $\mathbf{w}^2$  in which  $w_2$  and  $w_3$  are basic, with  $w_1^2 = 0$ ,  $w_2^2 > 0$ , and  $w_3^2 > 0$ . In the first case,  $-\mathbf{c}$  is written (uniquely) in terms of  $-\mathbf{A}_1$  and  $-\mathbf{A}_3$ as  $-w_1^1\mathbf{A}_1 - w_3^1\mathbf{A}_3$ , and in the second case,  $-\mathbf{c}$  is written (uniquely) in terms of  $-\mathbf{A}_2$  and  $-\mathbf{A}_3$  as  $-w_2^2\mathbf{A}_2 - w_3^2\mathbf{A}_3$ . By completing the parallelogram in Figure 6.4b to compute the foregoing vector representations, note that  $w_3^1 \le w_3^2$ . Hence, from Equations (6.5) and (6.6), we get

$$\frac{\partial^+ z}{\partial b_1} = w_1^1 > 0, \qquad \frac{\partial^- z}{\partial b_1} = w_1^2 = 0, \qquad \frac{\partial^+ z}{\partial b_2} = w_2^2 > 0, \qquad \frac{\partial^- z}{\partial b_2} = w_2^1 = 0,$$

and

$$\frac{\partial^+ z}{\partial b_3} = w_3^2 > 0 \qquad \text{and is greater than} \qquad \frac{\partial^- z}{\partial b_3} = w_3^1 > 0.$$

We ask the reader to verify these right-hand and left-hand shadow prices by actually perturbing the respective constraints in Figure 6.4b in the appropriate directions. (For example, to realize  $\partial^+ z/\partial b_1$  and  $\partial^- z/\partial b_1$ , perturb the first constraint parallel to itself in the direction of  $A_1$  and  $-A_1$ , respectively.) In Exercise 6.21, we ask the reader to repeat the analysis with -c aligned along  $-A_1$ .

# **6.4 THE DUAL SIMPLEX METHOD**

In this section, we describe the *dual simplex method*, which solves the dual problem directly on the (primal) simplex tableau. At each iteration we move from a basic feasible solution of the dual problem to an improved basic feasible

solution until optimality of the dual (and also the primal) is reached, or else, until we conclude that the dual is unbounded and that the primal is infeasible.

#### Interpretation of Dual Feasibility on the Primal Simplex Tableau

Consider the following linear programming problem:

Let **B** be a basis that is not necessarily feasible and consider the following tableau:

SLACK VARIABLES

	Z	x _l	<i>x</i> ₂		x _n	<i>x</i> _{<i>n</i>+1}		$x_{n+m}$	RHS
z	1	$z_1 - c_1$	$z_2 - c_2$		$z_n - c_n$	$z_{n+1} - c_{n+1}$	•••	$z_{n+m} - c_{n+m}$	$\mathbf{c}_B \overline{\mathbf{b}}$
$x_{B_{I}}$	0	<i>y</i> ₁₁	<i>Y</i> ₁₂	•••	$y_{1n}$	$y_{1,n+1}$	•••	$y_{1,n+m}$	$\overline{b_l}$
$x_{B_2}$	0	<i>y</i> ₂₁	<i>Y</i> 22	•••	$y_{2n}$	<i>y</i> _{2,<i>n</i>+1}	•••	$y_{2,n+m}$	$\overline{b_2}$
:	:	:	÷		÷	÷		÷	:
x _{Bm}	0	$y_{m1}$	$y_{m2}$	•••	y _{mn}	$y_{m,n+1}$		$y_{m,n+m}$	$\overline{b}_m$

The tableau represents a primal feasible solution if  $\overline{b}_i \ge 0$  for i = 1,..., m; that is, if  $\overline{\mathbf{b}} = \mathbf{B}^{-1}\mathbf{b} \ge \mathbf{0}$ . Furthermore, the tableau is optimal if  $z_j - c_j \le 0$  for j = 1,..., n+ *m*. Define  $\mathbf{w} = \mathbf{c}_B \mathbf{B}^{-1}$ . For j = 1,..., n, we have

$$z_j - c_j = \mathbf{c}_B \mathbf{B}^{-1} \mathbf{a}_j - c_j = \mathbf{w} \mathbf{a}_j - c_j.$$

Hence,  $z_j - c_j \le 0$  for j = 1,..., n implies that  $\mathbf{w}\mathbf{a}_j - c_j \le 0$  for j = 1,..., n, which in turn implies that  $\mathbf{w}\mathbf{A} \le \mathbf{c}$ . Furthermore, note that  $\mathbf{a}_{n+i} = -\mathbf{e}_i$  and  $c_{n+i} = 0$  for i = 1,..., m, and so we have

$$z_{n+i} - c_{n+i} = \mathbf{w} \mathbf{a}_{n+i} - c_{n+i}$$
  
=  $\mathbf{w}(-\mathbf{e}_i) - 0$   
=  $-w_i$ ,  $i = 1, ..., m_i$ 

In addition, if  $z_{n+i} - c_{n+i} \le 0$  for i = 1,..., m, then  $w_i \ge 0$  for i = 1,..., m, and so,  $\mathbf{w} \ge \mathbf{0}$ . We have just shown that  $z_j - c_j \le 0$  for j = 1,..., n + m implies that  $\mathbf{wA}$   $\le \mathbf{c}$  and  $\mathbf{w} \ge \mathbf{0}$ , where  $\mathbf{w} = \mathbf{c}_B \mathbf{B}^{-1}$ . In other words, dual feasibility is precisely the simplex optimality criteria  $z_j - c_j \le 0$  for all *j*. At optimality,  $\mathbf{w}^* = \mathbf{c}_B \mathbf{B}^{-1}$ and the dual objective value  $\mathbf{w}^*\mathbf{b} = (\mathbf{c}_B \mathbf{B}^{-1})\mathbf{b} = \mathbf{c}_B (\mathbf{B}^{-1}\mathbf{b}) = \mathbf{c}_B \mathbf{\overline{b}} = z^*$ , that is, the optimal primal and dual objective values are equal. Thus, we have the following result:

## Lemma 6.4

At optimality of the primal minimization problem in the canonical form (that is,  $z_j - c_j \le 0$  for all j),  $\mathbf{w}^* = \mathbf{c}_B \mathbf{B}^{-1}$  is an optimal solution to the dual problem. Furthermore,  $w_i^* = -(z_{n+i} - c_{n+i}) = -z_{n+i}$  for i = 1, ..., m.

Note that a symmetric analysis holds for the equality constrained case. For an optimal tableau with basis **B**, taking  $\mathbf{w}^* = \mathbf{c}_B \mathbf{B}^{-1}$ , we again have that the primal optimality conditions  $z_j - c_j \le 0$  imply  $\mathbf{w}^* \mathbf{a}_j - c_j \le 0$  for j = 1,..., n, that is,  $\mathbf{w}^*$  is dual feasible. Moreover, the optimal primal objective value  $z^*$  equals  $\mathbf{c}_B \mathbf{B}^{-1} \mathbf{b} = \mathbf{w}^* \mathbf{b}$ , and so the solution  $\mathbf{w}^* = \mathbf{c}_B \mathbf{B}^{-1}$  is optimal to the dual problem.

#### The Dual Simplex Method

Consider the following linear programming problem:

$$\begin{array}{rcl} \text{Minimize} & \mathbf{cx} \\ \text{subject to} & \mathbf{Ax} &= \mathbf{b} \\ & \mathbf{x} &\geq \mathbf{0}. \end{array}$$

In certain instances it is difficult to find a starting basic solution that is feasible (that is, all  $\overline{b}_i \ge 0$ ) to a linear program without adding artificial variables. In these same instances it might be possible to find a starting basis, which is not necessarily feasible, but that is dual feasible (that is, all  $z_j - c_j \le 0$  for a minimization problem). In such cases it is useful to develop a variant of the simplex method that would produce a series of simplex tableaux that maintain dual feasibility and complementary slackness and strive toward primal feasibility.

	Z	<i>x</i> ₁	•••	$x_{j}$	•••	$x_k$	•••	x _n	RHS
z	1	$z_1 - c_1$	•••	$z_j - c_j$	•••	$z_k - c_k$	•••	$z_n - c_n$	c _B b
$x_{B_1}$	0	<i>y</i> ₁₁	•••	$y_{1j}$		$y_{1k}$	•••	$y_{1n}$	$\overline{b_1}$
$x_{B_2}$	0	<i>y</i> ₂₁	•••	$y_{2j}$	•••	$y_{2k}$	•••	<i>Y</i> 2 <i>n</i>	$\overline{b_2}$
÷	:	÷		÷	÷	:		÷	:
$x_{B_r}$	0	$y_{r1}$	•••	y _{rj}		$\begin{pmatrix} y_{rk} \end{pmatrix}$	•••	<i>Y</i> _{rn}	$\overline{b_r}$
:	÷	÷		:		$\overset{\smile}{\cdot}$		÷	:
$x_{B_m}$	0	$y_{m1}$	•••	Y _{mj}	•••	Y _{mk}		y _{mn}	$\overline{b}_m$

Consider the tableau representing a basic solution at some iteration. Suppose that the tableau is dual feasible (that is,  $z_j - c_j \le 0$  for a minimization problem). If the tableau is also primal feasible (that is, all  $\overline{b_i} \ge 0$ ), then we have an optimal solution. Otherwise, consider some  $\overline{b}_r < 0$ . By selecting row r as a pivot row and some column k such that  $y_{rk} < 0$  as a pivot column, we can make the new right-hand-side  $\overline{b}'_r > 0$ . Through a series of such pivots we hope to make all  $\overline{b}_i \ge 0$  while maintaining all  $z_j - c_j \le 0$ , and thus achieve optimality. The question that remains is how do we select the pivot column so as to maintain dual feasibility after pivoting. The pivot column k is determined by the following minimum ratio test:

$$\frac{z_k - c_k}{y_{rk}} = \min \left\{ \frac{z_j - c_j}{y_{rj}} : y_{rj} < 0 \right\}.$$
 (6.7)

Note that the new entries in row 0 after pivoting are given by

$$(z_j - c_j)' = (z_j - c_j) - \frac{y_{rj}}{y_{rk}}(z_k - c_k)$$

If  $y_{rj} \ge 0$ , and since  $z_k - c_k \le 0$  and  $y_{rk} < 0$ , then  $(y_{rj}/y_{rk})(z_k - c_k) \ge 0$ , and hence  $(z_j - c_j)' \le z_j - c_j$ . Since the previous solution was dual feasible, then  $z_j - c_j \le 0$ , and hence  $(z_j - c_j)' \le 0$ . Next, consider the case where  $y_{rj} < 0$ . By Equation (6.1) we have

$$\frac{z_k - c_k}{y_{rk}} \le \frac{z_j - c_j}{y_{rj}}$$

Multiplying both sides by  $y_{rj} < 0$ , we get  $z_j - c_j - (y_{rj}/y_{rk})(z_k - c_k) \le 0$ , that is,  $(z_j - c_j)' \le 0$ . To summarize, if the pivot column is chosen according to Equation (6.7), then the new basis obtained by pivoting at  $y_{rk}$  is still dual feasible. Moreover, the dual objective after pivoting is given by  $\mathbf{c}_B \mathbf{B}^{-1} \mathbf{b} - (z_k - c_k)\overline{b}_r/y_{rk}$ . Since  $z_k - c_k \le 0$ ,  $\overline{b}_r < 0$ , and  $y_{rk} < 0$ , then  $-(z_k - c_k)\overline{b}_r/y_{rk} \ge 0$ and the dual objective improves over the current value of  $\mathbf{c}_B \mathbf{B}^{-1} \mathbf{b} = \mathbf{wb}$ .

We have just described a procedure that moves from a dual basic feasible solution to an improved (at least not worse) basic dual feasible solution. To complete the analysis we must consider the case when  $y_{rj} \ge 0$  for all *j*, and hence no column is eligible to be the pivot column. In this case the *i*th row reads:  $\sum_{j} y_{rj} x_j = \overline{b}_r$ . Since  $y_{rj} \ge 0$  for all *j*, and  $x_j$  is required to be nonnegative, then  $\sum_{j} y_{rj} x_j \ge 0$  for any feasible solution. However,  $\overline{b}_r < 0$ . This contradiction shows that the primal is infeasible, and so, the dual is unbounded (why?). In Exercise 6.38 we ask the reader to show directly that the dual is unbounded by constructing a direction satisfying the unboundedness criterion.

## Summary of the Dual Simplex Method (Minimization Problem)

#### **INITIALIZATION STEP**

Find a basis **B** of the primal such that  $z_j - c_j = \mathbf{c}_B \mathbf{B}^{-1} \mathbf{a}_j - c_j \le 0$  for all *j* (in Section 6.6 we describe a procedure for finding such a basis if it is not immediately available).

# MAIN STEP

- 1. If  $\overline{\mathbf{b}} = \mathbf{B}^{-1}\mathbf{b} \ge \mathbf{0}$ , stop; the current solution is optimal. Otherwise, select a pivot row r with  $\overline{b}_r < 0$ ; say,  $\overline{b}_r = \min \{\overline{b}_i\}$ .
- 2. If  $y_{rj} \ge 0$  for all *j*, stop; the dual is unbounded and the primal is infeasible. Otherwise, select the pivot column *k* by the following minimum ratio test:

$$\frac{z_k - c_k}{y_{rk}} = \min_j \left\{ \frac{z_j - c_j}{y_{rj}} : y_{rj} < 0 \right\}.$$

3. Pivot at  $y_{rk}$  and return to Step 1.

In Exercise 6.62, we ask the reader to develop a similar algorithm for the bounded variables case.

#### Example 6.7

Consider the following problem:

Minimize	$2x_1$	+	$3x_2$	+	$4x_3$		
subject to							3
	$2x_1$		$\bar{x_2}$	+	$3x_3$	$\geq$	4
	$x_{l}$ ,		$x_{2}^{-}$ ,		$x_3$	$\geq$	0.

A starting basic solution that is dual feasible can be obtained by utilizing the slack variables  $x_4$  and  $x_5$ . This results from the fact that the cost vector is nonnegative. Applying the dual simplex method, we obtain the following series of tableaux:

	Ζ	<i>x</i> ₁	<i>x</i> ₂	<i>x</i> ₃	<i>x</i> ₄	<i>x</i> 5	RHS
Z	1	-2	-3	-4	0	0	0
<i>x</i> ₄	0	-1	-2	-1	1	0	-3
<i>x</i> ₅	0	-2	1	-3	0	1	-4
	z	<i>x</i> ₁	<i>x</i> ₂	<i>x</i> ₃	<i>x</i> ₄	<i>x</i> 5	RHS
Z	1	0	-4	-1	0	-1	4
<i>x</i> ₄	0	0	(-5/2)	1/2	1	-1/2	-1
<i>x</i> ₁	0	1	-1/2	3/2	0	-1/2	2

	Z	$x_1$	<i>x</i> ₂	<i>x</i> ₃	<i>x</i> ₄	$x_5$	RHS
Z	1	0	0	-9/5	-8/5	-1/5	28/5
<i>x</i> ₂	0	0	1	-1/5	-2/5	1/5	2/5
$x_1$	0	1	0	7/5	-1/5	-2/5	11/5

Because  $\overline{\mathbf{b}} \ge 0$  and  $z_j - c_j \le 0$  for all *j*, an optimal pair of primal and dual solutions are at hand. In particular,

$$(x_1^*, x_2^*, x_3^*, x_4^*, x_5^*) = (11/5, 2/5, 0, 0, 0),$$
 and  $(w_1^*, w_2^*) = (8/5, 1/5).$ 

Note that  $w_1^*$  and  $w_2^*$  are, respectively, the negatives of the  $z_j - c_j$  entries under the slack variables  $x_4$  and  $x_5$ . Also, note that in each subsequent tableau, the value of the objective function is increasing, as it should, while solving the dual (maximization) problem, given nondegenerate pivots.

#### The Complementary Basic Dual Solution

Consider the pair of primal and dual linear programs in canonical form, where A is  $m \times n$ .

P: Minimize	cx	D: Maximize	wb		
subject to	$\mathbf{A}\mathbf{x} \geq \mathbf{b}$	subject to	wA	$\leq$	с
U U	$\mathbf{x} \ge 0$		w	≥	0.

Recall that the variables  $x_1, ..., x_n$  in the primal are complementary to the slack variables  $w_{m+1}, ..., w_{m+n}$  in the dual, and the slack variables  $x_{n+1}, ..., x_{n+m}$ in the primal are complementary to the variables  $w_1, ..., w_m$  in the dual. Now, consider any basis **B** for the primal problem (feasible or not). The corresponding tableau for this basis has  $(w_1, ..., w_m) = c_B B^{-1}$  as the simplex multipliers that have been used with the constraint rows when adding them to the objective row. Accordingly, for this solution w, the  $(z_j - c_j)$ -values for the  $x_j$ -variables are  $\mathbf{wa}_j - c_j = -w_{m+j}$  for j = 1, ..., n, and the  $z_{n+i} - c_{n+i}$  values for the  $x_{n+i}$ variables are  $-w_i$  for i = 1, ..., m, as seen at the beginning of this section. Now,  $z_j - c_j = 0$  for  $x_j$  basic,  $j \in \{1, ..., n + m\}$ , and in fact, making these  $z_j - c_j$ equal to zero uniquely determines the  $(z_i - c_j)$ -values for the nonbasic variables. In other words, putting the dual variables complementary to the basic  $x_j$ -variables equal to zero, uniquely determines from the dual equality system the other dual variables that are complementary to the nonbasic  $x_j$ -variables. Hence, the dual solution, the negative of which appears in the objective row of the current tableau, is a basic dual solution. The basic dual variables are complementary to the nonbasic primal variables, and correspondingly, the nonbasic dual variables are complementary to the basic primal variables. Hence,

letting  $\mathbf{x}_{OB}$  and  $\mathbf{x}_{ON}$  be the basic and nonbasic variables, respectively, from the variables  $x_1, ..., x_n$  and letting  $\mathbf{x}_{SB}$  and  $\mathbf{x}_{SN}$  be the basic and nonbasic variables, respectively, from the slack variables  $(x_{n+1}, ..., x_{n+m})$ , we can rewrite the primal constraints as

$$\mathbf{A}_{11}\mathbf{x}_{OB} + \mathbf{A}_{12}\mathbf{x}_{ON} - \mathbf{x}_{SN} = \mathbf{b}_1$$
  
$$\mathbf{A}_{21}\mathbf{x}_{OB} + \mathbf{A}_{22}\mathbf{x}_{ON} - \mathbf{x}_{SB} = \mathbf{b}_2.$$
 (6.8)

Then the primal basis **B** is given by the columns of  $\mathbf{x}_{OB}$  and  $\mathbf{x}_{SB}$  as

$$\mathbf{B} = \begin{bmatrix} \mathbf{X}_{OB} & \mathbf{X}_{SB} \\ \mathbf{A}_{11} & \mathbf{0} \\ \mathbf{A}_{21} & -\mathbf{I} \end{bmatrix}.$$
 (6.9)

Now, denote by  $\mathbf{w}_{OB}$  and  $\mathbf{w}_{ON}$  the dual variables associated with the two constraint sets in Equation (6.8). Let  $\mathbf{w}_{SN}$  and  $\mathbf{w}_{SB}$  be the slack variables in the dual constraints written with respect to the columns of the variables  $\mathbf{x}_{OB}$  and  $\mathbf{x}_{ON}$ , respectively. Then, with **c** partitioned accordingly as ( $\mathbf{c}_{OB}$ ,  $\mathbf{c}_{ON}$ ), the dual constraints can be written as follows:

$$\mathbf{A}_{11}^{t}\mathbf{w}_{OB}^{t} + \mathbf{A}_{21}^{t}\mathbf{w}_{ON}^{t} + \mathbf{w}_{SN}^{t} = \mathbf{c}_{OB}^{t}$$
$$\mathbf{A}_{12}^{t}\mathbf{w}_{OB}^{t} + \mathbf{A}_{22}^{t}\mathbf{w}_{ON}^{t} + \mathbf{w}_{SB}^{t} = \mathbf{c}_{ON}^{t}.$$

Hence, the complementary dual basis associated with the primal basis **B** has  $\mathbf{w}_{OB}$  and  $\mathbf{w}_{SB}$  as the basic variables and is given by

We ask the reader to verify in Exercise 6.39 that the matrix (6.10) is invertible given that  $\mathbf{B}^{-1}$  in Equation (6.9) exists, and in fact, the dual basic solution corresponding to Equation (6.10) gives  $(w_1, ..., w_m) = \mathbf{c}_B \mathbf{B}^{-1}$ , where  $\mathbf{c}_B \equiv (\mathbf{c}_{OB}, \mathbf{0})$ . Note that since the basic variables in one problem are complementary to the nonbasic variables in the other problem, the complementary slackness condition holds for this primal-dual pair of basic solutions.

Next, consider the following pair of primal and dual problems in standard form:

 Given any primal basis **B**, there is, as previously, an associated complementary dual basis. To illustrate, introduce the dual slack vector  $\mathbf{w}_s$  so that  $\mathbf{w}\mathbf{A} + \mathbf{w}_s = \mathbf{c}$ . The dual constraints can be rewritten in the following more convenient form:

$$\mathbf{A}^{t}\mathbf{w}^{t} + \mathbf{I}\mathbf{w}_{s}^{t} = \mathbf{c}^{t}$$
$$\mathbf{w}^{t} \text{ unrestricted}$$
$$\mathbf{w}_{s}^{t} \ge \mathbf{0}.$$

Given the primal basis **B**, recall that  $\mathbf{w} = \mathbf{c}_B \mathbf{B}^{-1}$ . Substituting in the dual constraints, we get

$$\mathbf{w}_{s}^{t} = \mathbf{c}^{t} - \mathbf{A}^{t} \mathbf{w}^{t}$$

$$= \mathbf{c}^{t} - \mathbf{A}^{t} (\mathbf{B}^{-1})^{t} \mathbf{c}_{B}^{t}$$

$$= \begin{pmatrix} \mathbf{c}_{B}^{t} \\ \mathbf{c}_{N}^{t} \end{pmatrix} - \begin{pmatrix} \mathbf{B}^{t} \\ \mathbf{N}^{t} \end{pmatrix} (\mathbf{B}^{-1})^{t} \mathbf{c}_{B}^{t}$$

$$= \begin{pmatrix} \mathbf{0} \\ \mathbf{c}_{N}^{t} - \mathbf{N}^{t} (\mathbf{B}^{-1})^{t} \mathbf{c}_{B}^{t} \end{pmatrix}.$$
(6.11)

Note that  $\mathbf{w} = \mathbf{c}_B \mathbf{B}^{-1}$  and Equation (6.11) lead naturally to a dual basis. Since both  $\mathbf{c}_B \mathbf{B}^{-1}$  and  $\mathbf{c}_N^t - \mathbf{N}^t (\mathbf{B}^{-1})^t \mathbf{c}_B^t$  are not necessarily zero, then the vector  $\mathbf{w}$  and the last n - m components of  $\mathbf{w}_s$ , which are complementary to the primal nonbasic variables, form the dual basis. In particular, the dual basis corresponding to the primal basis  $\mathbf{B}$  is given by

$$\begin{bmatrix} \mathbf{B}^t & \mathbf{0} \\ \mathbf{N}^t & \mathbf{I}_{n-m} \end{bmatrix}$$

The rank of the preceding matrix is *n*. The primal basis is feasible if  $\mathbf{B}^{-1}\mathbf{b} \ge \mathbf{0}$ and the dual basis is feasible if  $\mathbf{w}_s \ge \mathbf{0}$ ; that is, if  $\mathbf{c}_N - \mathbf{c}_B \mathbf{B}^{-1} \mathbf{N} \ge \mathbf{0}$  (see Equation (6.11)). Even if these conditions do not hold true, the primal and dual bases are *complementary* in the sense that the complementary slackness condition  $(\mathbf{wA} - \mathbf{c})\mathbf{x} = 0$  is satisfied, because

$$(\mathbf{w}\mathbf{A} - \mathbf{c})\mathbf{x} = \mathbf{w}_{s}\mathbf{x} = (\mathbf{0}, \mathbf{c}_{N} - \mathbf{c}_{B}\mathbf{B}^{-1}\mathbf{N})\begin{pmatrix}\mathbf{B}^{-1}\mathbf{b}\\\mathbf{0}\end{pmatrix} = 0.$$

To summarize, during any dual simplex iteration, we have a primal basis that is not necessarily feasible and a complementary dual feasible basis. At termination, primal feasibility is attained, and so all the KKT optimality conditions hold true.

# Finite Convergence of the Dual Simplex Method

First, let us establish finite convergence in the absence of dual degeneracy. Note that the dual simplex method moves among dual feasible bases. Also, recall that the difference in the dual objective value between two successive iterations is  $-(z_k - c_k)\overline{b_r}/y_{rk}$ . Note that  $\overline{b_r} < 0$ ,  $y_{rk} < 0$ , and  $z_k - c_k \leq 0$ , and hence,  $-(z_k - c_k)\overline{b_r}/y_{rk} \geq 0$ . In particular, if  $z_k - c_k < 0$ , then the dual objective strictly increases, and hence no basis can be repeated and the algorithm must converge in a finite number of steps. By the foregoing characterization of the complementary dual basis, and because  $x_k$  is a nonbasic primal variable, then the dual slack of the constraint  $\mathbf{wa}_k \leq c_k$  is basic. Assuming dual nondegeneracy, this dual slack variable must be positive so that  $\mathbf{wa}_k < c_k$ , that is,  $z_k - c_k < 0$ . As discussed, this would guarantee finite convergence, since the dual objective strictly increases at each iteration.

In the presence of dual degeneracy, however, we need a cycling prevention rule in order to guarantee finite convergence. From the discussion in Section 4.6 and noting that the dual simplex method is essentially applying the ordinary simplex algorithm to the dual problem, we can readily devise cycling prevention rules. In particular, the following *lexicographic cycling prevention rule* may be used. Suppose that we have a dual feasible tableau for which  $\begin{bmatrix} c_j & -z_j \\ y_j \end{bmatrix}$  is lexicographically positive for each nonbasic variable column. Note that this is the updated nonbasic variable column, with the negative of the

that this is the updated hondasic variable column, with the negative of the objective row coefficient. A technique to obtain a starting tableau satisfying this property is presented in Section 6.6. Then, having selected a pivot row r in the dual simplex tableau with  $\overline{b}_r < 0$ , we can scale each of these lexicographically positive nonbasic columns that have a negative  $y_{rj}$  coefficient in row r by dividing it by  $-y_{rj}$  and picking the resulting lexicographically minimum column

from among these as a pivot column. We ask the reader in Exercise 6.41 to show that this will maintain the lexicographic positivity property and, in fact, prevent cycling. Similarly, noting that every entering and leaving basic variable in the primal problem has a corresponding leaving and entering complementary variable in the complementary dual basis, *Bland's Rule* may be readily adapted to prevent cycling in the dual simplex method. Identical to the discussion in Section 4.6, of all the candidates for pivot rows, and similarly for pivot columns, we can break ties (if any) by favoring the  $x_j$ -variable having the smallest index. We defer the details of this rule to Exercise 6.41.

# 6.5 THE PRIMAL–DUAL METHOD

Recall that in the dual simplex method, we begin with a basic (not necessarily feasible) solution to the primal problem and a complementary basic feasible solution to the dual problem. The dual simplex method proceeds by pivoting through a series of dual basic feasible solutions until the associated comple-

mentary primal basic solution is feasible, thus satisfying all of the KKT optimality conditions.

In this section we describe a method, called the *primal-dual algorithm*, which is similar to the dual simplex method in that it begins with dual feasibility and proceeds to obtain primal feasibility while maintaining complementary slackness. However, an important difference between the dual simplex method and the primal-dual method is that the primal-dual algorithm does not require the dual feasible solution to be basic. Given a dual feasible solution, the primal variables that correspond to tight dual constraints (so that complementary slackness is satisfied) are determined. Using Phase I of the simplex method, we attempt to attain primal feasibility using only these variables. If we are unable to obtain primal feasibility, we change the dual feasible solution in such a way as to admit at least one new variable to the Phase I problem. This is continued until either the primal becomes feasible or the dual becomes unbounded.

# **Development of the Primal–Dual Method**

Consider the following primal and dual problems in standard form where  $b \ge 0$ .

P: Minimize 
$$cx$$
 D: Maximize  $wb$   
subject to  $Ax = b$  subject to  $wA \le c$   
 $x \ge 0$ . w unrestricted.

Let **w** be an initial dual feasible solution, that is,  $\mathbf{wa}_j \le c_j$  for all *j*. By complementary slackness, if  $\mathbf{wa}_j = c_j$ , then  $x_j$  is allowed to be positive and we attempt to attain primal feasibility from among these variables. Let  $Q = \{j: \mathbf{wa}_j - c_j = 0\}$ , that is, Q is the set of indices of primal variables allowed to be positive. Then the Phase I problem that attempts to find a feasible solution to the primal problem among variables in the set Q becomes:

$$\begin{array}{rcl} \text{Minimize} & \sum\limits_{j \in \mathcal{Q}} 0x_j + \mathbf{1}\mathbf{x}_a \\ \text{subject to} & \sum\limits_{j \in \mathcal{Q}} \mathbf{a}_j x_j + \mathbf{x}_a = \mathbf{b} \\ & & & & \\ & & & & \\ & & & & \\ & & & & \\ & & & & \\ & & & & \\ & & & & \\ & & & & \\ & & & & \\ & & & & \\ & & & & \\ & & & & \\ & & & & \\ & & & & \\ & & & & \\ & & & & \\ & & & & \\ & & & & \\ & & & & \\ & & & & \\ & & & & \\ & & & & \\ & & & & \\ & & & & \\ & & & & \\ & & & & \\ & & & & \\ & & & & \\ & & & & \\ & & & & \\ & & & & \\ & & & \\ & & & \\ & & & \\ & & & \\ & & & \\ & & & \\ & & & \\ & & & \\ & & & \\ & & & \\ & & & \\ & & & \\ & & & \\ & & & \\ & & & \\ & & & \\ & & & \\ & & & \\ & & & \\ & & & \\ & & & \\ & & & \\ & & & \\ & & & \\ & & & \\ & & & \\ & & & \\ & & & \\ & & & \\ & & & \\ & & & \\ & & & \\ & & & \\ & & & \\ & & & \\ & & & \\ & & & \\ & & & \\ & & & \\ & & & \\ & & & \\ & & & \\ & & & \\ & & & \\ & & & \\ & & & \\ & & & \\ & & & \\ & & & \\ & & & \\ & & & \\ & & & \\ & & & \\ & & & \\ & & & \\ & & & \\ & & & \\ & & & \\ & & & \\ & & & \\ & & & \\ & & & \\ & & & \\ & & & \\ & & & \\ & & & \\ & & & \\ & & & \\ & & & \\ & & & \\ & & & \\ & & & \\ & & & \\ & & & \\ & & & \\ & & & \\ & & & \\ & & & \\ & & & \\ & & & \\ & & & \\ & & & \\ & & & \\ & & & \\ & & & \\ & & & \\ & & & \\ & & & \\ & & & \\ & & & \\ & & & \\ & & & \\ & & & \\ & & & \\ & & & \\ & & & \\ & & & \\ & & & \\ & & & \\ & & & \\ & & & \\ & & & \\ & & & \\ & & & \\ & & & \\ & & & \\ & & & \\ & & & \\ & & & \\ & & & \\ & & & \\ & & & \\ & & & \\ & & & \\ & & & \\ & & & \\ & & & \\ & & & \\ & & & \\ & & & \\ & & & \\ & & & \\ & & & \\ & & & \\ & & & \\ & & & \\ & & & \\ & & & \\ & & & \\ & & & \\ & & & \\ & & & \\ & & & \\ & & & \\ & & & \\ & & & \\ & & & \\ & & & \\ & & & \\ & & & \\ & & & \\ & & & \\ & & & \\ & & & \\ & & & \\ & & & \\ & & & \\ & & & \\ & & & \\ & & & \\ & & & \\ & & & \\ & & & \\ & & & \\ & & & \\ & & & \\ & & & \\ & & & \\ & & & \\ & & & \\ & & & \\ & & & \\ & & & \\ & & & \\ & & & \\ & & & \\ & & & \\ & & & \\ & & & \\ & & & \\ & & & \\ & & & \\ & & & \\ & & & \\ & & & \\ & & & \\ & & & \\ & & & \\ & & & \\ & & & \\ & & & \\ & & & \\ & & & \\ & & & \\ & & & \\ & & & \\ & & & \\ & & & \\ & & & \\ & & & \\ & & & \\ & & & \\ & & & \\ & & & \\ & & & \\ & & & \\ & & & \\ & & & \\ & & & \\ & & & \\ & & & \\ & & & \\ & &$$

We utilize the artificial vector  $\mathbf{x}_a$  to obtain a starting basic feasible solution to the Phase I problem. The Phase I problem is sometimes called the *restricted primal problem*.

Denote the optimal objective value of the foregoing problem by  $x_0$ . At optimality of the Phase I problem either  $x_0 = 0$  or  $x_0 > 0$ . When  $x_0 = 0$ , we have a feasible solution to the primal problem because all the artificial variables are zeros. Furthermore, we have a dual feasible solution, and the complementary slackness condition  $(\mathbf{wa}_j - c_j)x_j = 0$  holds true because either  $j \in Q$ , in which case  $\mathbf{wa}_j - c_j = 0$ , or else  $j \notin Q$ , in which case  $x_j = 0$ . Therefore, we have an

optimal solution of the overall problem whenever  $x_0 = 0$ . If  $x_0 > 0$ , primal feasibility is not achieved and we must construct a new dual solution that admits a new variable to the restricted primal problem in such a way that  $x_0$  might be decreased. We shall modify the dual vector **w** such that all the basic primal variables in the restricted problem remain in the new restricted primal problem, and in addition, at least one primal variable that did not belong to the set Q is passed to the restricted primal problem. Furthermore, this variable is such that it reduces  $x_0$  if introduced in the basis. In order to construct such a dual vector, consider the following dual of the Phase I problem:

$$\begin{array}{rcl} \text{Maximize} & \mathbf{vb} \\ \text{subject to} & \mathbf{va}_j &\leq 0, \quad j \in Q \\ & \mathbf{v} &\leq 1 \\ & \mathbf{v} & & \text{unrestricted.} \end{array}$$

Let  $\mathbf{v}^*$  be an optimal solution to the foregoing problem. Then, if an original variable  $x_j$  is a member of the optimal basis for the restricted primal, the associated dual constraint must be tight, that is,  $\mathbf{v}^* \mathbf{a}_j = 0$ . Also, the criterion for basis entry in the restricted primal problem is that the associated dual constraint be violated, that is,  $\mathbf{v}^* \mathbf{a}_j > 0$ . However, no variable currently in the restricted primal has this property, since the restricted primal has been solved optimally. For  $j \notin Q$ , compute  $\mathbf{v}^* \mathbf{a}_j$ . If  $\mathbf{v}^* \mathbf{a}_j > 0$ , then if  $x_j$  could be passed to the restricted primal problem it would be a candidate to enter the basis with the potential of a further decrease in  $x_0$ . Therefore, we must find a way to force some variable  $x_j$  with  $\mathbf{v}^* \mathbf{a}_j > 0$  into the set Q.

Construct the following dual vector  $\mathbf{w}'$ , where  $\theta > 0$ :

$$\mathbf{w}' = \mathbf{w} + \theta \mathbf{v}^*.$$

Then,

$$\mathbf{w}'\mathbf{a}_{j} - c_{j} = (\mathbf{w} + \theta \mathbf{v}^{*})\mathbf{a}_{j} - c_{j}$$
  
=  $(\mathbf{w}\mathbf{a}_{i} - c_{i}) + \theta(\mathbf{v}^{*}\mathbf{a}_{i}).$  (6.12)

Note that  $\mathbf{w}\mathbf{a}_j - c_j = 0$  and  $\mathbf{v}^*\mathbf{a}_j \le 0$  for  $j \in Q$ . Thus, Equation (6.12) implies that  $\mathbf{w}'\mathbf{a}_j - c_j \le 0$  for  $j \in Q$ . In particular, if  $x_j$  with  $j \in Q$  is a basic variable in the restricted primal, then  $\mathbf{v}^*\mathbf{a}_j = 0$  and  $\mathbf{w}'\mathbf{a}_j - c_j = 0$ , permitting *j* in the new restricted primal problem. If  $j \not\in Q$  and  $\mathbf{v}^*\mathbf{a}_j \le 0$ , then from Equation (6.12) and noting that  $\mathbf{w}\mathbf{a}_j - c_j < 0$ , we have  $\mathbf{w}'\mathbf{a}_j - c_j < 0$ . Finally, consider  $j \not\in Q$ with  $\mathbf{v}^*\mathbf{a}_j > 0$ . Examining Equation (6.12) and noting that  $\mathbf{w}\mathbf{a}_j - c_j < 0$  for  $j \not\in Q$ , it is evident that we can choose a  $\theta > 0$  such that  $\mathbf{w'a}_j - c_j \le 0$  for  $j \not\in Q$  with at least one component equal to zero. In particular, define  $\theta$  as follows:

$$\theta = \frac{-(\mathbf{w}\mathbf{a}_k - c_k)}{\mathbf{v}^* \mathbf{a}_k} = \min_j \left\{ \frac{-(\mathbf{w}\mathbf{a}_j - c_j)}{\mathbf{v}^* \mathbf{a}_j} : \mathbf{v}^* \mathbf{a}_j > 0 \right\} > 0.$$
(6.13)

By the definition of  $\theta$  and from Equation (6.12), we see that  $\mathbf{w}'\mathbf{a}_k - c_k = 0$ . Furthermore, for each *j* with  $\mathbf{v}^*\mathbf{a}_j > 0$ , and noting Equations (6.12) and (6.13), we have  $\mathbf{w}'\mathbf{a}_j - c_j \leq 0$ .

To summarize, modifying the dual vector as detailed previously leads to a new feasible dual solution where  $\mathbf{w'a}_j - c_j \leq 0$  for all *j*. Furthermore, all the variables that belonged to the restricted primal basis are passed to the new restricted primal. In addition, a new variable  $x_k$  that is a candidate to enter the basis, is passed to the restricted primal problem. Hence, we continue from the present restricted primal basis by entering  $x_k$ , which leads to a potential reduction in  $x_0$ .

# **Case of Unbounded Dual**

The foregoing process is continued until either  $x_0 = 0$ , in which case we have an optimal solution, or else,  $x_0 > 0$  and  $\mathbf{v}^* \mathbf{a}_j \le 0$  for all  $j \not\in Q$ . In this case, consider  $\mathbf{w}' = \mathbf{w} + \theta \mathbf{v}^*$ . Since  $\mathbf{w} \mathbf{a}_j - c_j \le 0$  for all j and by assumption  $\mathbf{v}^* \mathbf{a}_j \le 0$ for all j, then from Equation (6.12)  $\mathbf{w}'$  is a dual feasible solution for all  $\theta > 0$ . Furthermore, the dual objective value is

$$\mathbf{w'b} = (\mathbf{w} + \theta \mathbf{v}^*)\mathbf{b} = \mathbf{wb} + \theta \mathbf{v}^*\mathbf{b}.$$

Since  $\mathbf{v}^*\mathbf{b} = x_0$  (why?) and the latter is positive, then  $\mathbf{w}'\mathbf{b}$  can be increased indefinitely by choosing  $\theta$  arbitrarily large. Therefore the dual is unbounded and hence, the primal is infeasible. Alternatively, note that the *total* (usual) Phase I problem has the current restricted Phase I solution as an optimum (why?). Since  $x_0 > 0$ , the primal is infeasible.

#### Summary of the Primal–Dual Algorithm (Minimization Problem)

#### **INITIALIZATION STEP**

Choose a vector w such that  $\mathbf{wa}_j - c_j \leq 0$  for all j.

#### MAIN STEP

1. Let  $Q = \{j: \mathbf{wa}_j - c_j = 0\}$  and solve the following restricted primal problem:

Denote the optimal objective value by  $x_0$ . If  $x_0 = 0$ , stop; an optimal solution is obtained. Otherwise, let  $\mathbf{v}^*$  be the optimal dual solution to the foregoing restricted primal problem.

2. If  $\mathbf{v}^* \mathbf{a}_j \leq 0$  for all *j*, then stop; the dual is unbounded and the primal is infeasible. Otherwise, let

$$\theta = \min_{j} \left\{ \frac{-(\mathbf{w}\mathbf{a}_{j} - c_{j})}{\mathbf{v}^{*}\mathbf{a}_{j}} : \mathbf{v}^{*}\mathbf{a}_{j} > 0 \right\} > 0,$$

and replace w by  $w + \theta v^*$ . Repeat Step 1.

## Example 6.8

Consider the following problem:

The dual problem is given by the following:

Maximize 
$$6w_1 + 3w_2$$
  
subject to  $2w_1 + w_2 \le 3$   
 $-w_1 + w_2 \le 4$   
 $w_1 + 2w_2 \le 6$   
 $6w_1 + w_2 \le 7$   
 $-5w_1 + 2w_2 \le 1$   
 $-w_1 \le 0$   
 $-w_2 \le 0$   
 $w_1, w_2$  unrestricted

An initial dual feasible solution is given by  $\mathbf{w} = (w_1, w_2) = (0,0)$ . Substituting  $\mathbf{w}$  in each dual constraint, we find that the last two dual constraints are tight so that  $Q = \{6, 7\}$ . Denoting the artificial variables by  $x_8$  and  $x_9$ , the restricted primal problem becomes as follows:

Minimize 
$$x_8 + x_9$$
  
subject to  $-x_6 + x_8 = 6$   
 $-x_7 + x_9 = 3$   
 $x_6, x_7, x_8, x_9 \ge 0$ .

The optimal solution to this restricted primal is clearly  $(x_6, x_7, x_8, x_9) = (0,0,6,3)$  and the optimal objective value  $x_0 = 9$ . The dual of the foregoing restricted primal is the following:

Maximize 
$$6v_1 + 3v_2$$
  
subject to  $-v_1 \leq 0$   
 $-v_2 \leq 0$   
 $v_1 \leq 1$   
 $v_2 \leq 1$   
 $v_1, v_2$  unrestricted

Utilizing complementary slackness, we see that since  $x_8$  and  $x_9$  are basic, the last two dual constraints must be tight and  $\mathbf{v}^* = (v_1^*, v_2^*) = (1, 1)$ . Computing  $\mathbf{v}^* \mathbf{a}_j$  for each column *j*, we have  $\mathbf{v}^* \mathbf{a}_1 = 3$ ,  $\mathbf{v}^* \mathbf{a}_2 = 0$ ,  $\mathbf{v}^* \mathbf{a}_3 = 3$ ,  $\mathbf{v}^* \mathbf{a}_4 = 7$ , and  $\mathbf{v}^* \mathbf{a}_5 = -3$ . Then  $\theta$  is determined as follows:

$$\theta = \min \{-(-3/3), -(-6/3), -(-7/7)\} = 1,$$

and  $\mathbf{w}' = (0, 0) + 1(1, 1) = (1, 1)$ .

. .. . .

With the new dual solution  $\mathbf{w}'$  we recompute Q and obtain  $Q = \{1, 4\}$ , giving the following restricted primal:

Minimize	$x_8$	+	$x_9$						
subject to	$2x_{l}$	+	$6x_4$	+	$x_8$			=	6
	$x_1$	+	$x_4$			+	$x_9$	=	3
	$x_{l}$ ,		<i>x</i> ₄ ,		$x_{8},$		<i>x</i> ₉	≥	0.

This time an optimal solution to the restricted problem is given by

$$(x_1, x_4, x_8, x_9) = (3, 0, 0, 0),$$

with  $x_0 = 0$ . Thus we have an optimal solution to the original problem with the optimal primal and dual solutions being

$$(x_1^*, x_2^*, x_3^*, x_4^*, x_5^*, x_6^*, x_7^*) = (3, 0, 0, 0, 0, 0, 0),$$
 and  $(w_1^*, w_2^*) = (1, 1).$ 

## Tableau Form of the Primal-Dual Method

Let  $z_j - c_j$  be the row zero coefficients for the original primal problem, and let  $\hat{z}_j - \hat{c}_j$  be the row zero coefficients for the restricted primal problem. Then for each original variable  $x_j$ , we have

$$z_j - c_j = \mathbf{w}\mathbf{a}_j - c_j$$
 and  $\hat{z}_j - \hat{c}_j = \mathbf{v}\mathbf{a}_j - 0 = \mathbf{v}\mathbf{a}_j$ 

We also have

$$\frac{\mathbf{w}\mathbf{a}_j - c_j}{\mathbf{v}\mathbf{a}_j} = \frac{z_j - c_j}{\hat{z}_j - \hat{c}_j}$$

and

$$(\mathbf{w}\mathbf{a}_j - c_j) + \theta \mathbf{v}\mathbf{a}_j = (z_j - c_j) + \theta(\hat{z}_j - \hat{c}_j).$$

We can carry out all of the necessary operations directly in one tableau. In this tableau we have two objective rows; the first gives the  $(z_j - c_j)$ -values, and the second gives the  $(\hat{z}_j - \hat{c}_j)$ -values. We shall apply this tableau method to the foregoing problem. The initial tableau is displayed below. In this example, **w** is initially (0, 0), so that  $z_j - c_j = \mathbf{wa}_j - c_j = -c_j$  and the right-hand-side entry in the z-row is zero. When  $\mathbf{w} \neq \mathbf{0}$ , we still compute  $z_j - c_j = \mathbf{wa}_j - c_j$ , but also initialize the RHS entry of the z-row to **wb** instead of zero. [Try initializing the tableau with  $\mathbf{w} = (1, 0)$ .]

									RHS
								0	
0	0	0	0	0	0	0	-1	-1	0
2	-1	1	6	-5	-1	0	1	0	6
1	1	2	1	2	0	-1	0	1	3

Since we begin with  $x_8$  and  $x_9$  in the basis for the restricted primal, we must perform some preliminary pivoting to zero their cost coefficients in the Phase I objective. We do this by adding the first and second constraint rows to the restricted primal objective row. Then  $\hat{z}_j - \hat{c}_j = 0$  for the two basic variables  $x_8$ and  $x_9$ . Let  $\Box$  indicate the variables in the restricted primal problem, that is, those for which  $z_j - c_j = 0$ . As the restricted primal problem is solved, only the variables flagged with  $\Box$  are allowed to enter the basis.

	$x_{l}$	$x_2$	<i>x</i> ₃	$x_4$	<i>x</i> 5	$x_6$	$x_7$	$x_8$	<i>x</i> 9	RHS
Ζ	-3	4	-6	-7	-1	0	0	0	0	0
$x_0$	3	4 0	3	7	-3	-1	-1	0	0	9
<i>x</i> ₈	2	-1	1	6	-5	-1	0	1	0	6
<i>x</i> ₉	1	1	2	1	2	0	-1	0	1	3

Since  $\hat{z}_j - \hat{c}_j \leq 0$  for all variables in the restricted problem, we have an optimal solution for Phase I. Then  $\theta$  is given by

$$\theta = \min \left\{ \frac{-(z_j - c_j)}{\hat{z}_j - \hat{c}_j} : \hat{z}_j - \hat{c}_j > 0 \right\}$$
  
= minimum {-(-3/3), -(-6/3), -(-7/7)} = 1.

Thus we add one times the Phase I objective row to the original objective row. This leads to the following tableau. The Phase I problem is solved by only utilizing the variables in the set Q, that is, those with  $z_i - c_i = 0$ .

	$x_1$	<i>x</i> ₂	<i>x</i> ₃	$x_4$	<i>x</i> ₅	<i>x</i> ₆	<i>x</i> ₇	x ₈ x	r9	RHS
Z	0	4	-3	0	-4	-1	-1	0	0	9
$x_0$	3	0	3	7	-3	-1	-1	0	0	9
$x_8$	2	-1	1	6)	-5	-1	0	1	0	6
<i>x</i> ₉	1	1	2	1	2	0	-1	0	1	3
	x _l	<i>x</i> ₂	<i>x</i> ₃	<i>x</i> ₄	<i>x</i> ₅	<i>x</i> ₆	<i>x</i> ₇	<i>x</i> ₈	<i>x</i> 9	RHS
Z	0	-4	-3	0	-4	-1	-1	0	0	9
$x_0$	4/6	7/6	11/6	0	17/6	1/6	1	7/6		2
$x_4$	2/6	-1/6	1/6	1	-5/6	-1/6	0	1/6	0	1
<i>x</i> 9	(4/6)	7/6	11/6	0	17/6	1/6	-1	-1/6	1	2
	. <u> </u>									
	$x_1$	<i>x</i> ₂	<i>x</i> ₃	<i>x</i> ₄	x5_	$x_6$	<i>x</i> ₇	<i>x</i> 8	x	RHS
z	0		-3	0	-4	-1	-1	0	(	) 9
$x_0$	0	0	0	0	0	0	0	-1	-	1 0
$x_4$	0	-3/4	-3/4	1	-9/4	-1/4	2/4	1/4	-2/4	1 0
x ₁	1	7/4	11/4	0	17/4	1/4	-6/4	-1/4	6/4	4 3

Because  $x_0 = 0$ , the optimal solution is found, namely:

$$(x_1^*, x_2^*, x_3^*, x_4^*, x_5^*, x_6^*, x_7^*) = (3, 0, 0, 0, 0, 0, 0)$$

whose objective value is 9.

#### Finite Convergence of the Primal–Dual Method and an Insight

Recall that at each iteration an improving variable is added to the restricted primal problem. Therefore, in the absence of degeneracy in the restricted primal problem, the optimal objective  $x_0$  strictly decreases at each iteration. This means that the set Q generated at any iteration is distinct from all those generated at previous iterations. Since there is only a finite number of sets of the form Q (recall  $Q \subset \{1, 2, ..., n\}$ ) and none of them can be repeated, the algorithm terminates in a finite number of steps.

Let us provide an insight into the primal-dual algorithm that readily resolves the convergence issue under degeneracy, following Section 4.6. Note that the primal-dual method is essentially working on the *total* Phase I problem of minimizing the sum of the artificial variables  $1\mathbf{x}_a$  subject to  $A\mathbf{x} + \mathbf{x}_a = \mathbf{b}, \mathbf{x}$  $\geq \mathbf{0}$  and  $\mathbf{x}_a \geq \mathbf{0}$ . However, it is restricting the nonbasic variables that can be chosen to enter the basis via the dual vector w. At any tableau, either we have  $\hat{z}_j - \hat{c}_j = \mathbf{va}_j \le 0$  for all *j*, in which case the total Phase I problem has been solved, or we have  $\hat{z}_j - \hat{c}_j = \mathbf{va}_j > 0$  for some nonbasic variables. In the former case, if  $x_0 > 0$ , then because the (total) Phase I problem has a positive optimal solution value, the primal is infeasible. On the other hand, if  $x_0 = 0$ , then the current primal-dual pair (**x**, **w**) satisfies the KKT conditions, and is hence primal-dual optimal. Otherwise, if the total Phase I problem has not been solved as yet, the manipulation of **w** guarantees that at each iteration, some nonbasic variable  $x_j$  having  $\hat{z}_j - \hat{c}_j = \mathbf{va}_j > 0$  is introduced into the set Q, and is hence enterable. Therefore, we are essentially using the primal simplex algorithm on the (total) Phase I problem along with a restricted entering variable criterion. Consequently, by employing the usual lexicographic rule of Section 4.6, which is independent of how one selects an entering variable, we can obtain finite convergence even in the presence of degeneracy. The minor details of this implementation are left to the reader in Exercise 6.50.

# 6.6 FINDING AN INITIAL DUAL FEASIBLE SOLUTION: THE ARTIFICIAL CONSTRAINT TECHNIQUE

Both the dual simplex method and the primal-dual method require an initial dual feasible solution. In the primal tableau, this requirement of dual feasibility translates to  $z_j - c_j \le 0$  for all *j* for a minimization problem. We shall now see that this can be accommodated by adding a single new primal constraint.

Suppose that the first *m* columns constitute the initial basis and consider adding the constraint  $\sum_{j=m+1}^{n} x_j \leq M$ , where M > 0 is large. The initial tableau is displayed below, where  $x_{n+1}$  is the slack variable of the additional constraint.

	z	$x_1$	$x_2$	•••	$x_m$	$x_{m+1}$	•••	$x_n$	$x_{n+1}$	RHS
z	1	0	0	•••	0	$z_{m+1} - c_{m+1}$	•••	$z_n - c_n$	0	c _B b
$x_{n+1}$	0	0	0	•••	0	1	•••	1	1	M
$x_{l}$	0	1	0	•••	0	$y_{1,m+1}$	•••	$y_{1n}$	0	$\overline{b_1}$
<i>x</i> ₂	0	0	1	•••	0	$\mathcal{Y}_{2,m+1}$	•••	$y_{2n}$	0	$\overline{b}_2$
÷	:		÷		:	:		÷	:	:
x _m	0	0	0	•••	1	$\mathcal{Y}_{m,m+1}$	•••	Y _{mn}	0	$\overline{b}_m$

This additional constraint bounds the nonbasic variables, and thus indirectly bounds the basic variables and thereby the overall primal problem. To obtain a dual feasible solution in the new tableau we let

$$z_k - c_k = \underset{j}{\operatorname{maximum}} \{z_j - c_j\}.$$

Once column k has been selected, we perform a single pivot with column k as an entry column and column n + 1 as an exit column. In particular, to zero  $z_k - c_k$  we shall subtract  $z_k - c_k$  times the new row from the objective function row.

Note that the choice of k and the single pivot described ensure that all new entries in row 0 are nonpositive, and thus we have a (basic) feasible dual solution. With this starting solution, either the dual simplex method or the primal-dual simplex method can be applied, eventually leading to one of the following three cases:

- 1. The dual problem is unbounded.
- 2. Optimal primal and dual solutions are obtained with  $x_{n+1}^* > 0$ .
- 3. Optimal primal and dual solutions are obtained with  $x_{n+1}^* = 0$ .

In Case 1 the primal problem is infeasible. In Case 2 we have an optimal solution to the primal and dual problems. In Case 3, the new bounding constraint is tight at optimality. If  $z_{n+1} - c_{n+1} < 0$ , then  $x_{n+1}$  is nonbasic and this new bounding constraint limits the primal solution. As *M* increases, the objective will continue to reduce indefinitely; hence, the primal problem is unbounded. However, if  $z_{n+1} - c_{n+1} = 0$ , then the current primal solution is optimal (though not basic to the original problem). In Exercise 6.43 we ask the reader to explore this case in detail.

Furthermore, in Exercise 6.44 we ask the reader to show that applying the artificial constraint technique to the primal problem is equivalent to applying the single artificial variable technique (described in Chapter 4) with the big-M method to the dual problem and vice versa.

## Example 6.9

Suppose that we wish to apply the dual simplex method to the following tableau:

	Ζ	$x_1$	$x_2$	<i>x</i> ₃	<i>x</i> ₄	$x_5$	RHS
Z	1	0	1	5	-1	0	0
$x_1$	0	1	2	-1	1	0	4
<i>x</i> ₅	0	0	3	4	-1	1	3

Adding the artificial constraint  $x_2 + x_3 + x_4 \le M$  whose slack is  $x_6$ , we get the following tableau:

	z	$x_1$	$x_2$	<i>x</i> ₃	$x_4$	$x_5$	x ₆	RHS
z	1	0	1	5	-1	0	0	0
<i>x</i> ₆	0	0	1	(1)	1	0	1	M
$x_1$	0	1	2	-1	1	0	0	4
<i>x</i> 5	0	0	3	4	-1	1	0	3
		_						

From this tableau we find that maximum  $\{z_j - c_j\} = z_3 - c_3 = 5$ . Pivoting in the  $x_3$  column and the  $x_6$  row, we get the following new tableau that is dual feasible. The dual simplex method can now be applied in the usual manner.

	Z	$x_1$	<i>x</i> ₂	<i>x</i> ₃	$x_4$	$x_5$	x ₆	RHS
z	1	0	-4	0	-6	0	-5	-5M
<i>x</i> ₃	0	0	1	1	1	0	1	M
$x_3$ $x_1$	0	1	3	0	2	0	1	M + 4
<i>x</i> ₅	0	0	-1	0	-5	1	-4	-4M + 3
								i

## **6.7 SENSITIVITY ANALYSIS**

In most practical applications, problem data are not known exactly and are often estimated as best as possible. It is therefore important to study the effect on optimal solutions for the problem to variations in certain data, without having to resolve the problem from scratch for each run. Also, at early stages of problem formulation, some factors might be overlooked from the viewpoint of analytical simplicity. It is useful to explore the effect on the current solution of accommodating some of these factors. Furthermore, in many situations, the constraints are not very rigid. For example, a constraint might reflect the availability of some resource. This availability can be increased by extra purchase, overtime, buying new equipment, and the like. It is desirable to examine the effect of relaxing some of the constraints on the value of the optimal objective value without having to resolve the problem. Moreover, the principal utility of a model is not simply to determine an optimal solution or policy for a given problem or situation, but rather to provide a facility (or an *oracle*) to derive quantitative insights into the modeled system by posing various "what-if" queries such as: what might be the effect of alterations in certain key influential exogenous or endogenous parameters on the optimal solution; or what might be the benefit of investing in some new potential option or activity or technology; or how would the system be perturbed if we shut down an ongoing operation? The investigation of these and other related issues constitutes sensitivity analysis or what-if analysis. In this section, we shall discuss some methods for updating an optimal solution under different problem variations.

Consider the following problem:

$$\begin{array}{rcl} \text{Minimize} & \mathbf{cx} \\ \text{subject to} & \mathbf{Ax} &= \mathbf{b} \\ & \mathbf{x} &\geq \mathbf{0}. \end{array}$$

Suppose that the simplex method produces an optimal basis **B**. We shall describe how to make use of the optimality conditions (primal-dual relationships) in order to find a new optimal solution, if some of the problem data change, without resolving the problem from scratch. In particular, the following variations in the problem will be considered. In doing so, we will also provide some further *insights* into duality.

Change in the cost vector **c**. Change in the right-hand-side vector **b**. Change in the constraint matrix **A**. Addition of a new activity. Addition of a new constraint.

# Change in the Cost Vector

Given an optimal basic feasible solution, suppose that the cost coefficient of one (or more) of the variables is changed from  $c_k$  to  $c'_k$ . The effect of this change on the final tableau will occur in the cost row; that is, dual feasibility might be lost. Consider the following two cases:

# Case I: xk Is Nonbasic

In this case,  $\mathbf{c}_B$  is not affected, and hence,  $z_j = \mathbf{c}_B \mathbf{B}^{-1} \mathbf{a}_j$  is not changed for any *j*. Thus,  $z_k - c_k$  is replaced by  $z_k - c'_k$ . Note that  $z_k - c_k \leq 0$ , since the current basis was optimal to the original problem. If  $z_k - c'_k = (z_k - c_k) + (c_k - c'_k)$  is positive, then  $x_k$  must be introduced into the basis and the (primal) simplex method is continued as usual. Otherwise, the old solution is still optimal with respect to the new problem.

# Case II: $x_k$ Is Basic, Say, $x_k \equiv x_{B_k}$

Here,  $c_{B_t}$  is replaced by  $c'_{B_t}$ . Let the new value of  $z_j$  be  $z'_j$ . Then  $z'_j - c_j$  is calculated as follows:

$$z'_{j} - c_{j} = \mathbf{c}'_{B} \mathbf{B}^{-1} \mathbf{a}_{j} - c_{j} = (\mathbf{c}_{B} \mathbf{B}^{-1} \mathbf{a}_{j} - c_{j}) + (0, 0, ..., c'_{B_{t}} - c_{B_{t}}, 0, ..., 0) \mathbf{y}_{j}$$
$$= (z_{j} - c_{j}) + (c'_{B_{t}} - c_{B_{t}}) y_{tj} \text{ for all } j.$$

In particular, for j = k,  $z_k - c_k = 0$ , and  $y_{tk} = 1$ , and hence,  $z'_k - c_k = c'_k - c_k$ . As we should expect,  $z'_k - c'_k$  is still equal to zero. Therefore, the cost row can be updated by adding the net change in the cost of  $x_{B_t} \equiv x_k$  times the current *t* row of the final tableau, to the original cost row. Then,  $z'_k - c_k$  is updated to  $z'_k - c'_k = 0$ . Of course the new objective value  $\mathbf{c}'_B \mathbf{B}^{-1} \mathbf{b} = \mathbf{c}_B \mathbf{B}^{-1} \mathbf{b} + (c'_{B_t} - c_{B_t}) \overline{b_t}$  will be obtained in the process.

# Example 6.10

Consider the following problem:

The optimal tableau is given as follows:

	Ζ	$x_1$	<i>x</i> ₂	<i>x</i> ₃	$x_4$	<i>x</i> ₅	RHS
Ζ	1	0	3	-1	-2	0	-12
$x_{l}$	0	1	1	1	1	0	6
<i>x</i> ₅	0	0	3	1	1	1	10

Suppose that  $c_2 = 1$  is replaced by -3. Since  $x_2$  is nonbasic, then  $z_2 - c'_2 = (z_2 - c_2) + (c_2 - c'_2) = -3 + 4 = 1$ , and all other  $z_j - c_j$  are unaffected. Hence,  $x_2$  enters the basis in the following tableau:

	Ζ	$x_1$	<i>x</i> ₂	$x_3$	$x_4$	$x_5$	RHS
Ζ	1	0	1	-1	2	0	-12
$x_1$	0	1	1	1	1	0	6
$x_5$	0	0	3	1	1	1	10

The subsequent tableaux are not shown. Next, suppose that  $c_1 = -2$  is replaced by zero. Since  $x_1$  is basic, then the new cost row, except  $z_1 - c_1$ , is obtained by multiplying the row of  $x_1$  by the net change in  $c_1$  [that is, 0 - (-2) = 2] and adding to the old cost row. The new  $z_1 - c_1$  remains zero. Note that the new  $z_3 - c_3$  is now positive and so  $x_3$  enters the basis in the following tableau:

	Ζ	$x_1$	<i>x</i> ₂	<i>x</i> ₃	$x_4$	$x_5$	RHS
Z	1	0	-1	1	0	0	0
x _l	0	1	1	(1)	1	0	6
<i>x</i> ₅	0	0	3	ĩ	1	1	10

The subsequent tableaux are not shown.

## Change in the Right-Hand-Side

If the right-hand-side vector **b** is replaced by **b**', then  $\mathbf{B}^{-1}\mathbf{b}$  will be replaced by  $\mathbf{B}^{-1}\mathbf{b}'$ . The new right-hand-side can be calculated without explicitly evaluating  $\mathbf{B}^{-1}\mathbf{b}'$ . This is evident by noting that  $\mathbf{B}^{-1}\mathbf{b}' = \mathbf{B}^{-1}\mathbf{b} + \mathbf{B}^{-1}(\mathbf{b}' - \mathbf{b})$ . If the first *m* columns originally form the identity, then  $\mathbf{B}^{-1}(\mathbf{b}' - \mathbf{b}) =$  $\sum_{j=1}^{m} \mathbf{y}_{j}(b'_{j} - b_{j})$ , and hence  $\mathbf{B}^{-1}\mathbf{b}' = \mathbf{\bar{b}} + \sum_{j=1}^{m} \mathbf{y}_{j}(b'_{j} - b_{j})$ . Since  $z_{j} - c_{j} \leq 0$ for all nonbasic variables (for a minimization problem), the only possible violation of optimality is that the new vector  $\mathbf{B}^{-1}\mathbf{b}'$  may have some negative entries. If  $\mathbf{B}^{-1}\mathbf{b}' \geq \mathbf{0}$ , then the same basis remains optimal, and the values of the basic variables are  $\mathbf{B}^{-1}\mathbf{b}'$  and the objective has value  $\mathbf{c}_{B}\mathbf{B}^{-1}\mathbf{b}'$ . Otherwise, the dual simplex method can be used to find a new optimal solution by restoring primal feasibility. Note that this case is similar to the previous case in that we are changing the cost vector in the dual problem. Hence, if  $\mathbf{B}^{-1}\mathbf{b}' \ge \mathbf{0}$ , then dual optimality is maintained. Otherwise, in the available dual basic feasible solution, the nonbasic dual variable complementary to a negative basic primal variable is enterable, and we proceed by applying the simplex algorithm to the dual as previously.

## Example 6.11

Suppose that the right-hand-side of Example 6.10 is replaced by  $\begin{pmatrix} 3\\4 \end{pmatrix}$ . Note that  $\mathbf{B}^{-1} = \begin{bmatrix} 1 & 0\\1 & 1 \end{bmatrix}$ , and hence  $\mathbf{B}^{-1}\mathbf{b}' = \begin{bmatrix} 1 & 0\\1 & 1 \end{bmatrix} \begin{bmatrix} 3\\4 \end{bmatrix} = \begin{pmatrix} 3\\7 \end{pmatrix}$ . Then,  $\mathbf{B}^{-1}\mathbf{b}' \ge \mathbf{0}$ , and hence the new optimal solution is  $x_1 = 3$ ,  $x_5 = 7$ ,  $x_2 = x_3 = x_4 = 0$ .

# **Change in the Constraint Matrix**

We now discuss the effect of changing some of the entries of the constraint matrix A. Two cases, namely, changes involving nonbasic columns and changes involving basic columns are discussed. The dual operations of changing rows in A are also discussed.

# Case I: Changes in Activity Vectors for Nonbasic Columns (Changes in Rows with Basic Slack Variables)

Suppose that the nonbasic column  $\mathbf{a}_i$  is modified to  $\mathbf{a}'_i$ . Then, the new updated

column is  $\mathbf{B}^{-1}\mathbf{a}'_j$  and  $z'_j - c_j = \mathbf{c}_B \mathbf{B}^{-1}\mathbf{a}'_j - c_j$ . If  $z'_j - c_j \le 0$ , then the old solution is optimal; otherwise, the simplex method is continued, after column j of the tableau is updated, by introducing the nonbasic variable  $x_j$ .

Changing a nonbasic variable column in the primal corresponds to changing a dual constraint for which the slack variable is basic. Hence, the dual operation for this case identifies with changing the row (in a "primal" problem) where the associated slack variable is basic. In this case, the new row simply replaces the old row and is then updated to bring the tableau into canonical form. If the slack variable is negative when this is accomplished, then we may continue by using the dual simplex algorithm, starting by pivoting on this row, and hence, entering the complementary dual variable into the basis.

# Case II: Changes in Activity Vectors for Basic Columns (Changes in Rows with Nonbasic Slack Variables)

Suppose that a basic column  $\mathbf{a}_j$  is modified to  $\mathbf{a}'_j$ . Now, it is possible that the current set of basic vectors no longer form a basis after the change. Even if this does not occur, a change in the activity vector for a single basic column will change  $\mathbf{B}^{-1}$ , and thus the entries in every column.

This change is handled very easily in two steps. First, assume that a new activity  $x'_j$  is being added to the problem with column  $\mathbf{a}'_j$  (and objective coefficient  $c_j$ ). Second, eliminate the old variable  $x_j$  from the problem. The first step is accomplished by computing  $\mathbf{y}'_j = \mathbf{B}^{-1}\mathbf{a}'_j$  and  $\mathbf{z}'_j - c_j = \mathbf{c}_B \mathbf{B}^{-1}\mathbf{a}'_j - c_j$ , where **B** is the current basis matrix. This gives the updated column for  $x'_j$ . If the element  $y'_{jj}$  in the basic row for  $x_j$  and the column of  $x'_j$  is not zero, then  $x'_j$  can be exchanged for  $x_j$  in the basis and the column of the old variable  $x_j$  can be eliminated from the problem (why?). This pivot might destroy either or both primal and dual feasibility, but we can restore primal or dual feasibility using artificial variables if necessary and reoptimize. On the other hand, if  $y'_{jj} = 0$ , then the current set of basic vectors with the new column for  $x_j$  no longer forms a basis (why?). In this case, one way to eliminate  $x_j$  from the problem is to treat it as an artificial variable that is basic in that row and to resort to the two-phase or the big-M method.

The dual operation for this case is to change a row in the problem where the corresponding slack variable is nonbasic. Since several coefficients in the updated slack variable column can be nonzero, this row may have multiples of it added to several other rows. For convenience, let us refer to the slacks in the old and the new form of this *i*th constraint as  $x_{si}$  and  $x'_{si}$ , respectively. Then the dual operations to the ones given previously are as follows: First, add this new row with  $x'_{si}$  basic and update the tableau into canonical form. (Some related mathematical details are given later in the discussion on adding a new constraint.) If the element in this row and the column of  $x_{si}$  is nonzero, then exchange  $x'_{si}$  for  $x_{si}$  in the basis. (This corresponds to the case  $y'_{jj} \neq 0$  above.) Delete the representation of  $x_{si}$  in terms of the nonbasic variables from the problem, since the old form of the constraint is no longer needed. Otherwise, if the exchange of  $x'_{si}$  for  $x_{si}$  in the basis is not possible, we can change the righthand-side of the old ( $\leq$  type) constraint to a big-M value in order to make this old form of the constraint essentially redundant to the problem and continue the optimization by using the dual simplex method. This corresponds to the handling of the case  $y'_{ii} = 0$ .

#### Example 6.12(a)

Suppose that in Example 6.10,  $\mathbf{a}_2$  is changed from  $\begin{pmatrix} 1\\2 \end{pmatrix}$  to  $\begin{pmatrix} 2\\5 \end{pmatrix}$ . Then,

$$\mathbf{y}_2' = \mathbf{B}^{-1}\mathbf{a}_2' = \begin{pmatrix} 1 & 0 \\ 1 & 1 \end{pmatrix} \begin{pmatrix} 2 \\ 5 \end{pmatrix} = \begin{pmatrix} 2 \\ 7 \end{pmatrix}$$

$$\mathbf{c}_B \mathbf{B}^{-1} \mathbf{a}'_2 - c_2 = (-2, 0) \binom{2}{7} - 1 = -5.$$

Thus, the current optimal tableau remains optimal with column  $x_2$  replaced by  $(-5, 2, 7)^t$ .

Next, suppose that column 
$$\mathbf{a}_1$$
 is changed from  $\begin{pmatrix} 1\\ -1 \end{pmatrix}$  to  $\begin{pmatrix} 0\\ -1 \end{pmatrix}$ . Then,  
 $\mathbf{y}'_1 = \mathbf{B}^{-1}\mathbf{a}'_1 = \begin{pmatrix} 1 & 0\\ 1 & 1 \end{pmatrix} \begin{pmatrix} 0\\ -1 \end{pmatrix} = \begin{pmatrix} 0\\ -1 \end{pmatrix}$   
 $\mathbf{c}_B \mathbf{B}^{-1}\mathbf{a}'_1 - c_1 = (-2, 0) \begin{pmatrix} 0\\ -1 \end{pmatrix} - (-2) = 2.$ 

Here, the entry in the  $x_1$  row of  $y'_1$  is zero, and so the current basic columns no longer span the space. Adding the column  $(2,0,-1)^t$  of  $x'_1$  and making  $x_1$  an artificial variable in the basis with a big-*M* penalty in the objective function, we get the following tableau:

	Ζ	$x_{l}$	$x'_{l}$	<i>x</i> ₂	<i>x</i> ₃	<i>x</i> ₄	<i>x</i> ₅	RHS	
Ζ	1	-M	2	-3	-1	-2	0	-12	
$x_{l}$	0		0	1	1	1	0	6	
$x_5$	0	Ō	-1	3	1	1	1	10	

After preliminary pivoting at row  $x_1$  and column  $x_1$  to get  $z_1 - c_1 = 0$ , that is, to get the tableau in canonical form, we can proceed with the big-*M* method.

Finally, suppose that column  $\mathbf{a}_1$  is changed from  $\begin{pmatrix} 1 \\ -1 \end{pmatrix}$  to  $\begin{pmatrix} 3 \\ 6 \end{pmatrix}$ . Then,

$$\mathbf{y}_{1}' = \mathbf{B}^{-1}\mathbf{a}_{1}' = \begin{pmatrix} 1 & 0\\ 1 & 1 \end{pmatrix} \begin{pmatrix} 3\\ 6 \end{pmatrix} = \begin{pmatrix} 3\\ 9 \end{pmatrix}$$
$$\mathbf{c}_{B}\mathbf{B}^{-1}\mathbf{a}_{1}' - c_{1} = (-2, 0) \begin{pmatrix} 3\\ 9 \end{pmatrix} - (-2) = -4$$

In this case, the entry in the  $x_1$  row of  $y'_1$  is nonzero and so we add the column (-4,3,9)' of  $x'_1$ , perform a pivot in the  $x'_1$  column and the row for  $x_1$  in the following tableau, and proceed with  $x_1$  eliminated:

	Ζ	$x'_{l}$	$x_2$	<i>x</i> ₃	$x_4$	$x_5$	RHS
Z	1	-4	-3	-1	-2	0	-12
$x_{l}$	0	(3)	1	1	1	0	6
<i>x</i> 5	0	9	3	1	1	1	10

The subsequent tableaux are not shown.

300

#### Example 6.12(b)

Suppose that in Example 6.10 the first constraint is changed to  $x_2 - x_3 \le 6$ . Call the new slack variable  $x'_4$  and add this constraint to the optimal tableau with  $x'_4$  basic in the new row. This gives the following tableau (in canonical form):

	Z	$x_1$	<i>x</i> ₂	$x_3$	<i>x</i> ₄	$x_5$	$x'_4$	RHS
Z	1	0	-3	-1	-2	0	0	-12
$x_1$	0	1	1	1	1	0	0	6
$x_5$	0	0	3	1	1	1	0	10
$x'_4$	0	0	1	-1	0	0	1	6

Note that the element in row  $x'_4$  and column  $x_4$  is zero. (Otherwise, we could have pivoted on this element and deleted the resulting representation of  $x_4$  in terms of the nonbasic variables in the last row.) Hence, we change the righthand-side of the old first ( $\leq$  type) constraint to M. This makes the updated right-hand-side vector equal to (-2M, M, M + 4, 6). Note that we still have optimality in this case, with the objective value of order -M. (The old constraint is restricting the optimum with  $z_4 - c_4 < 0$ .) Hence, the new problem is unbounded.

## Adding a New Activity

Suppose that a new activity  $x_{n+1}$  with per-unit cost  $c_{n+1}$  and consumption column  $\mathbf{a}_{n+1}$  is considered for possible inclusion within the model. Without resolving the problem, we can easily determine whether involving  $x_{n+1}$  is worthwhile. First, we calculate  $z_{n+1} - c_{n+1}$ . If  $z_{n+1} - c_{n+1} \le 0$  (for a minimization problem), then  $x_{n+1}^* = 0$  and the current solution is optimal. On the other hand, if  $z_{n+1} - c_{n+1} > 0$ , then we introduce  $x_{n+1}$  into the basis and use the simplex method to continue to find a new optimal solution.

#### Example 6.13

Consider Example 6.10. We wish to find a new optimal solution if a new activity  $x_6 \ge 0$  having  $c_6 = 1$  and  $\mathbf{a}_6 = \begin{pmatrix} -1 \\ 2 \end{pmatrix}$  is introduced. First, we calculate  $z_6 - c_6$  and  $\mathbf{y}_6$ :

$$z_{6} - c_{6} = \mathbf{w} \mathbf{a}_{6} - c_{6}$$
  
=  $(-2, 0) \begin{pmatrix} -1 \\ 2 \end{pmatrix} - 1 = 1$   
$$\mathbf{y}_{6} = \mathbf{B}^{-1} \mathbf{a}_{6} = \begin{bmatrix} 1 & 0 \\ 1 & 1 \end{bmatrix} \begin{bmatrix} -1 \\ 2 \end{bmatrix} = \begin{bmatrix} -1 \\ 1 \end{bmatrix}$$

Therefore,  $x_6$  is introduced in the basis by pivoting at the  $x_5$  row and the  $x_6$  column in the following tableau:

	Ζ	$x_1$	<i>x</i> ₂	<i>x</i> ₃	$x_4$	$x_5$	$x_6$	RHS
Ζ	1	0	-3	-1	-2	0	1	-12
$x_1$	0	1	1	1	1	0	-1	6
$x_5$	0	0	3	1	1	1	(1)	10

The subsequent tableaux are not shown.

#### Adding a New Constraint

Suppose that a new constraint is added to the problem. As discussed in the section on modifying the A matrix, this operation is dual to that of adding a new activity. If the given optimal solution to the original problem satisfies the added constraint, it is then obvious that this point is also an optimal solution of the new problem (why?). If, on the other hand, this point does not satisfy the new constraint, that is, if the constraint "cuts away" the given optimal solution, we can use the dual simplex method to find a new optimal solution. These two cases are illustrated in Figure 6.5, and they correspond to the two foregoing cases related to adding a new activity.

Suppose that **B** is the optimal basis that is available before the constraint  $\mathbf{a}^{m+1}\mathbf{x} \le b_{m+1}$  is added. The corresponding canonical system is as follows:

$$\mathbf{z} + (\mathbf{c}_B \mathbf{B}^{-1} \mathbf{N} - \mathbf{c}_N) \mathbf{x}_N = \mathbf{c}_B \mathbf{B}^{-1} \mathbf{b}$$
$$\mathbf{x}_B + \mathbf{B}^{-1} \mathbf{N} \mathbf{x}_N = \mathbf{B}^{-1} \mathbf{b}.$$
 (6.14)

The constraint  $\mathbf{a}^{m+1}\mathbf{x} \le b_{m+1}$  is rewritten as  $\mathbf{a}_B^{m+1}\mathbf{x}_B + \mathbf{a}_N^{m+1}\mathbf{x}_N + x_{n+1} = b_{m+1}$  where  $\mathbf{a}^{m+1}$  is decomposed into  $(\mathbf{a}_B^{m+1}, \mathbf{a}_N^{m+1})$  and  $x_{n+1}$  is a nonnegative slack variable.

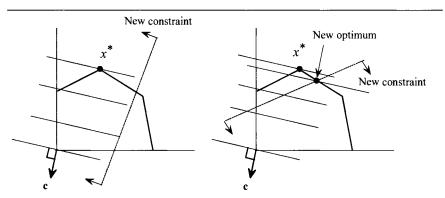


Figure 6.5. Addition of a new constraint.

Multiplying Equation (6.14) by  $\mathbf{a}_B^{m+1}$  and subtracting from the new constraint gives the following system:

$$z + (\mathbf{c}_B \mathbf{B}^{-1} \mathbf{N} - \mathbf{c}_N) \mathbf{x}_N = \mathbf{c}_B \mathbf{B}^{-1} \mathbf{b}$$
$$\mathbf{x}_B + \mathbf{B}^{-1} \mathbf{N} \mathbf{x}_N = \mathbf{B}^{-1} \mathbf{b}$$
$$\left(\mathbf{a}_N^{m+1} - \mathbf{a}_B^{m+1} \mathbf{B}^{-1} \mathbf{N}\right) \mathbf{x}_N + x_{n+1} = b_{m+1} - \mathbf{a}_B^{m+1} \mathbf{B}^{-1} \mathbf{b}$$

These equations give us a basic solution of the new system (why?). The only possible violation of optimality of the new problem is the sign of  $b_{m+1} - \mathbf{a}_B^{m+1}\mathbf{B}^{-1}\mathbf{b}$ . So if  $b_{m+1} - \mathbf{a}_B^{m+1}\mathbf{B}^{-1}\mathbf{b} \ge 0$ , then the current solution is optimal. Otherwise, if  $b_{m+1} - \mathbf{a}_B^{m+1}\mathbf{B}^{-1}\mathbf{b} < 0$ , then the dual simplex method can be used to restore primal feasibility, and hence, restore optimality.

Note that if an equality constraint is added after bringing the tableau to canonical form, we can use an artificial variable as a basic variable in this row and continue with the primal two-phase or the big-M method. The dual operation is to add an unrestricted variable  $x_j$ . The equivalent dual technique is to add the updated version of this column to the tableau. Since the variable is unrestricted, we can use its positive or negative column and thus assume that the variable  $x_j$  has  $z_j - c_j \le 0$ . Now, we impose the bound restriction  $x_j \ge -M$ . Using the transformation  $x'_j = x_j + M \ge 0$  to obtain a nonnegatively constrained variable  $x'_j$  in lieu of  $x_j$ , we can continue optimizing with the dual simplex method. Alternatively, we could have used the transformation  $x'_j = x'_j - x''_j$ , with  $x'_j$ ,  $x''_j \ge 0$ , and added the two columns of  $x'_j$  and  $x''_j$  to the problem in lieu of that for  $x_j$ . (What is the equivalent dual technique?)

#### Example 6.14

Consider Example 6.10 with the added restriction that  $-x_1 + 2x_3 \ge 2$ . Clearly, the optimal point  $(x_1, x_2, x_3) = (6,0,0)$  does not satisfy this constraint. The constraint  $-x_1 + 2x_3 \ge 2$  is rewritten as  $x_1 - 2x_3 + x_6 = -2$ , where  $x_6$  is a non-negative slack variable. This row is added to the optimal simplex tableau of Example 6.10 to obtain the following tableau:

	Z	$x_1$	$x_2$	$x_3$	$x_4$	$x_5$	$x_6$	RHS
z	1	0	-3	-1	-2	0	0	-12
$x_{l}$	0	1	1	1	1	0	0	6
$x_5$	0	0	3	1	1	1	0	10
$x_6$	0	1	0	-2	0	0	1	-2

Multiply row 1 by -1 and add to row 3 in order to restore column  $x_1$  to a unit vector. The dual simplex method can then be applied to the following resulting tableau:

Z	$x_{l}$	$x_2$	$x_3$	$x_4$	$x_5$	$x_6$	RHS
1	0	-3	-1	-2	0	0	-12
0	1	1	1	1	0	0	6
0	0	3	1	1	1	0	10
0	0	-1	(-3)	-1	0	1	-8
	z 1 0 0 0	$ \begin{array}{c ccccccccccccccccccccccccccccccccccc$	$\begin{array}{c ccccccccccccccccccccccccccccccccccc$				

Subsequent tableaux are not shown.

#### An Application of Adding Constraints in Integer Programming

The linear integer programming problem may be stated as follows:

$$\begin{array}{rcl} \text{Minimize} & \mathbf{cx} \\ \text{subject to} & \mathbf{Ax} &= \mathbf{b} \\ & \mathbf{x} &\geq \mathbf{0}. \\ & \mathbf{x} & & \text{integer.} \end{array}$$

A natural method to solve this problem is to ignore the last condition,  $\mathbf{x}$  integer, and solve the problem as a linear program. At optimality, if all of the variables have integral values, then we have an optimal solution to the original integer program (why?). Otherwise, consider adding a new constraint to the linear program. This additional constraint should delete the current optimal noninteger linear programming solution without cutting off any feasible integer solution. Such a constraint is referred to as a *valid inequality* or a *valid cut*. Adding the new constraint to the optimal tableau, we apply the dual simplex to reoptimize the new linear program. The new solution is either integral or not. The procedure of adding constraints is repeated until either an all-integer solution is found or infeasibility results (indicating that no integer solution exists). How, then, can such a cutting plane be generated?

Consider any optimal simplex tableau when a noninteger solution results. Let  $\overline{b_r}$  be nonintegral. Assume that the basic variables are indexed from 1 to *m*. The equation associated with  $\overline{b_r}$  is

$$x_r + \sum_{j=m+1}^n y_{rj} x_j = \overline{b}_r.$$

Let  $I_{rj}$  be the greatest integer that is less than or equal to  $y_{rj}(I_{rj})$  is called the *integer part* of  $y_{rj}$ ). Similarly, let  $I_r$  be the integer part of  $\overline{b}_r$ . Let  $F_{rj}$  and  $F_r$  be the respective *fractional parts*, that is,

$$F_{rj} = y_{rj} - I_{rj}$$
 and  $F_r = b_r - I_r$ 

Then  $0 \le F_{rj} < 1$  and  $0 < F_r < 1$  (why?). Using this, we may rewrite the basic equation for  $x_r$  as

$$x_r + \sum_{j=m+1}^n (I_{rj} + F_{rj}) x_j = I_r + F_r.$$

Rearranging terms, we get

$$x_r + \sum_{j=m+1}^n I_{rj} x_j - I_r = F_r - \sum_{j=m+1}^n F_{rj} x_j.$$

Now, the left-hand-side of this equation will be integral for any feasible integer solution (why?). The right-hand-side is strictly less than 1, since  $F_r < 1$ ,  $F_{rj} \ge 0$ , and  $x_j \ge 0$ . But since the right-hand-side must also be integral because it equals the left-hand-side, we may conclude that it must be less than or equal to zero (there are no integers greater than zero and less than one). Thus, we may write

$$F_r - \sum_{j=m+1}^n F_{rj} x_j \le 0.$$

However, since  $x_j$  is currently nonbasic (and hence  $x_j = 0$ ) for j = m + 1, ..., nand  $F_r > 0$ , the current optimal (noninteger) linear programming solution does not satisfy this additional constraint. In other words, this new constraint will cut off the current optimal solution if added to the current optimal tableau. The dual simplex method can then be applied to obtain a new optimal linear programming solution, which can be again tested for integrality. Such a procedure is called a *cutting plane algorithm*. This cut is called *Gomory's dual fractional cut*.

#### Example 6.15

Consider the following integer program:

Minimize	$3x_1$	+	$4x_{2}$		
subject to	$3x_1$	+	$\bar{x_2}$	≥	4
	$x_1$	+	$2x_{2}^{-}$	$\geq$	4
	$x_1$ ,		$x_2$	≥	0
	$x_1$ ,		$x_2^-$		integer.

In Figure 6.6 we show the optimal linear programming and integer programming solutions, respectively.

Ignoring the integrality restrictions, the following tableau gives the optimal linear programming solution:

	z	<i>x</i> ₁	<i>x</i> ₂	x_3	$x_4$	RHS
z	1	0	0	-2/5	-9/5	44/5
$x_1$	0	1	0	-2/5	1/5	4/5
$x_2$	0	0	1	1/5	-3/5	8/5

Since this solution is nonintegral, we may select a fractional variable for generating a cut (including z). Select  $x_2$ . (*Note*: Selecting different variables may generate different cuts.) The equation for the basic variable  $x_2$  is

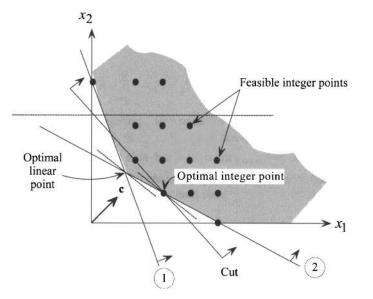


Figure 6.6. A graphical solution for Example 6.15.

$$x_2 + \frac{1}{5}x_3 - \frac{3}{5}x_4 = \frac{8}{5}.$$

From this we get

$$I_{23} = 0, \quad I_{24} = -1, \quad I_2 = 1,$$
  
 $F_{23} = 1/5, \quad F_{24} = 2/5, \quad F_2 = 3/5,$ 

and the additional constraint becomes

$$1/5x_3 + 2/5x_4 \ge 3/5$$
 (cut).

Adding this constraint with slack variable  $x_5$  to the tableau and applying the dual simplex method, we get the following tableaux:

_	z	$x_{l}$	<i>x</i> ₂	<i>x</i> 3	<i>x</i> ₄	$x_5$	RHS
z	1	0	0	-2/5	-9/5	0	44/5
$x_1$	0	1	0	-2/5	1/5	0	4/5
<i>x</i> ₂	0	0	1	1/5	-3/5	0	8/5
<i>x</i> ₅	0	0	0	(1/5)	-2/5	1	-3/5
	Z	x _l	<i>x</i> ₂	<i>x</i> ₃	<i>x</i> ₄	<i>x</i> ₅	RHS
2	z 🚺	0	0	0	-1	-2	10
$x_{l}$	0	1	0	0	1	-2	2
<i>x</i> ₂		0	1	0	-1	1	1
$x_3$		0	0	1	2	-5	3

Hence, we have obtained the optimal integer solution  $\mathbf{x}^* = (2,1)^t$  with only one cut. If in the foregoing tableau some variable had turned out noninteger valued,

we would have generated a new cut and continued. In most integer programs, we might typically need to repeat this cutting plane process many times.

It is interesting to examine the cut in terms of the original variables. Substituting  $x_3 = 3x_1 + x_2 - 4$  and  $x_4 = x_1 + 2x_2 - 4$  into  $1/5x_3 + 2/5x_4 \ge 3/5$  and simplifying, we get

$$x_1 + x_2 \ge 3$$
 (cut in terms of  $x_1$  and  $x_2$ ).

It can easily be seen that the addition of this constraint to Figure 6.6 yields the required integer optimum. Finite convergence of such a procedure may be achieved by using an appropriate dual lexicographic pivot rule (see the Notes and References Section).

## Some Additional Issues in Sensitivity Analysis

There are three pertinent issues related to sensitivity analysis in linear programming that need to be discussed. The first is performing sensitivity analysis in a revised simplex implementation. Here, the cases discussed previously are treated similarly, except that we only need to update  $\mathbf{c}_B \mathbf{B}^{-1}$ ,  $\mathbf{B}^{-1}$ , and  $\mathbf{B}^{-1}\mathbf{b}$ , as the case might be, in order to obtain the new revised simplex tableau. We hence leave the details to the reader in Exercise 6.55, but point out one important concept. Suppose that we have added a new row to the problem that has the coefficient vector  $\mathbf{a}_B^{m+1}$  in the columns of the current basic variables. Also, suppose that the slack or artificial variable  $x_{n+1}$  whose column is a unit vector has been made basic in this new row. Then the new basis,  $\mathbf{B}_{new}$ , and its inverse appear as given below:

$$\mathbf{B}_{\text{new}} = \begin{bmatrix} \mathbf{x}_B & \mathbf{x}_{n+1} \\ \mathbf{B}_{\text{new}} & = \begin{bmatrix} \mathbf{B} & \mathbf{0} \\ \mathbf{a}_B^{m+1} & 1 \end{bmatrix}, \qquad \mathbf{B}_{\text{new}}^{-1} = \begin{bmatrix} \mathbf{B}^{-1} & \mathbf{0} \\ -\mathbf{a}_B^{m+1}\mathbf{B}^{-1} & 1 \end{bmatrix}.$$

This construct is useful in updating the revised simplex tableau in such a case. The second issue relates to performing sensitivity analysis for bounded variables linear programming problems. Again, the various cases discussed in this section (including changes in bounds on the variables) may be handled similarly, except that we need to ensure that the designated nonbasic variables are always at either their lower or upper bounds and that the basic variables are feasible to their bounds. Although the former condition is readily maintained, the following technique may be used in order to maintain the latter condition. Suppose that an update has been made while maintaining the nonbasic variables at their lower or upper bounds, but ignoring the bound restrictions on the basic variables. Let  $\Delta \mathbf{b}$  be the vector having the smallest norm that needs to be added to the basic variable values in order to make them feasible to their bounds. Hence,  $\Delta b_i = \ell_{Bi} - x_{Bi}$  if  $x_{Bi} < \ell_{Bi}$ ,  $\Delta b_i = u_{Bi} - x_{Bi}$  if  $x_{Bi} < \ell_{Bi}$ ,  $\Delta b_i = u_{Bi} - x_{Bi}$  if  $x_{Bi} > u_{Bi}$ , and  $\Delta b_i = 0$  otherwise. Then, we introduce an artificial variable  $x_{n+1}$  with  $-\Delta \mathbf{b}$  as its *updated* column

and with  $0 \le x_{n+1} \le 1$  as its bound restriction. Observe that by making  $x_{n+1}$  nonbasic at its upper bound we obtain a basic feasible solution to the artificial problem (why?). Hence, we may now proceed with the two-phase or the big-M method. (Alternatively, we can use a bounded variables version of the dual simplex method, if applicable (see Exercise 6.62).) We leave the details of the various sensitivity analysis cases to the reader in Exercise 6.61.

Finally, a third issue related to sensitivity analysis is the so-called *toler*ance approach. Here, we are concerned with a tolerance on the simultaneous and independent variations in the coefficients of the objective function or of the right-hand-side so that the current optimal basis remains optimal. More precisely, consider the original and the perturbed linear programs P and P', respectively, where  $c'_j$ , j = 1,..., n, are given constants and  $\alpha_j$ , j = 1,..., n, denote perturbation parameters, as follows:

P: Minimize 
$$\sum_{j=1}^{n} c_j x_j$$
  
subject to  $\sum_{j=1}^{n} a_{ij} x_j = b_i$  for  $i = 1,...,m$   
 $\mathbf{x} \ge \mathbf{0}$ .

P': Minimize 
$$\sum_{j=1}^{n} (c_j + \alpha_j c'_j) x_j$$
 (6.15)  
subject to  $\sum_{j=1}^{n} a_{ij} x_j = b_i$  for  $i = 1,...,m$   
 $\mathbf{x} \ge \mathbf{0}$ .

Observe that if  $c'_j = c_j$  for j = 1,..., n, then  $100 \alpha_j$  gives a percentage variation (positive or negative) in the objective coefficient  $c_j$  of the variable  $x_j$ . Given an optimal basis **B** for P, the question raised in this context is: What is the maximum value  $\alpha_0^* \ge 0$  such that whenever  $-\alpha_0^* \le \alpha_j \le \alpha_0^*$  for each j = 1,..., n, we will still have **B** as an optimal basis in P'. The value  $\alpha_0^*$  is then a maximum allowable tolerance on variations in the objective coefficients with respect to c'. Note that when  $\mathbf{c}' = \mathbf{c}, \alpha_0^*$  gives a (maximum) permissible accuracy tolerance on estimating the (nonzero) objective coefficients so that current basis remains optimal.

A symmetric question can be addressed with respect to right-hand-side perturbations using the original and perturbed linear programs P and P', respectively, defined as follows:

P: Minimize 
$$\sum_{j=1}^{n} c_j x_j$$
  
subject to  $\sum_{j=1}^{n} a_{ij} x_j = b_i$  for  $i = 1,...,m$   
 $\mathbf{x} \ge \mathbf{0}$ .

P': Minimize 
$$\sum_{j=1}^{n} c_j x_j$$
 (6.16)  
subject to  $\sum_{j=1}^{n} a_{ij} x_j = b_i + \beta_i b'_i$  for  $i = 1,...,m$   
 $\mathbf{x} \ge \mathbf{0}$ .

Here, we are interested in determining a maximum allowable tolerance  $\beta_0^* \ge 0$ on variations in the right-hand-side values with respect to **b**', given an optimal basis **B** for P such that whenever  $-\beta_0^* \le \beta_i \le \beta_0^*$  for each i = 1,..., m, we will still have **B** as an optimal basis in P'.

In order to determine  $\alpha_0^*$ , let **B** denote an optimal basis for P, let  $c_{Bi}$ ,  $c'_{Bi}$ , and  $\alpha_{Bi}$  denote the corresponding basic variable coefficients in the vectors **c**, **c'**, and **a**, respectively, let  $J \neq \emptyset$  denote the index set for the nonbasic variables, let  $\mathbf{y}_j = \mathbf{B}^{-1}\mathbf{a}_j$  denote the updated column for  $x_j$ ,  $j \in J$ , with coefficients  $y_{ij}$ , i = 1, ..., m, corresponding to the rows of the basic variables  $x_{Bi}$ , i = 1, ..., m, and as usual, let  $z_j - c_j = \mathbf{c}_B \mathbf{B}^{-1} \mathbf{a}_j - c_j$  for  $j \in J$ . Then, **B** remains an optimal basis in P' if and only if the objective row coefficients in P' are nonpositive for the canonical representation with respect to the basis **B**. In other words, we must have

$$\sum_{i=1}^{m} (c_{Bi} + \alpha_{Bi} c'_{Bi}) y_{ij} - (c_j + \alpha_j c'_j) \le 0 \qquad \text{for each } j \in J,$$

that is,

$$\sum_{i=1}^{m} c'_{Bi} y_{ij} \alpha_{Bi} - \alpha_j c'_j \le (c_j - z_j) \qquad \text{for each } j \in J.$$
(6.17)

We now need to obtain  $\alpha_0^*$  as the largest nonnegative value such that so long as  $-\alpha_0^* \leq \alpha_j \leq \alpha_0^*$ , the value of the left-hand-side in Equation (6.17) is no more than  $(c_j - z_j) \geq 0$ , for each  $j \in J$ . But the largest value that the left-hand-side in Equation (6.17) can ever get subject to  $-\alpha_0 \leq \alpha_j \leq \alpha_0$ , j = 1,..., n, for any  $\alpha_0 \geq 0$  is  $(\sum_{i=1}^{m} |c'_{Bi}y_{ij}| + |c'_j|)\alpha_0$ . Therefore, we have

$$\alpha_0^* = \operatorname{maximum} \left\{ \alpha_0 \ge 0 : \left( \sum_{j=1}^m \left| c_{Bi}' y_{ij} \right| + \left| c_j' \right| \right) \alpha_0 \le (c_j - z_j) \text{ for each } j \in J \right\}.$$
(6.18)

Denoting  $J^+ = \{j \in J : \sum_{i=1}^m |c'_{Bi}y_{ij}| + |c'_j| > 0\}$ , we get in closed-form:

$$\alpha_{0}^{*} = \min_{j \in J^{+}} \frac{c_{j} - z_{j}}{\sum_{i=1}^{m} |c'_{Bi} y_{ij}| + |c'_{j}|}.$$
(6.19)

Similarly, denoting the components of  $\mathbf{B}^{-1}$  as  $B_{ij}^{-1}$ , i, j = 1,..., m, and letting  $\overline{\mathbf{b}} = \mathbf{B}^{-1}\mathbf{b}$ , we have that **B** is an optimal basis in **P'** of Equation (6.16) if and only if it is feasible, that is,  $\sum_{j=1}^{m} (B_{ij}^{-1}(b_j + \beta_j b'_j) \ge 0$  for each i = 1,..., m. This can be rewritten as requiring that

$$\sum_{j=1}^{m} (-B_{ij}^{-1}b'_j)\beta_j \le \overline{b_i} \qquad \text{for each } i = 1, ..., m.$$
(6.20)

Given any  $\beta_0 \ge 0$ , the largest possible value of the left-hand-side in Equation (6.20) subject to  $-\beta_0 \le \beta_j \le \beta_0$  for j = 1, ..., m, is  $(\sum_{j=1}^m \left| B_{ij}^{-1} b'_j \right|) \beta_0$  (why?). Hence, we obtain

$$\beta_0^* = \operatorname{maximum}\left\{\beta_0 : \left(\sum_{j=1}^m \left|B_{ij}^{-1}b_j'\right|\right)\beta_0 \le \overline{b_i} \quad \text{for } i = 1, ..., m\right\}.$$
(6.21)

Denoting  $I^+ = \{i \in \{1, ..., m\} : \sum_{j=1}^m \left| B_{ij}^{-1} b'_j \right| > 0\}$ , we get

$$\beta_0^* = \min_{i \in I^+} \frac{b_i}{\sum_{j=1}^m \left| B_{ij}^{-1} b_j' \right|}.$$
(6.22)

In closing this section, we remark that the foregoing analysis is only one type of tolerance issue that may be addressed. For example, we might wish to determine such maximum tolerances subject to other imposed restrictions on variations in objective or right-hand-side parameters. In other words, certain bounds on some of these parameters or certain interrelationships in their variations may be known *a priori* in terms of additional restrictions on the  $\alpha_j^-$  or the  $\beta_j$ -values. Such cases are readily analyzed by including these constraints along with  $-\alpha_0 \le \alpha_j \le \alpha_0$ , j = 1,...,n (or  $-\beta_0 \le \beta_j \le \beta_0$ , j = 1,...,m) when determining the maximum possible value of the left-hand-side in Equation (6.17) [or in Equation (6.20)] before formulating and solving Equation (6.18) for  $\alpha_0^*$  [or Equation (6.21) for  $\beta_0^*$ ]. The following example illustrates this point:

## Example 6.16

Consider Example 6.10 with the optimal basis  $\mathbf{B} = (\mathbf{a}_1, \mathbf{a}_5)$  as given there. Suppose that  $\mathbf{c}' = \mathbf{c}$ . Hence,  $J = \{2, 3, 4\}$ ,  $\mathbf{c}'_B = (-2, 0)$ , and we obtain  $\{(c_j - z_j), j \in J\} = \{3, 1, 2\}, \{|c'_j|, j \in J\} = \{1, 1, 0\}, \text{ and } \{\sum_{i=1}^{m} |c'_{Bi}y_{ij}|, j \in J\} = \{2, 2, 2\}$ . Hence, from Equation (6.19), we get  $\alpha_0^* = \text{minimum } \{3/3, 1/3, 2/2\} = 1/3$ . Consequently, the objective coefficients can vary within a tolerance of  $33\frac{1}{3}$  percent and the given basis will remain optimal.

Now, suppose that the objective coefficients of  $x_1$ ,  $x_4$ , and  $x_5$  are known with certainty to be -2, 0, and 0, respectively, but variations in  $c_2$  and  $c_3$  are permissible. Then  $\mathbf{c}' = (0, 1, -1, 0, 0)$ , and so  $\{|c'_j|, j \in J\} = \{1, 1, 0\}$  and  $\mathbf{c}'_B = (0, 0)$ . This gives  $J^+ = \{2, 3\}$ , and we get from Equation (6.19) that  $\alpha_0^* = \min \{3/1, 1/1\} = 1$ . Therefore, subject to the stated restrictions, a 100 percent tolerance in variation is permissible.

On the other hand, suppose that  $\mathbf{c}' = \mathbf{c}$ , but we know that the objective coefficient for  $x_1$  will vary from its given value by no more than  $\pm 25$  percent. Now, the relationships (6.17) require that  $-2\alpha_1 - \alpha_2 \leq 3$ ,  $-2\alpha_1 + \alpha_3 \leq 1$ , and  $-2\alpha_1 \leq 2$ . Hence, given that  $-\alpha_0 \leq \alpha_j \leq \alpha_0$  for j = 1,...,5 and that  $-1/4 \leq \alpha_1 \leq 1/4$ , the maximum values of the left-hand-sides of the foregoing three inequalities are, respectively,  $2[\min\{\alpha_0, 1/4\}] + \alpha_0$ ,  $2[\min\{\alpha_0, 1/4\}] + \alpha_0$ , and  $2[\min\{\alpha_0, 1/4\}] + \alpha_0$ , and  $2[\min\{\alpha_0, 1/4\}]$ . We need to find the largest value  $\alpha_0^{**}$  of  $\alpha_0$  such that these quantities are respectively no more than 3, 1, and 2. Because we know that  $\alpha_0^{**} \geq 1/3$  (why?), we have  $\min\{\alpha_0^{**}, 1/4\} = 1/4$ , and so,  $\alpha_0^{**} = \max\{\alpha_0 : 1/2 + \alpha_0 \leq 3, 1/2 + \alpha_0 \leq 1, \text{ and } 1/2 \leq 2\}$ . This gives  $\alpha_0^{**} = \minimmm\{5/2, 1/2\} = 1/2$ . Therefore, a 50 percent, instead of only a  $33\frac{1}{3}$  percent, variation in the objective coefficients is permissible, given a maximum variation of 25 percent in  $c_1$ .

Finally, let us illustrate the case of variations in the right-hand-side. Assuming that  $\mathbf{b}' = \mathbf{b}$ , we have  $\mathbf{\overline{b}} = (6,10)^t$ ,  $\mathbf{B} = \begin{bmatrix} 1 & 0 \\ 1 & 1 \end{bmatrix}$ , and  $\sum_{j=1}^{m} |B_{ij}^{-1}b'_j|$  equals 6 and 10 for the first and second basic variable rows, respectively. Hence, from Equation (6.22),  $\beta_0^* = \text{minimum } \{6/6, 10/10\} = 1$ , that is, a 100 percent variation in the right-hand-sides is permissible for the given basis to remain optimal.

#### 6.8 PARAMETRIC ANALYSIS

Parametric analysis is used quite often in large-scale linear programming and in nonlinear optimization, where we often find a direction along which the objective function gradient or the right-hand-side vector of the constraints are perturbed, and then we seek to ascertain the resulting trajectory of optimal solutions. Hence, we are interested in determining optimal solutions to a class of problems by perturbing either the objective vector or the right-hand-side vector along a fixed direction. Observe that in the latter context, shadow prices can be determined as a special case.

#### Perturbation of the Cost Vector

Consider the following problem:

Assume that **B** is an optimal basis. Suppose that the cost vector  $\mathbf{c}$  is perturbed along the cost direction c', that is, c is replaced by  $c + \lambda c'$  where  $\lambda \ge 0$ . We are interested in finding optimal solutions and corresponding objective values as a function of  $\lambda \ge 0$ . Decomposing A into [B, N], c into  $(c_B, c_N)$ , and c' into  $(\mathbf{c}'_B,\mathbf{c}'_N)$ , we get

$$z - (\mathbf{c}_B + \lambda \mathbf{c}'_B)\mathbf{x}_B - (\mathbf{c}_N + \lambda \mathbf{c}'_N)\mathbf{x}_N = 0$$
  
$$\mathbf{B}\mathbf{x}_B + \mathbf{N}\mathbf{x}_N = \mathbf{b}.$$

Updating the tableau and denoting  $\mathbf{c}'_{B}\mathbf{y}_{i}$  by  $z'_{i}$ , we get

$$z + \sum_{j \in J} \left[ (z_j - c_j) + \lambda (z'_j - c'_j) \right] x_j = \mathbf{c}_B \overline{\mathbf{b}} + \lambda \mathbf{c}'_B \overline{\mathbf{b}}$$
$$\mathbf{x}_B + \sum_{i \in J} \mathbf{y}_i x_j = \overline{\mathbf{b}},$$

where J is the set of current indices associated with the nonbasic variables. The current tableau has  $\lambda = 0$  and gives an optimal basic feasible solution for the original problem without perturbation. We would first like to find out how far we can move in the direction c' while still maintaining optimality of the current point. Let  $S = \{j : (z'_j - c'_j) > 0\}$ . If  $S = \emptyset$ , then the current solution is optimal

for all values of  $\lambda \ge 0$  (why?). Otherwise, we calculate  $\hat{\lambda}$  as follows:

$$\hat{\lambda} = \min_{j \in S} \left\{ \frac{-(z_j - c_j)}{z'_j - c'_j} \right\} = \frac{-(z_k - c_k)}{z'_k - c'_k}.$$
(6.23)

Let  $\lambda_1 = \hat{\lambda}$ . For  $\lambda \in [0, \lambda_1]$  the current solution is optimal and the optimal objective value is given by  $\mathbf{c}_B \mathbf{\overline{b}} + \lambda \mathbf{c}'_B \mathbf{\overline{b}} = \mathbf{c}_B \mathbf{B}^{-1} \mathbf{b} + \lambda \mathbf{c}'_B \mathbf{B}^{-1} \mathbf{b}$ . For  $\lambda \in [0, \lambda_1]$ , the objective row coefficients in the simplex tableau are replaced by  $(z_j - c_j) + \lambda (z'_j - c'_j)$ . At  $\lambda = \lambda_1$ ,  $x_k$  is introduced into the basis (if a blocking variable exists). After the tableau is updated, the process is repeated by recalculating S and  $\hat{\lambda}$  and letting  $\lambda_2 = \hat{\lambda}$ . For  $\lambda \in [\lambda_1, \lambda_2]$  the new current solution is optimal and its objective value is given by  $\mathbf{c}_B \mathbf{\bar{b}} + \lambda \mathbf{c}'_B \mathbf{\bar{b}} = \mathbf{c}_B \mathbf{B}^{-1} \mathbf{b} + \lambda \mathbf{c}'_B \mathbf{B}^{-1} \mathbf{b}$  where **B** is the current basis. The process is repeated until S becomes empty. If there is no blocking variable when  $x_k$  enters the basis, then the problem is unbounded for all values of  $\lambda$  greater than the current value.

## Example 6.17

Consider the following problem:

It is desired to find optimal solutions and optimal objective values of the class of problems whose objective function is given by  $(-1 + 2\lambda, -3 + \lambda)$  for  $\lambda \ge 0$ ; that is, we perturb the cost vector along the vector (2,1). First we solve the problem with  $\lambda = 0$  where  $x_3$  and  $x_4$  are the slack variables. The optimal tableau for  $\lambda = 0$  is given by the following:

	Z	$x_1$	$x_2$	$x_3$	$x_4$	RHS
z	1	0	0	-5/3	-2/3	-14
$x_1$	0	1	0	2/3	-1/3	2
<i>x</i> ₂	0	0	1	1/3	1/3	4

In order to find the range over which this tableau is optimal, first find  $\mathbf{c}'_{B}\mathbf{B}^{-1}\mathbf{N} - \mathbf{c}'_{N}$ :

$$\mathbf{c}'_{B}\mathbf{B}^{-1}\mathbf{N} - \mathbf{c}'_{N} = \mathbf{c}'_{B}(\mathbf{y}_{3}, \mathbf{y}_{4}) - (c'_{3}, c'_{4}) \\ = (2, 1) \begin{bmatrix} 2/3 & -1/3 \\ 1/3 & 1/3 \end{bmatrix} - (0, 0) = (5/3, -1/3).$$
(6.24)

Therefore,  $S = \{3\}$ , and from Equation (6.23),  $\hat{\lambda}$  is given by

$$\hat{\lambda} = \frac{-(z_3 - c_3)}{z'_3 - c'_3} = \frac{-(-5/3)}{5/3} = 1.$$

Therefore,  $\lambda_1 = 1$  and for  $\lambda \in [0,1]$  the basis  $[\mathbf{a}_1, \mathbf{a}_2]$  remains optimal. The optimal objective value  $z(\lambda)$  in this interval is given by

$$z(\lambda) = \mathbf{c}_B \overline{\mathbf{b}} + \lambda \mathbf{c}'_B \overline{\mathbf{b}}$$
  
=  $-14 + \lambda(2, 1) \begin{pmatrix} 2 \\ 4 \end{pmatrix} = -14 + 8\lambda$ 

Noting Equation (6.24), the objective row coefficients of the nonbasic variables  $x_3$  and  $x_4$  are given by

$$(z_3 - c_3) + \lambda(z'_3 - c'_3) = -5/3 + (5/3)\lambda$$
$$(z_4 - c_4) + \lambda(z'_4 - c'_4) = -2/3 - (1/3)\lambda.$$

Hence, the optimal solution for any  $\lambda$  in the interval [0,1] is given by the following tableau:

	Ζ	$x_1$	<i>x</i> ₂	x ₃	<i>x</i> ₄	RHS
Z	1	0	0	$-5/3 + (5/3)\lambda$	$-2/3 - (1/3)\lambda$	$-14 + 8\lambda$
$x_1$	0	1	0	2/3	-1/3	2
$x_2$	0	0	1	1/3	1/3	4

At  $\lambda = 1$  the coefficient of  $x_3$  in row 0 is equal to 0 and  $x_3$  is introduced in the basis leading to the following new tableau:

	Z	$x_1$	<i>x</i> ₂	<i>x</i> ₃	$x_4$	RHS
z	1	0	0	0	-1	-6
<i>x</i> ₃	0	3/2	0	1	-1/2	3
<i>x</i> ₂	0	-1/2	1	0	1/2	3

We would now like to find the interval  $[1, \lambda_2]$  over which the foregoing tableau is optimal. Note that

$$z_{1} - c_{1} = \mathbf{c}_{B}\mathbf{y}_{1} - c_{1} = (0, -3) \begin{pmatrix} 3/2 \\ -1/2 \end{pmatrix} + 1 = 5/2$$

$$z_{4} - c_{4} = \mathbf{c}_{B}\mathbf{y}_{4} - c_{4} = (0, -3) \begin{pmatrix} -1/2 \\ 1/2 \end{pmatrix} - 0 = -3/2$$

$$z_{1}' - c_{1}' = \mathbf{c}_{B}'\mathbf{y}_{1} - c_{1}' = (0, 1) \begin{pmatrix} 3/2 \\ -1/2 \end{pmatrix} - 2 = -5/2$$

$$z_{4}' - c_{4}' = \mathbf{c}_{B}'\mathbf{y}_{4} - c_{4}' = (0, 1) \begin{pmatrix} -1/2 \\ 1/2 \end{pmatrix} - 0 = 1/2.$$

Therefore, the objective row coefficients for the nonbasic variables  $x_1$  and  $x_4$  are given by

$$(z_1 - c_1) + \lambda(z'_1 - c'_1) = 5/2 - (5/2)\lambda$$
$$(z_4 - c_4) + \lambda(z'_4 - c'_4) = -3/2 + (1/2)\lambda.$$

Therefore, for  $\lambda$  in the interval [1, 3] these values are nonpositive and the basis consisting of  $\mathbf{a}_3$  and  $\mathbf{a}_2$  is optimal. Note that the value  $\lambda = 3$  can also be determined as follows:

$$S = \{4\}$$
 and  $\lambda = \frac{-(z_4 - c_4)}{z_4' - c_4'} = \frac{3/2}{1/2} = 3.$ 

Over the interval [1, 3] the objective function  $z(\lambda)$  is given by

$$z(\lambda) = \mathbf{c}_B \overline{\mathbf{b}} + \lambda \mathbf{c}'_B \overline{\mathbf{b}}$$
$$= (0, -3) \begin{pmatrix} 3\\ 3 \end{pmatrix} + \lambda (0, 1) \begin{pmatrix} 3\\ 3 \end{pmatrix} = -9 + 3\lambda.$$

Hence, the optimal tableau for  $\lambda \in [1, 3]$  is given as follows:

	Z	x	$x_2$	$x_3$	$x_4$	RHS
Ζ	1	$5/2 - (5/2)\lambda$	0	0	$-3/2 + (1/2)\lambda$	$-9+3\lambda$
<i>x</i> ₃	0	3/2	0	1	-1/2	3
<i>x</i> ₂	0	-1/2	1	0	1/2	3

At  $\lambda = 3$  the coefficient of  $x_4$  in row 0 is equal to zero, and  $x_4$  is introduced in the basis leading to the following tableau:

	Ζ	$x_1$	<i>x</i> ₂	<i>x</i> ₃	$x_4$	RHS
z	1	-5	0	0	0	0
<i>x</i> ₃	0	1	1	1	0	6
<i>x</i> ₄	0	-1	2	0	1	6

We would like to calculate the interval over which the foregoing tableau is optimal. First, we compute

$$z'_1 - c'_1 = \mathbf{c}'_B \mathbf{y}_1 - c'_1 = -2$$
  
$$z'_2 - c'_2 = \mathbf{c}'_B \mathbf{y}_2 - c'_2 = -1.$$

Therefore,  $S = \emptyset$  and hence, the basis  $[\mathbf{a}_3, \mathbf{a}_4]$  is optimal for all  $\lambda \in [3, \infty]$ . Figure 6.7 shows the optimal points and the optimal objective as a function of  $\lambda$ . Note that this function is piecewise linear and concave. In Exercise 6.65 the reader is asked to show that this is always true. The breakpoints correspond to the values of  $\lambda$  at which alterative optimal solutions exist.

### Perturbation of the Right-Hand-Side

Suppose that the right-hand-side vector **b** is replaced by  $\mathbf{b} + \lambda \mathbf{b}'$  where  $\lambda \ge 0$ . This means that the right-hand-side is perturbed along the vector **b**'. Since the right-hand-side of the primal problem is the objective of the dual problem, perturbing the right-hand-side can be analyzed as perturbing the objective function of the dual problem. We shall now handle the perturbation directly by considering the primal problem. Suppose that we have an optimal basis **B** of the original problem, that is, with  $\lambda = 0$ . The corresponding tableau is given by

$$z + (\mathbf{c}_B \mathbf{B}^{-1} \mathbf{N} - \mathbf{c}_N) \mathbf{x}_N = \mathbf{c}_B \mathbf{B}^{-1} \mathbf{b}$$
$$\mathbf{x}_B + \mathbf{B}^{-1} \mathbf{N} \mathbf{x}_N = \mathbf{B}^{-1} \mathbf{b},$$

where  $\mathbf{c}_B \mathbf{B}^{-1} \mathbf{N} - \mathbf{c}_N \leq \mathbf{0}$ . If **b** is replaced by  $\mathbf{b} + \lambda \mathbf{b}'$ , the vector  $\mathbf{c}_B \mathbf{B}^{-1} \mathbf{N} - \mathbf{c}_N$ will not be affected; that is, dual feasibility will not be affected. The only change is that  $\mathbf{B}^{-1}\mathbf{b}$  will be replaced by  $\mathbf{B}^{-1}(\mathbf{b} + \lambda \mathbf{b}')$ , and accordingly, the objective value becomes  $\mathbf{c}_B \mathbf{B}^{-1}(\mathbf{b} + \lambda \mathbf{b}')$ . As long as  $\mathbf{B}^{-1}(\mathbf{b} + \lambda \mathbf{b}')$  is nonnegative, the current basis remains optimal. The value of  $\lambda$  at which another basis becomes optimal, can therefore be determined as follows. Let  $S = \{i : \overline{b}'_i < 0\}$  where  $\overline{\mathbf{b}}' =$  $\mathbf{B}^{-1}\mathbf{b}'$ . If  $S = \emptyset$ , then the current basis is optimal for all values of  $\lambda \ge 0$ . Otherwise, let

$$\hat{\lambda} = \min_{i \in S} \left\{ \frac{\overline{b}_i}{-\overline{b}'_i} \right\} = \frac{\overline{b}_r}{-\overline{b}'_r}.$$
(6.25)

Let  $\lambda_1 = \hat{\lambda}$ . For  $\lambda \in [0, \lambda_1]$  the current basis is optimal, where  $\mathbf{x}_B = \mathbf{B}^{-1}(\mathbf{b} + \lambda \mathbf{b}')$ and the optimal objective value is  $\mathbf{c}_B \mathbf{B}^{-1}(\mathbf{b} + \lambda \mathbf{b}')$ . At  $\lambda_1$  the right-hand-side is replaced by  $\mathbf{B}^{-1}(\mathbf{b} + \lambda_1 \mathbf{b}')$ ,  $x_{B_r}$  is removed from the basis, and an appropriate variable (according to the dual simplex method criterion) enters the basis. After the tableau is updated, the process is repeated in order to find the range  $[\lambda_1, \lambda_2]$ over which the new basis is optimal, where  $\lambda_2 = \hat{\lambda}$  from Equation (6.25) using the current basis. The process is terminated when either *S* is empty, in which case the current basis is optimal for all values of  $\lambda$  greater than or equal to the last value of  $\lambda$ , or else when all the entries in the row whose right-hand-side dropped to zero are nonnegative. In this latter case no feasible solutions exist for all values of  $\lambda$  greater than the current value (why?).

## Example 6.18

Consider the following problem:

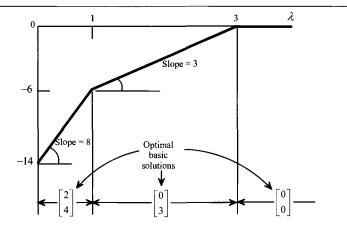


Figure 6.7. Optimal objective values and optimal solutions as a function of  $\lambda$ .

It is desired to find the optimal solution and optimal basis as the right-hand-side is perturbed along the direction  $\begin{pmatrix} -1\\1 \end{pmatrix}$ , that is, if  $\mathbf{b} = \begin{pmatrix} 6\\6 \end{pmatrix}$  is replaced by  $\mathbf{b} + \lambda \mathbf{b}' = \begin{pmatrix} 6\\6 \end{pmatrix} + \lambda \begin{pmatrix} -1\\1 \end{pmatrix}$  for  $\lambda \ge 0$ . The optimal solution with  $\lambda = 0$  is shown below, where  $x_3$  and  $x_4$  are the slack variables:

	Z	$x_{l}$	<i>x</i> ₂	<i>x</i> ₃	<i>x</i> ₄	RHS
Ζ	1	0	0	-5/3	-2/3	-14
$x_1$	0	1	0	2/3	-1/3	2
<i>x</i> ₂	0	0	1	1/3	1/3	4

To find the range over which the basis is optimal, we first calculate  $\overline{\mathbf{b}}'$ 

$$\overline{\mathbf{b}}' = \mathbf{B}^{-1}\mathbf{b}' = \begin{bmatrix} 2/3 & -1/3 \\ 1/3 & 1/3 \end{bmatrix} \begin{bmatrix} -1 \\ 1 \end{bmatrix} = \begin{bmatrix} -1 \\ 0 \end{bmatrix}.$$

Therefore,  $S = \{1\}$ , and from Equation (6.25)  $\lambda_1$  is given by

$$\lambda_1 = \frac{\overline{b_1}}{-\overline{b_1'}} = \frac{2}{-(-1)} = 2.$$

Therefore, the basis  $[\mathbf{a}_1, \mathbf{a}_2]$  remains optimal over the interval [0, 2]. In particular, for any  $\lambda \in [0, 2]$  the objective value and the right-hand-side are given by

$$z(\lambda) = \mathbf{c}_{B}\overline{\mathbf{b}} + \lambda \mathbf{c}_{B}\overline{\mathbf{b}}'$$
  
=  $(-1, -3)\begin{pmatrix} 2\\ 4 \end{pmatrix} + \lambda(-1, -3)\begin{pmatrix} -1\\ 0 \end{pmatrix} = -14 + \lambda$   
 $\overline{\mathbf{b}} + \lambda \overline{\mathbf{b}}' = \begin{pmatrix} 2\\ 4 \end{pmatrix} + \lambda \begin{pmatrix} -1\\ 0 \end{pmatrix} = \begin{pmatrix} 2-\lambda\\ 4 \end{pmatrix},$ 

and the simplex tableau appears as follows:

	Ζ	$x_{l}$	<i>x</i> ₂	<i>x</i> ₃	<i>x</i> ₄	RHS
Z	1	0	0	-5/3	-2/3	$-14 + \lambda$
$x_{l}$	0	1	0	2/3	-1/3	$2 - \lambda$
<i>x</i> ₂	0	0	1	1/3	1/3	4

At  $\lambda = 2$ ,  $x_{B_r} = x_1$  drops to zero. A dual simplex pivot is performed so that  $x_1$  leaves the basis and  $x_4$  enters the basis leading to the following tableau:

	Z	$x_1$	<i>x</i> ₂	<i>x</i> ₃	<i>x</i> ₄	RHS
z	1	-2	0	-3	0	-12
<i>x</i> ₄	0	-3	0	-2	1	0
<i>x</i> ₂	0	1	1	1	0	4

To find the range [2,  $\lambda_2$ ] over which this tableau is optimal, we first find  $\overline{\mathbf{b}}$  and  $\overline{\mathbf{b}}'$ :

$$\overline{\mathbf{b}} = \mathbf{B}^{-1}\mathbf{b} = \begin{bmatrix} -2 & 1\\ 1 & 0 \end{bmatrix} \begin{bmatrix} 6\\ 6 \end{bmatrix} = \begin{bmatrix} -6\\ 6 \end{bmatrix}$$
$$\overline{\mathbf{b}}' = \mathbf{B}^{-1}\mathbf{b}' = \begin{bmatrix} -2 & 1\\ 1 & 0 \end{bmatrix} \begin{bmatrix} -1\\ 1 \end{bmatrix} = \begin{bmatrix} 3\\ -1 \end{bmatrix}.$$

Therefore,  $S = \{2\}$  and  $\lambda_2$  is given by

$$\lambda_2 = \frac{\overline{b}_2}{-\overline{b}_2'} = \frac{6}{-(-1)} = 6.$$

For  $\lambda$  in the interval [2, 6] the optimal objective value and the right-hand-side are given by

$$z(\lambda) = \mathbf{c}_{B}\overline{\mathbf{b}} + \lambda\mathbf{c}_{B}\overline{\mathbf{b}}'$$
  
=  $(0, -3)\begin{pmatrix} -6\\6 \end{pmatrix} + \lambda(0, -3)\begin{pmatrix} 3\\-1 \end{pmatrix} = -18 + 3\lambda$   
 $\overline{\mathbf{b}} + \lambda\overline{\mathbf{b}}' = \begin{bmatrix} -6\\6 \end{bmatrix} + \lambda\begin{bmatrix} 3\\-1 \end{bmatrix} = \begin{bmatrix} -6+3\lambda\\6-\lambda \end{bmatrix}.$ 

The optimal tableau over the interval [2, 6] is depicted below:

	Z	$x_1$	<i>x</i> ₂	<i>x</i> ₃	<i>x</i> ₄	RHS
Ζ	1	-2	0	-3	0	$-18 + 3\lambda$
$x_4$	0	-3	0	-2	1	$-6 + 3\lambda$
<i>x</i> ₂	0	1	1	1	0	$6 - \lambda$

At  $\lambda = 6$ ,  $x_2$  drops to zero. Since all entries in the  $x_2$  row are nonnegative, we stop with the conclusion that no feasible solutions exist for all  $\lambda > 6$ . Figure 6.8 summarizes the optimal bases and the corresponding objective values for  $\lambda \ge 0$ . Note that the optimal objective value as a function of  $\lambda$  is piecewise linear and convex. In Exercise 6.66 we ask the reader to show that this is always true. The breakpoints correspond to the values of  $\lambda$  for which alternative optimal dual solutions exist.

# **Comment on Deriving Shadow Prices via a Parametric Analysis**

Observe that parametric analysis can be used to ascertain the structure of the optimal value function  $z^*(b_i)$  (see Equation (6.4)) as a function of  $b_i$ , in the neighborhood of the current value of  $b_i$ , for any  $i \in \{1, ..., m\}$ . Accordingly, we can then determine the right-hand and left-hand shadow prices with respect to

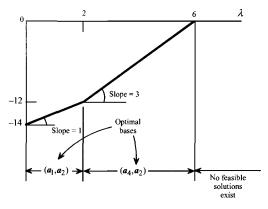


Figure 6.8. Optimal objectives and bases as a function of  $\lambda$ .

 $b_i$  as the respective right-hand and left-hand derivatives of  $z^*(b_i)$  at the current value of  $b_i$ , where the former value is taken as infinity in case an increase in  $b_i$  renders the primal problem in Equation (6.1) infeasible.

More specifically, consider determining the right-hand shadow price with respect to  $b_i$ , for some  $i \in \{1, ..., m\}$ . In this case, the right-hand-side **b** is replaced by  $\mathbf{b} + \lambda \mathbf{b}'$ , where  $\mathbf{b}' = \mathbf{e}_i$ , the *i*th unit vector. Accordingly, we can now perform the foregoing parametric analysis until we arrive at a tableau that remains optimal as  $\lambda$  increases from zero (up to some positive level) or else, we detect unboundedness of the dual (infeasibility of the primal) as  $\lambda$  increases from zero. In the former case, the right-hand shadow price is given by  $w_i = (\mathbf{c}_B \mathbf{B}^{-1})_i$  for the corresponding current tableau, and in the latter case, it is infinite in value. In a similar manner, we can compute the left-hand shadow price as the  $w_i$  value corresponding to the tableau that remains optimal as  $\lambda$ increases from the value of zero, where the right-hand-side is now perturbed according to  $\mathbf{b} - \lambda \mathbf{e}_i$ . Exercise 6.70 asks the reader to illustrate this approach.

# EXERCISES

**[6.1]** Use the standard form of duality to obtain the dual of the following problem. Also verify the relationships in Table 6.1.

$$\begin{array}{rclrcrcrc} \mbox{Minimize} & c_1 x_1 & + & c_2 x_2 & + & c_3 x_3 \\ \mbox{subject to} & A_{11} x_1 & + & A_{12} x_2 & + & A_{13} x_3 & \geq & b_1 \\ & A_{21} x_1 & + & A_{22} x_2 & + & A_{23} x_3 & \leq & b_2 \\ & A_{31} x_1 & + & A_{32} x_2 & + & A_{33} x_3 & = & b_3 \\ & & & & x_1 & \geq & 0 \\ & & & & x_2 & \leq & 0 \\ & & & & & x_3 & & & unrestricted. \end{array}$$

[6.2] Give the dual of the following problem:

Maximize  $-2x_1 + 3x_2 + 5x_3$ subject to  $-2x_1 + x_2 + 3x_3 + x_4 \ge 5$   $2x_1 + x_3 = 4$   $-2x_2 + x_3 + x_4 \le 6$   $x_1 \le 0$   $x_2, x_3 \ge 0$ unrestricted.

Maximize	$-x_1$	+	$3x_2$		
subject to	$2x_1$	+	$3x_{2}^{2}$	$\leq$	6
-	$\hat{x_1}$	-	$3x_2$	$\geq$	-3
	$x_1$ ,		$\bar{x_2}$	≥	0.

- a. Solve the problem graphically.
- b. State the dual and solve it graphically. Utilize the theorems of duality to obtain the values of all the primal variables from the optimal dual solution.
- [6.4] Solve the following linear program by a graphical method:

Maximize	$3x_1$	+	$3x_2$	+	$21x_{3}$	
subject to						15
•					$25x_{3}^{2}$	
					<i>x</i> ₃	

(*Hint*: Utilize the dual problem.)

[6.5] Consider the following problem:

Maximize	$10x_{1}$	+	$24x_{2}$	+	$20x_{3}$	+	$20x_{4}$	+	$25x_{5}$		
subject to											19
			$4x_2$								
	$x_{l}$ ,		$x_{2}^{-}$ ,		<i>x</i> ₃ ,		$x_4,$		$x_5$	≥	0.

- a. Write the dual problem and verify that  $(w_1, w_2) = (4, 5)$  is a feasible solution.
- b. Use the information in Part (a) to derive an optimal solution to both the primal and the dual problems.

## [6.6] Consider the following problem:

- a. Give the dual linear problem.
- b. Solve the dual geometrically.
- c. Utilize information about the dual linear program and the theorems of duality to solve the primal problem.
- [6.7] Consider the following linear programming problem:

Maximize	$2x_1$	+	$3x_2$	+	$5x_3$		
subject to	$x_1$	+	$2x_2$	+	$3x_3$	$\leq$	8
-			$2x_{2}^{-}$				
	$x_1$ ,		$x_2^{-}$ ,		$x_3$	≥	0.

- a. Write the dual problem.
- b. Solve the foregoing problem by the simplex method. At each iteration, identify the dual variable values and show which dual constraints are violated.
- c. At each iteration, identify the dual basic and nonbasic variables, along with the corresponding  $3 \times 3$  dual basis.
- d. Show that at each iteration of the simplex method, the dual objective is "worsened."
- e. Verify that at termination, feasible solutions of both problems are at hand, having equal objective values and with complementary slackness holding.

**[6.8]** The following simplex tableau shows the optimal solution of a linear programming problem. It is known that  $x_4$  and  $x_5$  are the slack variables in the first and second constraints of the original problem. The constraints are of the  $\leq$  type.

z	$x_{l}$	$x_2$	$x_3$	$x_4$	$x_5$	RHS
1	0	-2	0	-4	2	-35
0	0	1/4	1	1/4	0	5/2
0	1	-1/2	0	-1/6	1/3	2
	$\frac{z}{0}$		$\begin{array}{c ccccccccccccccccccccccccccccccccccc$	$\begin{array}{c ccccccccccccccccccccccccccccccccccc$	$\begin{array}{c ccccccccccccccccccccccccccccccccccc$	$\begin{array}{c ccccccccccccccccccccccccccccccccccc$

- a. Write the original problem.
- b. What is the dual of the original problem?
- c. Obtain the optimal solution of the dual problem from the tableau.

[6.9] The following refer to a primal-dual (min-max) pair P and D of linear programming problems in canonical form. Provide a brief explanation with your answers.

- a. If a basic solution to the primal is infeasible and has an objective value less than the optimal value, then the associated complementary dual basic solution is feasible. True or False?
- b. For the linear program: Minimize  $\{x_1 : 2x_1 x_2 \ge 0, -2x_1 + 3x_2 \ge -6, \mathbf{x} \ge \mathbf{0}\}$ , consider the basic feasible solution with a basis comprised of the columns of  $x_1$  and the slack variable in the second constraint. Give the associated complementary dual basic solution. What can you say about this pair of primal-dual basic solutions?
- c. If P has alternative optimal solutions and if **w**^{*} is any optimal basic feasible solution for D, then **w**^{*} must be degenerate. True or False?
- d. Let  $z^*$  be the common (finite) optimal value of P and D. Suppose that  $\overline{\mathbf{x}}$  is a basic infeasible solution to P whose complementary dual basic solution is feasible. Is it possible that the common objective value of this pair of primal-dual basic solutions is  $z^*$ ?

e. If P is unbounded, it is possible to change its right-hand-side and make it have a finite optimum. True or False?

f. Referring to Figure 6.4a, suppose that -c is aligned along  $-A_1$ . Consider the basic solution with basis  $\mathbf{B} = [\mathbf{a}_2, \mathbf{a}_4, \mathbf{a}_5]$ . Comment on the corresponding pair of complementary primal and dual basic solutions with respect to feasibility, optimality, and degeneracy.

- [6.10] Consider the problem: Minimize z subject to  $z \mathbf{cx} = 0$ ,  $\mathbf{Ax} = \mathbf{b}$ ,  $\mathbf{x} \ge \mathbf{0}$ .
  - a. State the dual.
  - b. At optimality, what will be the value of the first dual variable? Explain.

**[6.11]** Prove that if a given basic feasible solution to some linear programming problem is optimal, the same basic vectors will yield an optimal solution for any right–hand–side vector that lies in the cone spanned by these basic vectors.

[6.12] Consider the problem: Minimize cx subject to Ax = b,  $x \ge 0$ . Let **B** be a basis that is neither primal nor dual feasible. Indicate how you can solve this problem starting with the basis **B**.

[6.13] Consider the problem: Minimize  $\mathbf{cx}$  subject to  $\mathbf{Ax} = \mathbf{b}$ ,  $\mathbf{x} \ge \mathbf{0}$  where m = n,  $\mathbf{c} = \mathbf{b}^t$  and  $\mathbf{A} = \mathbf{A}^t$ . Show that if there exists an  $\mathbf{x}_0$  such that  $\mathbf{Ax}_0 = \mathbf{b}$ ,  $\mathbf{x}_0 \ge \mathbf{0}$ , then  $\mathbf{x}_0$  is an optimal solution. (*Hint*: Use duality.)

[6.14] Consider the following bounded variables linear program:

- a. Solve the problem graphically in the  $(x_1, x_2)$  space.
- b. Give all optimal basic feasible partitions. (Specify sets of basic and nonbasic variables at optimality.)
- c. For the extreme point  $(x_1, x_2) = (0, 2)$ , construct the bounded variables simplex tableau and perform one iteration. Is the resulting tableau optimal?
- d. Graphically verify whether the following is true or false. Starting at the point where the slack from the second constraint and  $x_2$  are nonbasic at their lower bounds, if one introduces  $x_2$  into the basis, then the resulting basic feasible solution is optimal.
- e. Write the dual to the foregoing problem by associating a dual variable with each of the six inequality constraints.
- f. Using the graph of Part (a), compute the set of dual optimal solutions and determine why or why not the dual has alternative optimal solutions.
- g. Graphically add the constraint  $x_1 + x_2 \le 4$  to the problem. Is there a degenerate optimal dual basic solution? Is there a nondegenerate optimal dual basic solution?

[6.15] Consider the problem: Minimize cx subject to Ax = b,  $\ell \le x \le u$ , where  $\ell$  and u are finite.

- a. Give the dual.
- b. Show that the dual always possesses a feasible solution.

c. If the primal problem possesses a feasible solution, what conclusions would you reach?

[6.16] Show directly that if the primal problem: Minimize  $\mathbf{cx}$  subject to  $\mathbf{Ax} \ge \mathbf{b}$  and  $\mathbf{x} \ge \mathbf{0}$  has no feasible solutions, and if the dual problem has a feasible solution, then the dual problem is unbounded. (*Hint*: Use Farkas' Lemma. If the system  $\mathbf{Ax} \ge \mathbf{b}$  and  $\mathbf{x} \ge \mathbf{0}$  has no solution, then the system  $\mathbf{wA} \le \mathbf{0}$ ,  $\mathbf{wb} > \mathbf{0}$  has a solution.)

[6.17] Show by duality that if the problem: Minimize cx subject to Ax = b and  $x \ge 0$  has a finite optimal solution, then the new problem: Minimize cx subject to Ax = b' and  $x \ge 0$  cannot be unbounded, no matter what value the vector b' might take.

[6.18] The Sewel Manufacturing Company produces two types of reclining chairs for sale in the Northeast. Two basic types of skilled labor are involved—assembly and finishing. One unit of the top-of-the-line recliner requires 2 hours of assembly, 1 hour of finishing, and sells for a profit of \$25. A unit of the second-line recliner requires 1 hour of assembly, 1/2 hour of finishing, and sells for a profit of \$15. Currently there are 120 assembly hours and 85 finishing hours available to the company. The company is involved in labor negotiations concerning salary modifications for the coming year. Provide the company with indications of the worth of an hour of assembly worker's time and an hour of finishing worker's time.

[6.19] Use the main duality theorem to prove Farkas' Lemma. [*Hint*: Consider the following pair of primal and dual problems:

**[6.20]** Show that if a set of constraints is redundant, then the corresponding dual variables can only be specified within a constant of addition (that is, if one dual variable in the set is changed by an amount  $\theta$ , then all dual variables in the set would change by appropriate multiples of  $\theta$ ).

**[6.21]** In Figure 6.4b suppose that  $-\mathbf{c}$  is aligned along  $-\mathbf{A}_1$ . In terms of dual optimal solution values, derive the right-hand and the left-hand shadow prices with respect to perturbations in  $b_1$ ,  $b_2$ , and  $b_3$ .

**[6.22]** For the example in Exercise 1.28, what dual variable in the optimal linear programming solution will yield the equilibrium price  $p^*$ ? Interpret this using the figure of Exercise 1.28 that shows the supply-demand interaction.

[6.23] Consider a pair of primal and dual linear programs in standard form.

- a. What happens to the dual solution if the *k*th primal constraint is multiplied by a nonzero scalar  $\lambda$ ?
- b. What happens to the dual solution if a scalar multiple of one primal constraint is added to another primal constraint?
- c. What happens to the primal and dual solutions if a scalar multiple of one primal column is added to another primal column?

[6.24] Consider the problem: Maximize **cx** subject to Ax = b,  $x \ge 0$ . Let  $z_i - c_i$ ,

 $y_{ij}$ , and  $\overline{b_i}$  be the updated tableau entries at some iteration of the simplex algorithm. Indicate whether each of the following statements is true or false. Discuss.

a. 
$$y_{ij} = -\frac{\partial x_{B_i}}{\partial x_j}$$
.  
b.  $z_j - c_j = -\frac{\partial z}{\partial x_j}$ 

- c. Dual feasibility is the same as primal optimality.
- d. Performing row operations on inequality systems yields equivalent systems.
- e. Adding artificial variables to the primal serves to restrict variables that are really unrestricted in the dual.
- f. Linear programming by the simplex method is essentially a gradient search.
- g. A linear problem can be solved by the two-phase method if it can be solved by the big-M method.
- h. There is a *duality gap* (difference in optimal objective values) when both the primal and the dual programs have no feasible solutions.
- i. Converting a maximization problem to a minimization problem changes the sign of the dual variables.
- j. A linear program with some variables required to be greater than or equal to zero can always be converted into one where all variables are unrestricted, without adding any new constraints.

[6.25] Let  $\mathbf{x}^*$  be an optimal solution to the problem: Minimize  $\mathbf{cx}$  subject to  $\mathbf{a}^i \mathbf{x} = b_i$ , i = 1, ..., m,  $\mathbf{x} \ge \mathbf{0}$ . Let  $\mathbf{w}^*$  be an optimal dual solution. Show that  $\mathbf{x}^*$  is also an optimal to the problem: Minimize  $(\mathbf{c} - w_k^* \mathbf{a}^k)\mathbf{x}$  subject to  $\mathbf{a}^i \mathbf{x} = b_i$ , i = 1, ..., m,  $i \ne k, \mathbf{x} \ge \mathbf{0}$ , where  $w_k^*$  is the *k*th component of  $\mathbf{w}^*$ . Discuss.

**[6.26]** Show that discarding a redundant constraint is equivalent to setting the corresponding dual variable to zero.

**[6.27]** Two players are involved in a competitive game. One player, called the row player, has two strategies available; the other player, called the column player, has three strategies available. If the row player selects strategy *i* and the column player selects strategy *j*, the payoff to the row player is  $c_{ij}$  and the payoff to the column player is  $-c_{ij}$ . Thus, the column player loses what the row player wins and vice versa; this is a *two-person zero-sum game*. The following matrix gives the payoffs to the row player:



Let  $x_1$ ,  $x_2$ , and  $x_3$  be probabilities with which the column player will select the various strategies over many plays of the game. Thus  $x_1 + x_2 + x_3 = 1$ ,  $x_1$ ,  $x_2$ ,  $x_3 \ge 0$ . If the column player applies these probabilities to the selection of her strategy for any play of the game, consider the row player's options. If the row player selects row 1, then her expected payoff is  $2x_1 - x_2$ . If the row player selects row 2, her payoff is  $-3x_1 + 2x_2 + x_3$ . Wishing to minimize the maximum expected payoff to the row player, the column player should solve the following linear program:

Minimize z  
subject to 
$$x_1 + x_2 + x_3 = 1$$
  
 $2x_1 - x_2 \le z$   
 $-3x_1 + 2x_2 + x_3 \le z$   
 $x_1, x_2, x_3 \ge 0$   
z unrestricted.

Transposing the variable z to the left-hand-side, we get the column player's problem:

Maximize	Ζ								
subject to			$x_{l}$	+	$x_2$	+	$x_3$	=	1
	Ζ	—	$2x_{1}$	+	$x_2$		-	≥	0
	z	+	$3x_1$	_	$2x_{2}^{2}$	_	$x_3$	≥	0
			$x_1$ ,		$x_{2}^{2}$ ,		<i>x</i> ₃	$\geq$	0
			1,		2		z		unrestricted.

- a. Give the dual of this linear program.
- b. Interpret the dual problem in Part (a). (*Hint*: Consider the row player's problem.)
- c. Solve the dual problem of Part (a). (*Hint*: This problem may be solved graphically.)
- d. Use the optimal dual solution of Part (c) to compute the column player's probabilities.
- e. Interpret the complementary slackness conditions for this twoperson zero-sum game.

[6.28] The following is an optimal simplex tableau for a maximization problem having all  $\leq$  constraints:

					S	LACKS	5	
	z	$x_1$	<i>x</i> ₂	<i>x</i> ₃	<i>x</i> ₄	<i>x</i> ₅	$x_6$	RHS
z	1	0	0	0	3	0	5	$\theta$
$x_1$	0	1	1	0	2	0	1	2
<i>x</i> ₃	0	0	0	1	1	0	4	2
<i>x</i> 5	0	0	-2	0	-1	1	3	1

- a. Give the optimal solution.
- b. Give the optimal dual solution.
- c. Find  $\partial z / \partial b_1$ . Interpret this number.

- d. Find  $\partial x_1 / \partial x_6$ . Interpret this number.
- e. If you could buy an additional unit of the first resource for a cost of 5/2, would you do this? Why?
- f. Another firm wishes to purchase one unit of the third resource from you. How much is such a unit worth to you? Why?
- g. Are there any alternative optimal solutions? If not, why not? If so, give one.
- h. Find the objective value  $\theta$ .

**[6.29]** The following are the initial and current tableaux of a linear programming problem:

	Z	$x_1$	$x_2$	$x_3$	$x_4$	<i>x</i> ₅	<i>x</i> ₆	<i>x</i> ₇	RHS
Z	1	1	6	-7	a	5	0	0	0
$x_6$	0	5	-4	13	b	1	1	0	20
$x_7$	0	1	-4 -1	5	С	1	0	1	8

	Ζ	x ₁	$x_2$	$x_3$	<i>x</i> ₄	$x_5$	$x_6$	$x_7$	RHS
z	1	72/7	0	0	11/7	8/7	23/7	-50/7	60/7
<i>x</i> ₃	0	-1/7	0	1	-2/7	3/7	-1/7	4/7	12/7
<i>x</i> ₂	0	-12/7	1	0	-3/7	8/7	-5/7	13/7	4/7

a. Find a, b, and c.

b. Find  $\mathbf{B}^{-1}$ .

- c. Find  $\partial x_2 / \partial x_5$ .
- d. Find  $\partial x_3 / \partial b_2$ .
- e. Find  $\partial z / \partial x_6$ .

f. Find the complementary dual solution.

[6.30] Solve the following linear program by the dual simplex method:

[6.31] Solve the following problem by the dual simplex method:

Maximize	$-4x_1$	—	$6x_2$	_	$5x_3$		
subject to	$2x_1$		-	+	$3x_3$	$\geq$	3
•	•		$3x_2$				
	$x_1$ ,		-		$x_3$		-

[6.32] Consider the following problem:

Minimize	$3x_1$	-	$5x_2$	_	$x_3$	+	$2x_4$	-	$4x_{5}$		
subject to											
			$x_2$								
	$x_1$ ,		$x_{2}^{-}$ ,		<i>x</i> ₃ ,		$x_4$ ,		$x_5$	$\geq$	0.

a. Give the dual problem.

- b. Solve the dual problem using the artificial constraint technique.
- c. Find the primal solution from the dual solution.

[6.33] Consider the following linear programming problem:

You are told that the optimal solution is  $x_1 = 3/2$  and  $x_2 = 3/2$ . Verify this statement by duality. Describe two procedures for modifying the problem in such a way that the dual simplex method can be used. Use one of these procedures for solving the problem by the dual simplex method.

[6.34] Apply the dual simplex method to the following problem:

[6.35] Suppose that an optimal solution to the problem: Minimize  $\mathbf{cx}$  subject to  $\mathbf{Ax} \ge \mathbf{b}$ ,  $\mathbf{x} \ge \mathbf{0}$ , exists. Prove the following *complementarity theorem*.

- a. A variable is zero for all primal optimal solutions if and only if its complementary dual variable is positive for some dual optimal solution.
- b. A variable is unbounded in the primal feasible set if and only if its complementary dual variable is bounded in the dual feasible set.
- c. A variable is unbounded in the primal *optimal* set if and only if its complementary dual variable is zero for all dual feasible solutions.
- d. A variable is positive for some primal feasible solution if and only if its complementary dual variable is bounded in the dual *optimal* set.

[6.36] Consider the following problem:

P: Minimize  $2x_1 - 4x_2$ subject to  $x_1 + x_2 \ge 2$  $- x_2 \ge -5$  $x_1 - x_2 \ge 0.$ 

- a. Solve P graphically.
- b. Give the dual of P. Solve the dual graphically.
- c. Illustrate the theorem of the previous exercise for each primal and dual variable, including slacks.

[6.37] Show that the dual simplex algorithm is precisely the primal simplex algorithm applied to the dual problem. Be explicit.

**[6.38]** Show that, in the dual simplex method, if  $\overline{b}_r < 0$  and  $y_{rj} \ge 0$  for j = 1,..., n, then the dual is unbounded (and the primal is infeasible) by constructing a

suitable direction. (*Hint*: Consider  $\mathbf{w} = \mathbf{c}_B \mathbf{B}^{-1} + \lambda \mathbf{B}^r$ , where  $\mathbf{B}^r$  is the *r*th row of  $\mathbf{p}^{-1}$ .)

 $B^{-1}$ .)

**[6.39]** Given the primal basis in Equation (6.9), show that the complementary dual basis in Equation (6.10) is invertible and corresponds to the dual solution  $(w_1, ..., w_m) = \mathbf{c}_B \mathbf{B}^{-1}$ .

**[6.40]** In Section 6.5 we showed that the complementary dual basis matrix for the linear program in standard form is given by

$$\begin{bmatrix} \mathbf{B}^t & \mathbf{0} \\ \mathbf{N}^t & I_{n-m} \end{bmatrix}$$

- a. Give the complete starting dual tableau.
- b. Give the inverse of this basis matrix.
- c. Use the result of Part (b) to develop the dual tableau associated with this basis matrix.

**[6.41]** Provide the details and the justification for the lexicographic method and Bland's method discussed in Section 6.4 for preventing cycling in the dual simplex method.

**[6.42]** Apply the perturbation technique to the dual simplex method to ensure finiteness. Specifically consider the following perturbed problem:

$$\begin{array}{rcl} \text{Minimize} & (\mathbf{c} + \boldsymbol{\varepsilon}) \mathbf{x} \\ \text{subject to} & \mathbf{A} \mathbf{x} &= \mathbf{b} \\ & \mathbf{x} &\geq \mathbf{0}. \end{array}$$

where  $\boldsymbol{\varepsilon} = (\varepsilon^1, \varepsilon^2, ..., \varepsilon^n)$  is a vector formed from the powers of a positive scalar  $\varepsilon$ . Compare the derived procedure with the one produced by the lexicographic method developed in Exercise 6.41.

[6.43] Suppose that the artificial constraint technique (with slack  $x_{n+1}$ ) is utilized to find a starting dual solution. Show that if this constraint is tight at optimality and  $z_{n+1} - c_{n+1} < 0$ , then the primal problem is unbounded. Explain in detail the case when this constraint is tight at optimality, but  $z_{n+1} - c_{n+1} = 0$ . How large should M be in order to reach these conclusions? Illustrate your answer using the problem to minimize  $x_1 - x_2$  subject to  $-x_1 + x_2 \le 1$  and  $\mathbf{x} \ge \mathbf{0}$ .

[6.44] Show that the artificial constraint technique applied to the primal problem is precisely the single artificial variable technique (of Chapter 4) with the big-*M* method applied to the dual problem and vice versa. (*Hint*: Consider the dual of: minimize  $\mathbf{0}\mathbf{x}_B + (\mathbf{c}_N - \mathbf{c}_B \mathbf{B}^{-1} \mathbf{N})\mathbf{x}_N$  subject to  $\mathbf{x}_B + \mathbf{B}^{-1} \mathbf{N} \mathbf{x}_N = \mathbf{B}^{-1} \mathbf{b}$ ,  $\mathbf{x}_B$ ,  $\mathbf{x}_N \ge \mathbf{0}$ .)

[6.45] Apply the primal-dual algorithm to the following problem:

Maximize 
$$5x_1 + 2x_2 + x_3 + 4x_4 + 6x_5$$
  
subject to  $3x_1 + 5x_2 - 6x_3 + 2x_4 + 4x_5 = 25$   
 $x_1 + 2x_2 + 3x_3 - 7x_4 + 6x_5 \ge 2$   
 $9x_1 - 4x_2 + 2x_3 + 5x_4 - 2x_5 = 16$   
 $x_1, x_2, x_3, x_4, x_5 \ge 0$ .

[6.46] Solve the following problem by the primal-dual algorithm:

Minimize	$2x_1$			+	$2x_3$	 $x_4$		
subject to	$x_1$	+						8
					$3x_{3}$			
	$x_1$ ,		$x_{2}^{-},$		$x_3$ ,	$x_4$	≥	0.

[6.47] Apply the primal-dual method to the following problem:

Minimize	$8x_1$	+	$7x_{2}$	+	$4x_3$	+	$2x_4$	+	$6x_5$	+	$7x_{6}$	
subject to	$x_1$	+	$x_2^-$	+	$x_3$							= 6
				+			<i>x</i> ₄	+	$x_5$	+		= 5
	$x_{l}$					+	$x_4$					= 5
			$x_2$					+	$x_5$			
					$x_3$					+		= 2
	$x_{l}$ ,		$x_{2},$		<i>x</i> ₃ ,		$x_4$ ,		$x_{5},$		$x_6$	$\geq 0.$

[6.48] Solve the following problem by the primal-dual algorithm:

Maximize	$2x_1$	+	$6x_2$		
subject to	$x_1$	+	$\bar{x_2}$	≥	3
	$x_1$	+	$2x_{2}^{-}$	$\leq$	3
	$x_1$ ,		$x_2$	≥	0.

**[6.49]** When is the primal-dual algorithm preferred to the dual simplex algorithm and vice versa?

**[6.50]** Using the restricted (total) Phase I interpretation of the primal-dual algorithm, give the details of a lexicographic cycling prevention rule. (*Hint*: See Section 6.5.)

**[6.51]** Suppose that at the end of the restricted primal problem we have  $x_0 > 0$  and  $\mathbf{v}^* \mathbf{a}_j \le 0$  for all *j*. Using Farkas' Lemma, show that the primal problem has no feasible solution.

[6.52] Consider the following optimal tableau of a maximization problem where the constraints are of the  $\leq$  type:

						SLACKS								
	z	$x_1$	<i>x</i> ₂	<i>x</i> 3	$x_4$	<i>x</i> 5	, x ₆	<i>x</i> ₇	$x_8$	RHS				
z	1	0	0	0	2	0	2	1/10	2	$\theta$				
$x_1$	0	1	0	0	-1	0	1/2	1/5	1	2				
$x_2$	0	0	1	0	2	1	-1	0	1/2	3				
<i>x</i> ₃	0	0	0	1	-1	-2	5	-3/10	2	1				

a. Find the optimal objective value  $\theta$ .

- b. Would the solution be altered if a new activity  $x_9$  with coefficients  $(6,0,-3)^t$  in the constraints, and price of 7, were added to the problem?
- c. How large can  $b_1$  (the first constraint resource) be made without violating feasibility?

[6.53] Consider the tableau of Exercise 6.52. Suppose that we add the constraint  $2x_1 - x_2 + 2x_3 \le 2$  to the problem. Is the solution still optimal? If not, find a new optimal solution.

**[6.54]** Consider the following linear programming problem and its optimal final tableau shown below:

Maximize	$2x_1$	+	$x_2$	_	$x_3$		
subject to						$\leq$	8
	$-x_1$	+	$x_2^-$	-	$2x_3$	$\leq$	4
	$x_1$ ,		$x_{2}^{-}$ ,		<i>x</i> ₃	≥	0.

Final Tableau:

	Ζ	$x_{l}$	$x_2$	$x_3$	$x_4$	$x_5$	RHS
$\boldsymbol{z}$	1	0	3	3	2	0	16
$x_1$	0	1	2	1	1	0	8
$x_5$	0	0	3	-1	1	1	12

- a. Write the dual problem and give the optimal dual variable values from the foregoing tableau.
- b. Using sensitivity analysis, find a new optimal solution if the coefficient of  $x_2$  in the objective function is changed from 1 to 5.
- c. Suppose that the coefficient of  $x_2$  in the first constraint is changed from +2 to 1/6. Using sensitivity analysis, find a new optimal solution.
- d. Suppose that the following constraint is added to the problem:  $x_2 + 2x_3 = 3$ . Using sensitivity analysis, find the new optimal solution.
- e. If you were to choose between increasing the right-hand-side of the first and second constraints, which one would you choose? Why? What is the effect of this increase on the optimal value of the objective function?
- f. Suppose that a new activity  $x_6$  is proposed with unit return 6 and consumption vector  $\mathbf{a}_6 = (2,1)^t$ . Find a new optimal solution.

[6.55] Develop in detail the rules to conduct sensitivity analyses for the different cases in Section 6.7 using a revised simplex implementation. Solve Part (d) of Exercise 6.54 using this implementation. (*Hint*: See the end of Section 6.7.)

**[6.56]** A product is assembled from three parts that can be manufactured on two machines A and B. Neither machine can process different parts at the same time. The number of parts processed by each machine per hour are summarized below:

	MACHINE A	MACHINE B
Part 1	10	8
Part 2	16	12
Part 3	_	25

Management seeks a daily schedule (for 8 hrs/day) of the machines so that the number of assemblies is maximized. Currently the company has three machines of type A and five machines of type B.

- a. Solve the problem.
- b. If only one machine can be acquired, which type would you recommend and why?
- c. Management is contemplating the purchase of a type A machine at a cost of \$100,000. Suppose that the life of the machine is 10 years and that each year is equivalent to 2000 working hours. Would you recommend the purchase if the unit profit from each assembly is \$1? Why or why not?

**[6.57]** A farmer has 500 acres of land and wishes to determine the acreage allocated to the following three crops: wheat, corn, and soybeans. The man-days required, preparation cost, and profit per acre of the three crops are summarized below. Suppose that the maximum number of man-days available are 5000 and that the farmer has \$80,000 for preparation.

CROP	MAN-DAYS	PREPARATION COST \$	PROFIT \$
Wheat	6	100	60
Corn	8	150	100
Soybeans	10	120	80

- a. Find an optimal solution.
- b. Assuming an 8-hour work day, would it be profitable to the farmer to acquire additional help at \$3 per hour? Why or why not?
- c. Suppose that the farmer has contracted to deliver at least the equivalent of 120 acres of wheat. Use sensitivity analysis to find a new optimal solution.

**[6.58]** An airline company wishes to assign two types of its aircraft to three routes. Each aircraft can make at most two daily trips. Furthermore, 3 and 4 aircraft of types A and B are available, respectively. The capacity of type A aircraft is 140 passengers and that of type B aircraft is 100 passengers. The expected number of daily passengers on the three routes is 300, 700, and 220, respectively. The operating costs per trip on the different routes are summarized below:

	OPERATING COST FOR A GIVEN R				
AIRCRAFT TYPE	1	2	3		
Α	3000	2500	2000		
В	2400	2000	1800		

a. Find an optimal solution of the continuous linear programming problem. Does this solution make any sense? b. Using the cutting plane algorithm of Section 6.7, find an optimal integer solution.

[6.59] The tourism department of a certain country would like to decide which projects to fund during the coming year. The projects were divided into three main categories: religious, historical, and construction (hotels, roads, recreation centers, and so on). Three proposals A, B, and C for restoring religious sites are submitted, with estimated costs of \$5, \$7, and \$4 million, respectively. Four proposals D, E, F, and G for the restoration of historical sites are submitted with respective estimated costs of \$15, \$12, \$8, and \$9 million. Finally, five proposals H, I, J, K, and L for constructing new facilities are submitted. These cost \$2, \$15, \$22, \$12, and \$15 million, respectively. In order to determine the relative priority of these projects, experts from the tourism department developed a scoring model with the following scores for proposals A, B, C, D, E, F, G, H, I, J, K, L: 5, 6, 2, 7, 11, 1, 7, 2, 10, 9, 5, and 4, respectively. The department decides that at least one project of each category must be funded. Projects E and F represent a continuation of a plan that started during the previous year, and at least one of them must be funded. Furthermore, at most two historical and three construction projects can be chosen. Which projects should the tourism department fund in order to maximize the total score and not to exceed \$90 million? (*Hint*: Suppose that project j is chosen if  $x_i = 1$  and is not chosen if  $x_i$ 

= 0. First solve the continuous linear program by the bounded simplex method and then add appropriate cuts.)

[6.60] Assuming  $\mathbf{c}' = \mathbf{c}$  and  $\mathbf{b}' = \mathbf{b}$ , find the maximum allowable tolerances  $\alpha_0^*$ 

and  $\beta_0^*$  on variations in the objective coefficients and on the right-hand-sides respectively, to maintain the (optimal) basis of Exercise 6.54 as optimal. Suppose it is known that the objective coefficient for  $x_1$  can vary no more than  $\pm 30$ 

percent. How does this affect  $\alpha_0^*$ ? On the other hand, suppose it is known that the variation  $\beta_1$  in the first constraint is no more than 50 percent of the variation

 $\beta_2$  in the second constraint. How does this affect  $\beta_0^*$ ?

[6.61] Develop in detail the rules to conduct sensitivity analyses for the different cases in Section 6.7 for the bounded variables simplex algorithm. Include the case of changing bounds on variables. To illustrate, consider Example 5.6 in Section 5.2 and suppose that the column of  $x_2$  is changed from  $(1,1)^t$  to  $(-1,-1)^t$ . Update the optimal solution using sensitivity analysis on the given final tableau. Repeat assuming that the upper bound on  $x_2$  is changed from 6 to 1/2. (*Hint*: See the end of Section 6.7.)

**[6.62]** Develop the details of a dual simplex algorithm for the bounded variables simplex algorithm. Provide convergence arguments. Illustrate by using this algorithm to update the optimal solution for the sensitivity analysis instances of Exercise 6.61. (*Hint*: Choose a row of a basic variable that violates its upper or lower bound as the pivot row, and pick an appropriate pivot column where the change in the nonbasic variable upon pivoting *improves* the bound

infeasibility in this pivot row, while maintaining dual feasibility. Change this nonbasic variable until the basic variable in the current row reaches its nearer bound. Proceed with this same row if infeasibility persists, until it is resolved.)

[6.63] Consider the following algorithm known as the *Criss–Cross* or the *Self–Dual Method.* Suppose that a basic solution to the problem: Minimize { $cx : Ax = b, x \ge 0$ } is given. If this is primal feasible, proceed using the primal simplex algorithm. Similarly, if this is dual feasible, proceed using the dual simplex algorithm. Otherwise, perform the following type of iteration. If the elements in a primal infeasible row are all nonnegative, then *stop*; the primal is infeasible. If the elements in a dual infeasible column (with  $z_j - c_j \ge 0$ ) are all nonpositive,

*stop;* the dual is infeasible. Otherwise, perform a primal or dual pivot as follows. (One can alternate between primal and dual pivots.) For a primal pivot, pick a nonbasic (dual infeasible) column having  $z_i - c_i > 0$  and find a leaving

variable by performing the usual minimum ratio test, but using only the primal feasible rows. However, pivot as usual and update the entire tableau. If no such pivot is possible using *any* dual infeasible column in this manner, try a dual pivot. For a dual pivot, pick a primal infeasible row and determine a pivot column by performing the usual (dual simplex) minimum ratio test, but using only the dual feasible columns. Again, if a pivot column is available, then pivot by updating the entire tableau. If no such pivot is possible using *any* primal infeasible row in this manner, then try a primal pivot. However, if the primal pivot was already found to be unperformable, then *stop;* no (finite) optimal solution exists.

- a. Justify the three termination statements of the algorithm.
- b. Illustrate the algorithm using the slack variables as a starting basis in Example 4.3 of Section 4.2.

c. Show that the algorithm will converge finitely (barring cycling) if a constraint  $\sum_{j=1}^{n} x_j \leq M$  is added to the problem after a finite number of iterations (typically after 2(n + m) iterations), where M is arbitrarily large, and then only the primal pivots are performed until dual feasibility is achieved, whence the usual dual simplex algorithm is used.

[6.64] Consider Exercise 6.3. Suppose that the cost vector is modified in the direction (+1, -1). Using parametric analysis on the cost vector, find the sequence of optimal solutions.

**[6.65]** Prove that parametric analysis on the cost vector in a minimization problem always produces a piecewise–linear and concave function  $z(\lambda)$ .

**[6.66]** Prove that parametric analysis on the right-hand-side vector in a minimization problem always produces a piecewise-linear and convex function  $z(\lambda)$ .

[6.67] Consider the following problem:

Maximize	$2x_1$	+	$4x_{2}$	+	$5x_3$		
subject to							8
	$x_1$	_	$x_2$	+	$3x_3$	$\leq$	4
	$x_1$ ,		$x_{2}^{-}$ ,		$x_3$	$\geq$	0.

- a. Find an optimal solution.
- b. Find a new optimal solution if the cost coefficient  $c_2$  changes from 4 to -4.
- c. Determine optimal solutions as the cost coefficient  $c_2$  varies over the entire real line  $(-\infty, \infty)$ .

[6.68] Consider the following optimal tableau of a maximization problem where the constraints are of the  $\leq$  type:

					SLACKS					
	z	x _l	<i>x</i> ₂	<i>x</i> ₃	<i>x</i> ₄	$x_5$	$x_6$	<i>x</i> 7	$x_8$	RHS
Ζ	1	0	Õ	0	2	0	2	1/10	2	17
x _l	0	1	0	0	-1	0	1/2	1/5	1	3
$x_2$	0	0	1	0	2	1	-1	0	1/2	1
$x_3$	0	0	0	1	1	-2	5	-3/10	2	7

Construct the sequence of optimal solutions for  $b'_1 = b_1 - \theta$  where  $\theta$  varies between 0 and  $\infty$ .

[6.69] Consider the following problem:

Minimize	$-x_1$	+	$2x_2$	-	$2x_3$		
subject to	$x_1$	+	$x_2^-$	+	$2x_3$	$\leq$	6
	$-x_1$	+	$2x_{2}^{-}$	+	$3x_3$	$\leq$	9
	$x_1$ ,		$x_{2}^{-}$ ,		$x_3$	≥	0.

- a. Solve the problem by the simplex method.
- b. Suppose that the vector  $\mathbf{c} = (-1, 1, -2)$  is replaced by  $(-1, 1, -2) + \lambda(2, -2, 3)$  where  $\lambda$  is a real number. Find optimal solutions for all values of  $\lambda$ .

[6.70] Consider the following linear program, where  $b_1 = 2$ ,  $b_2 = 2$ , and  $b_3 = 2/3$ :

Maximize	$x_1$	+	$2x_{2}$		
subject to	$x_1$	+	$2x_{2}^{-}$	$\leq$	$b_1$
	$2x_1$	+	$x_2$	$\leq$	$b_2$
			$x_2$	$\leq$	$b_3$
	$x_1$ ,		$x_2$	≥	Ō.

- a. Solve this problem by the simplex method.
- b. Using parametric analysis, determine the right-hand and the left-hand shadow prices with respect to each of  $b_1$ ,  $b_2$ , and  $b_3$  at their respective current values.
- [6.71] Consider the following primal problem:

$$\begin{array}{rcl} \text{Minimize} & \mathbf{cx} \\ \text{subject to} & \mathbf{Ax} \geq \mathbf{b} \\ & \mathbf{x} \in X, \end{array}$$

where X is a polyhedral set. (Often the set X consists of constraints that are easy to handle.) Associated with the foregoing primal problem is the following *Lagrangian dual problem*:

 $\begin{array}{ll} \text{Maximize} & f(\mathbf{w}) \\ \text{subject to} & \mathbf{w} \ge \mathbf{0} \end{array}$ 

where  $f(\mathbf{w}) = \mathbf{w}\mathbf{b} + \min_{\mathbf{x} \in X} (\mathbf{c} - \mathbf{w}\mathbf{A})\mathbf{x}$ .

- a. Show that if  $\mathbf{x}_0$  is feasible to the primal problem, that is,  $\mathbf{A}\mathbf{x}_0 \ge \mathbf{b}$ and  $\mathbf{x}_0 \in X$ , and  $\mathbf{w}_0$  is feasible to the Lagrangian dual problem, that is,  $\mathbf{w}_0 \ge \mathbf{0}$ , then  $\mathbf{c}\mathbf{x}_0 \ge f(\mathbf{w}_0)$ .
- b. Suppose that X is nonempty and bounded and that the primal problem possesses a finite optimal solution. Show that

$$\begin{array}{ll} \min \min \mathbf{c} \mathbf{x} &= \max \min f(\mathbf{w}) \\ \mathbf{A} \mathbf{x} \geq \mathbf{b} & \mathbf{w} \geq \mathbf{0} \\ \mathbf{x} \in X \end{array}$$

[6.72] Consider the problem: Minimize  $x_1 + 2x_2$  subject to  $3x_1 + x_2 \ge 6$ ,  $-x_1 + x_2 \le 2$ ,  $x_1 + x_2 \le 8$ , and  $x_1, x_2 \ge 0$ . Let  $X = \{\mathbf{x} : -x_1 + x_2 \le 2, x_1 + x_2 \le 8, x_1, x_2 \ge 0\}$ .

- a. Formulate the Lagrangian dual problem, where *w* is the Lagrangian multiplier associated with the first constraint in the above problem.
- b. Show that  $f(w) = 6w + \min(0, 4 2w, 13 14w, 8 24w)$ . (*Hint*: Examine the second term in f(w) in Exercise 6.71 and enumerate the extreme points of X graphically.)
- c. Plot f(w) as a function of w.
- d. From Part (c) locate the optimal solution to the Lagrangian dual problem.
- e. From Part (d) find the optimal solution to the primal problem.

[6.73] Prove that if **K** is a *skew symmetric matrix* (that is,  $\mathbf{K} = -\mathbf{K}^{t}$ ), then the system

 $\mathbf{K}\mathbf{x} \ge \mathbf{0}, \qquad \mathbf{x} \ge \mathbf{0}$ 

possesses at least one solution  $\overline{\mathbf{x}}$  such that  $\mathbf{K}\overline{\mathbf{x}} + \overline{\mathbf{x}} > 0$ . (*Hint*: Apply Farkas' Lemma to the system  $\mathbf{K}\mathbf{x} \ge \mathbf{0}$ ,  $\mathbf{e}_j\mathbf{x} > 0$ . Repeat for each *j* and combine solutions by summing.)

[6.74] Apply the result of the previous problem to the system:

$$Ax - rb \ge 0, \qquad x \ge 0$$
  
-wA + rc \ge 0, 
$$w \ge 0$$
  
wb - cx \ge 0, 
$$r \ge 0.$$

- a. Use this result to derive the fundamental theorem of duality.
- b. Use this result to prove that at optimality there exists at least one pair of primal and dual optimal points with the property that if a variable in one problem is zero, then the complementary variable in the other problem is positive. This is called the *strong theorem of complementary slackness*, or the *strict complementary slackness property*.

- c. Illustrate the strong theorem of complementary slackness geometrically. (*Hint*: Consider a linear program where the objective function contours are parallel to one of the constraints and alternative optimal solutions result.)
- d. When must the solution to the strong complementary slackness theorem not occur at an extreme point? (*Hint*: Consider Part (c).)

[6.75] Consider Beale's example of cycling discussed in Chapter 4 (Example 4.11). Let P denote the problem in which the last constraint in this example is deleted.

- a. Following Example 4.11, construct a sequence of tableaux for Problem P that exhibit cycling.
- b. Write the dual D to Problem P and plot its constraints (in two dimensions). For each basic feasible solution for Problem P in the cycle of Part a, exhibit the corresponding complementary dual basis in your graphical plot.
- c. Based on geometrical observations in Part b, devise appropriate rules by which a traversal of bases in the dual problem would correspond to cycling among a sequence of bases representing a given vertex in the primal problem. Discuss how you might use this geometric insight to construct alternative examples of linear programs that exhibit the phenomenon of cycling.

# NOTES AND REFERENCES

- 1. John von Neumann is credited with having first postulated the existence of a dual linear program. His insights came through his work in game theory and economics together with a strong mathematical component. Many individuals have continued to develop and extend the basic duality theorems, notably Tucker [1960a] and A. C. Williams [1970]. Also, see Dantzig [1982] for his pioneering contributions to duality theory.
- 2. For more details on shadow prices and relationships with directional derivatives for nondifferentiable convex functions, see Akgul [1984] and Bazaraa et al. [2006]. For a related application to marginal cost pricing for an electric utility, where a closed form derivation for the dual variables is presented, see Sherali et al. [1984].
- 3. The dual simplex method was first developed by Lemke [1954].
- 4. The primal-dual algorithm was developed by Dantzig, Ford, and Fulkerson [1956]. This development was fostered out of the work of Kuhn [1955] on the assignment problem. Also, see Paparrizos et al. [2003] for recent improvements on this approach.
- 5. The cutting plane application in integer programming presented in Section 6.7 is mainly for illustration. For more up-to-date information on integer programming methods, see Schrijver [1986], Johnson et al. [1985], Crowder et al. [1983], and Nemhauser and Wolsey [1998].
- 6. The tolerance approach to sensitivity analysis presented in Section 6.7 is from Wendell [1984, 1985a, b]. Also, see Freund [1985] for sensitivity analysis involving simultaneous changes in constraint coefficients. For a

discussion on using sensitivity analyses to handle the effect of uncertainty versus incorporating uncertainty directly within models, see Higle and Wallace [2003].

- 7. The Criss-Cross algorithm presented in Exercise 6.63 is from Zionts [1969, 1974].
- 8. Exercise 6.75 uses duality to provide insights into the *geometry of cycling* as motivated by Avis et al. [2008].

This page intentionally left blank

# **SEVEN: THE DECOMPOSITION PRINCIPLE**

This chapter discusses the Dantzig–Wolfe decomposition technique and its relationships with Benders partitioning and Lagrangian relaxation techniques for dealing with large–scale and/or specially structured linear programming problems. It is not unusual in a corporate management model or in a logistics model to produce a linear program having many thousands of rows and a seemingly unlimited number of columns. In such problems, some method must be applied to convert the large problems into one or more appropriately coordinated smaller problems of manageable size. The Dantzig–Wolfe, Benders, and Lagrangian relaxation techniques, which are all equivalent for linear programming problems, and which we simply refer to as applying the *decomposition principle*, do exactly this.

Even if a linear program is of manageable size, some of its constraints might possess a special structure that permits efficient handling. In such cases, we would like to partition the linear program into one part having a general structure and another part having a special structure in a manner such that a more efficient solution method can be devised. Again, the decomposition principle can be applied to such a linear program to achieve the desired effect.

The decomposition principle is a systematic procedure for solving largescale linear programs or linear programs that contain specially structured constraints. The constraints are partitioned into two sets: general constraints (or *complicating constraints*) and constraints having a *special structure*. It will become apparent that it is not necessary for either set to have special structure, however, special structure, when available, enhances the efficiency of the procedure.

The strategy of the decomposition procedure is to operate on two separate linear programs: one over the set of general constraints and one over the set of special constraints. Information is passed back and forth between the two linear programs until an optimal solution to the original problem is achieved. The linear program over the general constraints is called the *master problem*, and the linear program over the special constraints is called the *subproblem*. The master problem passes down a continually revised set of cost coefficients (or *prices*) to the subproblem, and receives from the subproblem a new column (or columns) based on these cost coefficients. For this reason, such a procedure is also known as a *column generation method* or a *price directive algorithm*.

We shall begin by assuming that the special constraint set is bounded. Once the decomposition principle is developed for this case and we have discussed how to get started, we shall relax the boundedness assumption. We shall also extend the procedure to problems having multiple subproblems, and exhibit its relationship with other procedures.

## 7.1 THE DECOMPOSITION ALGORITHM

Consider the following linear program, where X is a polyhedral set representing specially structured constraints, A is an  $m \times n$  matrix, and b is an m-vector:

$$\begin{array}{rcl} \text{Minimize} & \mathbf{cx} \\ \text{subject to} & \mathbf{Ax} &= \mathbf{b} \\ & \mathbf{x} &\in X. \end{array}$$

To simplify the presentation, assume that X is nonempty and bounded (this assumption will be relaxed in Section 7.4). Since X is a bounded polyhedral set, then any point  $\mathbf{x} \in X$  can be represented as a convex combination of the finite number of extreme points of X. Denoting these points by  $\mathbf{x}_1, \mathbf{x}_2, ..., \mathbf{x}_t$ , any  $\mathbf{x} \in X$  can be represented as

$$\mathbf{x} = \sum_{j=1}^{t} \lambda_j \mathbf{x}_j$$
$$\sum_{j=1}^{t} \lambda_j = 1$$
$$\lambda_j \ge 0, \qquad j = 1, \dots, t.$$

Substituting for **x**, the foregoing optimization problem can be transformed into the following so-called *master problem* in the variables  $\lambda_1, \lambda_2, ..., \lambda_t$ :

Minimize 
$$\sum_{j=1}^{t} (\mathbf{c}\mathbf{x}_j)\lambda_j$$
  
subject to  $\sum_{j=1}^{t} (\mathbf{A}\mathbf{x}_j)\lambda_j = \mathbf{b}$  (7.1)

$$\sum_{j=1}^{t} \lambda_j = 1 \tag{7.2}$$

$$\lambda_j \ge 0, \qquad j = 1, \dots, t. \tag{7.3}$$

Since *t*, the number of extreme points of the set *X*, is usually very large, attempting to explicitly enumerate all the extreme points  $\mathbf{x}_1, \mathbf{x}_2, ..., \mathbf{x}_t$ , and explicitly solving this problem is an onerous task. Rather, we shall attempt to find an optimal solution to the problem (and hence to the original problem) without explicitly enumerating all the extreme points.

# **Application of the Revised Simplex Method**

Consider solving the foregoing master problem by the revised simplex method. Suppose that we have a basic feasible solution  $\lambda = (\lambda_B, \lambda_N)$ . Further suppose that the associated  $(m + 1) \times (m + 1)$  basis inverse  $\mathbf{B}^{-1}$  is known (the process of initialization is discussed in detail in Section 7.3). Denoting the dual variables corresponding to Equations (7.1) and (7.2) by w and  $\alpha$ , we get  $(\mathbf{w}, \alpha) = \hat{\mathbf{c}}_B \mathbf{B}^{-1}$ , where  $\hat{\mathbf{c}}_B$  is the cost coefficient vector of the basic variables with  $\hat{c}_j = \mathbf{c}\mathbf{x}_j$  for each basic variable  $\lambda_j$ . The basis inverse, the dual variables, the values of the basic variables, and the objective function value are displayed below, where  $\overline{\mathbf{b}} = \mathbf{B}^{-1} \begin{pmatrix} \mathbf{b} \\ 1 \end{pmatrix}$ :

BASIS INVERSE	RHS
$(\mathbf{w}, \alpha)$	$\hat{\mathbf{c}}_B \overline{\mathbf{b}}$
$\mathbf{B}^{-1}$	b

The revised simplex method proceeds by concluding that the current solution is optimal or else by deciding to increase a nonbasic variable. This is done by first calculating

$$z_{k} - \hat{c}_{k} = \underset{\substack{1 \le j \le t \\ maximum \\ 1 \le j \le t}}{\operatorname{maximum}} z_{j} - \hat{c}_{j} = \underset{1 \le j \le t}{\operatorname{maximum}} (\mathbf{w}, \alpha) \begin{bmatrix} \mathbf{A}\mathbf{x}_{j} \\ 1 \end{bmatrix} - \mathbf{c}\mathbf{x}_{j}$$

$$= \underset{\substack{1 \le j \le t \\ 1 \le j \le t}}{\operatorname{maximum}} \mathbf{w}\mathbf{A}\mathbf{x}_{j} + \alpha - \mathbf{c}\mathbf{x}_{j}.$$
(7.4)

Since  $z_j - \hat{c}_j = 0$  for basic variables, then the foregoing maximum is nonnegative. Thus, if  $z_k - \hat{c}_k = 0$ , then  $z_j - \hat{c}_j \le 0$  for all nonbasic variables and an optimal solution is at hand. On the other hand, if  $z_k - \hat{c}_k > 0$ , then the nonbasic variable  $\lambda_k$  may be increased.

Determining the index k using Equation (7.4) directly is computationally infeasible because t is usually very large and the extreme points  $\mathbf{x}_j$  corresponding to the nonbasic variables  $\lambda_j$  are not all explicitly known. Therefore, an alternative scheme must be devised. Since X is a bounded polyhedral set, the maximum of any linear objective function over this set will be achieved at one of its extreme points. Therefore,

$$\underset{1 \le j \le t}{\text{maximum}} (\mathbf{wA} - \mathbf{c})\mathbf{x}_j + \alpha = \underset{\mathbf{x} \in X}{\text{maximum}} (\mathbf{wA} - \mathbf{c})\mathbf{x} + \alpha$$

To summarize, given a basic feasible solution  $(\lambda_B, \lambda_N)$  having dual variables  $(\mathbf{w}, \alpha)$ , we solve the following linear *subproblem*, which is "easy" because of the special structure of X:

Maximize 
$$(\mathbf{wA} - \mathbf{c})\mathbf{x} + \alpha$$
  
subject to  $\mathbf{x} \in X$ .

Note that the objective function contains a constant. This is easily handled by initializing the (right-hand-side) value for z to  $\alpha$  instead of the normal value of 0. Let  $\mathbf{x}_k$  be an optimal solution to the foregoing subproblem with objective value  $z_k - \hat{c}_k$ . If  $z_k - \hat{c}_k = 0$ , then the basic feasible solution ( $\lambda_B$ ,  $\lambda_N$ ) is optimal. Otherwise, if  $z_k - \hat{c}_k > 0$ , then the variable  $\lambda_k$  enters the basis. As in the

revised simplex method, the corresponding column  $\begin{pmatrix} \mathbf{A}\mathbf{x}_k \\ 1 \end{pmatrix}$  is updated by premultiplying it by  $\mathbf{B}^{-1}$  giving  $\mathbf{y}_k = \mathbf{B}^{-1} \begin{pmatrix} \mathbf{A}\mathbf{x}_k \\ 1 \end{pmatrix}$ . Note that  $\mathbf{y}_k \leq \mathbf{0}$  cannot occur since X was assumed to be bounded, producing a bounded master problem. The updated column  $\begin{pmatrix} z_k - \hat{c}_k \\ \mathbf{y}_k \end{pmatrix}$  is adjoined to the revised simplex tableau. The variable  $\lambda_{B_r}$  leaving the basis is determined by the usual minimum ratio test. The basis inverse, dual variables, and RHS are updated by pivoting at  $y_{rk}$ . After updating, the process is repeated.

We now have all the ingredients of the decomposition algorithm, a summary of which is given below. Note that the step of solving the master program provides an improved feasible solution to the overall problem whenever a non-degenerate pivot is performed, and that the subproblem checks whether  $z_j - \hat{c}_j$ 

 $\leq 0$  for all  $\lambda_i$ , or else determines the most positive  $z_k - \hat{c}_k$ .

## Summary of the Decomposition Algorithm

## **INITIALIZATION STEP**

Find an initial basic feasible solution for the system defined by Equations (7.1), (7.2), and (7.3) (getting an initial basic feasible solution is discussed in detail in Section 7.3). Let the basis be **B** and form the following *master array* where (**w**,

 $\alpha$ ) =  $\hat{\mathbf{c}}_B \mathbf{B}^{-1}$  (recall that  $\hat{c}_j = \mathbf{c} \mathbf{x}_j$ ), and  $\overline{\mathbf{b}} = \mathbf{B}^{-1} \begin{pmatrix} \mathbf{b} \\ 1 \end{pmatrix}$ .

BASIS INVERSE	RHS
( <b>w</b> ,α)	ĉ _B b
$\mathbf{B}^{-1}$	Đ

#### MAIN STEP

1. Solve the following *subproblem*:

Maximize  $(\mathbf{wA} - \mathbf{c})\mathbf{x} + \alpha$ subject to  $\mathbf{x} \in X$ .

Let  $\mathbf{x}_k$  be an optimal basic feasible solution with objective value  $z_k - \hat{c}_k$ . If  $z_k - \hat{c}_k = 0$  stop; the basic feasible solution of the last master step is an optimal solution to the overall problem. Otherwise, go to Step 2.

2. Let 
$$\mathbf{y}_k = \mathbf{B}^{-1} \begin{bmatrix} \mathbf{A} \mathbf{x}_k \\ 1 \end{bmatrix}$$
, and adjoin the updated column  $\begin{pmatrix} z_k - \hat{c}_k \\ \mathbf{y}_k \end{pmatrix}$  to the

master array. Pivot at  $y_{rk}$  where the index r is determined as follows:

$$\frac{\overline{b}_r}{y_{rk}} = \min_{1 \le i \le m+1} \left\{ \frac{\overline{b}_i}{y_{ik}} : y_{ik} > 0 \right\}.$$

This updates the dual variables, the basis inverse, and the righthand-side. Repeat Step 1 using the resulting updated master array.

## Some Remarks on the Decomposition Algorithm

- 1. Note that the foregoing algorithm is a direct implementation of the revised simplex method, except that the calculation of  $z_k \hat{c}_k$  is performed by solving a subproblem. Therefore, the algorithm converges in a finite number of iterations, provided that a cycling prevention rule is used in both the master step and the subproblem in the presence of degeneracy.
- 2. At each iteration, the master step provides (at a nondegenerate pivot step) a new improved basic feasible solution for the system given by Equations (7.1), (7.2), and (7.3) by introducing the nonbasic variable  $\lambda_k$  that is generated by the subproblem. At each iteration, the subproblem provides an extreme point  $\mathbf{x}_k$ , which corresponds to an updated

column  $\begin{bmatrix} z_k - \hat{c}_k \\ \mathbf{y}_k \end{bmatrix}$ , and hence, as pointed out previously, this proce-

dure is sometimes referred to as a column generation method.

- 3. At each iteration, a different dual vector is passed from the master step to the subproblem. Rather than solving the subproblem anew at each iteration, the optimal basis of the last iteration could be utilized by modifying the cost row.
- 4. At each iteration, the subproblem need not be completely optimized. It is only necessary that the current extreme point  $\mathbf{x}_k$  satisfies  $z_k - \hat{c}_k = (\mathbf{w}\mathbf{A} - \mathbf{c})\mathbf{x}_k + \alpha > 0$ . In this case,  $\lambda_k$  is a candidate to enter the basis of the master problem.
- 5. If the master constraints are of the inequality type, then we must check the  $z_j \hat{c}_j$  for nonbasic slack variables in addition to solving the subproblem. For a master constraint *i* of the  $\leq$  type having an associated slack variable  $s_i$ , we get

$$z_{s_i} - c_{s_i} = (\mathbf{w}, \alpha) \begin{pmatrix} \mathbf{e}_i \\ 0 \end{pmatrix} - 0 = w_i.$$

Thus, for a minimization problem, a slack variable associated with a  $\leq$  constraint is eligible to enter the basis if  $w_i > 0$ . (Note that the entry criterion is  $w_i < 0$  for constraints of the  $\geq$  type.)

It should be clear that if there are other variable columns that are explicitly maintained in the master problem in addition to the  $\lambda$ -variable columns or the slack columns, then like the latter, these columns also may be priced using the simplex multiplier vector (**w**,  $\alpha$ ) in the usual manner in order to test for their eligibility to enter the basis. (See Exercise 7.20.)

6. Assume that the original linear program is feasible and that A is  $m \times n$  of rank m, so that the master problem has basic feasible solutions with bases of size  $(m + 1) \times (m + 1)$ . Since there are m linearly independent constraints  $A\mathbf{x} = \mathbf{b}$  binding at every feasible solution, we are searching for an optimum over some p = (n - m) dimensional subset of X. Hence, at an optimal extreme point solution  $\mathbf{x}^*$  to the original linear program, (at least) some p linearly independent constraints defining X must be binding. Consequently,  $\mathbf{x}^*$  lies on (at most) some (n - p) = m dimensional face of X. From the discussion of Chapter 2 it follows that since this face is itself (at most) an m-dimensional polytope with its vertices being a subset of the vertices of X, we can manage to represent  $\mathbf{x}^*$  using at most (m + 1) vertices of X. Hence, we will need at most (m + 1) positive  $\lambda$ -variables at

of X. Hence, we will need at most (m + 1) positive  $\lambda$ -variables at optimality. This of course concurs with the size of the master problem basis.

On this (at most) m dimensional face of X, there may be several ways of representing  $\mathbf{x}^*$  in terms of at most (m + 1) extreme points of X. Computationally, it so turns out that one can usually achieve a convex combination of a set of extreme points of X that brings the resulting solution to within 1–5 percent of optimality fairly quickly. However, it has been observed on many classes of problems that the tail-end convergence rate in obtaining a more exact representation for an optimal solution can be very slow. (The algorithm need not produce an extreme point optimal solution for the original problem when alternative optima exist.) Hence, in practice, the procedure is frequently terminated once it comes to within 1-5 percent of optimality. The next discussion provides a useful construct for implementing such a termination criterion. In addition, Exercises 7.42 and 7.43 describe certain stabilized column generation implementation techniques to improve the convergence behavior of the Dantzig-Wolfe decomposition method in particular, and of column generation procedures in general (also, see the Notes and References section).

#### **Calculation and Use of Lower Bounds**

Recall that the decomposition algorithm stops when maximum  $z_j - \hat{c}_j = 0$ . Because of the enormous number of variables  $(\lambda_1, \lambda_2, ..., \lambda_r)$ , continuing the computations until this condition is satisfied may be exceedingly time-consuming for large problems.

We shall develop a lower bound on the objective value for any feasible solution to the overall problem, and hence, a lower bound on the optimal objective value. Since the decomposition algorithm generates feasible points having nonworsening objective values via the master problem, we have a sequence of nonincreasing upper bounds. Hence, we may stop when the difference between the objective value of the current feasible point and the available lower bound is within an acceptable tolerance. This may not give the true optimal solution, but will guarantee a good feasible solution, within any desired accuracy from the optimum. Consider the following subproblem:

> Maximize  $(\mathbf{wA} - \mathbf{c})\mathbf{x} + \alpha$ subject to  $\mathbf{x} \in X$ ,

where **w** is the dual vector passed from the master step. Let the optimal objective value of the foregoing subproblem be  $z_k - \hat{c}_k$ . Now, let **x** be any feasible solution to the overall problem, that is,  $\mathbf{A}\mathbf{x} = \mathbf{b}$  and  $\mathbf{x} \in X$ . By the definition of  $z_k - \hat{c}_k$ , and because  $\mathbf{x} \in X$ , we have

$$(\mathbf{wA} - \mathbf{c})\mathbf{x} + \alpha \leq (z_k - \hat{c}_k).$$

Noting that Ax = b, this inequality implies that

$$\mathbf{c}\mathbf{x} \ge \mathbf{w}\mathbf{A}\mathbf{x} - (z_k - \hat{c}_k) + \alpha = \mathbf{w}\mathbf{b} + \alpha - (z_k - \hat{c}_k) = \hat{\mathbf{c}}_B\mathbf{b} - (z_k - \hat{c}_k).$$

Since this is true for each  $\mathbf{x} \in X$  with  $A\mathbf{x} = \mathbf{b}$ , then

$$\underset{\substack{\mathbf{A}\mathbf{x}=\mathbf{b}\\\mathbf{x}\in\mathcal{X}}}{\text{minimum}} \mathbf{c}\mathbf{x} \ge \hat{\mathbf{c}}_B \mathbf{\overline{b}} - (z_k - \hat{c}_k).$$

In other words,  $\hat{\mathbf{c}}_B \overline{\mathbf{b}} - (z_k - \hat{c}_k)$  is a lower bound on the optimal objective value for the overall problem. Note that  $\hat{\mathbf{c}}_B \overline{\mathbf{b}}$  is the current best upper bound. However, the lower bounds thus generated need not be monotone and we need to maintain the best (greatest) lower bound.

## 7.2 NUMERICAL EXAMPLE

Consider the following problem:

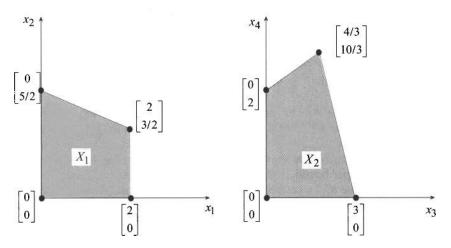
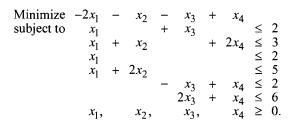


Figure 7.1. Representation of X by two sets.



Note that the third and fourth constraints involve only  $x_1$  and  $x_2$ , whereas the fifth and sixth constraints involve only  $x_3$  and  $x_4$  (we shall have more to say about this special structure later). If we let *X* consist of the last four constraints in addition to the nonnegativity restrictions, then minimizing a linear function over *X* becomes a simple process, since the subproblem can be decomposed into two subproblems. Therefore, we shall handle the first two constraints as  $\mathbf{Ax} \leq \mathbf{b}$ , where  $\mathbf{A} = \begin{bmatrix} 1 & 0 & 1 & 0 \\ 1 & 1 & 0 & 2 \end{bmatrix}$ ,  $\mathbf{b} = \begin{bmatrix} 2 \\ 3 \end{bmatrix}$ , and the remaining constraints as  $\mathbf{x} \in X$ . Note that any point  $(x_1, x_2, x_3, x_4)$  in *X* must have its first two components and its last two components in the respective sets  $X_1$  and  $X_2$  that are depicted in Figure 7.1.

### **Initialization Step**

The problem is reformulated as follows, where  $\mathbf{x}_1, \mathbf{x}_2, ..., \mathbf{x}_t$ , are the extreme points of X,  $\hat{c}_j = \mathbf{c}\mathbf{x}_j$  for j = 1, ..., t, and  $\mathbf{s} \ge \mathbf{0}$  is the slack vector:

Minimize 
$$\sum_{j=1}^{t} \hat{c}_{j} \lambda_{j}$$
  
subject to 
$$\sum_{j=1}^{t} (\mathbf{A}\mathbf{x}_{j}) \lambda_{j} + \mathbf{s} = \mathbf{b}$$
$$\sum_{j=1}^{t} \lambda_{j} = 1$$
$$\lambda_{j} \ge 0, \qquad j = 1, ..., t$$
$$\mathbf{s} \ge \mathbf{0}.$$

Let the starting basis consist of s and  $\lambda_1$  where  $\mathbf{x}_1 = (0, 0, 0, 0)$  is an extreme point of X with  $\mathbf{c}\mathbf{x}_1 = 0$ . Therefore,

$$\mathbf{B} = \begin{bmatrix} 1 & 0 & 0 \\ 0 & 1 & 0 \\ 0 & 0 & 1 \end{bmatrix}.$$

The vector  $(\mathbf{w}, \alpha) = \hat{\mathbf{c}}_B \mathbf{B}^{-1} = \mathbf{0}\mathbf{B}^{-1} = \mathbf{0}$ , and  $\overline{\mathbf{b}} = \mathbf{B}^{-1} \begin{bmatrix} \mathbf{b} \\ 1 \end{bmatrix} = \begin{bmatrix} \mathbf{b} \\ 1 \end{bmatrix}$ . This gives the following tableau, where the first three columns give  $(w_1, w_2, \alpha)$  in row 0 and  $\mathbf{B}^{-1}$  in the remaining rows:

BASIS INVERSE RHS										
Z	0	0	0	0						
<i>s</i> 1	1	0	0	2						
<i>s</i> ₂	0	1	0	3						
$\lambda_{l}$	0	0	1	1						

# **Iteration** 1

## **SUBPROBLEM**

Solve the following subproblem:

Maximize  $(\mathbf{wA} - \mathbf{c})\mathbf{x} + \alpha$ subject to  $\mathbf{x} \in X$ .

Here,  $(w_1, w_2) = (0, 0)$  from the foregoing array. Therefore, the subproblem is as follows:

Maximize  $2x_1 + x_2 + x_3 - x_4 + 0$ subject to  $\mathbf{x} \in X$ .

This problem is separable in the vectors  $(x_1, x_2)$  and  $(x_3, x_4)$  and can be solved geometrically. Using Figure 7.1, it is easily verified that the optimal solution is  $\mathbf{x}_2 = (2,3/2,3,0)$  with objective value  $z_2 - \hat{c}_2 = 17/2$ . Since  $z_2 - \hat{c}_2 = 17/2 > 0$ ,

then  $\lambda_2$  corresponding to  $\mathbf{x}_2$  is introduced into the basis. The lower bound equals  $\hat{\mathbf{c}}_B \overline{\mathbf{b}} - (z_2 - \hat{c}_2) = 0 - 17/2$ . Recall that the best objective value so far is 0.

# MASTER STEP

 $z_2 - \hat{c}_2 = 17/2$ , and

$$\mathbf{A}\mathbf{x}_{2} = \begin{bmatrix} 1 & 0 & 1 & 0 \\ 1 & 1 & 0 & 2 \end{bmatrix} \begin{bmatrix} 2 \\ 3/2 \\ 3 \\ 0 \end{bmatrix} = \begin{bmatrix} 5 \\ 7/2 \end{bmatrix}.$$

Accordingly,

$$\begin{bmatrix} \mathbf{A}\mathbf{x}_2\\ \mathbf{1} \end{bmatrix} = \begin{bmatrix} 5\\ 7/2\\ \mathbf{1} \end{bmatrix}$$

is updated by premultiplying by  $\mathbf{B}^{-1}$ . This yields

$$\mathbf{y}_2 = \mathbf{B}^{-1} \begin{bmatrix} 5\\7/2\\1 \end{bmatrix} = \mathbf{I} \begin{bmatrix} 5\\7/2\\1 \end{bmatrix} = \begin{bmatrix} 5\\7/2\\1 \end{bmatrix}.$$

We therefore insert the column

$$\begin{bmatrix} z_2 - \hat{c}_2 \\ \mathbf{y}_2 \end{bmatrix} = \begin{bmatrix} 17/2 \\ 5 \\ 7/2 \\ 1 \end{bmatrix}$$

into the foregoing array and pivot. This leads to the following two tableaux (the  $\lambda_2$  column is not displayed after pivoting):

	BA	SIS INV	VERSE	RH	IS	$\lambda_2$
z	0	0	0	0		17/2
<i>s</i> ₁	1	0	0	2		(5)
<i>s</i> ₂	0	1	0	3		7/2
$\frac{s_2}{\lambda_1}$	0	0	1	1		1
z $\lambda_2$ $s_2$ $\lambda_1$	BA -17/ 1 -7/ -1	/5	VERSE 0 0 1 0	0 0 0 1	RHS -17/5 2/5 8/5 3/5	

The best-known feasible solution to the overall problem is given by

### **The Decomposition Principle**

$$\mathbf{x} = \lambda_1 \mathbf{x}_1 + \lambda_2 \mathbf{x}_2 = (3/5)(0,0,0,0) + (2/5)(2,3/2,3,0) = (4/5,3/5,6/5,0).$$

The current objective value is -17/5. Also,  $(w_1, w_2, \alpha) = (-17/10, 0, 0)$ .

## **Iteration 2**

Since  $w_1 < 0$ ,  $s_1$  is not eligible to enter the basis.

## **SUBPROBLEM**

Solve the following problem:

Maximize 
$$(\mathbf{wA} - \mathbf{c})\mathbf{x} + \alpha$$
  
subject to  $\mathbf{x} \in X$ ,

where

$$\mathbf{wA} - \mathbf{c} = (-17/10, 0) \begin{bmatrix} 1 & 0 & 1 & 0 \\ 1 & 1 & 0 & 2 \end{bmatrix} - (-2, -1, -1, 1) = (3/10, 1, -7/10, -1).$$

Therefore, the subproblem is as follows:

Maximize 
$$(3/10)x_1 + x_2 - (7/10)x_3 - x_4 + 0$$
  
subject to  $\mathbf{x} \in X$ .

This problem decomposes into two problems involving  $(x_1, x_2)$  and  $(x_3, x_4)$ . Using Figure 7.1, the optimal solution is  $\mathbf{x}_3 = (0, 5/2, 0, 0)$  with objective value  $z_3 - \hat{c}_3 = 5/2$ . Since  $z_3 - \hat{c}_3 > 0$ , then  $\lambda_3$  is introduced into the basis.

The lower bound is  $\hat{\mathbf{c}}_B \overline{\mathbf{b}} - (z_3 - \hat{c}_3) = -17/5 - 5/2 = -5.9$ . (Recall that the best–known objective value so far is -3.4.)

### MASTER STEP

 $z_3 - \hat{c}_3 = 5/2$ , and

$$\mathbf{A}\mathbf{x}_{3} = \begin{bmatrix} 1 & 0 & 1 & 0 \\ 1 & 1 & 0 & 2 \end{bmatrix} \begin{bmatrix} 0 \\ 5/2 \\ 0 \\ 0 \end{bmatrix} = \begin{bmatrix} 0 \\ 5/2 \end{bmatrix},$$
$$\mathbf{y}_{3} = \mathbf{B}^{-1} \begin{bmatrix} \mathbf{A}\mathbf{x}_{3} \\ 1 \end{bmatrix} = \begin{bmatrix} 1/5 & 0 & 0 \\ -7/10 & 1 & 0 \\ -1/5 & 0 & 1 \end{bmatrix} \begin{bmatrix} 0 \\ 5/2 \\ 1 \end{bmatrix} = \begin{bmatrix} 0 \\ 5/2 \\ 1 \end{bmatrix}.$$

We therefore insert the column  $\begin{bmatrix} z_3 - \hat{c}_3 \\ \mathbf{y}_3 \end{bmatrix}$  into the foregoing array and pivot. This leads to the following two tableaux (the  $\lambda_3$  column is not displayed after pivoting):

	BASIS	INVE	ERSE	RHS	$\lambda_3$
z	-17/10	0	0	-17/5	5/2
$\lambda_2$	1/5	0	0	2/5	0
<i>s</i> ₂	-7/10	1	0	8/5	5/2
$\lambda_1$	-1/5	0	1	3/5	
	DACIC	DD7	CDCC	DUG	

	BAS	515 IN	VERSE	RHS
z	-6/5	0	-5/2	-49/10
$\lambda_2$	1/5	0	0	2/5
s ₂	-1/5	1	-5/2	1/10
$\lambda_3$	-1/5	0	1	3/5

The best-known feasible solution to the overall problem is given by

$$\mathbf{x} = \lambda_2 \mathbf{x}_2 + \lambda_3 \mathbf{x}_3$$
  
= (2/5)(2,3/2,3,0) + (3/5)(0,5/2,0,0) = (4/5,21/10,6/5,0).

The current objective value is -4.9. Also,  $(w_1, w_2, \alpha) = (-6/5, 0, -5/2)$ .

### **Iteration 3**

Since  $w_1 < 0$ ,  $s_1$  is not eligible to enter the basis.

## **SUBPROBLEM**

Solve the following subproblem:

Maximize 
$$(\mathbf{wA} - \mathbf{c})\mathbf{x} + \alpha$$
  
subject to  $\mathbf{x} \in X$ ,

where

$$\mathbf{wA} - \mathbf{c} = (-6/5, 0) \begin{bmatrix} 1 & 0 & 1 & 0 \\ 1 & 1 & 0 & 2 \end{bmatrix} - (-2, -1, -1, 1) = (4/5, 1, -1/5, -1).$$

Therefore, the subproblem is as follows:

Maximize 
$$(4/5)x_1 + x_2 - (1/5)x_3 - x_4 - 5/2$$
  
subject to  $\mathbf{x} \in X$ .

Using Figure 7. 1, the optimal solution is  $\mathbf{x}_4 = (2,3/2,0,0)$  with objective value  $z_4 - \hat{c}_4 = 3/5$ , and so,  $\lambda_4$  is introduced into the basis.

#### **The Decomposition Principle**

The lower bound is given by  $\hat{c}_B \overline{b} - (z_4 - \hat{c}_4) = -49/10 - 3/5 = -5.5$ . Recall that the best-known objective value so far is -4.9. If we were interested only in an approximate solution, we could have stopped here with the feasible solution  $\mathbf{x} = (4/5, 21/10, 6/5, 0)$ , whose objective value is -4.9.

## MASTER STEP

 $z_4 - \hat{c}_4 = 3/5$ , and

$$\mathbf{A}\mathbf{x}_{4} = \begin{bmatrix} 1 & 0 & 1 & 0 \\ 1 & 1 & 0 & 2 \end{bmatrix} \begin{bmatrix} 2 \\ 3/2 \\ 0 \\ 0 \end{bmatrix} = \begin{bmatrix} 2 \\ 7/2 \end{bmatrix}$$

The updated column  $y_4$  is given by

$$\mathbf{y}_{4} = \mathbf{B}^{-1} \begin{bmatrix} \mathbf{A} \mathbf{x}_{4} \\ \mathbf{l} \end{bmatrix} = \begin{bmatrix} 1/5 & 0 & 0 \\ -1/5 & 1 & -5/2 \\ -1/5 & 0 & 1 \end{bmatrix} \begin{bmatrix} 2 \\ 7/2 \\ \mathbf{l} \end{bmatrix} = \begin{bmatrix} 2/5 \\ 3/5 \\ 3/5 \end{bmatrix}$$

We therefore insert the column  $\begin{pmatrix} z_4 - \hat{c}_4 \\ y_4 \end{pmatrix}$  in the foregoing array and pivot. This leads to the following two tableaux (the  $\lambda_4$  column is not displayed after pivoting):

	BASIS	BASIS INVERSE					$\lambda_4$
z	-6/5	0	-5/2	2 -	49/1	0	3/5
$\lambda_2$	1/5	0	0		2/5		2/5
$\lambda_2$ $s_2$	-1/5	1	-5/2	2   1	1/10		3/5
$\overline{\lambda_3}$	-1/5	0	1		3/5		3/5
		BASI	s inv	<b>ERSE</b>		RHS	
Z	-1		-1	(	)	-5	
$\lambda_2$	1/3	-2	2/3	5/3	3	1/3	
$\lambda_2$ $\lambda_4$ $\lambda_3$	-1/3	5	5/3	-25/6	5	1/6	
$\lambda_3$	0		-1	7/2	2	1/2	

The best-known feasible solution to the overall problem is given by

$$\mathbf{x} = \lambda_2 \mathbf{x}_2 + \lambda_3 \mathbf{x}_3 + \lambda_4 \mathbf{x}_4$$
  
= (1/3)(2,3/2,3,0) + (1/2)(0,5/2,0,0) + (1/6)(2,3/2,0,0) = (1,2,1,0).

The objective value is -5. Also,  $(w_1, w_2, \alpha) = (-1, -1, 0)$ .

#### **Iteration 4**

Since  $w_1 < 0$  and  $w_2 < 0$ , neither  $s_1$  nor  $s_2$  is eligible to enter the basis.

### **SUBPROBLEM**

Solve the following subproblem:

Maximize 
$$(\mathbf{wA} - \mathbf{c})\mathbf{x} + \alpha$$
  
subject to  $\mathbf{x} \in X$ ,

where

$$\mathbf{wA} - \mathbf{c} = (-1, -1) \begin{bmatrix} 1 & 0 & 1 & 0 \\ 1 & 1 & 0 & 2 \end{bmatrix} - (-2, -1, -1, 1) = (0, 0, 0, -3).$$

Therefore, the subproblem is as follows:

Maximize 
$$0x_1 + 0x_2 + 0x_3 - 3x_4 + 0$$
  
subject to  $\mathbf{x} \in X$ .

Using Figure 7.1, an optimal solution is  $\mathbf{x}_5 = (0,0,0,0)$  with objective value  $z_5 - \hat{c}_5 = 0$ , which is the termination criterion. Also, note that the lower bound is  $\hat{\mathbf{c}}_B \mathbf{\overline{b}} - (z_5 - \hat{c}_5) = -5 - 0 = -5$ , which is equal to the best (and therefore optimal) solution value known so far.

To summarize, the optimal solution is given by  $(x_1, x_2, x_3, x_4) = (1,2,1,0)$  with objective value -5. The progress of the lower bounds and the objective values for the primal feasible solutions generated by the decomposition algorithm is shown in Figure 7.2. Optimality is reached at Iteration 4. If we were interested in an approximate solution, we could have stopped at Iteration 3, for example, since we have a feasible solution with an objective value equal to -4.9, and meanwhile are assured (by the lower bound) that there exists no feasible solution having an objective value less than -5.5.

The optimal solution  $(x_1, x_2, x_3, x_4) = (1, 2, 1, 0)$  is shown in Figure 7.3 in the two sets  $X_1$  and  $X_2$ . Note that (1, 2) is not an extreme point of  $X_1$  and (1, 0) is not an extreme point of  $X_2$ . Note, however, that we can map the master constraints

$$\begin{array}{cccc} x_1 & + x_3 & \leq 2 \\ x_1 + x_2 & + 2x_4 \leq 3 \end{array}$$

into the  $(x_1, x_2)$  space by substituting  $x_3 = 1$  and  $x_4 = 0$ . This leads to the two restrictions  $x_1 \le 1$  and  $x_1 + x_2 \le 3$ , which are shown in Figure 7.3. We see that (1, 2) is an extreme point of  $X_1$  intersected with these two additional constraints. Similarly, in the  $(x_3, x_4)$  space, by substituting the values  $x_1 = 1$  and  $x_2 = 2$ , the master constraints reduce to  $x_3 \le 1$  and  $2x_4 \le 0$ . Again, (1, 0) is an extreme point of  $X_2$  intersected with these additional constraints. It is worthwhile

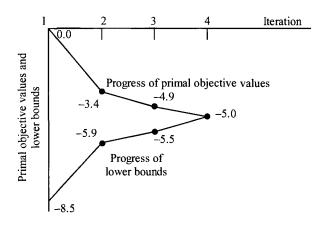


Figure 7.2. Progress of the primal objective values and the lower bounds.

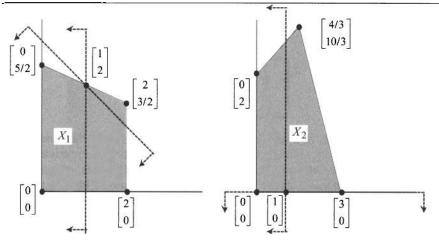


Figure 7.3. Illustration of the optimal solution.

noting that the decomposition algorithm may not provide an optimal extreme point of the overall problem if alternative optima exist. The reader may refer to Exercise 7.13.

# 7.3 GETTING STARTED

In this section, we describe a method for obtaining a starting basic feasible solution for the master problem using artificial variables, if necessary. These artificial variables are eliminated by the use of Phase I or by the big-M method. If there is a positive artificial variable at termination, then the overall problem has no feasible solution.

# **Inequality Constraints**

Consider the following problem:

Minimize 
$$\sum_{j=1}^{t} (\mathbf{c}\mathbf{x}_{j})\lambda_{j}$$
  
subject to 
$$\sum_{j=1}^{t} (\mathbf{A}\mathbf{x}_{j})\lambda_{j} \leq \mathbf{b}$$
$$\sum_{j=1}^{t} \lambda_{j} = 1$$
$$\lambda_{j} \geq 0, \quad j = 1, ..., t.$$

If there is a convenient  $\mathbf{x}_1 \in X$  with  $A\mathbf{x}_1 \leq \mathbf{b}$ , then the following basis is at hand, where the identity corresponds to the slack vector  $\mathbf{s} \geq \mathbf{0}$ :

$$\mathbf{B} = \begin{bmatrix} \mathbf{I} & | & \mathbf{A}\mathbf{x}_1 \\ \mathbf{0} & | & \mathbf{1} \end{bmatrix}, \qquad \mathbf{B}^{-1} = \begin{bmatrix} \mathbf{I} & | & -\mathbf{A}\mathbf{x}_1 \\ \mathbf{0} & | & \mathbf{1} \end{bmatrix}.$$

The initial array is given by the following tableau:

BASIS INVERSERHSz0 $\mathbf{cx}_1$  $\mathbf{cx}_1$ s $\mathbf{I}$  $-\mathbf{Ax}_1$  $\mathbf{b}$  $-\mathbf{Ax}_1$  $\lambda_1$ 011

Now, suppose that there is no obvious  $\mathbf{x} \in X$  with  $A\mathbf{x} \leq \mathbf{b}$ . In this case, after converting the master problem to equality form by adding appropriate slack variables, the constraints are manipulated so that the RHS values are nonnegative. Then artificial variables are added, as needed, to create an identity matrix. This identity matrix constitutes the starting basis. The two-phase or big-M methods can be used to drive the artificial variables out of the basis.

## **Equality Constraints**

In this case, m + 1 artificial variables can be introduced to form the initial basis, and the two-phase or the big-M method can then be applied.

# 7.4 THE CASE OF AN UNBOUNDED REGION X

For an unbounded set X, the decomposition algorithm must be slightly modified. In this case, points in X can no longer be represented only as a convex combination of the extreme points, but rather as a convex combination of the extreme points plus a nonnegative linear combination of the extreme directions. In other words,  $\mathbf{x} \in X$  if and only if

$$\mathbf{x} = \sum_{j=1}^{t} \lambda_j \mathbf{x}_j + \sum_{j=1}^{\ell} \mu_j \mathbf{d}_j$$
$$\sum_{j=1}^{t} \lambda_j = 1$$
$$\lambda_j \ge 0, \qquad j = 1, \dots, t$$
$$\mu_j \ge 0, \qquad j = 1, \dots, \ell,$$

where  $\mathbf{x}_1, \mathbf{x}_2, ..., \mathbf{x}_t$ , are the extreme points of X, and  $\mathbf{d}_1, \mathbf{d}_2, ..., \mathbf{d}_\ell$  are the extreme directions of X. The primal problem can be transformed into a so-called *master* problem in the variables  $\lambda_1, \lambda_2, ..., \lambda_t$  and  $\mu_1, \mu_2, ..., \mu_\ell$  as follows:

Minimize 
$$\sum_{j=1}^{l} (\mathbf{cx}_j) \lambda_j + \sum_{j=1}^{\ell} (\mathbf{cd}_j) \mu_j$$
  
subject to  $\sum_{j=1}^{l} (\mathbf{Ax}_j) \lambda_j + \sum_{j=1}^{\ell} (\mathbf{Ad}_j) \mu_j = \mathbf{b}$  (7.5)

$$\sum_{j=1}^{l} \lambda_j = 1 \qquad (7.6)$$
$$\lambda_j \ge 0, \quad j = 1, ..., t$$
$$\mu_j \ge 0, \quad j = 1, ..., \ell.$$

Because t and  $\ell$  are usually very large, we shall attempt to solve the foregoing problem by the revised simplex method. Suppose that we have a basic feasible solution for the foregoing system with basis **B**, and let **w** and  $\alpha$  be the dual variables corresponding to Constraints (7.5) and (7.6), respectively. Hence,  $\mathbf{B}^{-1}$ ,  $(\mathbf{w}, \alpha) = \hat{\mathbf{c}}_B \mathbf{B}^{-1}(\hat{\mathbf{c}}_B$  is the vector of cost coefficients for the basic variables), and  $\overline{\mathbf{b}} = \mathbf{B}^{-1} \begin{pmatrix} \mathbf{b} \\ 1 \end{pmatrix}$  are known, and are displayed below:

BASIS INVERSE	RHS
$(\mathbf{w}, \alpha)$	ĉ _₿ b
$\mathbf{B}^{-1}$	b

Recall that the current solution is optimal to the overall problem if  $z_j - \hat{c}_j \le 0$ for each variable. In particular, the following conditions must hold at optimality:

$$\lambda_j \text{ nonbasic} \Rightarrow 0 \ge z_j - \hat{c}_j = (\mathbf{w}, \alpha) \begin{pmatrix} \mathbf{A} \mathbf{x}_j \\ 1 \end{pmatrix} - \mathbf{c} \mathbf{x}_j = \mathbf{w} \mathbf{A} \mathbf{x}_j + \alpha - \mathbf{c} \mathbf{x}_j$$
(7.7)

$$\mu_j \text{ nonbasic} \Rightarrow 0 \ge z_j - \hat{c}_j = (\mathbf{w}, \alpha) \begin{pmatrix} \mathbf{Ad}_j \\ 0 \end{pmatrix} - \mathbf{cd}_j = \mathbf{w}\mathbf{Ad}_j - \mathbf{cd}_j.$$
 (7.8)

Since the number of nonbasic variables is very large, checking Conditions (7.7) and (7.8) by generating the corresponding extreme points and directions is computationally intractable. However, we may determine whether or not these conditions hold by solving the following *subproblem*. More importantly, as this subproblem is solved, we shall see that if the Conditions (7.7) or (7.8) do not hold, then a nonbasic variable having a positive  $z_k - \hat{c}_k$ , and hence eligible to enter the basis, will be found.

Maximize 
$$(\mathbf{wA} - \mathbf{c})\mathbf{x} + \alpha$$
  
subject to  $\mathbf{x} \in X$ .

First, suppose that the optimal objective value for this subproblem is unbounded. Recall that when this occurs, an extreme direction  $\mathbf{d}_k$  is found such that  $(\mathbf{wA} - \mathbf{c})\mathbf{d}_k > 0$ . This means that Condition (7.8) is violated. Moreover,  $z_k - \hat{c}_k$ =  $(\mathbf{wA} - \mathbf{c})\mathbf{d}_k > 0$  and  $\mu_k$  is eligible to enter the basis. In this case,  $\begin{pmatrix} \mathbf{Ad}_k \\ 0 \end{pmatrix}$  is updated by premultiplying by  $\mathbf{B}^{-1}$ , and the resulting column  $\begin{pmatrix} z_k - \hat{c}_k \\ \mathbf{y}_k \end{pmatrix}$  is inserted in the foregoing array and the revised simplex method is continued.

Next, consider the case where the optimal solution value is bounded. A necessary and sufficient condition for boundedness is that  $(\mathbf{wA} - \mathbf{c})\mathbf{d}_j \leq 0$  for all extreme directions, and so, Condition (7.8) holds true. Now, we check whether Condition (7.7) holds true. Let  $\mathbf{x}_k$  be an optimal extreme point and consider the optimal objective value,  $z_k - \hat{c}_k$ , to the subproblem. If  $z_k - \hat{c}_k \leq 0$ , then by the optimality of  $\mathbf{x}_k$ , for each extreme point  $\mathbf{x}_i$  of X, we have

$$(\mathbf{w}\mathbf{A} - \mathbf{c})\mathbf{x}_{j} + \alpha \leq (\mathbf{w}\mathbf{A} - \mathbf{c})\mathbf{x}_{k} + \alpha = z_{k} - \hat{c}_{k} \leq 0,$$

and hence, Condition (7.7) holds true and we stop with an optimal solution to the overall problem. If, on the other hand,  $z_k - \hat{c}_k > 0$ , then  $\lambda_k$  is introduced into the basis. This is done by inserting the column  $\begin{pmatrix} z_k - \hat{c}_k \\ y_k \end{pmatrix}$  into the foregoing array and pivoting, where  $\mathbf{y}_k = \mathbf{B}^{-1} \begin{pmatrix} \mathbf{A} \mathbf{x}_k \\ 1 \end{pmatrix}$ . Note that, as in the bounded case, if the master problem includes slack or other explicitly present variables, then the  $(z_j - \hat{c}_j)$ -values for these variables must be (explicitly) checked before deducing optimality. Also, the bounded subproblems yield lower bounds as for the previous case.

To summarize, solving the foregoing subproblem leads us either to terminate the algorithm with an optimal solution, or else to identify an entering nonbasic variable. We now have all the ingredients for a decomposition

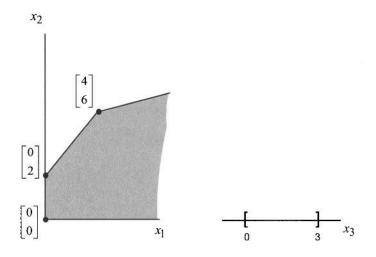


Figure 7.4. Illustration of an unbounded X.

algorithm for the case of an unbounded set X. Example 7.1 illustrates such an algorithm. We ask the reader in Exercise 7.12 to write a step-by-step procedure for this case.

# Example 7.1

The first constraint is handled as  $Ax \le b$ , and the rest of the constraints are taken to define X. Note that X decomposes into the two sets displayed in Figure 7.4. The problem is transformed into  $\lambda_1, ..., \lambda_t$  and  $\mu_1, ..., \mu_\ell$  as follows:

Note that  $\mathbf{x}_1 = (0, 0, 0)$  belongs to X and  $\mathbf{A}\mathbf{x}_1 = 0 + 0 + 0 \le 12$ . Therefore, the initial basis consists of  $\lambda_1$  (corresponding to  $\mathbf{x}_1$ ) plus the slack variable s. This leads to the following array, where  $w = \alpha = 0$ :

	DASIS IN	VERSE	KI D
z	0	0	0
S	1	0	12
$\lambda_{l}$	0	1	1

BASIS INVERSE RHS

#### **Iteration 1**

### SUBPROBLEM

Solve the following subproblem:

Maximize  $(\mathbf{wA} - \mathbf{c})\mathbf{x} + \alpha$ subject to  $\mathbf{x} \in X$ .

Since  $w = \alpha = 0$  and A = (1, 1, 1), this problem reduces to the following:

Maximize	$x_1$	+	$2x_2$	+	$x_3$	+	0
subject to	$-x_1$	+	$x_2^-$		-	$\leq$	2
	$-x_1$					$\leq$	8
			-		$x_3$	$\leq$	3
	$x_1$ ,		$x_{2},$		$x_3$		

Note that the above problem decomposes into two problems in  $(x_1, x_2)$  and  $x_3$ . The optimal value of  $x_3$  is 3. The other part of the problem can be solved geometrically or by the simplex method, where  $x_4$  and  $x_5$  are the slack variables. The simplex method yields the following tableau:

	Z	$x_1$	<i>x</i> ₂	<i>x</i> ₄	$x_5$	RHS
Ζ	1	-1	-2	0	0	0
<i>x</i> ₄	0	-1		1	0	2
<i>x</i> ₅	0	-1	ž	0	1	8

This problem is unbounded by noting the  $x_1$  column. Suppose, however, that we continue by introducing  $x_2$  via Dantzig's Rule for the simplex method to obtain the following sequence of tableaux:

Z	$x_{l}$	$x_2$	<i>x</i> ₄	$x_5$	RHS
1	-3	0	2	0	4
0	-1	1	1	0	2
0		0	-2	1	4
	z 1 0 0	$ \begin{array}{c ccccccccccccccccccccccccccccccccccc$	$\begin{array}{c ccccccccccccccccccccccccccccccccccc$	$\begin{array}{c ccccccccccccccccccccccccccccccccccc$	$\begin{array}{c ccccccccccccccccccccccccccccccccccc$

	Ζ	$x_{l}$	<i>x</i> ₂	<i>x</i> ₄	<i>x</i> ₅	RHS
Ζ	1	0	0	-4	3	16
$x_2$	0	0	1	-1	1	6
x _l	0	1	0	-2	1	4

Now, as  $x_4$  increases by one unit, z increases by four units,  $x_1$  increases by two units, and  $x_2$  increases by one unit; that is, in the  $(x_1, x_2)$  space we have found a direction  $\mathbf{d}_1 = \begin{pmatrix} 2 \\ 1 \end{pmatrix}$  leading to an unbounded objective value. In the  $(x_1, x_2, x_3)$ space,  $\mathbf{d}_1$  is given by  $(2,1,0)^t$  (why?). Also,  $(\mathbf{wA} - \mathbf{c})\mathbf{d}_1 = 4$  (the negative of -4 in row 0 under  $x_4$ ) and so,  $\mu_1$  is introduced into the basis.

### MASTER STEP

 $z_1 - \hat{c}_1 = 4$ , and

$$\mathbf{Ad}_{1} = (1,1,1) \begin{pmatrix} 2\\1\\0 \end{pmatrix} = 3$$
$$\mathbf{y}_{1} = \mathbf{B}^{-1} \begin{pmatrix} \mathbf{Ad}_{1}\\0 \end{pmatrix},$$

where  $\mathbf{B}^{-1}$  is obtained from the initial array of the master problem. In particular,

$$\mathbf{y}_1 = \begin{bmatrix} 1 & 0 \\ 0 & 1 \end{bmatrix} \begin{bmatrix} 3 \\ 0 \end{bmatrix} = \begin{bmatrix} 3 \\ 0 \end{bmatrix}.$$

We therefore introduce the column  $\begin{pmatrix} z_1 - \hat{c}_1 \\ \mathbf{y}_1 \end{pmatrix}$  in the master array and pivot. (The  $\mu_1$ -column is not displayed after pivoting.)

	BASIS II	VERSE	RHS	ļ
Ζ	0	0	0	
5	1	0	12	
Z	0	1		
-			• • •	
	BASIS	NVERSE	RHS	

	BASIS INV	KH2	
Ζ	-4/3	0	-16
$\mu_{l}$	1/3	0	4
$\lambda_1$	0	1	1

### **Iteration 2**

360

w = -4/3 and  $\alpha = 0$ . Because w < 0, s is not a candidate to enter the basis.

## **SUBPROBLEM**

Solve the following subproblem:

Maximize  $(\mathbf{wA} - \mathbf{c})\mathbf{x} + \alpha$ subject to  $\mathbf{x} \in X$ .

This reduces to the following:

Here, the value  $\alpha = 0$  is added to only one of the subproblems. Obviously,  $x_3 = 0$  at optimality above. The above problem in the variables  $(x_1, x_2)$  is solved by utilizing the corresponding tableau of the last iteration, by deleting row 0 and introducing the new costs as follows:

	z	$x_{l}$	<i>x</i> ₂	<i>x</i> ₄	$x_5$	RHS
Ζ	1	1/3	-2/3	0	0	0
<i>x</i> ₂	0	0	1	-1	1	6
$x_{l}$	0	1	0	-2	1	4

To put this tableau in canonical form, we multiply row 1 by 2/3 and row 2 by -1/3 and add to row 0 to obtain the following tableau:

	z	$x_1$	$x_2$	$x_4$	$x_5$	RHS
z	1	0	0	0	1/3	8/3
<i>x</i> ₂	0	0	1	-1	1	6
x _l	0	1	0	-2	1	4

The foregoing tableau is optimal (not unique). The optimal objective value of the subproblem is  $(z_2 - \hat{c}_2) = 8/3 > 0$ , and so,  $\lambda_2$  corresponding to  $\mathbf{x}_2 = (x_1, x_2, x_3) = (4, 6, 0)$  is introduced into the basis. A lower bound on the problem is now available as  $\hat{\mathbf{c}}_B \mathbf{\bar{b}} - (z_2 - \hat{c}_2) = -16 - 8/3 = -56/3$ .

## MASTER STEP

 $z_2 - \hat{c}_2 = 8/3$ , and

....

 $Ax_2 = 10$ 

$$\mathbf{y}_2 = \mathbf{B}^{-1} \begin{bmatrix} \mathbf{A} \mathbf{x}_2 \\ 1 \end{bmatrix} = \begin{bmatrix} 1/3 & 0 \\ 0 & 1 \end{bmatrix} \begin{bmatrix} 10 \\ 1 \end{bmatrix} = \begin{bmatrix} 10/3 \\ 1 \end{bmatrix}.$$

We therefore introduce  $\begin{pmatrix} z_2 - \hat{c}_2 \\ y_2 \end{pmatrix}$  into the master array and pivot. (The  $\lambda_2$ -column is not displayed after pivoting.)

	BASIS IN	$\lambda_2$			
z	-4/3	0	-10	6	8/3
$\mu_1$	1/3	0	4		10/3
$\begin{array}{c} \mu_{l} \\ \lambda_{l} \end{array}$	0	1	1		
L					
	BASIS	S INVE	RSE	RHS	
Z	-4/3	-8/3	3	-56/3	]
$\mu_{l}$	1/3	-10/3	3	2/3	1
$\mu_1 \\ \lambda_2$	0		i	1	

Observe that the known lower bound of -56/3 matches with the revised upper bound above, and hence an optimum is at hand. Let us verify this nonetheless.

## **Iteration 3**

Note that w = -4/3 did not alter from the last iteration. Hence, s is still not a candidate to enter the basis. Also, the optimal solution of the last subproblem remains the same (see Iteration 2). The objective value of 8/3 was obtained for the previous dual solution with  $\alpha = 0$ . For  $\alpha = -8/3$  we have  $z_3 - \hat{c}_3 = 8/3 - 8/3 = 0$ , which is the termination criterion, and the optimal solution is therefore at hand. More specifically, the optimal solution  $\mathbf{x}^*$  is given by

$$\mathbf{x}^{*} = \lambda_{2}\mathbf{x}_{2} + \mu_{1}\mathbf{d}_{1}$$
  
=  $1\begin{bmatrix} 4\\ 6\\ 0 \end{bmatrix} + (2/3)\begin{bmatrix} 2\\ 1\\ 0 \end{bmatrix} = \begin{bmatrix} 16/3\\ 20/3\\ 0 \end{bmatrix}.$ 

The optimal objective value is -56/3.

## 7.5 BLOCK DIAGONAL OR ANGULAR STRUCTURE

In this section, we discuss the important special case when the set X has a block diagonal structure. In this case, X can itself be decomposed into several sets  $X_1, X_2, ..., X_T$ , each involving a subset of the variables that do not appear in any other set. If we decompose the vector **x** accordingly into the vectors  $\mathbf{x}_1, \mathbf{x}_2, ..., \mathbf{x}_T$ , the vector **c** into  $\mathbf{c}_1, \mathbf{c}_2, ..., \mathbf{c}_T$ , and the matrix **A** of the master constraints  $\mathbf{A}\mathbf{x} = \mathbf{b}$  into the matrices  $\mathbf{A}_1, \mathbf{A}_2, ..., \mathbf{A}_T$ , we get the following problem:

where  $X_i \equiv \{\mathbf{x}_i : \mathbf{B}_i \mathbf{x}_i \le \mathbf{b}_i, \mathbf{x}_i \ge \mathbf{0}\}\$  for i = 1,...,T.

Problems having the foregoing structure arise frequently in network flows with several commodities (see Chapter 12) and in the allocation of scarce resources among competing activities. Problems of this structure can be solved by the decomposition algorithm of this chapter (see Section 7.2 and Example 7.1). However, this *block diagonal* or *angular structure* of X can be exploited further, as will be discussed in this section.

For subproblem *i*,  $\mathbf{x}_i \in X_i$  if and only if

$$\mathbf{x}_{i} = \sum_{j=1}^{t_{i}} \lambda_{ij} \mathbf{x}_{ij} + \sum_{j=1}^{\ell_{i}} \mu_{ij} \mathbf{d}_{ij}$$
$$\sum_{j=1}^{t_{i}} \lambda_{ij} = 1$$
$$\lambda_{ij} \ge 0, \qquad j = 1, \dots, t_{i}$$
$$\mu_{ii} \ge 0, \qquad j = 1, \dots, \ell_{i},$$

where  $\mathbf{x}_{ij}$ ,  $j = 1,...,t_i$ , and  $\mathbf{d}_{ij}$ ,  $j = 1,...,\ell_i$ , are respectively the extreme points and the extreme directions (if any exist) of  $X_i$ . Replacing each  $\mathbf{x}_i$  by the foregoing representation, the original problem can be reformulated as the following *master problem*:

$$\begin{array}{ll}
\text{Minimize} & \sum_{i=1}^{T} \sum_{j=1}^{t_i} (\mathbf{c}_i \mathbf{x}_{ij}) \lambda_{ij} + \sum_{i=1}^{T} \sum_{j=1}^{\ell_i} (\mathbf{c}_i \mathbf{d}_{ij}) \mu_{ij} \\
\text{subject to} & \sum_{i=1}^{T} \sum_{j=1}^{t_i} (\mathbf{A}_i \mathbf{x}_{ij}) \lambda_{ij} + \sum_{i=1}^{T} \sum_{j=1}^{\ell_i} (\mathbf{A}_i \mathbf{d}_{ij}) \mu_{ij} = \mathbf{b} \\
& \sum_{j=1}^{t_i} \lambda_{ij} = 1, \quad i = 1, ..., T \\
& \lambda_{ij} \ge 0, \quad j = 1, ..., t_i, \quad i = 1, ..., T \\
& \mu_{ij} \ge 0, \quad j = 1, ..., \ell_i, \quad i = 1, ..., T.
\end{array}$$
(7.9)

Note the difference in the foregoing formulation and that of Section 7.2. Here, we allow different convex combinations and linear combinations for each subproblem *i* and we accordingly have *T* convexity constraints [the constraints of Equation (7.10)]. This adds more flexibility, but at the same time, increases the number of constraints from m + 1 to m + T.

#### **The Decomposition Principle**

363

Suppose that we have a basic feasible solution for the foregoing system with an  $(m + T) \times (m + T)$  basis **B**. Note that each basis must contain at least one variable  $\lambda_{ij}$  from each block *i* (see Exercise 7.32). Furthermore, suppose that

 $\mathbf{B}^{-1}$ ,  $\mathbf{\overline{b}} = \mathbf{B}^{-1} \begin{pmatrix} \mathbf{b} \\ \mathbf{1} \end{pmatrix}$ ,  $(\mathbf{w}, \boldsymbol{\alpha}) = (w_1, ..., w_m, \alpha_1, ..., \alpha_T) = \hat{\mathbf{c}}_B \mathbf{B}^{-1}$  are known, where  $\hat{\mathbf{c}}_B$  is the cost coefficient vector for the basic variables  $(\hat{c}_{ij} = \mathbf{c}_i \mathbf{x}_{ij} \text{ for } \lambda_{ij}, \text{ and } \hat{c}_{ij} = \mathbf{c}_i \mathbf{d}_{ij}$  for  $\mu_{ij}$ ). These are displayed below in a revised simplex tableau:

BASIS INVERSE	RHS
( <b>w</b> ,α)	$\hat{\mathbf{c}}_B \overline{\mathbf{b}}$
$\mathbf{B}^{-1}$	b

This solution is optimal if  $z_{ij} - \hat{c}_{ij} \le 0$  for each variable (naturally  $z_{ij} - \hat{c}_{ij} = 0$  for each basic variable). In particular, the following conditions must hold true at optimality:

$$\lambda_{ij} \text{ nonbasic} \Rightarrow 0 \ge z_{ij} - \hat{c}_{ij} = \mathbf{w} \mathbf{A}_i \mathbf{x}_{ij} + \alpha_i - \mathbf{c}_i \mathbf{x}_{ij}$$
 (7.11)

$$\mu_{ij} \text{ nonbasic} \Rightarrow 0 \ge z_{ij} - \hat{c}_{ij} = \mathbf{w} \mathbf{A}_i \mathbf{d}_{ij} - \mathbf{c}_i \mathbf{d}_{ij}.$$
(7.12)

We can easily verify whether Conditions (7.11) and (7.12) hold true or not by solving the following *subproblem* for each i = 1, ..., T:

Maximize 
$$(\mathbf{w}\mathbf{A}_i - \mathbf{c}_i)\mathbf{x}_i + \alpha_i$$
  
subject to  $\mathbf{x}_i \in X_i$ .

If the optimal objective value is unbounded, then an extreme direction  $\mathbf{d}_{ik}$  is found such that  $(\mathbf{wA}_i - \mathbf{c}_i)\mathbf{d}_{ik} > 0$ ; that is, Condition (7.12) is violated, and  $\mu_{ik}$ is enterable into the basis because  $z_{ik} - \hat{c}_{ik} = (\mathbf{wA}_i - \mathbf{c}_i)\mathbf{d}_{ik} > 0$ . If the optimal objective value is bounded, then automatically Condition (7.12) holds true for subproblem *i*. Let  $\mathbf{x}_{ik}$  be an optimal extreme point solution for the subproblem. If the optimal objective value  $z_{ik} - \hat{c}_{ik} = \mathbf{wA}_i \mathbf{x}_{ik} + \alpha_i - \mathbf{c}_i \mathbf{x}_{ik} \le 0$ , then Condition (7.11) holds true for subproblem *i*. Otherwise,  $\lambda_{ik}$  can be introduced into the basis. When all subproblems have  $z_{ik} - \hat{c}_{ik} \le 0$ , then an optimal solution to the original problem is obtained. If the master problem contains other explicit variables including slack variables, then we must also (explicitly) check the  $(z_j - \hat{c}_j)$ -values for these variables (as we did in Section 7.1) before terminating.

To summarize, each subproblem *i* is solved in turn. If subproblem *i* yields an unbounded optimal objective value, then an extreme direction  $\mathbf{d}_{ik}$  is found whose corresponding variable  $\mu_{ik}$  is a candidate to enter the master basis. If subproblem *i* yields a bounded optimal value and  $\mathbf{w}\mathbf{A}_i\mathbf{x}_{ik} + \alpha_i - \mathbf{c}_i\mathbf{x}_{ik} > 0$ , then an extreme point  $\mathbf{x}_{ik}$  is found whose corresponding variable  $\lambda_{ik}$  is a candidate to enter the master basis. If neither of these events occurs, then there is currently no candidate column to enter the master basis from subproblem *i*. If no subproblem yields a candidate to enter the master basis, then we have an optimal solution. Otherwise, we must select one (or more)  $\lambda$ - or  $\mu$ -columns from among the various candidates to enter the master basis. We may use the rule of selecting the one having the most positive  $z_{ik} - \hat{c}_{ik}$ , or just the first positive  $z_{ik} - \hat{c}_{ik}$ , and so on. If we use the rule of the first positive  $z_{ik} - \hat{c}_{ik}$ , then we may stop solving the subproblems after the first candidate becomes available. On selecting the candidate, we update the entering column, pivot on the master array, and repeat the process. Note that we could sequentially enter the generated candidate columns as necessary, each time selecting the one having the most positive updated value of  $z_{ik} - \hat{c}_{ik}$  (if any such enterable column exists), pivoting to update the master array, and then re-pricing the remaining generated candidate columns.

#### Calculation of Lower Bounds for the Case of Bounded Subproblems

Let  $\mathbf{x}_1, \mathbf{x}_2, ..., \mathbf{x}_T$  represent a feasible solution to the overall problem so that  $\mathbf{x}_i \in X_i$ for each *i* and  $\sum_i \mathbf{A}_i \mathbf{x}_i = \mathbf{b}$ . By the definition of  $z_{ik} - \hat{c}_{ik}$ , we have

$$(\mathbf{w}\mathbf{A}_i - \mathbf{c}_i)\mathbf{x}_i + \alpha_i \leq (z_{ik} - \hat{c}_{ik})$$

or

$$\mathbf{c}_i \mathbf{x}_i \geq \mathbf{w} \mathbf{A}_i \mathbf{x}_i + \alpha_i - (z_{ik} - \hat{c}_{ik})$$

Summing on *i*, we get

$$\sum_{i} \mathbf{c}_{i} \mathbf{x}_{i} \geq \mathbf{w} \sum_{i} \mathbf{A}_{i} \mathbf{x}_{i} + \sum_{i} \alpha_{i} - \sum_{i} (z_{ik} - \hat{c}_{ik}).$$

But  $\sum_{i} \mathbf{c}_{i} \mathbf{x}_{i} = \mathbf{c} \mathbf{x}$  and  $\sum_{i} \mathbf{A}_{i} \mathbf{x}_{i} = \mathbf{b}$ . Thus, we get

$$\mathbf{cx} \ge \mathbf{wb} + \boldsymbol{\alpha} \mathbf{1} - \sum_{i} (z_{ik} - \hat{c}_{ik})$$

or

$$\mathbf{c}\mathbf{x} \geq \hat{\mathbf{c}}_B \overline{\mathbf{b}} - \sum_i (z_{ik} - \hat{c}_{ik})$$

The right-hand-side in this inequality provides a lower bound on the problem. This is a natural extension of the case for one bounded subproblem presented earlier.

## Example 7.2

Minimize	$-2x_{1}$	_	$x_2$	-	$3x_3$	_	<i>x</i> ₄		
subject to			$\bar{x_2}$		$x_3$		$x_4$		6
	-		$x_2^-$	+	$2x_3$	+	$x_4$	$\leq$	4
	$x_{l}$	+	$x_2$					$\leq$	6
			$x_2^-$					≤	2
					<i>x</i> ₃	+	<i>x</i> ₄	$\leq$	3
					<i>x</i> ₃	+	<i>x</i> ₄	$\leq$	5
	$x_1$ ,		$x_2$ ,		<i>x</i> ₃ ,		$x_4$	≥	0.

The first two constraints are treated as  $Ax \le b$ , and the rest of the constraints are taken to represent X. Note that X decomposes into two sets, as shown in Figure 7.5.

The problem is transformed into the following:

$$\begin{array}{ll} \text{Minimize} & \sum_{j=1}^{t_1} (\mathbf{c}_1 \mathbf{x}_{1j}) \lambda_{1j} + \sum_{j=1}^{t_2} (\mathbf{c}_2 \mathbf{x}_{2j}) \lambda_{2j} \\ \text{subject to} & \sum_{j=1}^{t_1} (\mathbf{A}_1 \mathbf{x}_{1j}) \lambda_{1j} + \sum_{j=1}^{t_2} (\mathbf{A}_2 \mathbf{x}_{2j}) \lambda_{2j} \leq \mathbf{b} \\ & \sum_{j=1}^{t_1} \lambda_{1j} = 1 \\ & \sum_{j=1}^{t_2} \lambda_{2j} = 1 \\ & \lambda_{1j} \geq 0, \qquad j = 1, \dots, t_1 \\ & \lambda_{2j} \geq 0, \qquad j = 1, \dots, t_2 \end{array}$$

where  $\mathbf{c}_1 = (-2, -1)$ ,  $\mathbf{c}_2 = (-3, -1)$ ,  $\mathbf{A}_1 = \begin{bmatrix} 1 & 1 \\ 0 & 1 \end{bmatrix}$ , and  $\mathbf{A}_2 = \begin{bmatrix} 1 & 1 \\ 2 & 1 \end{bmatrix}$ . Note that  $\mathbf{x}_{11} = (x_1, x_2) = (0, 0)$  and  $\mathbf{x}_{21} = (x_3, x_4) = (0, 0)$  belong to  $X_1$  and  $X_2$ , respectively, and satisfy the master constraints. Therefore, we have a basic feasible solution for the overall system where the basis consists of  $s_1, s_2, \lambda_{11}$ , and  $\lambda_{21} (s_1$  and  $s_2$  are the slacks). This leads to the following master array:

	BA	RHS			
Z	0	0	0	0	0
s ₁	1	0	0	0	6
<i>s</i> ₂	0	1	0	0	4
$\lambda_{11}$	0	0	1	0	1
$\lambda_{21}$	0	0	0	1	1

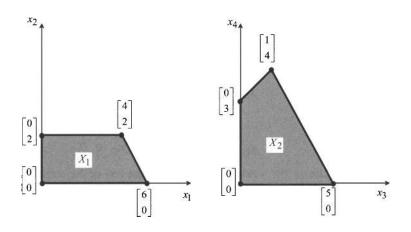


Figure 7.5. The region X for Example 7.2.

The first four entries of row 0 give  $w_1$ ,  $w_2$ ,  $\alpha_1$ , and  $\alpha_2$ , respectively. The matrix **B**⁻¹ appears under these entries.

## **Iteration 1**

Solve the following two subproblems:

### SUBPROBLEM 1

#### **SUBPROBLEM 2**

Maximize	$(\mathbf{w}\mathbf{A}_1 - \mathbf{c}_1)\mathbf{x}_1 + \alpha_1$	Maximize	$(\mathbf{w}\mathbf{A}_2 - \mathbf{c}_2)\mathbf{x}_2 + \alpha_2$
subject to	$\mathbf{x}_{\mathbf{l}} \in X_{\mathbf{l}}$ .	subject to	$\mathbf{x}_2 \in X_2.$

Since  $\mathbf{w} = (0, 0)$  and  $\boldsymbol{\alpha} = (0, 0)$ , these reduce to maximizing  $2x_1 + x_2 + 0$  and maximizing  $3x_3 + x_4 + 0$  over the two respective regions of Figure 7.5. The optimal solutions are respectively given by  $\mathbf{x}_{12} = (x_1, x_2) = (6, 0)$ , with objective value 12, and  $\mathbf{x}_{22} = (x_3, x_4) = (5, 0)$ , with objective value 15. Thus,  $(\mathbf{wA}_1 - \mathbf{c}_1)\mathbf{x}_{12} + \alpha_1 = 12$  and  $(\mathbf{wA}_2 - \mathbf{c}_2)\mathbf{x}_{22} + \alpha_2 = 15$ . Therefore,  $\lambda_{12}$  and  $\lambda_{22}$  are both candidates to enter. Select  $\lambda_{22}$  because  $z_{22} - \hat{c}_{22} = 15$  is the most positive. Note that a lower bound on the problem is 0 - 12 - 15 = -27.

## **MASTER PROBLEM**

$$z_{22} - \hat{c}_{22} = 15.$$

Form the column

$$\begin{pmatrix} \mathbf{A}_2 \mathbf{x}_{22} \\ \mathbf{0} \\ \mathbf{1} \end{pmatrix}$$

and note that

$$\mathbf{A}_{2}\mathbf{x}_{22} = \begin{bmatrix} 1 & 1 \\ 2 & 1 \end{bmatrix} \begin{bmatrix} 5 \\ 0 \end{bmatrix} = \begin{bmatrix} 5 \\ 10 \end{bmatrix}, \qquad \begin{pmatrix} \mathbf{A}_{2}\mathbf{x}_{22} \\ 0 \\ 1 \end{pmatrix} = \begin{pmatrix} 5 \\ 10 \\ 0 \\ 1 \end{pmatrix}.$$

This column is updated by premultiplying by  $\mathbf{B}^{-1} = \mathbf{I}$ . We therefore insert this column along with  $z_{22} - \hat{c}_{22}$  in the master array and update the current basic feasible solution by pivoting. (The column for  $\lambda_{22}$  is not displayed after pivoting.)

	BA	ASIS I	NVEF	SE	RHS	$\lambda_{22}$
Ζ	0	0	0	0	0	15
<i>s</i> ₁	1	0	0	0	6	5
<i>s</i> ₂	0	1	0	0	4	(10)
$\lambda_{11}$	0	0	1	0	1	Ō
$\lambda_{21}$	0	0	0	1	1	1

		RHS			
z	0	-3/2	0	0	-6
<i>s</i> ₁	1	-1/2	0	0	4
$\lambda_{22}$	0	1/10	0	0	2/5
$\lambda_{11}$	0	0	1	0	1
$\lambda_{21}$	0	-1/10	0	1	3/5

Note that  $w_1 = 0$ ,  $w_2 = -3/2$ ,  $\alpha_1 = \alpha_2 = 0$ .

## **Iteration 2**

Because  $s_2$  just left the basis, it will not be a candidate to immediately reenter. We next solve the following two subproblems:

SUBPROBL	.EM 1	SUBPROBI	SUBPROBLEM 2			
Maximize subject to	$(\mathbf{w}\mathbf{A}_1 - \mathbf{c}_1)\mathbf{x}_1 + \alpha_1$ $\mathbf{x}_1 \in Y_1$	Maximize subject to	$(\mathbf{w}\mathbf{A}_2 - \mathbf{c}_2)\mathbf{x}_2 + \alpha_2$ $\mathbf{x}_2 \in Y_2$			

These problems reduce to the following:

SUBPROB	LEM 1	SUBPROBLEM 2			
Maximize	$2x_1 - (1/2)x_2 + 0$	Maximize	$0x_3 - (1/2)x_4 + 0$		
subject to	$(x_1, x_2) \in X_1.$	subject to	$(x_3, x_4) \in X_2.$		

The optimal solutions are respectively  $\mathbf{x}_{13} = (x_1, x_2) = (6, 0)$ , with objective value  $z_{13} - \hat{c}_{13} = (\mathbf{w}\mathbf{A}_1 - \mathbf{c}_1)\mathbf{x}_{13} + \alpha_1 = 12$ , and  $\mathbf{x}_{23} = (x_3, x_4) = (5, 0)$ , with objective value  $z_{23} - \hat{c}_{23} = (\mathbf{w}\mathbf{A}_2 - \mathbf{c}_2)\mathbf{x}_{23} + \alpha_2 = 0$ . Thus, there is no candidate from Subproblem

2 at this time and  $\lambda_{13}$  is a candidate to enter the master basis. The lower bound available at this stage is -6 - 12 - 0 = -18.

## **MASTER PROBLEM**

$$z_{13} - \hat{c}_{13} = 12.$$

Form the column

$$\begin{pmatrix} \mathbf{A}_1 \mathbf{x}_{13} \\ 1 \\ 0 \end{pmatrix}$$

and note that

$$\mathbf{A}_1 \mathbf{x}_{13} = \begin{bmatrix} 1 & 1 \\ 0 & 1 \end{bmatrix} \begin{bmatrix} 6 \\ 0 \end{bmatrix} = \begin{bmatrix} 6 \\ 0 \end{bmatrix}, \qquad \begin{pmatrix} \mathbf{A}_1 \mathbf{x}_{13} \\ 1 \\ 0 \end{pmatrix} = \begin{pmatrix} 6 \\ 0 \\ 1 \\ 0 \end{pmatrix}.$$

Updating this column, we get

$$\mathbf{y}_{13} = \mathbf{B}^{-1} \begin{pmatrix} \mathbf{A}_1 \mathbf{x}_{13} \\ 1 \\ 0 \end{pmatrix} = \begin{pmatrix} 6 \\ 0 \\ 1 \\ 0 \end{pmatrix}.$$

We therefore insert this column along with  $z_{13} - \hat{c}_{13} = 12$  into the master array and update the current basic feasible solution by pivoting as follows (the column for  $\lambda_{13}$  is not displayed after pivoting):

		BASIS	INV	ERSE	RHS	$\lambda_{13}$
z	0	-3/2	0	0	-6	12
<i>s</i> ₁	1	-1/2	0	0	4	6)
$\lambda_{22}$	0	1/10	0	0	2/5	õ
$\lambda_{11}$	0	0	1	0	1	1
$\lambda_{21}$	0	-1/10	0	1	3/5	0

		RHS			
z	-2	-14			
$\lambda_{13}$	1/6	-1/12	0	0	2/3
$\lambda_{22}$	0	1/10	0	0	2/5
$\lambda_{11}$	-1/6	1/12	1	0	1/3
$\lambda_{21}$	0	-1/10	0	1	3/5

Note that  $w_1 = -2$ ,  $w_2 = -1/2$ ,  $\alpha_1 = \alpha_2 = 0$ .

## **Iteration 3**

Since  $w_1 < 0$  and  $w_2 < 0$ , neither  $s_1$  nor  $s_2$  is a candidate to enter the basis. We next solve the following two subproblems:

Maximize $(\mathbf{wA}_1 - \mathbf{c}_1)\mathbf{x}_1 + \alpha_1$ Maximize $(\mathbf{wA}_2 - \mathbf{c}_2)\mathbf{x}_2 + \alpha_2$ subject to $\mathbf{x}_1 \in X_1$ .subject to $\mathbf{x}_2 \in X_2$ .

These problems reduce to the following:

SUBPROB	LEM 1	SUBPROB	SUBPROBLEM 2				
Maximize	$0x_1 - (3/2)x_2 + 0$	Maximize	$0x_3 - (3/2)x_4 + 0$				
subject to	$(x_1,x_2)\in X_1.$	subject to	$(x_3,x_4)\in X_2.$				

From Figure 7.5,  $\mathbf{x}_{14} = (x_1, x_2) = (0, 0)$ , with objective value 0, and  $\mathbf{x}_{24} = (x_3, x_4) = (0, 0)$ , with objective value 0 are optimal solutions. Thus,  $(\mathbf{w}\mathbf{A}_1 - \mathbf{c}_1)\mathbf{x}_{14} + \alpha_1 = (\mathbf{w}\mathbf{A}_2 - \mathbf{c}_2)\mathbf{x}_{24} + \alpha_2 = 0$ , and an optimal solution has been found. The lower and upper bounds now match. From the master problem, an optimal solution  $\mathbf{x}^*$  is given by

$$\begin{pmatrix} x_1 \\ x_2 \end{pmatrix} = \lambda_{11} \mathbf{x}_{11} + \lambda_{13} \mathbf{x}_{13} = \frac{1}{3} \begin{pmatrix} 0 \\ 0 \end{pmatrix} + \frac{2}{3} \begin{pmatrix} 6 \\ 0 \end{pmatrix} = \begin{pmatrix} 4 \\ 0 \end{pmatrix} \begin{pmatrix} x_3 \\ x_4 \end{pmatrix} = \lambda_{21} \mathbf{x}_{21} + \lambda_{22} \mathbf{x}_{22} = \frac{3}{5} \begin{pmatrix} 0 \\ 0 \end{pmatrix} + \frac{2}{5} \begin{pmatrix} 5 \\ 0 \end{pmatrix} = \begin{pmatrix} 2 \\ 0 \end{pmatrix}.$$

Therefore,  $\mathbf{x}^* = (x_1, x_2, x_3, x_4) = (4, 0, 2, 0)$  with objective value -14 solves the original problem.

### **Economic Interpretation**

The decomposition algorithm has an interesting economic interpretation. Consider the case of a large system that is composed of smaller subsystems indexed by i = 1,...,T. Each subsystem *i* has its own objective, and the objective function of the overall system is the sum of the objective functions of the subsystems. Each subsystem *i* has its constraints designated by the set  $X_i$ , which is assumed to be bounded for the purpose of simplicity. In addition, all the subsystems share a few common resources, and hence, the consumption of these resources by all the subsystems must not exceed the availability given by the vector **b**.

Recalling the economic interpretation of the dual variables (Lagrangian multipliers),  $w_i$  is the rate of change of the objective as a function of  $b_i$ . That is, if  $b_i$  is (marginally) replaced by  $b_i + \Delta$ , holding the current nonbasic variables in the master problem at zero, then the objective value is modified by adding  $w_i\Delta$ . Hence,  $-w_i$  can be thought of as the price of consuming one unit of the *i*th common resource. Similarly,  $-\alpha_i$  can be thought of as the price of consuming a portion of the *i*th convexity constraint.

With this in mind, the decomposition algorithm can be interpreted as follows. With the current proposals of the subsystems, the superordinate (total system) obtains a set of optimal weights for these proposals and announces a set of prices for using the common resources. These prices are passed down to the subsystems, which modify their proposals according to these new prices. A typical subsystem *i* solves the following subproblem:

Maximize 
$$(\mathbf{w}\mathbf{A}_i - \mathbf{c}_i)\mathbf{x}_i + \alpha_i$$
  
subject to  $\mathbf{x}_i \in X_i$ ,

or equivalently,

Minimize 
$$(\mathbf{c}_i - \mathbf{w} \mathbf{A}_i) \mathbf{x}_i - \alpha_i$$
  
subject to  $\mathbf{x}_i \in X_i$ .

The original objective function of subsystem *i* is  $c_i x_i$ . The term  $-wA_i x_i$  reflects the indirect price of using the common resources. Note that  $A_i x_i$  is the amount of the common resources consumed by the proposal  $\mathbf{x}_i$ . Since the price of using these resources is -w, then the indirect cost of using them is  $-wA_ix_i$ , and the total cost is  $(\mathbf{c}_i - \mathbf{w}\mathbf{A}_i)\mathbf{x}_i$ . Note that the term  $-\mathbf{w}\mathbf{A}_i\mathbf{x}_i$  makes proposals that use much of the common resources unattractive from a cost point of view. Subsystem *i* announces an optimal proposal  $\mathbf{x}_{ik}$ . If this proposal is to be considered, then the weight of the older  $\mathbf{x}_{ij}$ -proposals must decrease in order to "make room" for this proposal; that is,  $\sum_{i} \lambda_{ii}$  must decrease from its present level of 1. The resulting saving is precisely  $\alpha_i$ . If the cost of introducing the proposal  $\mathbf{x}_{ik}$ is less than the saving realized; that is, if  $(\mathbf{c}_i - \mathbf{w} \mathbf{A}_i) \mathbf{x}_{ik} - \alpha_i < 0$ , or  $(\mathbf{w}\mathbf{A}_i - \mathbf{c}_i)\mathbf{x}_{ik} + \alpha_i > 0$ , then the superordinate would consider this new proposal. After all the subsystems introduce their new proposals, the superordinate determines an optimal mix of these proposals and passes down new prices. The process is repeated until none of the subsystems has a new attractive proposal; that is, when  $(\mathbf{c}_i - \mathbf{w}\mathbf{A}_i)\mathbf{x}_{ik} - \alpha_i \ge 0$  for each *i*.

## 7.6 DUALITY AND RELATIONSHIPS WITH OTHER DECOMPOSITION PROCEDURES

The Dantzig–Wolfe decomposition procedure discussed in this chapter is equivalent for linear programming problems to two other well–known partitioning/decomposition/relaxation techniques, namely the *Benders decomposition* and the *Lagrangian relaxation methods* To expose this relationship, consider a linear programming problem P of the following form. (The choice of equalities and inequalities is only for the sake of illustration; other forms may be readily handled.)

> P: Minimize cx subject to Ax = b $x \in X \equiv \{x : Dx \ge d, x \ge 0\},\$

where A is  $m \times n$  and D is  $m' \times n$ . For convenience, let us assume that X is nonempty and bounded. (We ask the reader in Exercise 7.36 to explore the following connections for the case of unbounded X.)

Now, let us write the dual D to Problem P. We designate w and v as the dual variables associated with the constraints Ax = b and  $Dx \ge d$ , respectively.

D: Maximize 
$$wb + vd$$
  
subject to  $wA + vD \le c$   
w unrestricted,  $v \ge 0$ .

Observe that when  $\mathbf{w}$  is fixed at some arbitrary value, we obtain a linear programming problem in the variables  $\mathbf{v}$ . In particular, this linear program may be specially structured or easy to solve. Assuming this to be our motivation, let us proceed by partitioning Problem D, while treating the variables  $\mathbf{w}$  as *complicating variables* as follows:

D: Maximize  
w unres
$$\begin{cases}
\mathbf{wb} + \max \mathbf{wunrw} \mathbf{vd} \\
\text{subject to } \mathbf{vD} \le \mathbf{c} - \mathbf{wA} \\
\mathbf{v} \ge \mathbf{0}
\end{cases}$$

$$= \operatorname{Maximum}_{\mathbf{w} \text{ unres}} \left\{ \mathbf{wb} + \min \operatorname{mimum}_{\mathbf{x} \in X} (\mathbf{c} - \mathbf{wA})\mathbf{x} \right\}. \quad (7.13)$$

Here, we have written the dual to the *inner optimization problem* at the last step, noting the definition of X. Since X is assumed to be nonempty and bounded, the inner minimization problem in Equation (7.13) attains an extreme point optimal solution. Denoting  $\mathbf{x}_1,...,\mathbf{x}_t$  as the vertices of X as before, we have that D is equivalent to the problem of maximizing  $\{\mathbf{wb} + \text{minimum}_{j=1,...,t}(\mathbf{c} - \mathbf{wA})\mathbf{x}_j\}$  over unrestricted values of w. Denoting z as the objective function in  $\{\cdot\}$ , this may be rewritten as the following *master problem*:

MP: Maximize z  
subject to 
$$z \le \mathbf{wb} + (\mathbf{c} - \mathbf{wA})\mathbf{x}_j$$
 for  $j = 1,...,t$  (7.14)  
z.w unrestricted.

Note that MP is inconvenient to solve directly because it typically has far too many constraints. Hence, we can adopt a *relaxation strategy*, in which only a few of the constraints in Equation (7.14) are explicitly maintained. Suppose that for such a *relaxed master program* we obtain an optimal solution  $(\bar{z}, \bar{w})$ . Then  $\bar{z}$ is an upper bound on the optimal value to the original problem (why?). Furthermore,  $(\bar{z}, \bar{w})$  is optimal for MP if and only if  $(\bar{z}, \bar{w})$  is feasible to all constraints in Equation (7.14) (why?). Hence, in order to check if any constraint in Equation (7.14) is violated, we wish to check if  $\bar{z} \leq \bar{w}\mathbf{b} + (\mathbf{c} - \bar{w}\mathbf{A})\mathbf{x}_j$  for all j = 1,...,t, that is, if  $\bar{z} \leq \bar{w}\mathbf{b} + \min \lim_{j=1,...,t} \{(\mathbf{c} - \bar{w}\mathbf{A})\mathbf{x}_j\}$ . However, the latter problem is equivalent to the linear programming *subproblem*:

$$\overline{\mathbf{w}}\mathbf{b} + \min_{\mathbf{x} \in \mathcal{X}} \{(\mathbf{c} - \overline{\mathbf{w}}\mathbf{A})\mathbf{x}\}.$$
(7.15)

If  $\overline{z}$  is less than or equal to the optimal objective value in Equation (7.15), then we are done. (In fact, in this case,  $\overline{z}$  will be *equal* to the optimal value in Equation (7.15) since  $\overline{z}$  is equal to  $\overline{w}\mathbf{b} + (\mathbf{c} - \overline{w}\mathbf{A})\mathbf{x}_j$  for some  $j \in \{1, ..., t\}$  in the solution to the relaxed master program.) Otherwise, if  $\mathbf{x}_k$  solves Problem (7.15), we have  $\overline{z} > \overline{w}\mathbf{b} + (\mathbf{c} - \overline{w}\mathbf{A})\mathbf{x}_k$ , and we can generate the constraint  $z \le w\mathbf{b} + (\mathbf{c} - w\mathbf{A})\mathbf{x}_k$ , and add it to the current (relaxed) master program and reoptimize. Observe that this new constraint cuts off or deletes the previous master problem solution ( $\overline{z}, \overline{w}$ ). This process may be repeated until the solution ( $\overline{z}, \overline{w}$ ) to some relaxed master problem gives  $\overline{z}$  equal to the optimal value in Equation (7.15). This must occur finitely since X has only a finite number of vertices.

The foregoing procedure is known as *Benders partitioning* or *Benders decomposition technique*. (Its generalization to nonlinear or discrete problem structures is addressed in Exercise 7.38 and in the Notes and References section.) Problem (7.14) (or its relaxation) is referred to as *Benders (relaxed) master problem*, its constraints are referred to as *Benders constraints* or *Benders cuts* (from their role of deleting previous master problem solutions), and Problem (7.15) is known as *Benders subproblem*. However, note that Problem (7.15) is also the subproblem solved by the Dantzig–Wolfe decomposition method, and that the Benders master program (7.14) is simply the dual to the Dantzig–Wolfe master problem with Constraints (7.1)–(7.3). (Here, the nonnegative dual multipliers associated with the constraints (7.14) are  $\lambda_i$ , j =

1,...,t; these variables sum to unity by virtue of the column of the variable z in Problem MP.) Therefore, Benders algorithm is called a *row generation technique* in contrast with the Dantzig–Wolfe *column generation procedure*. It follows that if at the end of each relaxed master program solution, we maintain

only those generated rows in Equation (7.14) that have currently nonbasic slack variables, and so whose complementary dual variables  $\lambda_j$  are basic, then the resulting algorithm is precisely the same as the decomposition algorithm of Section 7.1. In particular, the starting solution technique of Section 7.3 provides an initial bounded Benders master program. Also, when Benders algorithm terminates, the available optimal primal solution may be computed as the sum of the products of the  $\mathbf{x}_j$ -solutions and the corresponding dual variables  $\lambda_j$  that are associated with the explicitly present constraints (7.14) in the final Benders relaxed master problem. (Note that this sum is a convex combination.) Furthermore, note that if we did not delete any of the constraints generated by Benders algorithm and solved each relaxed Benders master program to optimality, the equivalent implementation for the Dantzig–Wolfe method would be to optimize each master program over all the  $\lambda_j$ -variable columns generated thus far.

Observe that the foregoing discussion also indicates how to recover an optimal set of dual multipliers  $(\mathbf{w}^*, \mathbf{v}^*)$  for the Problem P after solving it using the Dantzig–Wolfe decomposition algorithm. The vector  $\mathbf{w}^*$  is directly available as the optimal set of multipliers associated with the constraints (7.1). The corresponding solution  $\mathbf{v}^*$  is obtainable from the first inner maximization problem in Equation (7.13) after fixing  $\mathbf{w}$  at  $\mathbf{w}^*$ . Hence, if the second inner minimization subproblem in Equation (7.13) is solved with  $\mathbf{w} = \mathbf{w}^*$ , then  $\mathbf{v}^*$  is obtained as the set of optimal dual multipliers associated with the constraints in X. For instance, in the example of Section 7.2, we obtain  $(w_1^*, w_2^*) = (-1, -1)$ . Furthermore, with  $\mathbf{w} = \mathbf{w}^*$  fixed, the (final) subproblem solved is to maximize  $\{-3x_4 : \mathbf{x} \in X\}$ , which yields an optimal set of dual multipliers  $\mathbf{v}^* = (0, 0, 0, 0)$  for the constraints 3, 4, 5, and 6 in the example.

It may also be noted that the Dantzig-Wolfe and the Benders decomposition methods are respectively classified as *price directive* and *resource directive* schemes. The former type of procedure conducts the coordination in the decomposition method by adjusting *prices* or objective function coefficients via Lagrangian multipliers. On the other hand, the latter type of procedure is dual to this scheme, and conducts this coordination by adjusting the common resource availabilities (right-hand-sides) by fixing certain variable values.

There is another general price-directive optimization strategy for P that finds an equivalence with the foregoing methods when solving linear programming problems, namely the *Lagrangian relaxation technique* (See Exercise 6.71.) Observe from Equation (7.13) that if we denote the function in  $\{\cdot\}$ , which is a function of w, as  $\theta(w)$ , we can equivalently state D as the following problem:

Maximize 
$$\{\theta(\mathbf{w}): \mathbf{w} \text{ unrestricted}\}$$
 (7.16)

where

$$\theta(\mathbf{w}) = \mathbf{w}\mathbf{b} + \min \{(\mathbf{c} - \mathbf{w}\mathbf{A})\mathbf{x} : \mathbf{x} \in X\}.$$
(7.17)

Problem (7.16) is known as a Lagrangian dual to Problem P. Problem (7.17) is the associated Lagrangian subproblem. Note that in Problem (7.17), the constraints Ax = b have been accommodated into the objective function of P via the Lagrangian multipliers  $\mathbf{w}$ . By the foregoing discussion, it is evident that the maximum value in Problem (7.16) matches with the optimal objective value for P, and hence,  $\theta(\mathbf{w})$  provides a lower bound for this optimal value for any arbitrary w. This is why Problem (7.16) is called a "Lagrangian dual" problem. Furthermore, since  $\theta(\mathbf{w}) = \mathbf{w}\mathbf{b} + \min_{i=1,\dots,t} \{(\mathbf{c} - \mathbf{w}\mathbf{A})\mathbf{x}_i\}$ , we have that  $\theta(\mathbf{w})$  is a piecewise linear and concave function of  $\mathbf{w}$  (why?). Hence, Problem (7.16) seeks an unconstrained maximum for this function. Although several nonlinear search methods for nonsmooth optimization problems may be used to solve Problem (7.16), the Benders procedure is evidently one viable solution technique. This cutting plane or row generation scheme can be viewed as a tangential approximation method for solving Problem (7.16), in which only a few of the tangential supports or segments  $z \le \mathbf{wb} + (\mathbf{c} - \mathbf{wA})\mathbf{x}_i$ , j = 1,...,t that describe  $\theta(\cdot)$  are generated. Here, z is the value measured along the  $\theta(\cdot)$ -axis. Using this viewpoint, the relaxed master problem MP from Equation (7.14) employs an outer linearization of Problem (7.16), using only a subset of the

tangential supports that actually describe the piecewise linear function  $\theta(\cdot)$ . If  $\overline{\mathbf{w}}$  solves this problem with objective value  $\overline{z}$ , then  $\overline{z}$  is an upper bound on the optimal value of Problem (7.16). However, if  $\overline{z} = \theta(\overline{\mathbf{w}})$  itself, then  $\overline{\mathbf{w}}$  is optimal for Problem (7.16) (why?). Otherwise,  $\overline{z} > \theta(\overline{\mathbf{w}}) = \overline{\mathbf{w}}\mathbf{b} + \min \{(\mathbf{c} - \overline{\mathbf{w}}\mathbf{A})\mathbf{x} : \mathbf{x} \in X\} = \overline{\mathbf{w}}\mathbf{b} + (\mathbf{c} - \overline{\mathbf{w}}\mathbf{A})\mathbf{x}_k$ , say, as produced by the Subproblem (7.17), which coincides with the Benders subproblem (7.15). Hence, the tangential support  $z \le \mathbf{w}\mathbf{b} + (\mathbf{c} - \mathbf{w}\mathbf{A})\mathbf{x}_k$  is generated and included in the outer-linearization of  $\theta(\cdot)$ , and the procedure is repeated until termination is obtained. At termination, the optimal primal solution may be recovered by weighting each  $\mathbf{x}_j$  in Equation (7.14) by the corresponding dual multiplier  $\lambda_j$ , if positive at optimality, and summing.

Exercises 7.42 and 7.43 explore further refinements to accelerate the convergence behavior of Benders and Lagrangian relaxation approaches using the *boxstep method* and its extensions, as well as the associated corresponding *stabilized column generation* implementation techniques for the Dantzig-Wolfe decomposition procedure.

# Example 7.3

Consider the linear programming problem given in the example of Section 7.2. Denote the dual variables associated with the constraints as  $(w_1, w_2, v_1, v_2, v_3, v_4)$  and write the dual as follows:

Maximize 
$$2w_1 + 3w_2 + 2v_1 + 5v_2 + 2v_3 + 6v_4$$
  
subject to  $w_1 + w_2 + v_1 + v_2 = 4$   
 $w_1 = 2w_2 + 2v_2 = 4$   
 $w_2 = 4$   
 $w_1 = 2w_2 + 2v_2 = 4$   
 $w_2 = 4$   
 $w_1 = 2w_2 + 2v_2 + 2v_3 + 6v_4 = 4$   
 $w_1 = 2w_2 + 2v_2 + 2v_3 + 6v_4 = 4$   
 $w_1 = 2w_2 + 2v_2 + 2v_3 + 6v_4 = 4$ 

Treating w as the complicating variables, we obtain the Benders master problem in this case as follows:

Maximize z  
subject to 
$$z \le 2w_1 + 3w_2 + x_{j1}(-2 - w_1 - w_2)$$
  
 $+ x_{j2}(-1 - w_2) + x_{j3}(-1 - w_1) + x_{j4}(1 - 2w_2)$   
for  $j = 1, ..., t$   
z unrestricted,  $w \le 0$ ,

where  $\mathbf{x}_j = (x_{j1}, x_{j2}, x_{j3}, x_{j4}), j = 1,..., t$ , are the vertices of X as defined in Section (7.2). The corresponding Lagrangian dual problem is given as follows:

Maximize 
$$\{\theta(\mathbf{w}): \mathbf{w} \leq \mathbf{0}\}$$

where, for a given  $\mathbf{w} = (w_1, w_2)$ , we have

$$\theta(\mathbf{w}) = 2w_1 + 3w_2 + \min_{\mathbf{x} \in X} \{(-2 - w_1 - w_2)x_1 + (-1 - w_2)x_2 + (-1 - w_1)x_3 + (1 - 2w_2)x_4\}.$$

Note that evaluating  $\theta(\mathbf{w})$ , given  $\mathbf{w}$ , is precisely equivalent to solving the Benders subproblem.

Suppose that as in Section 7.2 we begin with the vertex  $\mathbf{x}_1 = (0, 0, 0, 0)$  of X. Hence, the relaxed Benders master problem is of the form:

$$\begin{array}{ll} \text{Maximize} & z\\ \text{subject to} & z \leq 2w_1 + 3w_2\\ & \mathbf{w} \leq \mathbf{0}. \end{array}$$

The optimal solution is  $\overline{z} = 0$  and  $\overline{w} = (0, 0)$ . Hence, using only the tangential support  $z \le 2w_1 + 3w_2$  for  $\theta(\cdot)$ , we obtain  $\overline{w} = (0, 0)$  as the maximizing solution. Solving the Benders subproblem with  $\overline{w} = (0, 0)$ , that is, computing  $\theta(\overline{w})$ , we get  $\theta(\overline{w}) = -17/2$ , which is realized at  $\mathbf{x}_2 = (2, 3/2, 3, 0)$ . Since  $\theta(\overline{w}) < \overline{z}$ , we generate a second Benders cut or tangential support using  $\mathbf{x}_2$ :

$$z \le 2w_1 + 3w_2 + 2(-2 - w_1 - w_2) + (3/2)(-1 - w_2) + 3(-1 - w_1)$$
  
= -17/2 - 3w_1 - (1/2)w_2.

This leads to the following relaxed Benders master program:

Maximize z  
subject to 
$$z \le 2w_1 + 3w_2$$
  
 $z \le -17/2 - 3w_1 - (1/2)w_2$   
 $w \le 0$ .

The optimal solution is  $\overline{z} = -17/2$  and  $\overline{w} = (-17/10, 0)$ . The slack variables in both constraints are nonbasic, and hence, both constraints are retained. (The respective dual variables are 3/5 and 2/5.) Solving the Benders subproblem, we compute  $\theta(\overline{w}) = -59/10$ , which is realized at  $\mathbf{x}_3 = (0, 5/2, 0, 0)$ . Since  $\overline{z} > \theta(\overline{w})$ , we generate a third Benders constraint or tangential support as

$$z \le 2w_1 + 3w_2 + (5/2)(-1 - w_2) = -5/2 + 2w_1 + (1/2)w_2.$$

Appending this to the master problem, we obtain:

Maximize z subject to  $z \le 2w_1 + 3w_2$  $z \le -17/2 - 3w_1 - (1/2)w_2$  $z \le -5/2 + 2w_1 + (1/2)w_2$  $w \le 0.$ 

The optimal solution to this problem is  $\overline{z} = -49/10$  and  $\overline{w} = (-6/5, 0)$ , with the slack in the first constraint being basic. (The optimal dual multipliers are  $\lambda_1 = 0$ ,  $\lambda_2 = 2/5$ , and  $\lambda_3 = 3/5$ .) Hence, the first constraint may be deleted from the current outer-linearization. (A deleted constraint can possibly be regenerated later.) Observe how these computations relate to the calculations in the numerical example of Section 7.2. We ask the reader in Exercise 7.37 to continue the solution process by next computing  $\theta(\overline{w})$  and, finally, to recover primal and dual optimal solutions upon completion.

#### EXERCISES

[7.1] Use the Dantzig–Wolfe decomposition principle to solve the following problem:

[7.2] Solve the following problem by the Dantzig–Wolfe decomposition technique:

[7.3] Solve the following problem by the Dantzig–Wolfe decomposition algorithm:

[7.4] Consider the following linear programming problem:

Maximize 
$$x_1$$
  
subject to  $x_1 + 3x_2 \le 9/4$   
 $2x_1 - 3x_2 \le 0$   
 $\mathbf{x} \in X = \{(x_1, x_2) : 0 \le x_1 \le 1, 0 \le x_2 \le 1\}$ 

- a. Solve this problem graphically.
- b. Solve using the Dantzig–Wolfe decomposition method. Comment on the number of extreme points of X used at optimality in terms of Remark 6 of Section 7.1
- c. Does the Dantzig–Wolfe master program (7.1)–(7.3) have alternative optimal solutions? Does the original problem have alternative optimal solutions? Explain.

[7.5] Solve the following linear programming problem by the Dantzig–Wolfe decomposition method using one convexity constraint. Show the progress of the lower bound and primal objective. Obtain primal and dual solutions.

Minimize	$-x_1$	-	$3x_2$	+	$x_3$	_	$x_4$		
subject to								$\leq$	7
	$x_1$	+	$x_2$					$\leq$	5
			-		$x_3$	+	$2x_4$	$\leq$	6
				-	$x_3$	+	$x_4$	$\leq$	3
	$x_{l}$ ,		$x_2$ ,				$x_4$		

**[7.6]** Solve the following problem using the Dantzig–Wolfe decomposition technique with one convexity constraint. Show the progress of the lower bound and primal objective value. Obtain primal and dual solutions.

Minimize	$-x_1$	_	$2x_2$	 $2x_3$	-	$x_4$		
subject to								40
-			$\bar{x_2}$					
	-		$3x_{2}^{-}$	U				30
	$2x_{1}^{2}$	+	$\tilde{x_2}$				$\leq$	20
	•		2	$x_3$			$\leq$	10
						$x_4$	$\leq$	10
				$x_3$	+	$x_4$	$\leq$	15
	$x_{l}$ ,		$x_2$ ,	$x_{3}^{2}$ ,		$x_4$		

[7.7] Solve the following problem by the Dantzig–Wolfe decomposition technique using two convexity constraints:

Maximize	$3x_1$	+	$x_2$	+	$3x_3$		$x_4$		
subject to	$2x_1$	+	$x_2$	+	$x_3$	+	$x_4$	$\leq$	12
	$-x_1$		$\tilde{x_2}$		0		•		2
	$3x_1$		2	_	$4x_{3}$			$\leq$	5
	•				$x_3$	+	$x_4$	$\leq$	4
				_			$x_4$		
	$x_{l}$ ,		<i>x</i> ₂ ,		$x_3$ ,				

[7.8] Consider the following problem:

Minimize	$x_1$	-	$3x_2$	-	$4x_3$		
subject to	$3x_1$	+	$2x_{2}^{-}$	+	$x_3$	$\leq$	6
	$x_1$	+	$x_2^-$	_	$2x_{3}^{-}$	$\geq$	2
	$0 \le x_1$ ,		$x_{2}^{-},$		$x_3$	$\leq$	3.

- a. Set up the problem so that it can be solved by the Dantzig–Wolfe decomposition algorithm.
- b. Find a starting basis in the  $\lambda$ -space.
- c. Find an optimal solution by the Dantzig-Wolfe decomposition algorithm and compare this approach with the bounded variables simplex method.

[7.9] Apply the Dantzig–Wolfe decomposition algorithm to the following problem:

Minimize	$-3x_{1}$	+	$x_2$	_	$5x_3$		
subject to						$\leq$	4
	$0 \leq x_1$ ,		$\tilde{x_2}$ ,		$x_3$	$\leq$	1.

[7.10] Consider the following (transportation) problem:

- a. Set up the problem so that it can be solved by the Dantzig–Wolfe decomposition algorithm using four convexity constraints.
- b. Find an optimal solution using this decomposition algorithm.

**[7.11]** Solve the following linear program entirely graphically using Dantzig–Wolfe decomposition:

(*Hint*: Let the first constraint denote  $Ax \ge b$  and the next two constraints represent X. Then take the dual of each set.)

Indicate how this approach may be generalized to any number m of, say, equality constraints. (*Hint*: Let the first constraint denote Ax = b and the remaining m - 1 constraints be part of the subproblem. Then treat the subproblem in a similar way as above.)

[7.12] Construct both a flow chart and detailed steps of the Dantzig–Wolfe decomposition algorithm for solving the problem: Minimize  $\mathbf{cx}$  subject to  $\mathbf{Ax} = \mathbf{b}, \mathbf{x} \in X$ , where X is not necessarily bounded.

[7.13] Is it possible that the Dantzig–Wolfe decomposition algorithm would generate an optimal nonextreme point of the overall problem in case of alternative optimal solutions? Discuss. (*Hint*: Consider the following problem and start with the extreme point (0, 0):

[7.14] Solve the following problem by the Dantzig–Wolfe decomposition algorithm. Use Phase I to get started in the  $\lambda$ -space.

Maximize	$4x_1$	+	$3x_2$	+	$x_3$		
subject to	$x_1$	+	$x_2$	+	$x_3$	$\leq$	6
-	$3x_{1}^{2}$	+	$2x_2$		5	≥	6
	$-x_1$		-			≥	2
			-		$2x_3$	≥	5
	$x_1$ ,		<i>x</i> ₂ ,		$x_3$		

[7.15] An agricultural mill produces cattle feed and chicken feed. These products are composed of three main ingredients, namely, corn, lime, and fish meal. The ingredients contain two main types of nutrients, namely, protein and calcium. The following table gives the nutrients' contents in standard units per pound of each ingredient:

	INGREDIENT					
NUTRIENT	CORN	LIME	FISH MEAL			
Protein	27	20	30			
Calcium	20	30	20			

The protein content must lie in the interval [22, 25] per pound of cattle feed. Also the calcium content must be greater than or equal to 22 per pound of the cattle feed. Similarly, the protein content and the calcium content must be in the intervals [21, 24] and [21, 29], respectively, per pound of the chicken feed. Suppose that 3000, 2500, and 1000 pounds of corn, lime, and fish meal, respectively, are available. Also, suppose that it is required to produce 4000 and 2000 pounds of the cattle and chicken feed, respectively. Let the price per pound of the corn, lime, and fish meal be respectively \$0.20, \$0.15, and \$0.25. Formulate the blending problem with an objective of minimizing the cost.

Solve the problem by the Dantzig–Wolfe decomposition algorithm using two convexity constraints. Extra corn and fish meal can be obtained but, because of shortages, at the higher prices of \$0.22 and \$0.27 per pound. Would you advise the mill to consider extra corn and fish meal and modify their blending at these prices? Why or why not?

**[7.16]** A company has two manufacturing facilities, one in Atlanta and one in Los Angeles. The two facilities produce refrigerators and washer/dryers. The production capacities of these items in Atlanta are 5000 and 7000, respectively. Similarly, the capacity of the Los Angeles facility is 8000 refrigerators and 4000 washer/dryers. The company delivers these products to three major customers in New York City, Seattle, and Miami. The customer's demand is given below:

DEMAND / CUSTOMER	NEW YORK	SEATTLE	MIAMI
Refrigerators	4000	5000	4000
Washer/dryers	3000	3000	4000

The items are transported from the manufacturing facilities to the customers via a railroad network. The unit transportation costs (no distinction is made between the two items) are summarized below. Also, because of limited space, the maximum number of refrigerators and/or washer/dryers that can be transported from a facility to a customer is given in the following table:

		CUSTOMER		
FACILITY		NEW YORK	SEATTLE	MIAMI
Atlanta	Unit shipping cost \$	7	15	8
	Max. number of units	6000	3000	8000
Los Angeles	Unit Shipping cost \$	15	12	20
	Max. number of units	3000	9000	3000

It is desired to find the shipping pattern that minimizes the total transportation cost.

- a. Formulate the problem.
- b. Use the Dantzig–Wolfe decomposition technique with two convexity constraints to solve the problem.

(*Note*: This problem is called a *multicommodity transportation problem*. The subproblem decomposes into two transportation problems. If you are familiar with the transportation algorithm, you can use it to solve the subproblems. Otherwise, use the simplex method to solve the subproblems.)

[7.17] A company owns two refineries in Dallas and New York. The company can purchase two types of crude oil: light crude oil, and heavy crude oil at the prices of \$15 and \$10 per barrel, respectively. Because of shortages, the maximum amounts of these crudes that can be purchased are 3 million and 2 million barrels, respectively. The following quantities of gasoline, kerosene, and jet fuel are produced per barrel of each type of oil:

	GASOLINE	KEROSENE	JET FUEL
Light crude oil	0.40	0.20	0.35
Heavy crude oil	0.32	0.40	0.20

Note that 5 percent and 8 percent of the light and heavy crude are lost during the refining process, respectively. The company has contracted to deliver these products to three consumers in Kansas City, Los Angeles, and Detroit. The demands of these products are given below:

	GASOLINE	KEROSENE	JET FUEL
Kansas City	300,000	800,000	_
Los Angeles	600,000	400,000	800,000
Detroit	900,000	300,000	500,000

It is desired to find the amounts that must be purchased by the company of each crude type at each of its refining facilities, and the shipping pattern of the products to Kansas City, Los Angeles, and Detroit that satisfy the demands and minimize the total cost (purchase plus shipping). The shipping and handling of a barrel of any finished product from the refineries to the consumers is given below:

	KANSAS CITY	LOS ANGELES	DETROIT
Dallas Refinery	\$0.70	\$0.50	\$0.70
New York Refinery	\$0.40	\$0.90	\$0.40

a. Formulate the problem.

b. Suggest a decomposition scheme for solving the problem.

c. Solve the problem using your scheme in Part (b).

[7.18] Assume that a linear program requires 3m/2 iterations for a solution. Also, assume that standard techniques of pivoting are used to update the basis inverse and RHS vector [together, these constitute an  $(m + 1) \times (m + 1)$  matrix if we ignore the z column]. If there is no special structure to the constraint matrix, then is there an optimal split for Dantzig-Wolfe decomposition? That is, find  $m_1 + m_2 = m$  such that the first  $m_1$  constraints form the master problem and the next  $m_2$  constraints are subproblem constraints, and the total "effort" is minimized. Let the "effort" be defined by the number of elementary operations (additions, subtractions, multiplications, and divisions).

[7.19] In the previous problem suppose that  $m_1$  and  $m_2$  are given and that the second  $m_2$  constraints are of a special structure. Specifically, suppose that the subproblem requires only 5 percent of the normal effort to yield a solution when treated by itself.

- a. Should the problem be decomposed for efficiency?
- b. Is there a critical value of the percentage effort required?

[7.20] Develop the master and the subproblem using the Dantzig–Wolfe decomposition technique for the following linear programming problem. Assume that X is polyhedral and has a special structure. Formally state the decomposition algorithm for this case.

$$\begin{array}{ll} \text{Maximize} & \mathbf{cx} + \mathbf{dy} \\ \text{subject to} & \mathbf{Ax} + \mathbf{Dy} \leq \mathbf{b} \\ & \mathbf{x} \in X. \end{array}$$

[7.21] Consider the problem: Minimize  $\mathbf{cx}$  subject to  $\mathbf{Ax} = \mathbf{b}$ ,  $\mathbf{Dx} = \mathbf{d}$ ,  $\mathbf{x} \ge \mathbf{0}$ . Suppose that  $\mathbf{w}_1^*$  and  $\mathbf{w}_2^*$  are the optimal dual solution vectors associated with the constraints  $\mathbf{Ax} = \mathbf{b}$  and  $\mathbf{Dx} = \mathbf{d}$ , respectively. Consider the problem: Maximize  $(\mathbf{w}_1^*\mathbf{A} - \mathbf{c})\mathbf{x}$  subject to  $\mathbf{x} \in X = \{\mathbf{x} : \mathbf{Dx} = \mathbf{d}, \mathbf{x} \ge \mathbf{0}\}$ . Assume that X is bounded. Let  $\mathbf{x}_1^*, \mathbf{x}_2^*, ..., \mathbf{x}_k^*$  be alternative optimal solutions of the foregoing problem that are extreme points of the set X. Show that an optimal solution of the original problem can be represented as a convex combination of  $\mathbf{x}_1^*, \mathbf{x}_2^*, ..., \mathbf{x}_k^*$ , that is,

$$\mathbf{x}^* = \sum_{\substack{j=1\\j=1}^k}^k \lambda_j \mathbf{x}_j^*$$
$$\sum_{\substack{j=1\\j=1\\k_i \ge 0, \quad j=1,...,k.}}^k \lambda_j = 1$$

Is this true if X is unbounded? Prove this assertion or give a counterexample and modify the representation statement.

[7.22] Consider the feasible and bounded problem: Minimize  $\mathbf{c}\mathbf{x}$  subject to  $\mathbf{A}\mathbf{x} = \mathbf{b}, \mathbf{x} \in X$ . Suppose that  $\mathbf{w}^*\mathbf{A} - \mathbf{c} = \mathbf{0}$  where  $\mathbf{w}^*$  is the optimal Lagrange multiplier vector associated with the constraints  $\mathbf{A}\mathbf{x} = \mathbf{b}$ . Does this imply that there exists an optimal solution  $\mathbf{x}^*$  that belongs to the interior of X? Is the converse of this implication true? Interpret your answers geometrically.

[7.23] Consider the problem: Minimize cx subject to Ax = b,  $x \in X$ . Suppose that X has a block diagonal structure. The Dantzig–Wolfe decomposition algorithm can be applied by using either one convexity constraint or several convexity constraints, one for each subproblem. Discuss the advantages and disadvantages of both strategies. Which one would you prefer and why?

**[7.24]** Develop the derivation of a lower bound on the optimal objective value when using the Dantzig–Wolfe approach for the case of an unbounded sub-problem region.

[7.25] Suppose that the columns added during each master step of the Dantzig–Wolfe decomposition algorithm are stored. In particular, suppose that the master problem at iteration p is as follows:

Minimize 
$$\sum_{j=1}^{p} (\mathbf{c}\mathbf{x}_{j})\lambda_{j}$$
  
subject to 
$$\sum_{j=1}^{p} (\mathbf{A}\mathbf{x}_{j})\lambda_{j} = \mathbf{b}$$
$$\sum_{j=1}^{p} \lambda_{j} = 1$$
$$\lambda_{j} \ge 0, \qquad j = 1, ..., p,$$

where  $\mathbf{x}_1, ..., \mathbf{x}_p$  are the extreme points generated so far. Discuss the details of such a decomposition procedure and compare this with that of Section 7.1. Illustrate by solving the problem of Section 7.2.

[7.26] Referring to Exercise 7.25, consider the following master problem:

Minimize 
$$\sum_{j=1}^{p} (\mathbf{c}\mathbf{x}_{j})\lambda_{j}$$
  
subject to 
$$\sum_{j=1}^{p} (\mathbf{A}\mathbf{x}_{j})\lambda_{j} = \mathbf{b}$$
  
$$\sum_{j=1}^{p} \lambda_{j} = 1$$
  
$$\lambda_{i} \ge 0, \qquad j = 1, ..., p.$$

Write the dual of this master problem. Suppose that the dual problem has been solved instead of this problem; how does the decomposition algorithm proceed? Give a detailed algorithmic statement and relate to the discussion in Section 7.6. Show convergence of the procedure and interpret it geometrically.

[7.27] Give a detailed analysis of the cases that may be encountered as artificial variables are used to find a starting basis of the master problem in Dantzig–Wolfe decomposition. Discuss both the two-phase method and the big–M method.

[7.28] Consider the following *cutting stock problem*. We have standard rolls of length  $\ell$ , and an order is placed requiring  $b_i$  units of length  $\ell_i$ , where i = 1,..., m. It is desired to find the minimum number of rolls that satisfy the order.

- a. Formulate the problem.
- b. Apply the Dantzig-Wolfe decomposition algorithm to solve the problem, neglecting integrality requirements. Discuss in detail. (*Hint*: Consider the column  $\mathbf{a}_j$  representing the *j*th cutting pattern. Here,  $\mathbf{a}_j$  is a vector of nonnegative integers;  $a_{ij}$ , the *i*th component, is the number of rolls of length  $\ell_i$  in the *j*th cutting pattern. Develop a scheme for generating these  $\mathbf{a}_j$ -columns. What is the master problem and the subproblem?)
- [7.29] Consider the following problem:

Describe in detail how the Dantzig–Wolfe decomposition technique can be used to solve problems of the foregoing structure. (*Hint*: Let the first set of constraints be the constraints of the master problem. The subproblem consists of the remaining constraints. Take the dual of the subproblem and solve it by decomposition. This becomes a "three–level" algorithm. The subproblem is said to have a *dual–angular structure*.)

[7.30] Consider the following *staircase structured linear program*:

$$\begin{array}{rcl} \text{Minimize } \mathbf{c}_1 \mathbf{x}_1 &+ \mathbf{c}_2 \mathbf{x}_2 &+ \mathbf{c}_3 \mathbf{x}_3 &+ \mathbf{c}_4 \mathbf{x}_4 + \dots + \mathbf{c}_T \mathbf{x}_T \\ \text{subject to} & & = \mathbf{b}_1 \\ \mathbf{B}_1 \mathbf{x}_1 &+ \mathbf{A}_2 \mathbf{x}_2 &= \mathbf{b}_2 \\ \mathbf{B}_2 \mathbf{x}_2 &+ \mathbf{A}_3 \mathbf{x}_3 &= \mathbf{b}_3 \\ \mathbf{B}_3 \mathbf{x}_3 &+ \mathbf{A}_4 \mathbf{x}_4 &= \mathbf{b}_4 \\ & & \ddots & & \vdots \\ \mathbf{B}_{T-1} \mathbf{x}_{T-1} + \mathbf{A}_T \mathbf{x}_T &= \mathbf{b}_T \\ \mathbf{x}_1, & \mathbf{x}_2, & \mathbf{x}_3, & \mathbf{x}_4, & \dots, & \mathbf{x}_{T-1}, & \mathbf{x}_T \ge 0. \end{array}$$

a. Writing  $\mathbf{x}_1$  as a convex combination (with weights  $\lambda_{1j}$ ,  $j = 1, ..., E_1$ ) of vertices in  $X_1 = {\mathbf{x} : \mathbf{A}_1 \mathbf{x}_1 = \mathbf{b}_1, \mathbf{x}_1 \ge \mathbf{0}}$ , assumed to be nonempty and bounded, use the Dantzig–Wolfe decomposition principle on the problem.

- b. For the master program obtained in Part (a), define  $X_2$  as the set of  $\lambda_{1j}$ ,  $j = 1,...,E_1$  and  $\mathbf{x}_2$  that satisfy the constraints involving only these variables (that is, not involving the variables  $\mathbf{x}_3,...,\mathbf{x}_T$ . Use the Dantzig-Wolfe decomposition principle on this master problem with subproblems solved over  $X_2$  to obtain a second-level nested decomposition of the problem.
- c. Continuing in this fashion, propose a multilevel nested decomposition algorithm for this problem.

**[7.31]** Solve the following *generalized linear programming problem* by decomposition:

[*Hint*: Let  $X = \{(a_1, a_2) : 3a_1 + 2a_2 = 6, a_1, a_2 \ge 0\}$ .]

[7.32] Consider the following problem:

Minimize 
$$\sum_{i=1}^{T} \mathbf{c}_i \mathbf{x}_i$$
  
subject to 
$$\sum_{i=1}^{T} \mathbf{A}_i \mathbf{x}_i = \mathbf{b}$$
  
$$\mathbf{x}_i \in X_i, \qquad i = 1, ..., T.$$

Show that any basis in the  $\lambda$ -space for the Dantzig-Wolfe master program having *T* convexity constraints must contain at least one  $\lambda_{ij}$  for each i = 1, ..., T.

[7.33] Many options are available while solving the subproblem(s) and the master problem in Dantzig–Wolfe decomposition. These include the following:

a. The subproblem is terminated if an extreme point  $\mathbf{x}_k$  is found with

 $z_k - \hat{c}_k > 0$ . Then  $\lambda_k$  is introduced in the master problem.

- b. Several columns can be generated from the subproblem(s) at each iteration.
- c. At least one additional column is added to the master problem while explicitly storing all the previously generated columns. In this case the master problem reduces to finding an optimal mix of all columns generated so far.

Discuss in detail the foregoing options and compare and contrast them. Elaborate on the advantages and disadvantages of each option.

[7.34] Consider the following problem:

Minimize 
$$\sum_{j=1}^{T} \mathbf{c}_{j} \mathbf{x}_{j} + \sum_{j=1}^{T} \mathbf{d}_{j} \mathbf{y}_{j}$$
  
subject to  $\mathbf{x}_{j-1} - \mathbf{x}_{j} + \mathbf{A}_{j} \mathbf{y}_{j} = \mathbf{b}_{j}, \quad j = 1, ..., T$   
 $\mathbf{x}_{T} = \mathbf{b}$   
 $\mathbf{0} \le \mathbf{x}_{j} \le \mathbf{u}_{j}, \quad j = 1, ..., T$   
 $\mathbf{0} \le \mathbf{y}_{j} \le \mathbf{u}_{j}', \quad j = 1, ..., T$ 

where  $\mathbf{x}_0$  is a known vector.

a. What class of problems lend themselves to this general structure? What is the interpretation of the vectors  $\mathbf{x}_j$  and  $\mathbf{y}_j$ ? (*Hint*: Examine

a discrete control system.)

- b. How can the Dantzig–Wolfe decomposition algorithm be applied to this system? (*Hint*: Choose every other constraint to form the master constraints.)
- c. Apply the procedure in Part (b) to solve the following problem, using  $x_0 = 80$ :

 $x_1 + x_2 + x_3 + x_4 + 2y_1 + 5y_2 + 4y_3 + 6y_4$ Minimize subject to  $x_0 - x_1$  $+ y_1$ = 40 $+ y_2$  $x_1 - x_2$ = 50  $\begin{array}{c}x_2 - x_3 \\ x_3 - x_4\end{array}$ +*y*₃ = 60  $+y_{4}$ = 40 = 30 $x_4$  $0 \le x_1, x_2, x_3, x_4 \le 40$  $0 \le y_1, y_2 \le 40$  $0 \le y_3, y_4 \le 50.$ 

[7.35] Consider the following problem:

The following implementation of the Dantzig–Wolfe decomposition principle is a possibility. The subproblem constraints are:

and the master constraints are  $\mathbf{B}_1 \mathbf{x}_1 \leq \mathbf{b}_1$ ,  $\mathbf{B}_2 \mathbf{x}_2 \leq \mathbf{b}_2$ ,...,  $\mathbf{B}_T \mathbf{x}_T \leq \mathbf{b}_T$ . Describe the details of such an algorithm. What are the advantages and the disadvantages of this procedure? Does this scheme have an economic interpretation? Use the devised algorithm to solve Exercise 7.2.

[7.36] Provide the development of Benders partitioning algorithm and the Lagrangian relaxation method given in Section 7.6 for the case of unbounded X (*without* artificially bounding this set). Give a formal and complete statement of the algorithm you develop and establish its convergence. Illustrate by applying this algorithm to Example 7.1, and identify the step-by-step relationship of this procedure with the Dantzig-Wolfe decomposition method of Section 7.4.

[7.37] Complete the solution of Example 7.3 in Section 7.6, and interpret the solution process as an application of the Benders and the Lagrangian relaxation techniques. Provide both primal and dual solutions.

[7.38] Consider the generalization of Benders partitioning algorithm for the following nonlinear and/or discrete problem:

$$\begin{array}{rcl} \text{Minimize } \mathbf{cx} &+ f(\mathbf{y})\\ \text{subject to } & \mathbf{Ax} &+ \mathbf{By} = \mathbf{b}\\ & \mathbf{x} &\geq \mathbf{0}\\ & \mathbf{y} &\in Y, \end{array}$$

where c, b, x, y are vectors, A, B are matrices, f is an arbitrary function, and Y is an arbitrary set.

a. Show that the problem can be reformulated as follows:

$$\begin{array}{ll} \text{Minimize} & z \\ \text{subject to} & z \ge f(\mathbf{y}) + \mathbf{w}(\mathbf{b} - \mathbf{B}\mathbf{y}) \\ & \mathbf{y} \in Y, \end{array} \qquad \text{for each } \mathbf{w} \in W$$

where  $W \equiv \{\mathbf{w} \text{ unrestricted}: \mathbf{wA} \leq \mathbf{c}\}$ . (*Hint*: The original problem can be reformulated as follows:

$$\operatorname{Minimize}_{\mathbf{y}\in Y} \left\{ f(\mathbf{y}) + \operatorname{minimum}_{\mathbf{A}\mathbf{x}=\mathbf{b}-\mathbf{B}\mathbf{y}}_{\mathbf{x}\geq \mathbf{0}} \right\}.$$

Now, take the dual of:

- b. Show that  $z \ge f(\mathbf{y}) + \mathbf{w}(\mathbf{b} \mathbf{B}\mathbf{y})$  for each  $\mathbf{w}\mathbf{A} \le \mathbf{c}$  if and only if  $z \ge f(\mathbf{y}) + \mathbf{w}_j(\mathbf{b} \mathbf{B}\mathbf{y})$  and  $\mathbf{d}_j(\mathbf{b} \mathbf{B}\mathbf{y}) \le 0$ , for each extreme point  $\mathbf{w}_j$  and every extreme direction  $\mathbf{d}_j$ , respectively, of the region W.
- c. Make use of Part (b) to reformulate the problem in Part (a) as follows:

$$\begin{array}{ll} \text{Minimize} & z \\ \text{subject to} & z \geq f(\mathbf{y}) + \mathbf{w}_j(\mathbf{b} - \mathbf{B}\mathbf{y}), \quad j = 1, ..., t \\ & \mathbf{d}_j(\mathbf{b} - \mathbf{B}\mathbf{y}) \leq 0, \qquad j = 1, ..., \ell \\ & \mathbf{y} \in Y, \end{array}$$

where  $\mathbf{w}_1, ..., \mathbf{w}_t$  and  $\mathbf{d}_1, ..., \mathbf{d}_\ell$  are, respectively, the extreme points and the extreme directions of W.

d. Without explicitly enumerating w₁,..., w_t and d₁,..., d_l beforehand, devise a decomposition algorithm for solving the problem in Part (c). (*Hint*: Devise the Master Problem (MP) and Subproblem (SP) as below:

$$\begin{aligned} \text{MP: Minimize} \quad z \\ \text{subject to} \quad z \geq f(\mathbf{y}) + \mathbf{w}_j (\mathbf{b} - \mathbf{B}\mathbf{y}), \quad j = 1, ..., t' \\ \mathbf{d}_j (\mathbf{b} - \mathbf{B}\mathbf{y}) \leq 0, \qquad j = 1, ..., \ell' \\ \mathbf{y} \in Y, \end{aligned}$$

where  $\mathbf{w}_1, ..., \mathbf{w}_{t'}$  and  $\mathbf{d}_1, ..., \mathbf{d}_{\ell'}$  are, respectively, the extreme points and extreme directions generated so far.

SP: Maximize 
$$w(b-By)$$
  
subject to  $wA \le c$ ,

where y is obtained from the optimal solution to the master problem.)

e. How would you obtain the optimal  $(\mathbf{x}, \mathbf{y})$  at termination of the decomposition algorithm in Part (d)? (Note: This algorithm is *Benders partitioning procedure*. Note that the set Y can be discrete, and so, the procedure can be used for solving mixed-integer problems. In this case, the master problem in Part (d) is a pure integer programming problem and the subproblem is a linear program.)

[7.39] Apply Benders partitioning procedure of Exercise 7.38 to solve the following problem [let  $((x_1, x_2)$  be x and  $(x_3, x_4)$  be y]:

[7.40] A company is planning to build several warehouses for storing a certain product. These warehouses would serve two major customers having monthly demands of 3000 and 5000 units. Three candidate warehouses having respective capacities 4000, 5000, and 6000 can be constructed. Using the estimated construction cost of the warehouses, their useful life, and time value of money, the construction cost per month for the three warehouses is estimated as \$9000, \$15,000, and \$8000, respectively. The unit transportation cost from the three candidate warehouses to the customers is given below:

	CUSTOMER		
WAREHOUSE	1	2	
1	2.50	3.00	
2	3.00	3.00	
3	3.50	3.25	

Use Benders partitioning procedure of Exercise 7.38 to determine which warehouses to construct and the corresponding shipping pattern.

[7.41] Consider the following linear program in *n* variables and having *m* constraints, where  $\mathbf{a}_{j}$ , j = 1, ..., n, and **b** are *m*-vectors:

P: Maximize 
$$\sum_{j=1}^{n} c_j x_j$$
  
subject to 
$$\sum_{j=1}^{n} \mathbf{a}_j x_j \le \mathbf{b}$$
$$\mathbf{x} \ge \mathbf{0}.$$
 (7.18)

Let  $\mathbf{w}_k = (w_{k1}, ..., w_{kn})$  be a non-zero *binary n*-vector (i.e., having components equal to zero or one). Note that there are  $k = 1, ..., 2^n - 1 \equiv K$  such distinct vectors. For each  $k \in \{1, ..., K\}$ , define an *aggregate column*  $\mathbf{g}_k \in \mathbb{R}^m$  as:

$$\mathbf{g}_k = \sum_{j=1}^n \mathbf{a}_j w_{kj}$$
, having an associated cost coefficient  $f_k = \sum_{j=1}^n c_j w_{kj}$ .

Accordingly, formulate the following linear program:

P': Maximize 
$$\sum_{k=1}^{K} f_k \lambda_k$$
  
subject to  $\sum_{k=1}^{K} \mathbf{g}_k \lambda_k \leq \mathbf{b}$  (7.19)  
 $\lambda \geq \mathbf{0}.$ 

- a. Show that Problem P can be equivalently solved as Problem P'.
- b. Noting that Problem P' has an exponential number of columns (since  $K = 2^n 1$ ), devise a column generation algorithm to solve it. (*Hint*: Given optimal dual variables associated with (7.19) for some restricted version of Problem P' having  $K' << 2^n 1$  columns, explicitly price the variables of Problem P and hence compute a most enterable column for Problem P', if one exists.)
- c. How would you recover an optimal solution to Problem P from that for P'? (*Hint*: Examine the relationship between the constraint representations (7.18) and (7.19) to write x in terms of w and  $\lambda$ .)

d. Extend the approach of Parts a-c to the case where Problem P has bounded variables of the form 0 ≤ x_j ≤ 1, j = 1,...,n (possibly after scaling). (*Hint*: Note that any solution x to this Problem P can be represented as a convex combination of the extreme points of the unit hypercube W = {w: 0 ≤ w ≤ 1} ⊆ Rⁿ, whose 2ⁿ extreme points are defined by all possible binary vectors in Rⁿ.)

[7.42] Consider the following pair of primal and dual linear programs P and D, where A is  $m \times n$  and D is  $m' \times n$ :

P: Minimize  $\mathbf{cx}$ subject to  $\mathbf{Ax} = \mathbf{b}$   $\mathbf{x} \in X \equiv \{\mathbf{x} : \mathbf{Dx} \ge \mathbf{d}, \mathbf{x} \ge \mathbf{0}\}$ D: Maximize  $\mathbf{wb} + \mathbf{vd}$ subject to  $\mathbf{wA} + \mathbf{vD} \le \mathbf{c}$ w unrestricted,  $\mathbf{v} \ge \mathbf{0}$ .

Let Problem BMP denote the Benders master problem defined by Equation (7.14).

- a. Show that the dual to Problem BMP (call this DWMP) is the Dantzig-Wolfe master program given by Equations (7.1) (7.3).
- b. Now, suppose that in Problem BMP, we impose the bounds  $\mathbf{w}^- \leq \mathbf{w} \leq \mathbf{w}^+$

on the w-variables, where the lower and upper bounds  $\mathbf{w}^-$  and  $\mathbf{w}^+$  are estimated to (possibly) capture an optimal set of values for the w-variables. Explain how this might help the Benders algorithm to converge faster to an optimal solution. (*Hint*: Examine the geometry of the tangential approximation or outer linearization interpretation of Benders (or the Lagrangian relaxation) procedure discussed in Section 7.6.)

- c. Given the bounds in Part b, suppose that we find an optimal solution  $\mathbf{w}^*$  via Benders algorithm such that  $\mathbf{w}^- < \mathbf{w}^* < \mathbf{w}^+$ . Show that  $\mathbf{w}^*$  is (part of) an optimal solution to Problem D.
- In Part c, if the stated condition does not hold true, suggest how you might adjust the bounds [w⁻, w⁺] and reiterate to optimally solve Problem D using the Benders decomposition technique. (This is referred to as a *boxstep method*.)
- e. For the Problem BMP in Part b to which we had added the bounding constraints  $\mathbf{w}^- \leq \mathbf{w} \leq \mathbf{w}^+$  (call this BMP'), designate  $\mathbf{y}^+$  and  $\mathbf{y}^-$  as the dual variables associated with the constraints  $\mathbf{w} \leq \mathbf{w}^+$  and  $-\mathbf{w} \leq -\mathbf{w}^-$ , respectively, and write the corresponding dual problem (call this DWMP'). Compare the problems DWMP and DWMP' and comment on their relative structures.
- f. Using Part e, extend the analysis of the modified Benders algorithm devised in Parts b-d to an equivalent modified implementation of the Dantzig-

Wolfe decomposition method (this is referred to as a *stabilized column* generation implementation).

[7.43] Consider the Problem BMP' defined in Exercise 7.42, and suppose that we further modify this to derive the following problem:

BMP⁺: Maximize 
$$z - \pi^+ \delta^+ - \pi^- \delta^-$$
 (7.20)

subject to 
$$z + \mathbf{w}(\mathbf{A}\mathbf{x}_j - \mathbf{b}) \le \mathbf{c}\mathbf{x}_j$$
 for  $j = 1, ..., t$  (7.21)

$$\mathbf{w}^{-} - \boldsymbol{\pi}^{-} \le \mathbf{w} \le \mathbf{w}^{+} + \boldsymbol{\pi}^{+} \tag{7.22}$$

 $(z, \mathbf{w})$  unrestricted,  $(\pi^+, \pi^-) \ge \mathbf{0}$ ,

where  $\pi^+$  and  $\pi^-$  are variable vectors, and  $\delta^+$  and  $\delta^-$  are suitable corresponding objective coefficient vectors that penalize any deviation of **w** outside the given bounds  $[\mathbf{w}^-, \mathbf{w}^+]$ .

- a. Discuss the relationship between Problems BMP' and BMP⁺. In particular, for what selection of parameter values  $\delta^+$  and  $\delta^-$  would BMP⁺ reduce to BMP'?
- b. Extend your response to Parts c and d of Exercise 7.42 to the case of Problem BMP⁺.
- c. Associate dual variables  $\lambda_j$ , j = 1,...,t,  $\mathbf{y}^+$ , and  $\mathbf{y}^-$  with the respective constraints (7.21), and the pair of bounding constraints  $\mathbf{w} \pi^+ \leq \mathbf{w}^+$  and  $-\mathbf{w} \pi^- \leq -\mathbf{w}^-$  in (7.22), and write the dual to Problem BMP⁺ (call this DWMP⁺). Translate your analysis for the modified Benders approach in Part b to describe a corresponding modified Dantzig-Wolfe algorithm as applied to Problem DWMP⁺. (This is a further extension of a *stabilized column generation* implementation with respect to that discussed in Exercise 7.42).

# NOTES AND REFERENCES

- 1. The decomposition algorithm of this chapter is an adaptation of the Dantzig–Wolfe decomposition principle [1960, 1961]. The latter was inspired by the suggestions of Ford and Fulkerson [1958b] for solving the special case of multicommodity network flow problems.
- 2. The decomposition method presented in this chapter is closely associated with the concepts of generalized Lagrangian multipliers, tangential approximation of the Lagrangian dual function, and the dual cutting plane algorithm, as discussed in Section 7.6. For further reading on these topics the reader may refer to Bazaraa, Sherali and Shetty [2006], Everett [1963], Geoffrion [1971], Lasdon [1970], Kelley [1960], and Zangwill

[1969]. Exercise 7.41 describes a counterintuitive technique here to Oguz [2002], which creates an equivalent representation of a given general linear program by exponentially blowing up the number of variables and then applying column generation. This is shown to have some computational promise for the bounded-variables case.

- 3. In addition to the Dantzig–Wolfe and similar decomposition algorithms, the literature covers a plethora of other decomposition methods. These can be classified as *price–directive* and *resource–directive* algorithms. In the former, a direction for modifying the Lagrangian multipliers of the coupling constraints is found and then a suitable step size is taken along this direction. See, for example, Geoffrion [1970], Lasdon [1970], Grinold [1972], Balas [1966b], Held, Wolfe, and Crowder [1974], Bazaraa and Goode [1979], Minoux [1986], Lubbecke and Desrosiers [2002], and Desrosiers and Lubbecke [2005]. The resource–directive algorithms proceed by finding a direction for modifying the shares of the common resources among the subproblems and then determining the step size. The reader may refer to Geoffrion [1970, 1974], Lasdon [1970], Abadie [1963], Minoux [1986], and Guignard-Spielberg [2004].
- 4. In Exercise 7.38 we described the partitioning scheme of Benders [19621 that was specialized in Section 7.6. This scheme is particularly suited for solving mixed-integer programming problems.
- 5. For an in-depth geometric analysis of the Dantzig-Wolfe decomposition algorithm, see Todd [1983]. For implementation issues, see Ho and Loute [1981, 1983]. Birge [1985] provides some further insights into this procedure, and Wittrock [1985] applies it to the dual of the staircase structured problem of Exercise 7.30. (The approach sketched in Exercise 7.30 is from Glassey [1973].) For generalizations of Dantzig-Wolfe/Benders algorithms, see Geoffrion [1972] and Burkard et al. [1985].
- 6. Marsten [1975] and Marsten et al. [1975] describe the *boxstep method* for accelerating the convergence behavior of Benders algorithm. (Related ideas can also be used to improve Lagrangian relaxation procedures.) This has inspired duality-based concepts of *stabilized column generation* for markedly improving the computational behavior of column generation procedures in general, and Dantzig–Wolfe decomposition in particular. These ideas are briefly described in Exercises 7.42 and 7.43, and are discussed in greater detail in the papers by duMerle et al. [1999] and Desaulniers et al. [2001].
- 7. Column generation methods are also frequently combined with *branch-and-price* techniques for solving (specially structured) mixed-integer programming problems. The interested reader is referred to the papers by Barnhart et al. [1998] and Vanderbeck [2000], as well as to a general review paper by Wilhelm [2001].

# EIGHT: COMPLEXITY OF THE SIMPLEX ALGORITHM AND POLYNOMIAL–TIME ALGORITHMS

In this chapter we discuss some fundamental computational complexity issues and theoretically efficient, that is to say, polynomial-time, algorithms for solving linear programming problems. We begin by discussing the issue of exponential versus polynomial-time algorithms based on a worst-case computational performance analysis. According to this classification scheme, the simplex algorithm is shown to be "bad," because it exhibits an exponential growth in effort on certain classes of problems as problem size increases. Fortunately, there are some average-case theoretical results that help resolve the discrepancy between the worst-case theoretical results and the observed practical efficiency of the simplex algorithm. However, there do exist theoretically efficient algorithms for linear programming problems that exhibit a growth in solution effort that is polynomial in the size of the problem. The two well-publicized algorithms of Khachian and Karmarkar fall in this category. Although Khachian's algorithm has failed to be of practical computational value, the underlying concept behind Karmarkar's algorithm is far more promising. We therefore relegate the development of Khachian's algorithm to the exercises (see Exercises 8.12-8.17), but treat Karmarkar's algorithm in detail in this chapter. We also comment on several interior point algorithmic variants that have been inspired by Karmarkar's algorithm, but that are computationally much more effective. Curiously, all of these algorithms are nonlinear approaches to linear programming problems. Although a preparation in nonlinear programming theory and algorithms will provide additional insights to the reader, we maintain a level of presentation, aided by geometric motivations, that will require a knowledge of only some basic linear algebra and calculus on the part of the reader. The reader is also encouraged to review the material in Chapter 2.

# 8.1 POLYNOMIAL COMPLEXITY ISSUES

As the field of Operations Research continued to develop following the birth of linear programming, a rich collection of different types of problems were introduced along with a host of competing solution algorithms. Consequently, there arose a need to be able to formally classify and compare problems and algorithms from the viewpoint of their computational tractability. To address this need, in the 1970s, computer scientists and operations research analysts introduced the issue of computational complexity of problems and algorithms. The idea here is to conduct an evaluation of the problem or algorithm based on its performance in a worst–case type of situation, with an aim to ascertain how difficult a problem is to solve in the worst case, or what is the growth in computational effort of an algorithm as a function of the size of the problem in the worst case. Such an analysis provides a *performance guarantee* for an algorithm that solves a given class of problems. Since our primary purpose is to relate this development with the study of linear programming problems, let us present some relevant issues with respect to this particular class of problems. Consider the linear programming optimization problem:

#### Minimize $\{\mathbf{cx} : \mathbf{Ax} = \mathbf{b}, \mathbf{x} \ge \mathbf{0}\},\$

where A is  $m \times n$  and where  $m, n \ge 2$ . We assume here and throughout this chapter that the data is all integer, perhaps converted to this form from rational data. By an *instance* of this problem, we mean a particular member of this class of problems having specific parameter values or data. Hence, the specification of values for m, n, c, A, and b defines an instance of a linear programming problem. The size of an instance of this problem is represented by the entities (m, n, L), where L is the number of binary bits required to record all the data of the problem and is known as the *input length* of an instance of the problem. Note that the number of binary bits required to represent a positive integer  $\Delta$  is  $\log(1 + 1)$  $\Delta$ ), where  $\left[\cdot\right]$  denotes the rounded-up value and, throughout this chapter,  $\log(\cdot)$ denotes logarithm to the base 2. For example, in order to represent any integer  $\Delta \in [2^r, 2^{r+1}-1]$  for an integer  $r \ge 1$ , we require (r+1) binary bits. If  $\Delta$  is of either sign, we can use an extra bit to record its sign, and therefore we can represent  $\Delta$  using  $1 + \lceil \log(1 + |\Delta|) \rceil$ , bits. Consequently, the data of the foregoing linear program can be recorded by a *binary encoding scheme*using the following number of bits:

$$L = \left\{ 1 + \left\lceil \log(1 + m) \right\rceil \right\} + \left\{ 1 + \left\lceil \log(1 + n) \right\rceil \right\} + \sum_{j} \left\{ 1 + \left\lceil \log\left(1 + \left| c_{j} \right| \right) \right\rceil \right\}$$
$$+ \sum_{i} \sum_{j} \left\{ 1 + \left\lceil \log\left(1 + \left| a_{ij} \right| \right) \right\rceil \right\} + \sum_{i} \left\{ 1 + \left\lceil \log\left(1 + \left| b_{i} \right| \right) \right\rceil \right\}.$$

Consider an algorithm that finitely solves a linear programming problem. In order to analyze its *computational complexity* we are required to determine an upper bound on the effort required to solve any instance of this problem. This effort may be measured in terms of the number of elementary operations such as additions, multiplications, and comparisons that are required to solve the problem as a function of the size of the problem. Fortunately, an exact count of the total number of such operations is unnecessary. We are only required to determine a function g(m, n, L) in terms of the size of the problem, such that for some sufficiently large constant  $\tau > 0$ , the total number of elementary operations required by the algorithm to solve the problem is no more than  $\tau g(m, n, L)$ . In such a case, we say that the algorithm is of order of complexity O(g(m, n, L)). When the function g(m, n, L) is a polynomial in m, n, and L, the algorithm is said to be a *polynomial-time algorithm*, or of *polynomial complexity*, or to be polynomially bounded For example, if an algorithm actually involves a maximum of, say,  $6m^2n + 15mn + 12m$  elementary operations to solve any instance of some given class of problems, where the problem size is determined by *m* and *n*, we can simply say that it is of complexity  $O(m^2 n)$  (why?). Hence, in lieu of deriving the foregoing exact expression for the effort, we are only required to ascertain that the growth in effort for this algorithm is dictated dominantly by the function  $g(m, n, L) = m^2 n$  (which, in this case, is independent of L).

Since we are only required to determine an upper bound on the solution effort, we need not compute L exactly in defining the size of an instance of a problem. In other words, if we take L as some *lower bound* on the actual number of bits required to record the data and exhibit a polynomial growth in effort as a monotone increasing function of this quantity, then this would also imply a polynomial bound on the effort in terms of the actual size of the problem. Hence, for instance, we may take L to be the following value in our analysis of linear programming problems:

$$L = \begin{bmatrix} 1 + \log m + \log n + \sum_{j} \left[ 1 + \log(1 + |c_{j}|) \right] + \sum_{i} \sum_{j} \left[ 1 + \log(1 + |a_{ij}|) \right] \\ + \sum_{i} \left[ 1 + \log(1 + |b_{i}|) \right] \end{bmatrix}.$$
 (8.1)

Our infatuation, or even obsession, with a polynomial-time algorithm can be well appreciated by comparing the growth of  $n^2$  versus  $2^n$ . Let "n" represent the size of some problem, and let  $A_1$  and  $A_2$  be two algorithms for this problem. Further suppose that Algorithm  $A_1$  is of complexity  $O(n^2)$  and that Algorithm  $A_2$  is of complexity  $O(2^n)$ . This means that there exist constants  $\tau_1$  and  $\tau_2$ such that the total number of elementary operations required by Algorithms  $A_{\rm l}$ and  $A_2$  are respectively bounded by the expressions  $\tau_1 n^2$  and  $\tau_2 2^n$ . Consequently, for a problem of size n = 50, assuming  $\tau_1 = \tau_2 = 1$ , although Algorithm  $A_1$  will perform no more than 2500 operations, the number of operations required by Algorithm  $A_2$  can get as high as  $1.1259 \times 10^{15}$ —an astronomical figure! There are two obvious anomalies with this system of evaluation. First, we would prefer low-order polynomials. A polynomial-time algorithm with complexity  $O(n^{50})$  would clearly be of no greater practical value than Algorithm  $A_2$ . Second, we would like the polynomial coefficient magnitudes to be relatively small. If  $\tau_1 = 2^{50}$  and  $\tau_2 = 1$ , then although the effort with Algorithm  $A_2$  blows up considerably faster with an increase in *n* than with Algorithm  $A_1$ , the latter algorithm is unmanageable from a practical viewpoint for any value of  $n \ge 1$ . However, Algorithm  $A_2$  is at least manageable for some sufficiently small values of n.

It is worthwhile to note the role played by the binary encoding scheme in defining a polynomial-time algorithm. Suppose that an algorithm was proposed for linear programming problems that was of order  $O(mn\Delta)$  in complexity, where  $\Delta$  is the largest coefficient in absolute value from **c**, **b**, and **A**. Then this

algorithm is *not* of polynomial complexity. In fact, defining  $L_1 = \log(\Delta)$  as representing the size of the problem (for example, for fixed *m* and *n*), we see that the algorithm is of an exponential complexity of order  $O(mn2^{L_1})$ . Suppose that we had adopted to measure the size of the problem in terms of a *stroke encoding* (or *unary encoding*) scheme, i.e., a scheme that uses one stroke for every unit of data. Then to store the integer  $\Delta > 0$  we would require  $\Delta$  strokes or spaces, so that the problem size would be determined by the triplet (*m*, *n*,  $\Delta$ ) and not by (*m*, *n*,  $\log \Delta$ ). In this case, the algorithmic effort is indeed bounded above by a polynomial in (*m*, *n*,  $\Delta$ ). Such an algorithm is referred to as being *pseudopolynomial*. We shall see later in Chapter 10 that the Hungarian algorithm for solving the linear assignment problem is pseudo-polynomial in complexity.

On the other hand, an algorithm whose complexity depends only on the number of problem parameters, as determined for linear programs by m and n, for example, and is independent of the magnitudes of these parameters, is said to be *genuinely* or *strongly polynomial*. Whereas no strongly polynomial algorithm is known to exist for general linear programming problems, such algorithms indeed exist for the special class of network structured linear programs.

In concluding this section, let us place the foregoing discussion in the context of the approach taken by computer scientists. In the domain of computer science, problems are usually posed as *decision problems* rather than *optimiza-tion problems*. For example, the linear programming *optimization problem* has as its counterpart the following linear programming *decision problem*:

Given c, b, and A (of the appropriate dimensions) and given a rational number K, does there exist a rational vector x such that Ax = b,  $x \ge 0$ , and  $cx \le K$ ?

A *polynomial-time algorithm* for a decision problem may be (informally) defined as one that can "solve" any instance of the problem using a number of elementary operations bounded above by some polynomial in the size of the problem. By "solve," we mean halt with an answer yes, given a yes-instance of the decision problem. Hence, if we have a polynomial-time algorithm, and we are given a no-instance of a problem, it is sufficient to exceed the established polynomial bound without triggering a suitable termination criterion to conclude that the answer is no. Therefore, the polynomial bound on the effort required to solve the problem holds true for all instances. Decision problems for which some polynomial-time algorithm is known to exist are said to belong to the distinguished *Class P* of problems.

It is fruitful to see the relationship between polynomial-time algorithms for optimization problems and those for decision problems. A polynomial-time algorithm for an optimization problem can clearly solve a decision problem in polynomial time (how?). Conversely, suppose that we have a polynomial-time algorithm for the linear programming decision problem. Consider an instance of the optimization problem that is feasible and bounded. Then there exists a basic feasible solution of objective value  $\leq 2^{L}$  in magnitude (see Exercise 8.11). Hence, the optimal value lies in the interval  $[-2^{L}, 2^{L}]$ . Assuming that the algorithm for solving the decision problem also actually produces a solution for a yes-instance, we can use this algorithm to solve the optimization problem by repeatedly performing a bisection search on this interval. This can be done as follows:

First, using K = 0, which is the midpoint of the current interval of uncertainty  $[-2^L, 2^L]$ , it can be found in polynomial time whether or not the optimal value lies in the interval  $[-2^L, 0]$  or  $[0, 2^L]$ . Using the appropriate interval that contains the optimal value, this interval of uncertainty can again be bisected; this process can be continued until, say, the optimal value is known to lie in the interval  $[v_1, v_2]$  where  $v_2 - v_1 < 2^{-2L}$ . Since the initial interval of uncertainty is of length  $2^{L+1}$ , and this is halved at each bisection, we can obtain this reduced interval of uncertainty after using 3L + 2 applications of the decision problem algorithm (why?). This means that we will have used a polynomial-time algorithm a polynomial number of times, and hence, we will have accomplished this in polynomial time. If a corresponding solution in this interval is not yet available, it can be obtained by applying the decision problem with the task of finding a solution x having  $\mathbf{cx} \leq v_2$ . As will be shown later in Section 8.5, given a solution with this accuracy in objective value, we can apply a polynomial time "rounding scheme" in order to determine an optimal solution to the optimization problem. Hence, the optimization problem can be solved in polynomial time by using a polynomial-time algorithm for the decision problem.

We now proceed to demonstrate that the simplex algorithm is of exponential complexity, and then present in detail a particular polynomial-time algorithm for solving linear programming problems.

# 8.2 COMPUTATIONAL COMPLEXITY OF THE SIMPLEX ALGORITHM

When Dantzig first introduced the simplex algorithm, the intuition-based reaction of the research community was that this algorithm would not prove to be very efficient. By its nature, the simplex algorithm crawls along the edges of a polyhedron and makes no attempt to skip through its interior or over higher dimensional faces. In fact, it occasionally stalls during a sequence of degenerate pivots at some extreme point. However, researchers were pleasantly surprised when, in practice, this method performed exceedingly well. For most practical problems, this method has been empirically observed to take roughly 3m/2 iterations, and seldom more than 3m iterations, where the coefficient matrix A is  $m \times n$ . As pointed out in Chapter 5, a regression equation of the type  $Km^{2.5}nd^{0.33}$ , for example, where d is the density of the matrix A, may typically predict the performance of the simplex algorithm on a given problem quite well. However, the fact remains that the algorithm is indeed entrapped in the algorithm could possibly visit. Since

$$\binom{n}{m} = \frac{n!}{m!(n-m)!} = \binom{n}{m} \binom{n-1}{m-1} \binom{n-2}{m-2} \cdots \left[ \frac{n-(m-1)}{m-(m-1)} \right] > \left( \frac{n}{m} \right)^m$$

whenever n > m, the potential of an exponential order of effort for some problems is quite plausible.

The fear of exponential effort with the simplex method was confirmed in 1971 when Victor Klee and George Minty produced a class of problems defined by some m = n equality constraints in 2n nonnegative variables, for which the simplex algorithm requires  $2^n - 1$  iterations, traversing *all* the vertices of the problem. This class of problems results by defining the feasible region as a suitable distortion of the *n*-dimensional hypercube in  $\mathbb{R}^n$ , which has  $2^n$  vertices.

Mathematically, the problem in  $\mathbb{R}^n$  may be stated as follows, where  $\varepsilon$  is some rational number in the interval (0, 1/2):

Maximize 
$$x_n$$
  
subject to  $0 \le x_1 \le 1$   
 $\varepsilon x_{j-1} \le x_j \le 1 - \varepsilon x_{j-1}$  for  $j = 2,...,n$   
 $x_j \ge 0, j = 1,...,n$ .

After suitably transforming this problem, we exhibit that, using Dantzig's rule of entering the nonbasic variable having the largest reduced cost and starting at the origin, the simplex algorithm traverses  $2^n - 1$  edges of this polytope and visits all the  $2^n$  vertices.

In order to restate this problem in a desired form, consider the linear transformation:

$$y_1 = x_1, y_j = (x_j - \varepsilon x_{j-1}) / \varepsilon^{j-1}$$
 for  $j = 2, ..., n.$  (8.2)

Using this transformation and putting  $\theta = 1/\varepsilon$ , we obtain the following equivalent problem. (The algebraic details are left to the reader in Exercise 8.5.)

Maximize 
$$\sum_{j=1}^{n} y_{j}$$
  
subject to  $y_{1} \le 1$   
 $y_{j} + 2\sum_{k=1}^{j-1} y_{k} \le \theta^{j-1}$  for  $j = 2,...,n$   
 $y_{1},...,y_{n} \ge 0.$  (8.3)

For convenience, define  $s_1,...,s_n$  as the *slack variables* associated with the *n* structural constraints in Problem (8.3). Observe that the basic solution having basic variables  $(s_1,...,s_{n-1},y_n)$  is feasible, yielding  $\mathbf{y} = (0,...,0,\theta^{n-1})$  with objective function value  $\theta^{n-1}$ . Noting the final structural constraint and the objective

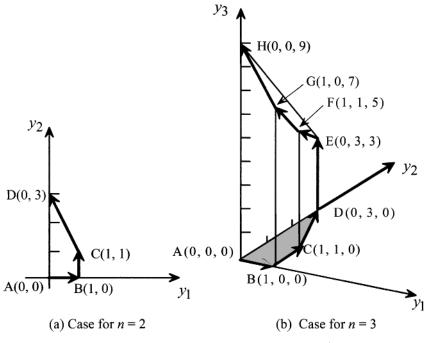


Figure 8.1. Illustration of the Klee–Minty type polytopes for *n*=2 and *n*=3.

function in Problem (8.3), this clearly corresponds to an optimal solution to this problem (why?). In Exercise 8.4 we ask the reader to verify this by computing the  $(z_j - c_j)$ -values for the nonbasic variables.

Let us now consider the case n = 2. The problem in this case is of the form to maximize  $y_1 + y_2$ , subject to  $y_1 \le 1$ ,  $y_2 + 2y_1 \le \theta$ , and  $y_1, y_2 \ge 0$ . Figure 8.1*a* shows the feasible region using  $\theta = 3$ . Note that for the origin, the basic variables are  $(s_1, s_2)$ . Hence, the  $(z_j - c_j)$ -values for  $y_1$  and  $y_2$  are both -1. Selecting  $y_1$  as the entering variable takes us to the adjacent extreme point solution with basis  $(y_1, s_2)$ . Continuing, we now follow the simplex path {A, B, C, D} shown in Figure 8.1*a*. In doing so, we traverse the  $2^2$  basic feasible solutions having respective basic variables  $(s_1, s_2)$ ,  $(y_1, s_2)$ ,  $(y_1, y_2)$ , and finally  $(s_1, y_2)$ . The reader may verify that  $z_j - c_j = -1$  for the entering variable at each iteration. Note that if we had broken the *tie* at the first iteration by selecting  $y_2$  as the entering variable, we would have solved this problem in one iteration.

Next, consider the case n = 3. The problem in this case is of the form to maximize  $y_1 + y_2 + y_3$ , subject to  $y_1 \le 1$ ,  $y_2 + 2y_1 \le \theta$ ,  $y_3 + 2y_1 + 2y_2 \le \theta^2$ , and  $y_1, y_2, y_3 \ge 0$ . Figure 8.1b shows the feasible region using  $\theta = 3$  as previously. Now, let us make the following observation. First, notice that with  $y_3 = 0$ , the

extreme points in the  $(y_1, y_2)$  space obtained for the case n = 2 are still extreme points in the present case;  $s_3$  is the third basic variable. The corresponding sets of basic variables are  $(s_1, s_2, s_3)$ ,  $(y_1, s_2, s_3)$ ,  $(y_1, y_2, s_3)$ , and  $(s_1, y_2, s_3)$ . Second, observe that in moving from each one of these bases to the next, the  $(z_j - c_j)$ value for the entering variable is -1 as for the case n = 2. The  $(z_i - c_i)$ -value for the new nonbasic variable  $y_3$  also remains at -1 throughout, since the last component of the simplex multiplier vector  $\mathbf{c}_B \mathbf{B}^{-1}$  is zero for all these bases **B**. Hence, the simplex path  $\{A, B, C, D\}$  for the case n = 2 remains a simplex path for the case n = 3 under Dantzig's entering rule. Moreover,  $y_3$  remains enterable throughout. Third, at the vertex D, we must enter  $y_3$ , and because  $s_3$  and  $y_3$  cannot both be basic,  $s_3$  must leave the basis. For the remaining iterations,  $y_3$ remains basic. Using the last equation to solve for  $y_3$  in terms of  $y_1$ ,  $y_2$ , and  $s_3$ and eliminating  $y_3$  from the problem gives the same problem as for the case n =2, except that the objective coefficients of  $y_1$  and  $y_2$  are now -1. In other words, it is as if the n = 2 problem has been changed from a maximization to a minimization problem at the end of its solution! Consequently, maintaining Dantzig's entering criterion, the simplex path simply reverses through the bases for the case n = 2, with  $y_3$  being the additional basic variable throughout. We now visit the vertices E, F, G, and H in Figure 8.1b, with respective sets of basic variables  $(s_1, y_2, y_3)$ ,  $(y_1, y_2, y_3)$ ,  $(y_1, s_2, y_3)$ , and  $(s_1, s_2, y_3)$ . Therefore, in solving this problem, we have traversed  $2^3 - 1$  edges and visited (all the)  $2^3$  extreme points in the process.

This is now readily generalized using an inductive argument. For example, for the case n = 4, we first go through the set of  $2^3$  bases having basic variables  $(s_1, s_2, s_3, s_4)$ ,  $(y_1, s_2, s_3, s_4)$ ,  $(y_1, y_2, s_3, s_4)$ ,  $(s_1, y_2, s_3, s_4)$ ,  $(s_1, y_2, y_3, s_4)$ ,  $(y_1, y_2, y_3, s_4)$ ,  $(y_1, s_2, y_3, s_4)$ , and  $(s_1, s_2, y_3, s_4)$ . This sequence is obtained by using the n = 3 case with  $s_4$  as the additional basic variable. Then,  $y_4$  enters and  $s_4$  leaves the basis, giving the set of basic variables  $(s_1, s_2, y_3, y_4)$ . The sequence of pivots reverses with the maximization problem for the n = 3 case effectively turning into a minimization problem when  $y_4$  is held basic. We next generate the  $2^3$  bases with basic variables  $(s_1, s_2, y_3, y_4)$ ,  $(y_1, s_2, y_3, y_4)$ ,  $(y_1, y_2, y_3, y_4)$ ,  $(s_1, y_2, y_3, y_4)$ ,  $(s_1, y_2, s_3, y_4)$ ,  $(y_1, y_2, s_3, y_4)$ ,  $(y_1, s_2, s_3, y_4)$ , and  $(s_1, s_2, s_3, y_4)$ . This results in  $2 \times 2^3 = 2^4$  bases over  $2^4 - 1$  pivots. The construction of the formal inductive proof is now straightforward and is left to the reader in Exercise 8.6. It is interesting to observe that for the general case n, all throughout the first  $2^{n-1}$  basic feasible solutions, the variable  $y_n$  remains enterable. Recall the definition of a stage from Chapter 4! Also, notice that at the end of  $2^{n-1}$  pivots, the basic variables are  $(s_1, s_2, ..., s_{n-2}, y_{n-1}, y_n)$ . If  $s_{n-1}$  is entered at this pivot, then the optimum results. (This corresponds to going from E to H in Figure 8.1b.) However, both  $y_1$  and  $s_{n-1}$  have  $z_j - c_j = -1$  here, and the choice of entering  $y_1$  takes us through the reverse sequence of pivots.

Notice the exorbitant amount of effort as problem size increases. Assume that the problem having *n* constraints in 2n nonnegative variables requires  $0.25n^2$ elementary operations per pivot, and that each operation takes one nanosecond  $(10^{-9} \text{ sec})$  to perform. Then, the estimated computational effort for n = 50 is 22.3 years; for n = 60 it is over 328 centuries! One may argue that the simplex algorithm did have an opportunity to solve the foregoing problem in one iteration. In fact, by scaling the columns, for example, using the transformation  $\gamma_i = 2^{-i} y_i$ , we can eliminate the ties in the entering criterion at the first iteration and thereby solve the problem in one iteration unarguably. Observe also that the rule of entering the variable that gives the maximum improvement in the objective function value also solves this problem unambiguously in one iteration. Moreover, this criterion is invariant with respect to scaling and problem representation, since it is intimately connected with the structure of the polytope itself. In 1973, however, Robert Jeroslow exhibited the existence of problem classes that yield an exponential effort with the maximum-improvement entering criterion as well. In fact, for some fixed integer  $r \ge 1$ , if one were to perform all r next pivots, and select the r-pivot simplex path that gives the best improvement in objective value, then the algorithm would still exhibit an exponential trend on some classes of problems. The root of the problem is therefore in the myopic or local viewpoint of the simplex algorithm whereby decisions are based on the local combinatorial structure of the polytope, and where the motion is restricted to an edge path.

# 8.3 KHACHIAN'S ELLIPSOID ALGORITHM

Confronted with the exponential worst-case behavior of the simplex algorithm, the question of whether there existed a polynomial-time algorithm for solving linear programming problems remained open until 1979, when it was answered affirmatively by L. G. Khachian. Khachian proposed a polynomial-time algorithm for determining a solution (if one exists) to the open set of linear inequalities  $S = \{x : Gx < g\}$ , where G is  $r \times q$  with r and  $q \ge 2$ , and where G and g have all integer components. This algorithm either finds a solution in S, if one exists, or else concludes that S is empty. Its basic mode of operation is as follows:

First, the method defines a ball or sphere in  $\mathbb{R}^{q}$ , centered at the origin and having a radius that is large enough to encompass a sufficiently large volume of S, assuming that S is nonempty. If the center of this ball is in S, then the algorithm terminates. Otherwise, the method proceeds to construct a suitable sequence of ellipsoids that are monotonically shrinking in volume, but all of which contain the region of S that was captured by the initial ball. Whenever the center of any ellipsoid is found to lie in S, the algorithm terminates. The principal result states that if S is nonempty, then the center of some ellipsoid will lie in S within a number of iterations that is bounded above by a polynomial in the size of the problem. Moreover, if this bound on the number of iterations is exceeded, then the algorithm can terminate with the assertion that S is indeed empty. Exercises 8.12–8.17 deal with the details of this algorithm. How such an algorithm helps solve the linear programming (optimization) problem in polynomial time is addressed in Exercises 8.20–8.23. In particular, it is shown that the linear programming problem to minimize { $\mathbf{cx} : \mathbf{Ax} \ge \mathbf{b}, \mathbf{x} \ge \mathbf{0}$ }, where A is  $m \times n$ , can be solved by this algorithm with an effort of complexity  $O[(m + n)^6 L]$ , where L is given by Equation (8.1).

Unfortunately, computational experience with Khachian's algorithm and its variants has been very disappointing. This has contributed to the realization that one ought to consider as "efficient" only low-order polynomial algorithms, perhaps those that are also strongly or genuinely polynomial. The practical performance of Khachian's algorithm is strongly connected with its theoretical worst-case bound. The example in Exercise 8.24 exhibits the strong dependency of algorithmic effort on the magnitudes of the input data. Hence, the initial excitement that this algorithm generated, both from the theoretical viewpoint and from the simplicity of its steps (which are programmable even on a hand calculator), fizzled out as it was realized that even problems having about 100 variables can require an enormous amount of effort. Today, Khachian's algorithm serves mainly as a theoretical tool to analyze complexity issues related with various row generation procedures for combinatorial optimization problems. We encourage the reader who is interested in the theoretical aspects of this algorithm, either from a linear or a discrete/nonlinear programming viewpoint, to study Exercises 8.12-8.17 and 8.20-8.23, as well as the relevant papers cited in the Notes and References section.

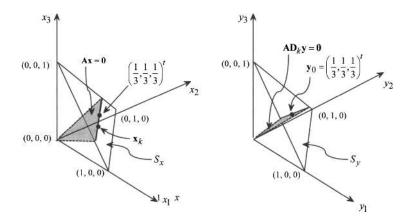
#### 8.4 KARMARKAR'S PROJECTIVE ALGORITHM

The simplex method, having undergone considerable refinement and sophistication in implementation, had no serious competition until 1984 when N. Karmarkar at AT&T Bell Laboratories proposed a new polynomial-time algorithm for linear programming problems. This algorithm addresses linear programming problems of the following form:

$$\begin{array}{rcl} \text{Minimize} & \mathbf{cx} \\ \text{subject to} & \mathbf{Ax} &= \mathbf{0} \\ & \mathbf{1x} &= 1 \\ & \mathbf{x} &\geq \mathbf{0}, \end{array} \tag{8.4}$$

where A is  $m \times n$  of rank  $m, n \ge 2$ , c and A are all integers, 1 is a row vector of n ones, and where the following assumptions (Al) and (A2) hold:

(A1) The point 
$$\mathbf{x}_0 = \left(\frac{1}{n}, ..., \frac{1}{n}\right)^T$$
 is feasible in Problem (8.4).



#### Figure 8.2. Projective transformation of the feasible region.

(A2) The optimal objective value of Problem (8.4) is zero.

At first glance, the form of the linear program (8.4) and the accompanying assumptions (Al) and (A2) may appear to be unduly restrictive. However, as shown later, any general linear programming problem can be (polynomially) cast in this form through the use of artificial variables, an artificial bounding constraint, and through variable redefinitions, if necessary. Moreover, we will show that the analysis under these conditions can be readily extended to polynomially solve the general linear programming problem. Let us therefore proceed with the derivation of a polynomial–time algorithm to solve Problem (8.4) under assumptions (Al) and (A2). Note that under these assumptions, Problem (8.4) is feasible and bounded, and hence, has an optimum.

Starting with  $\mathbf{x}_0 = (1/n,...,1/n)^t$  and k = 0, the algorithm performs the following iterative steps, given any feasible solution  $\mathbf{x}_k > \mathbf{0}$ . Define the diagonal matrix  $\mathbf{D}_k = \text{diag}\{x_{k1},...,x_{kn}\}$ , where  $\mathbf{x}_k = \{x_{k1},...,x_{kn}\}^t$ , and consider the following variable transformation:

$$\mathbf{y} = \frac{\mathbf{D}_k^{-1}\mathbf{x}}{\mathbf{1}\mathbf{D}_k^{-1}\mathbf{x}}$$

that is,

$$y_{i} = \frac{x_{i} / x_{ki}}{\sum_{j=1}^{n} (x_{j} / x_{kj})}$$
 for  $i = 1, ..., n.$  (8.5a)

Observe that the feasible region in Problem (8.4) is described by the intersection of the (n - m)-dimensional linear subspace defined by the homogeneous set of equalities  $A\mathbf{x} = \mathbf{0}$  with the (n - 1)-dimensional simplex  $S_x = {\mathbf{x} : \mathbf{1x} = 1, \mathbf{x} \ge \mathbf{0}}$ . The intersection is some (n - m - 1)-dimensional region. Figure 8.2 illustrates a situation in n = 3 dimensions with a single (m = 1) homogeneous equality constraint. Under the transformation (8.5a), any point in  $S_x$  is transformed into a

point in the (n - 1)-dimensional simplex  $S_y = \{\mathbf{y}: \mathbf{1y} = 1, \mathbf{y} \ge \mathbf{0}\}$ . In particular, the current point  $\mathbf{x}_k$  is transformed into the point  $\mathbf{y}_0 = (1/n, ..., 1/n)^t$ , the center of the simplex  $S_y$  (see Figure 8.2). Note that if we were to have used the *affine transformation*  $\mathbf{y}' = \mathbf{D}_k^{-1}\mathbf{x}$ , which is simply a scaling operation, then a point  $\mathbf{x} \in S_x$  would, for example, transform into a point  $\mathbf{y}'$  as shown in Figure 8.3. If this point  $\mathbf{y}'$  is projected onto  $S_y$  along the ray defined by the origin and  $\mathbf{y}'$ , then we would obtain the point  $\mathbf{y}$  given by the transformation (8.5a), as shown in Figure 8.3. This amounts to dividing  $\mathbf{y}'$  by the sum of its components, as in transformation (8.5a), so that the components of  $\mathbf{y}$  sum to one. For this reason, the transformation (8.5a) is known as a *projective transformation*. Performing this operation on the feasible region in the  $\mathbf{x}$ -space results in the feasible region in the  $\mathbf{y}$ -space as illustrated in Figure 8.2.

To algebraically describe this feasible region in the y-space, consider the inverse projective transformation obtained by solving for x in  $S_x$  from Equation (8.5a).

This yields  $\mathbf{x} = (\mathbf{D}_k \mathbf{y})(\mathbf{1}\mathbf{D}_k^{-1}\mathbf{x})$ . Since  $\mathbf{1}\mathbf{x} = 1$  in  $S_x$ , we have  $(\mathbf{1}\mathbf{D}_k \mathbf{y})(\mathbf{1}\mathbf{D}_k^{-1}\mathbf{x}) = 1$ . Hence,  $(\mathbf{1}\mathbf{D}_k^{-1}\mathbf{x}) = 1/(\mathbf{1}\mathbf{D}_k\mathbf{y})$ . Substituting this into the previous expression for  $\mathbf{x}$  yields

$$\mathbf{x} = \frac{\mathbf{D}_k \mathbf{y}}{\mathbf{1}\mathbf{D}_k \mathbf{y}} \,. \tag{8.5b}$$

Therefore, the transformation (8.5a, b) maps points from the simplex  $S_x$  onto the simplex  $S_y$ , and vice versa.

Under the transformation (8.5a, b), the linear program (8.4) equivalently becomes the following problem in the y-space over a subset of the simplex  $S_{v}$ :

Minimize 
$$\left\{ \frac{\mathbf{c}\mathbf{D}_{k}\mathbf{y}}{\mathbf{1}\mathbf{D}_{k}\mathbf{y}} : \mathbf{A}\mathbf{D}_{k}\mathbf{y} = \mathbf{0}, \mathbf{1}\mathbf{y} = \mathbf{1}, \mathbf{y} \ge \mathbf{0} \right\}$$
. (8.6)

Note that although the constraints remain linear because Ax = 0 is homogeneous, the objective function has been transformed into a quotient of linear functions. This type of problem is known as a *linear fractional programming problem*. However, by Assumption (A2), the optimal objective value in Equation (8.6) is zero. Hence, we can equivalently minimize the numerator in the problem, since the denominator is positive and bounded away from zero for all  $y \in S_y$ . This leads to the following problem:

$$Minimize\{\overline{\mathbf{c}}\mathbf{y}: \mathbf{P}\mathbf{y} = \mathbf{P}_0, \mathbf{y} \ge \mathbf{0}\},\tag{8.7}$$

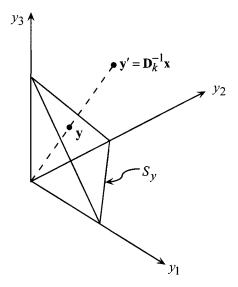
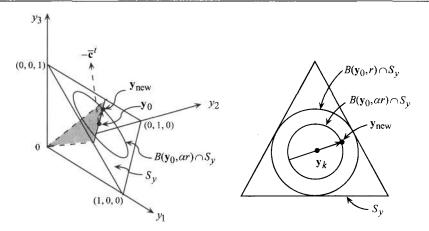


Figure 8.3. Projective transformation.

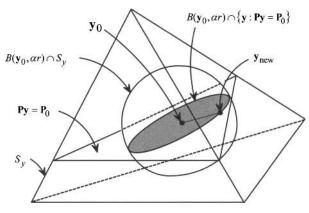


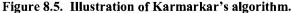


where

$$\overline{\mathbf{c}} \equiv \mathbf{c} \mathbf{D}_k, \quad \mathbf{P} \equiv \begin{bmatrix} \mathbf{A} \mathbf{D}_k \\ \mathbf{1} \end{bmatrix} \text{ and } \mathbf{P}_0 \equiv \begin{bmatrix} \mathbf{0} \\ \mathbf{1} \end{bmatrix}.$$

Rather than solve Problem (8.7), which is equivalent to solving the original problem, we will optimize a particular simpler *restriction* of this problem. This will yield a new feasible solution. By iteratively repeating this step, we shall be able to polynomially obtain an optimal solution to the original problem.





To define this restriction, consider the *n*-dimensional sphere or ball  $B(\mathbf{y}_0, r)$  with center at  $\mathbf{y}_0 = (1/n, ..., 1/n)^t$  and with the appropriate radius *r* such that the intersection of this ball with the simplex constraint  $\{\mathbf{y} : \mathbf{1y} = 1\}$  is an (n - 1)-dimensional ball having the same center and radius, which is inscribed within  $S_y$  (see Figure 8.4). Note that this radius *r* is the distance from the center  $(1/n, ..., 1/n)^t$  of the simplex to the center of one of its facets. But the facets of  $S_y$  are simply one lower dimensional simplices. Hence, considering the facet at which the component  $y_1$  is zero, for example, we obtain *r* as the distance from  $(1/n, ..., 1/n)^t$  to  $(0, 1/(n-1), ..., 1/(n-1))^t$ . This gives  $r = 1/\sqrt{n(n-1)}$ .

Consider a restriction of Equation (8.7) in which we seek to minimize  $\overline{\mathbf{cy}}$  subject to  $\mathbf{Py} = \mathbf{P}_0$ ,  $\mathbf{y} \ge \mathbf{0}$ , and  $\mathbf{y} \in B(\mathbf{y}_0, \alpha r)$ , where  $0 < \alpha < 1$  is some constant. The specific choice of  $\alpha$  is addressed later. Note that we have shrunk the inscribed ball by the factor  $\alpha$ , and so its radius is  $\alpha r$ . Moreover, by remaining feasible to this restriction, the iterates remain strictly positive. Since  $\mathbf{y} \ge \mathbf{0}$  is implied by the intersection of the ball and the simplex constraint  $\{\mathbf{y} : \mathbf{ly} = 1\}$ , this restriction is equivalent to the problem:

$$Minimize\{\overline{\mathbf{c}}\mathbf{y}: \mathbf{P}\mathbf{y} = \mathbf{P}_0, (\mathbf{y} - \mathbf{y}_0)^t (\mathbf{y} - \mathbf{y}_0) \le \alpha^2 r^2\},$$
(8.8)

where  $\{\mathbf{y} : (\mathbf{y} - \mathbf{y}_0)^t (\mathbf{y} - \mathbf{y}_0) \le \alpha^2 r^2\}$  describes the ball  $B(\mathbf{y}_0, \alpha r)$ . Figure 8.4 depicts the feasible region over the two-dimensional simplex (for n = 3).

Observe that the system  $\mathbf{Py} = \mathbf{P}_0$  defines an (n - m - 1)-dimensional affine subspace that passes through the center of the ball  $B(\mathbf{y}_0, \alpha r)$ . Hence, the feasible region in Problem (8.8) is an (n - m - 1)-dimensional ball centered at  $\mathbf{y}_0$ . Figure 8.5 illustrates a situation for n = 4, and m = 1 over an n - 1 = 3 dimensional simplex. It should be evident that the optimal solution to Problem (8.8) is obtained by simply projecting the negative gradient of the objective function  $-\overline{\mathbf{c}}^t$ , centered at  $\mathbf{y}_0$ , onto the *null space*, or the constraint surface, of

 $\mathbf{P}\mathbf{y} = \mathbf{P}_0$ , and then moving from  $\mathbf{y}_0$  along this projected direction to the boundary of the ball  $B(\mathbf{y}_0, \alpha r)$ . (See Figures 8.4 and 8.5.) Observe that the simplicity of this solution process is a consequence of the fact that we are optimizing a linear function over a ball, and that we are currently located at the center of this ball. Denoting the projection of the gradient vector  $\mathbf{\bar{c}}^t$  as (the column vector)  $\mathbf{c}_p$  and the optimum to Problem (8.8) as  $\mathbf{y}_{new}$ , we get

$$\mathbf{y}_{\text{new}} = \mathbf{y}_0 - \alpha r \frac{\mathbf{c}_p}{\|\mathbf{c}_p\|}.$$
 (8.9a)

[Note that if  $\mathbf{c}_p = \mathbf{0}$ , then any feasible solution is optimal (why?), and we may terminate with  $\mathbf{x}_k$  as an optimal solution to Problem (8.4).]

In order to calculate  $\mathbf{c}_p$ , observe that since  $\mathbf{c}_p$  lies on the constraint surface of  $\mathbf{P}\mathbf{y} = \mathbf{P}_0$ , the vector  $(\mathbf{\overline{c}}^t - \mathbf{c}_p)$  is contained in the space spanned by the gradients to  $\mathbf{P}\mathbf{y} = \mathbf{P}_0$ . Hence, there exists a vector  $\mathbf{\overline{w}}$  such that  $\mathbf{P}^t \mathbf{\overline{w}} = \mathbf{\overline{c}}^t - \mathbf{c}_p$ . Multiplying both sides by  $\mathbf{P}$ , we get  $\mathbf{PP}^t \mathbf{\overline{w}} = \mathbf{P}\mathbf{\overline{c}}^t$ , because  $\mathbf{Pc}_p = \mathbf{0}$  by definition. Noting that  $\mathbf{A}$  is of full row rank and that  $\mathbf{x}_k > \mathbf{0}$ , the square matrix  $\mathbf{PP}^t$  is invertible (see Exercise 8.25). This yields  $\mathbf{\overline{w}} = (\mathbf{PP}^t)^{-1}\mathbf{P}\mathbf{\overline{c}}^t$ . Hence, we have  $\mathbf{c}_p = \mathbf{\overline{c}}^t - \mathbf{P}^t \mathbf{\overline{w}}$  given as

$$\mathbf{c}_{p} = \left[\mathbf{I} - \mathbf{P}^{t} \left(\mathbf{P}\mathbf{P}^{t}\right)^{-1} \mathbf{P}\right] \overline{\mathbf{c}}^{t}.$$
(8.9b)

In Exercise (8.26), we ask the reader to use an alternative approach to show that the optimal solution to Problem (8.8) is given by Equations (8.9a, b). We remark here that the solution  $\overline{\mathbf{w}}$  is the solution to the *least-squares problem* of minimizing  $\|\overline{\mathbf{c}}^t - \mathbf{P}^t \mathbf{w}\|^2$  over  $\mathbf{w} \in R^{(m+1)}$  (see Exercise 8.27). Hence, in lieu of explicitly computing  $\mathbf{c}_p$  using Equation (8.9b), we may obtain  $\mathbf{c}_p$  by deriving a solution  $\overline{\mathbf{w}}$  to this problem by using any nonlinear search method, and then setting  $\mathbf{c}_p = \overline{\mathbf{c}}^t - \mathbf{P}^t \overline{\mathbf{w}}$ . In either case, the formula (8.9b) gives  $\mathbf{c}_p$ .

Given  $\mathbf{y}_{\text{new}}$  in Equation (8.9a), the corresponding revised vector  $\mathbf{x}_{k+1}$  in the x-space is obtained via the inverse transformation (8.5b) as

$$\mathbf{x}_{k+1} = \frac{\mathbf{D}_k \mathbf{y}_{\text{new}}}{\mathbf{1}\mathbf{D}_k \mathbf{y}_{\text{new}}}.$$
(8.10)

Observe that  $\mathbf{y}_{\text{new}} > \mathbf{0}$  since it lies in the interior of the (n - 1)-dimensional sphere inscribed in  $S_y$ . Hence,  $\mathbf{x}_{k+1} > \mathbf{0}$  in Equation (8.10). This completes one iteration. The process may now be repeated after incrementing k by one. As shown in Section 8.5, the objective value in Problem (8.4) of the sequence of

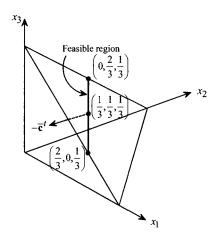
iterates thus generated approaches the optimal objective value of zero in the limit as  $k \to \infty$ , although not necessarily monotonically. Hence, for practical purposes, this process may be terminated when the objective value gets sufficiently close to zero.

For theoretical purposes, consider the following lower bound L on the input length for Problem (8.4):

$$L = \left\lceil 1 + \log\left(1 + \left|c_{j \max}\right|\right) + \log\left(\left|\det_{\max}\right|\right)\right\rceil,$$

where  $|c_{j \max}|$  is the largest numerical value of any cost coefficient  $c_j$ , and  $|\det_{\max}|$  is the largest numerical value of the determinant of any basis for Problem (8.4). It follows from a property of the determinants stated in Exercise 8.9 that L is indeed a lower bound on the input length for Problem (8.4), since  $\log(|\det_{\max}|) \leq \log(1+m) + \sum_i \sum_j \log(1+|a_{ij}|)$ . (Note that an alternative, although larger, lower bounding value of L is given by replacing  $\log(|\det_{\max}|)$  with the latter term, as illustrated in Example 8.2.) In the next section, we shall demonstrate that by using a value of  $\alpha = (n-1)/3n$ , the algorithm produces a solution of objective value smaller than  $2^{-L}$  within 10nL iterations, with an overall effort of polynomial complexity  $O(n^{3.5}L)$ . Once this occurs, an exact extreme point optimal solution to Problem (8.4) may be obtained via the following polynomial-time procedure.

Starting with the final iterate  $\mathbf{x}_k$  obtained with objective value  $\mathbf{cx}_k < 2^{-L}$ , this procedure finds an extreme point solution with at least as good an objective value using the following method known as a *purification scheme*. If *n* linearly independent constraints are binding at  $\mathbf{x}_k$ , then it is already a basic feasible solution. Otherwise, there exists a direction  $\mathbf{d} \neq \mathbf{0}$  lying in the null space of the binding constraints, that is, satisfying the homogeneous equality system corresponding to the binding constraints. The method now moves the current iterate along the direction  $\mathbf{d}$  if  $\mathbf{cd} < 0$ , and along the direction  $-\mathbf{d}$  otherwise, until some constraint blocks any further motion by feasibility considerations. This motion must be blocked because the feasible region is bounded. Note that at the new solution, the objective value is no more than  $\mathbf{cx}_k < 2^{-L}$  and at least one additional linearly independent constraint is binding. Proceeding in this fashion, a basic feasible solution  $\overline{\mathbf{x}}$  to Problem (8.4) can be obtained having an objective value strictly less than  $2^{-L}$ .



## Figure 8.6. Illustration for Example 8.1.

Note that this process involves at most n - (m + 1) such steps, since it begins with the (m + 1) linearly independent equality constraints in Problem (8.4) binding and then adds at least one additional linearly independent binding constraint to this set at each step. Moreover, note that each step is of polynomial complexity (why?). Hence,  $\bar{\mathbf{x}}$  is determined from the final iterate  $\mathbf{x}_k$  in polynomial time. (See Exercise 8.31 for efficiently implementing this process with a polynomial bound of  $O(m^2 n)$ .)

We now show that this resulting extreme point solution  $\overline{\mathbf{x}}$  is indeed optimal for Problem (8.4). For this reason, the process is known as an *optimal rounding routine*. Since the data is all integer, any basic feasible solution for Problem (8.4) with basis **B** has objective value " $\mathbf{c}_B \mathbf{B}^{-1} \mathbf{b}$ " given by N/D, where Nand D are integers, and where  $D \equiv |\det \mathbf{B}|$  (why?). But  $D < 2^L$ , where L is defined as previously. Hence, by Assumption (A2), any *nonoptimal* extreme point solution for Problem (8.4) must have a positive objective value  $N/D \ge 1/D$  $> 2^{-L}$ . But because  $0 \le \mathbf{c} \mathbf{x} < 2^{-L}$ , we must therefore have  $\mathbf{c} \mathbf{x} = 0$ , i.e.,  $\mathbf{\overline{x}}$  is an optimal solution to Problem (8.4).

#### Summary of Karmarkar's Algorithm

#### **INITIALIZATION**

Compute  $r = 1/\sqrt{n(n-1)}$ ,  $L = \left[1 + \log\left(1 + \left|c_{j \max}\right|\right) + \log\left(\left|\det_{\max}\right|\right)\right]$ , and select  $\alpha = (n-1)/3n$ . Let  $\mathbf{x}_0 = (1/n, \dots, 1/n)^t$  and put k = 0.

#### MAIN STEP

If  $\mathbf{cx}_k < 2^{-L}$ , use the optimal rounding routine to determine an optimal solution, and stop. (Practically, since  $2^{-L}$  may be very small, one may terminate when  $\mathbf{cx}_k$  is less than some other desired tolerance.) Otherwise, define

$$\mathbf{D}_{k} = \operatorname{diag}\{\mathbf{x}_{k1}, ..., \mathbf{x}_{kn}\}, \qquad \mathbf{y}_{0} = \left(\frac{1}{n}, ..., \frac{1}{n}\right)^{t},$$
$$\mathbf{P} = \begin{bmatrix} \mathbf{A}\mathbf{D}_{k} \\ \mathbf{1} \end{bmatrix} \qquad \text{and} \qquad \overline{\mathbf{c}} = \mathbf{c}\mathbf{D}_{k}$$

and compute

$$\mathbf{y}_{\text{new}} = \mathbf{y}_0 - \alpha r \frac{\mathbf{c}_p}{\|\mathbf{c}_p\|}, \quad \text{where } \mathbf{c}_p = \left[\mathbf{I} - \mathbf{P}^t (\mathbf{P}\mathbf{P}^t)^{-1} \mathbf{P}\right] \overline{\mathbf{c}}^t.$$

Hence, obtain  $\mathbf{x}_{k+1} = (\mathbf{D}_k \mathbf{y}_{\text{new}})/(1\mathbf{D}_k \mathbf{y}_{\text{new}})$ . Increment k by one and repeat the Main Step.

#### **OPTIMAL ROUNDING ROUTINE**

Starting with  $\mathbf{x}_k$ , determine an extreme point solution  $\overline{\mathbf{x}}$  for Problem (8.4) with  $\mathbf{c}\overline{\mathbf{x}} \leq \mathbf{c}\mathbf{x}_k < 2^{-L}$ , using the earlier *purification scheme*. Terminate with  $\overline{\mathbf{x}}$  as an optimal solution to Problem (8.4).

#### Example 8.1

Consider the linear programming problem:

Here, n = 3 and m = 1. The feasible region of dimension n - m - 1 = 1 is illustrated in Figure 8.6. Clearly, the point  $\mathbf{x}_0 = (1/3, 1/3, 1/3)^t$  is feasible and the solution  $(2/3, 0, 1/3)^t$  is optimal with objective value zero. Hence, Assumptions (Al) and (A2) are satisfied. We also have  $r = 1/\sqrt{6}$  and  $\alpha = 2/9$ .

# **Iteration 1**

Starting with  $\mathbf{x}_0$  and k = 0, we define  $\mathbf{D}_0 = \text{diag}(1/3, 1/3, 1/3)$ . Noting that  $\mathbf{1D}_k^{-1}\mathbf{x} = \sum_i 3x_i = 3$ , the projective transformation (8.5a) gives  $\mathbf{y} \equiv \mathbf{x}$ . Hence, the problem in the y-space coincides with that of Figure 8.6. The current point in the y-space, as always, is  $\mathbf{y}_0 = (1/3, 1/3, 1/3)^t$ .

We now compute  $\overline{\mathbf{c}} = \mathbf{cD}_k = (0, 1/3, 0)$ . For use in Equation (8.9b), we compute the following using  $\mathbf{A} = [1, 1, -2]$ :

Complexity of the Simplex Algorithm and Polynomial-Time Algorithms

$$\mathbf{P} = \begin{bmatrix} \mathbf{A}\mathbf{D}_k \\ \mathbf{1} \end{bmatrix} = \begin{bmatrix} 1/3 & 1/3 & -2/3 \\ 1 & 1 & 1 \end{bmatrix}, \quad \mathbf{P}\mathbf{P}^t = \begin{bmatrix} 2/3 & 0 \\ 0 & 3 \end{bmatrix}, \quad (\mathbf{P}\mathbf{P}^t)^{-1} = \begin{bmatrix} 3/2 & 0 \\ 0 & 1/3 \end{bmatrix}$$
$$(\mathbf{P}\mathbf{P}^t)^{-1}\mathbf{P} = \begin{bmatrix} 1/2 & 1/2 & -1 \\ 1/3 & 1/3 & 1/3 \end{bmatrix}, \quad \mathbf{P}^t(\mathbf{P}\mathbf{P}^t)^{-1}\mathbf{P} = \begin{bmatrix} 1/2 & 1/2 & 0 \\ 1/2 & 1/2 & 0 \\ 0 & 0 & 1 \end{bmatrix}.$$

From Equation (8.9b), we obtain

$$\mathbf{c}_{p} = \begin{bmatrix} 1/2 & -1/2 & 0 \\ -1/2 & 1/2 & 0 \\ 0 & 0 & 0 \end{bmatrix} \begin{bmatrix} 0 \\ 1/3 \\ 0 \end{bmatrix} = \begin{bmatrix} -1/6 \\ 1/6 \\ 0 \end{bmatrix}, \quad \|\mathbf{c}_{p}\| = \sqrt{1/6^{2} + 1/6^{2} + 0} = \sqrt{2}/6.$$

Observe that the direction  $-\mathbf{c}_p$  takes us from  $(1/3, 1/3, 1/3)^t$  toward the optimal solution  $(2/3, 0, 1/3)^t$  in this case. Using Equation (8.9a), this gives us

$$\mathbf{y}_{\text{new}} = \begin{bmatrix} 1/3\\ 1/3\\ 1/3 \end{bmatrix} - (2/9)(1/\sqrt{6})(6/\sqrt{2}) \begin{bmatrix} -1/6\\ 1/6\\ 0 \end{bmatrix} = \begin{bmatrix} 0.397484\\ 0.269183\\ 0.333333 \end{bmatrix}$$

Transforming into the x-space via Equation (8.10), we obtain  $\mathbf{x}_1 = \mathbf{y}_{new}$  for this first iteration. The present objective value is  $\mathbf{cx}_1 = 0.269183$ .

#### **Iteration 2**

We now have k = 1. We define

 $\mathbf{D}_1 = \text{diag}\{0.397484, 0.269183, 0.333333\}, \quad \overline{\mathbf{c}} = \mathbf{c}\mathbf{D}_k = (0, 0.269183, 0)$ and

$$\mathbf{P} = \begin{bmatrix} \mathbf{A}\mathbf{D}_k \\ \mathbf{1} \end{bmatrix} = \begin{bmatrix} 0.397484 & 0.269183 & -0.6666666 \\ 1 & 1 & 1 \end{bmatrix}.$$

From Equation (8.9b), we compute

$$\mathbf{c}_p = \left[\mathbf{I} - \mathbf{P}^t (\mathbf{P}\mathbf{P}^t)^{-1} \mathbf{P}\right] \mathbf{\bar{c}}^t = \begin{bmatrix} -0.1324029\\ 0.1505548\\ -0.0181517 \end{bmatrix}$$
 and  $\|\mathbf{c}_p\| = 0.2013121.$ 

Substituting into Equation (8.9a) gives, using  $\alpha r / \left\| \mathbf{c}_{p} \right\| = 0.4506524$ , that

$$\mathbf{y}_{\text{new}} = \begin{bmatrix} 1/3\\ 1/3\\ 1/3 \end{bmatrix} - 0.4506524 \begin{bmatrix} -0.1324029\\ 0.1505548\\ -0.0181517 \end{bmatrix} = \begin{bmatrix} 0.3930009\\ 0.2654855\\ 0.3415134 \end{bmatrix}.$$

From Equation (8.10), we obtain

$$\mathbf{D}_{1}\mathbf{y}_{\text{new}} = \begin{bmatrix} 0.1562112\\ 0.0714641\\ 0.1138378 \end{bmatrix}, \qquad \mathbf{1}\mathbf{D}_{1}\mathbf{y}_{\text{new}} = 0.3415131,$$
$$\mathbf{x}_{2} = \frac{\mathbf{D}_{1}\mathbf{y}_{\text{new}}}{\mathbf{1}\mathbf{D}_{1}\mathbf{y}_{\text{new}}} = \begin{bmatrix} 0.457409\\ 0.209258\\ 0.333333 \end{bmatrix}.$$

This completes the second iteration. The current objective function value is  $\mathbf{cx}_2 = 0.209258$ .

It should be evident that the iterates  $\mathbf{x}_k$  being generated are of the type  $(1/3 + \theta, 1/3 - \theta, 1/3)^t$  where  $\theta$  is gradually increasing. In fact, by carrying out these computations, it may be verified that  $\theta$  approaches 1/3 in the limit as  $k \to \infty$ . Note that  $L = \lceil 1 + \log(2) + \log(3) \rceil = 4$ , and so,  $2^{-L} = 0.0625$  for our problem. Hence, theoretically, we may halt the computations when  $\mathbf{cx}_k < 0.0625$ . This happens for k = 6, for which we obtain  $\mathbf{x}_6 = (0.606509, 0.060158, 0.333333)^t$ , with  $\mathbf{cx}_6 = 0.060158$ .

Finally, let us optimally round this solution. Note that only the two (linearly independent) equality constraints in the problem are binding at  $\mathbf{x}_6$ . Hence, we need to first determine a solution  $\mathbf{d} = (d_1, d_2, d_3) \neq \mathbf{0}$  to the homogeneous system  $d_1 + d_2 - 2d_3 = 0$  and  $d_1 + d_2 + d_3 = 0$ . Solving for  $d_1$  and  $d_3$  in terms of  $d_2$ , we get  $d_1 = -d_2$  and  $d_3 = 0$ . Arbitrarily taking  $d_2 = 1$  gives the direction  $\mathbf{d} = (-1, 1, 0)^t$ . Since  $\mathbf{cd} = 1 > 0$ , we move along the direction  $-\mathbf{d} = (1, -1, 0)^t$ . The constraint  $x_2 \ge 0$  blocks the motion along this direction after a step length of 0.060158 and yields the required third linearly independent constraint. The new solution  $\overline{\mathbf{x}} = (0.666667, 0, 0.333333)^t$  is therefore an extreme point solution, which is moreover optimal.

#### Example 8.2

As another illustration of the computations and the progress of the iterates in Karmarkar's algorithm, consider the linear program of the form (8.4):

Note that the solution  $\mathbf{x}_0 = (1/5, 1/5, 1/5, 1/5)^t$  is feasible here. Observe from the second constraint that the objective value is nonnegative for all feasible solutions, while it is zero for the feasible solution  $\mathbf{x}^* = (0, 2/5, 2/5, 0, 1/5)^t$ . Hence,  $\mathbf{x}^*$  is optimal with objective value zero, and so, the required assumptions (Al) and (A2) hold true.

We now have n = 5, so  $r = 1/\sqrt{20}$  and  $\alpha = 4/15$ . Following the earlier suggestion of using  $\log(1+m) + \sum_i \sum_j \log(1+|a_{ij}|)$  in lieu of having to compute  $\log(|\det_{\max}|)$ , we have  $L = \lceil 1 + \log(5) + \log(3) + \{4 \log(2) + 3 \log(3) + \log(5)\} \rceil =$ 

16, so that  $2^{-L} = 0.00001526$ . We start with the known feasible, positive solution  $\mathbf{x}_0$  with objective value 0.2.

#### **Iteration 1**

The following quantities are computed:

$$\mathbf{D}_{0} = \operatorname{diag}\{0.2, 0.2, 0.2, 0.2, 0.2\}, \quad \mathbf{y}_{0} = (0.2, 0.2, 0.2, 0.2, 0.2)^{t}, \\ \overline{\mathbf{c}} = (-0.2, -0.4, 0, 0, 0.8), \\ \mathbf{P} = \begin{bmatrix} 0.2 & -0.2 & 0.4 & 0.0 & -0.4 \\ 0.2 & 0.4 & 0.0 & 0.2 & -0.8 \\ 1.0 & 1.0 & 1.0 & 1.0 \end{bmatrix}, \\ \mathbf{I} - \mathbf{P}^{t} (\mathbf{P} \mathbf{P}^{t})^{-1} \mathbf{P} \end{bmatrix} = \begin{bmatrix} 0.6947 & -0.1474 & -0.3754 & -0.2175 & 0.0456 \\ -0.1474 & 0.2737 & 0.2211 & -0.3579 & 0.0105 \\ -0.3754 & 0.2211 & 0.2854 & -0.1181 & -0.0129 \\ -0.2175 & -0.3579 & -0.1181 & 0.7415 & -0.0480 \\ 0.0456 & 0.0105 & -0.0129 & -0.0480 & 0.0047 \end{bmatrix} \\ \mathbf{c}_{p} = (-0.0435, -0.0716, -0.0236, 0.1483, -0.0096)^{t}, \qquad \|\mathbf{c}_{p}\| = 0.1722 \\ \mathbf{y}_{new} = \mathbf{y}_{0} - \frac{\alpha r \mathbf{c}_{p}}{\|\mathbf{c}_{p}\|} = (0.2151, \ 0.2248, \ 0.2082, \ 0.1487, \ 0.2033)^{t}. \end{bmatrix}$$

Hence,

$$\mathbf{x}_1 = \frac{\mathbf{D}_0 \mathbf{y}_{\text{new}}}{\mathbf{1} \mathbf{D}_0 \mathbf{y}_{\text{new}}} = \mathbf{y}_{\text{new}}$$

for this first iteration, and  $\mathbf{c}\mathbf{x}_1 = 0.1487$ . This is now repeated with  $\mathbf{x}_1$  leading to the sequence

 $\mathbf{x}_2 = (0.2268, 0.2446, 0.2149, 0.1078, 0.2059)^t$  with  $\mathbf{c}\mathbf{x}_2 = 0.1078$ ,

 $\mathbf{x}_3 = (0.2355, 0.2596, 0.2200, 0.0769, 0.2079)^t$  with  $\mathbf{cx}_3 = 0.0769$ , until we obtain

$$\mathbf{x}_{26} = (0.2569681, \ 0.2972037, \ 0.2329655, \ 0.0000150, \ 0.2128477)^{t}$$
  
with  $\mathbf{c}\mathbf{x}_{26} = 0.000015$ .

Note that  $cx_{26} < 2^{-L} = 0.00001526$  at termination.

To perform an optimal rounding, note that corresponding to  $\overline{\mathbf{x}} \equiv \mathbf{x}_{26}$ , the three (linearly independent) equality constraints in the problem are binding. Hence, we need to determine a nonzero solution to the homogeneous system:  $d_1 - d_2 + 2d_3 - 2d_5 = 0$ ,  $d_1 + 2d_2 + d_4 - 4d_5 = 0$ , and  $d_1 + d_2 + d_3 + d_4 + d_5 = 0$ . Solving for  $d_1$ ,  $d_2$ , and  $d_3$  in terms of  $d_4$  and  $d_5$ , we get  $d_1 = d_4 + 20d_5$ ,  $d_2 = -d_4 - 8d_5$ , and  $d_3 = -d_4 - 13d_5$ . Arbitrarily setting  $d_4 = 1$  and  $d_5 = 0$  gives

the direction  $\mathbf{d} = (1, -1, -1, 1, 0)^t$ . Since  $\mathbf{cd} = 1 > 0$ , we move along the direction  $-\mathbf{d}$ . This motion is blocked by the constraint  $x_4 \ge 0$  at a step length of 0.000015, which leads to the new solution  $\overline{\mathbf{x}} = (0.2569531, 0.2972187, 0.2329805, 0, 0.2128477)^t$ . Observe that  $\mathbf{c}\overline{\mathbf{x}} = 0$ , and so we are incidentally already at an optimal solution, but one that is nonextremal. Continuing, we now have four linearly independent constraints binding. Adding the constraint  $d_4 = 0$  to this homogeneous system, we obtain  $d_1 = 20d_5$ ,  $d_2 = -8d_5$ , and  $d_3 = -13d_5$ , in terms of  $d_5$ . Arbitrarily setting  $d_5 = 1$  gives the direction  $\mathbf{d} = (20, -8, -13, 0, 1)^t$ . Noting that  $\mathbf{cd} = 0$ , we can move along this direction  $\mathbf{d}$ . The constraint  $x_3 \ge 0$  blocks the motion along this direction at a step length of 0.017921576, which yields the revised solution  $\overline{\mathbf{x}} = (0.61538461, 0, 0, 0.2307692)^t$ .

Because there are five linearly independent constraints binding at this new solution  $\overline{\mathbf{x}}$ , it is an optimal extreme point solution. Note that if we had moved along the direction  $-\mathbf{d}$  at the previous step, we would have reached the solution  $(0, 0.4, 0.4, 0, 0.2)^t$ , which happens to be the other of the two alternative optimal extreme point solutions for this problem.

# Converting a General Linear Program into Karmarkar's Form

Consider a general linear programming problem:

$$Minimize \{ \mathbf{cx} : \mathbf{Ax} = \mathbf{b}, \mathbf{x} \ge \mathbf{0} \},$$
(8.11)

where A is  $m \times n$  of rank m and the data is all integer. We shall now describe how to convert this problem into the form of Problem (8.4) required by Karmarkar, while satisfying assumptions (Al) and (A2). (See Exercises 8.42 and 8.45 for alternative techniques.)

Toward this end, let us begin by first *regularizing* Problem (8.11), that is, adding a bounding constraint  $\sum_{j=1}^{n} x_j \leq Q$ . Here, Q may be taken as some known (hopefully small) integer bound on the sum of the variables, derived from feasibility and/or optimality considerations. Noting Exercise 8.10, we can take  $Q = 2^L$  in the worst case, where L is given by Equation (8.1). If this constraint is binding at optimality with the objective value of the order  $-2^{O(L)}$ , then the given Problem (8.11) can be deduced to be unbounded.

Adding this constraint along with a slack variable  $x_{n+1}$ , we may rewrite Problem (8.11) as follows:

Minimize 
$$\{ \mathbf{cx} : \mathbf{Ax} = \mathbf{b}, \mathbf{1x} + x_{n+1} = Q, \mathbf{x} \ge \mathbf{0}, x_{n+1} \ge 0 \}$$
.

At this stage, we can homogenize the constraints  $A\mathbf{x} = \mathbf{b}$  by equivalently replacing the right-hand-side **b** with  $\mathbf{b}(\mathbf{1x} + x_{n+1})/Q$ , noting the foregoing final equality constraint. However, this will ruin any sparsity structure in **A** since **b** is usually dense. Alternatively, let us introduce a dummy variable  $x_{n+2}$  along with

the constraint  $x_{n+2} = 1$  to equivalently rewrite the constraints as  $Ax - bx_{n+2} = 0$ ,  $x_{n+2} = 1$ ,  $1x + x_{n+1} + x_{n+2} = Q+1$ , plus the nonnegativity restrictions. Using the final equality constraint to homogenize the constraint  $x_{n+2} = 1$ , we can equivalently write the problem as follows:

Minimize {
$$\mathbf{cx} : \mathbf{Ax} - \mathbf{b}x_{n+2} = \mathbf{0}, \mathbf{1x} + x_{n+1} - Qx_{n+2} = 0,$$
  
 $\mathbf{1x} + x_{n+1} + x_{n+2} = (Q+1), \mathbf{x} \ge \mathbf{0}, x_{n+1} \ge 0, x_{n+2} \ge 0$  }.

Next, let us use the transformation  $x_j = (Q+1)y_j$ , j = 1,...,n + 2, in order to obtain unity as the right-hand-side of the final equality constraint above and hence derive the following equivalent problem:

Minimize {
$$cy: Ay - by_{n+2} = 0, 1y + y_{n+1} - Qy_{n+2} = 0, 1y + y_{n+1} + y_{n+2} = 1,  $y \ge 0, y_{n+1} \ge 0, y_{n+2} \ge 0$ }. (8.12)$$

The constraints in Problem (8.12) are now of the form in Problem (8.4). In order to satisfy Assumption (Al), let us introduce an artificial variable  $y_{n+3}$  into Equation (8.12) with objective coefficient *M* and constraint coefficients such that the solution  $(y_1, ..., y_{n+3}) = [1/(n+3), ..., 1/(n+3)]^t$  is feasible. For this to occur, the coefficients of each of the resulting homogeneous constraints must add to zero, and the coefficient of  $y_{n+3}$  in the final equality constraint must be unity.

Note that a value of M having a magnitude  $2^{O(L)}$  exists that ensures that the artificial variable  $y_{n+3}$  will be zero at optimality, provided that Problem (8.12) is feasible (see Exercise 8.28). Hence, the input length of Problem (8.12) with the artificial variable is still of O(L). This artificial problem is then given as follows:

Minimize 
$$\mathbf{cy} + My_{n+3}$$
  
subject to  $\mathbf{Ay} - \mathbf{b}y_{n+2} - [\mathbf{A1}^t - \mathbf{b}]y_{n+3} = \mathbf{0}$   
 $\mathbf{1y} + y_{n+1} - Qy_{n+2} - (n+1-Q)y_{n+3} = \mathbf{0}$   
 $\mathbf{1y} + y_{n+1} + y_{n+2} + y_{n+3} = \mathbf{1}$   
 $y_j \ge \mathbf{0}, \ \forall j = 1, ..., n+3.$ 
(8.13)

Problem (8.13) is of the form (8.4) in (n + 3) variables, with  $[1/(n + 3),...,1/(n + 3)]^{t}$  being a feasible solution. Moreover, its size is polynomially related to that of Problem (8.11), that is, its input length is of O(L).

Finally, consider Assumption (A2). In the following section, we show how we can solve a linear program of the form (8.4) that satisfies Assumption (A1), but that dispenses with Assumption (A2). Using this technique, Problem (8.11) may be solved via Problem (8.13). However, a simple, though computationally inadvisable, way of satisfying Assumption (A2) in the earlier derivation is as follows.

By linear programming duality, note that the optimality conditions for Problem (8.11) require a solution, if one exists, to the system

$$Ax = b$$
,  $x \ge 0$ ,  $wA \le c$ , and  $cx = wb$ . (8.14)

Putting these constraints in a standard form of the type  $\mathbf{A'x'} = \mathbf{b'}$  and  $\mathbf{x'} \ge \mathbf{0}$ , the foregoing transformations may be used to obtain a formulation having the structure of Problem (8.13), where the objective function is simply the minimization of the artificial variable  $y_{n+3}$ . If the original problem has an optimum, then Problem (8.13) has an optimal objective value of zero. Moreover, its solution yields both primal and dual optimal solutions to the original Problem (8.11). Otherwise, the objective value of problem (8.13) is positive at optimality. This will be revealed by the inability of the algorithm to drive the objective value below  $2^{-L'}$  within the polynomial bound 10n'L' on the number of iterations as established in the following section, where  $L' \equiv O(L)$  represents the input length of the transformed problem (8.13), and n' is the number of variables in this transformed problem. In this case, the original problem is either infeasible or unbounded, and this may be resolved by similarly testing for primal and dual feasibility.

# Example 8.3

To illustrate the use of duality in concert with the foregoing transformations, consider the following linear programming problem:

Maximize	$2x_1$	+	$x_2$		
subject to	$x_1$	-	$x_2$	$\leq$	2
	$x_{l}$	+	$2x_{2}^{-}$	$\leq$	4
	$x_{l}$ ,		<i>x</i> ₂	≥	0.

The dual to this problem is given as follows:

Minimize  $\{2w_1 + 4w_2 : w_1 + w_2 \ge 2, -w_1 + 2w_2 \ge 1, w_1 \text{ and } w_2 \ge 0\}$ . Adding slack variables  $(x_3, x_4)$  and  $(w_3, w_4)$  in the primal and dual problems, respectively, we need to determine a solution to the following system in order to find a pair of primal and dual optimal solutions:

$$\begin{aligned} x_1 - x_2 + x_3 &= 2, & x_1 + 2x_2 + x_4 &= 4 \\ w_1 + w_2 - w_3 &= 2, & -w_1 + 2w_2 - w_4 &= 1, \\ 2x_1 + x_2 &= 2w_1 + 4w_2, & \text{and } \mathbf{x} \ge \mathbf{0}, & \mathbf{w} \ge \mathbf{0}. \end{aligned}$$

Let us now introduce the bounding constraint  $\sum_i x_i + \sum_i w_i \le Q$ . (An examination of the foregoing system suggests that Q = 15 is sufficiently large.) Adding a slack variable  $s_1$ , this constraint becomes  $\sum_i x_i + \sum_i w_i + s_1 = Q$ . Next, we introduce a new dummy variable  $s_2$  along with the restriction that  $s_2 = 1$ , and use this variable to homogenize the problem constraints. Furthermore, we replace  $s_2 = 1$ and  $\sum_i x_i + \sum_i w_i + s_1 = Q$  with the equivalent constraints  $\sum_i x_i + \sum_i w_i + s_1 - Qs_2 = 0$  and  $\sum_i x_i + \sum_i w_i + s_1 + s_2 = (Q+1)$ . This yields the system:

$$x_1 - x_2 + x_3 - 2s_2 = 0, \qquad x_1 + 2x_2 + x_4 - 4s_2 = 0,$$
  

$$w_1 + w_2 - w_3 - 2s_2 = 0, \qquad -w_1 + 2w_2 - w_4 - s_2 = 0,$$

$$2x_1 + x_2 - 2w_1 - 4w_2 = 0,$$
  

$$\sum_i x_i + \sum_i w_i + s_1 - Qs_2 = 0, \qquad \sum_i x_i + \sum_i w_i + s_1 + s_2 = (Q+1),$$
  
and  $\mathbf{x} \ge \mathbf{0}, \qquad \mathbf{w} \ge \mathbf{0}, \qquad s_1 \ge 0, \qquad s_2 \ge 0.$ 

Next, we use a change of variables defined by  $x_j = (Q+1)y_j$  for j = 1,..., 4,  $w_j = (Q+1)y_{4+j}$  for j = 1,...,4,  $s_1 = (Q+1)y_9$ , and  $s_2 = (Q+1)y_{10}$ . This produces the following system:

$$y_{1} - y_{2} + y_{3} - 2y_{10} = 0, \qquad y_{1} + 2y_{2} + y_{4} - 4y_{10} = 0,$$
  

$$y_{5} + y_{6} - y_{7} - 2y_{10} = 0, \qquad -y_{5} + 2y_{6} - y_{8} - y_{10} = 0,$$
  

$$2y_{1} + y_{2} - 2y_{5} - 4y_{6} = 0,$$
  

$$\sum_{i=1}^{9} y_{i} - Qy_{10} = 0, \qquad \sum_{i=1}^{10} y_{i} = 1, \qquad \text{and} \qquad y_{j} \ge 0, \qquad \forall j = 1, ..., 10.$$

Finally, introducing the artificial variable  $y_{11}$  with constraint coefficients such that the sum of the coefficients in each homogeneous constraint is zero, and accommodating  $y_{11}$  in the final equality constraint as well (so that Assumption (Al) holds true), we get the following problem:

The problem is now in the required form (8.4), and it satisfies Assumptions (Al) and (A2). Using Karmarkar's algorithm to solve this problem will yield a pair of primal and dual optimal solutions to the original linear program.

## 8.5 ANALYSIS OF KARMARKAR'S ALGORITHM: CONVERGENCE, COMPLEXITY, SLIDING OBJECTIVE METHOD, AND BASIC OPTIMAL SOLUTIONS

In this section we begin with a convergence and complexity analysis of Karmarkar's algorithm applied to Problem (8.4) under Assumptions (Al) and (A2). Next, we present a sliding objective function technique that dispenses with Assumption (A2) and solves Problem (8.4) in polynomial time under Assumption (Al) alone. As before, the polynomial-time rounding routine we adopt is a purification scheme that, in fact, yields an optimal *basic* solution.

Using transformation (8.13) of the previous section thus provides the capability of obtaining an optimal basic solution to a general linear program (8.11), given that one exists. We show that given such a solution, a primal basis **B** whose complementary dual basis is also feasible may be obtained in polynomial time. As discussed in Chapter 6, the latter capability is important from the viewpoint of deriving insightful duality interpretations in terms of shadow prices and for performing useful sensitivity analyses.

#### **Constructs for the Convergence and Complexity Analysis**

In order to prove the convergence of the algorithm and establish its polynomialtime complexity, there are two constructs that we employ. The first is the consideration of a *relaxation* of Problem (8.7), which complements its *restriction* (8.8). The second is the use of a novel function, known as the *potential function*, which measures the progress of the algorithm in a very clever fashion and helps establish its polynomial-time complexity.

To construct the required relaxation of Problem (8.7), consider the *n*-dimensional ball  $B(\mathbf{y}_0, R)$  in the **y**-space that has its center at  $\mathbf{y}_0$ , coinciding with that of the simplex  $S_y$ , and that has radius R such that  $B(\mathbf{y}_0, R)$  intersected with  $\{\mathbf{y} : \mathbf{1y} = 1\}$  is an (n-1)-dimensional ball that circumscribes  $S_y$  (see Figure 8.7). Hence, R is the distance from the point  $(1/n,..., 1/n)^t$  to any vertex of  $S_y$ , say,  $(1, 0,...,0)^t$ . This gives  $R = \sqrt{(n-1)/n}$ . Now, consider the problem obtained by adding the redundant constraint  $\mathbf{y} \in B(\mathbf{y}_0, R)$  in Problem (8.7), but relaxing (deleting) the nonnegativity restrictions:

Minimize 
$$\left\{ \overline{\mathbf{c}} \mathbf{y} : \mathbf{P} \mathbf{y} = \mathbf{P}_0, (\mathbf{y} - \mathbf{y}_0)^t (\mathbf{y} - \mathbf{y}_0) \le R^2 \right\}.$$
 (8.15)

Again, the feasible region in Problem (8.15) is an (n - m - 1)-dimensional ball centered at  $\mathbf{y}_0$ , defined by the intersection of the (n - m - 1)-dimensional affine subspace  $\{\mathbf{y} : \mathbf{P}\mathbf{y} = \mathbf{P}_0\}$  with  $B(\mathbf{y}_0, R)$ . Figure 8.7 shows this intersection for a case with n = 3 and m = 1. (For an instance with n = 4 and m = 1, a similar intersection with respect to the inscribed (shrunk) sphere is shown in Figure 8.5.) Hence, the optimal solution  $\overline{\mathbf{y}}_{new}$  to Problem (8.15) is obtained in a similar fashion to Equation (8.9), and is given by

$$\overline{\mathbf{y}}_{\text{new}} = \mathbf{y}_0 - \frac{R\mathbf{c}_p}{\left\|\mathbf{c}_p\right\|},\tag{8.16}$$

where  $\mathbf{c}_p$  is defined in Equation (8.9b) (see Figure 8.7). We can now obtain an estimate for the progress made with respect to the objective function  $\mathbf{\overline{cy}}$  in the **y**-space as follows. Note first of all from Equation (8.9) that indeed  $\mathbf{\overline{cy}}_{new} < \mathbf{\overline{cy}}_0$  if  $\mathbf{c}_p \neq \mathbf{0}$ , since  $\mathbf{\overline{c}}(\mathbf{y}_0 - \mathbf{y}_{new}) = (\alpha r \mathbf{\overline{c}} \mathbf{c}_p / \|\mathbf{c}_p\|) = \alpha r \|\mathbf{c}_p\| > 0$ . The last equality here follows from the fact that  $\mathbf{\overline{c}}^t = \mathbf{c}_p + \mathbf{P}^t (\mathbf{PP}^t)^{-1} \mathbf{P} \mathbf{\overline{c}}^t$  from Equation (8.9b), and so,

 $\mathbf{\bar{c}c}_p = \|\mathbf{c}_p\|^2 + \mathbf{\bar{c}P}^t (\mathbf{PP}^t)^{-1} \mathbf{Pc}_p = \|\mathbf{c}_p\|^2$ , because  $\mathbf{Pc}_p = \mathbf{0}$  by definition. In fact, denoting  $\mathbf{y}^*$  as an optimal solution to Problem (8.7), since Problem (8.8) (solved by  $\mathbf{y}_{new}$ ) is a restriction of this problem and Problem (8.15) (solved by  $\mathbf{\bar{y}}_{new}$ ) is a relaxation of this problem, we have

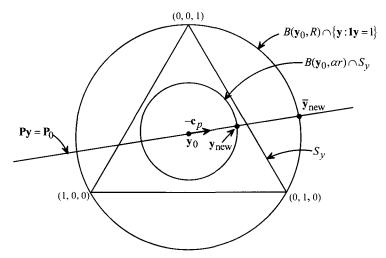


Figure 8.7. Relaxation over the circumscribed ball.

$$\overline{\mathbf{c}}\overline{\mathbf{y}}_{new} \leq \overline{\mathbf{c}}\mathbf{y}^* \leq \overline{\mathbf{c}}\mathbf{y}_{new} < \overline{\mathbf{c}}\mathbf{y}_0.$$

Moreover, using this along with Equations (8.16) and (8.9b), we get

$$0 < \overline{\mathbf{c}}(\mathbf{y}_0 - \mathbf{y}_{\text{new}}) \le \overline{\mathbf{c}}(\mathbf{y}_0 - \mathbf{y}^*) \le \overline{\mathbf{c}}(\mathbf{y}_0 - \overline{\mathbf{y}}_{\text{new}}) = \frac{R}{\|\mathbf{c}_p\|} \overline{\mathbf{c}}_p = \frac{R}{\alpha r} \overline{\mathbf{c}}(\mathbf{y}_0 - \mathbf{y}_{\text{new}}).$$

Hence, this asserts that  $\overline{\mathbf{c}}(\mathbf{y}_0 - \mathbf{y}^*) \le (R/\alpha r)\overline{\mathbf{c}}(\mathbf{y}_0 - \mathbf{y}_{\text{new}}) = (R/\alpha r)[\overline{\mathbf{c}}(\mathbf{y}_0 - \mathbf{y}^*) - \overline{\mathbf{c}}(\mathbf{y}_{\text{new}} - \mathbf{y}^*)]$ . Solving for  $\overline{\mathbf{c}}(\mathbf{y}_{\text{new}} - \mathbf{y}^*)$  in terms of  $\overline{\mathbf{c}}(\mathbf{y}_0 - \mathbf{y}^*) > 0$ , we obtain

$$\frac{\overline{\mathbf{c}}(\mathbf{y}_{\text{new}} - \mathbf{y}^*)}{\overline{\mathbf{c}}(\mathbf{y}_0 - \mathbf{y}^*)} \le 1 - \frac{\alpha r}{R} = 1 - \frac{\alpha}{(n-1)}.$$
(8.17)

Note that under Assumption (A2), we have  $\mathbf{\overline{cy}}^* = 0$ , so that

$$\frac{\overline{\mathbf{c}}\mathbf{y}_{\text{new}}}{\overline{\mathbf{c}}\mathbf{y}_0} \le 1 - \frac{\alpha}{(n-1)}.$$
(8.18)

Equation (8.17) tells us that at any iteration, with respect to the objective function  $\overline{\mathbf{c}}\mathbf{y}$ , the gap to optimality is reduced by  $100 \alpha/(n-1)$  percent. However,  $\overline{\mathbf{c}} = \mathbf{c}\mathbf{D}_k$  is dependent on the particular iteration k, and moreover, Equation (8.17) only guarantees a decrease in the numerator of Problem (8.6). In fact, the

fractional objective in Problem (8.6), and hence the original objective function in Problem (8.4) may not fall and may actually increase. Fortunately, there is another function that preserves strict monotonicity, and hence assures convergence to optimality. In fact, it assures polynomial-time convergence. This function is known as a *potential function* and is given by

$$f(\mathbf{x}) \equiv \sum_{j=1}^{n} \ln \left[ \frac{\mathbf{c}\mathbf{x}}{\mathbf{x}_j} \right] = n \ln(\mathbf{c}\mathbf{x}) - \sum_{j=1}^{n} \ln(\mathbf{x}_j)$$
(8.19a)

where  $ln(\cdot)$  denotes logarithm to the Naperian (natural) base e. (Taking the antilog of Equation (8.19a), note that we can equivalently employ the *multiplicative* 

*potential function*  $\operatorname{cx} / \left[ \prod_{j=1}^{n} x_j \right]^{1/n}$  in lieu of Equation (8.19a). The logarithmic

transformation is taken here only for mathematical convenience.)

Observe that while the projective transformation (8.5) does not preserve the linearity of a function as seen by the objectives in Equations (8.4) and (8.6), it does preserve ratios of linear functions. Indeed, under Equation (8.5),  $cx/x_i =$  $\mathbf{cD}_k \mathbf{y} / \mathbf{x}_{ki} \mathbf{y}_i = \mathbf{c} \mathbf{y} / \mathbf{x}_{ki} \mathbf{y}_i$  so that the potential function (8.19a) transforms as follows:

$$F(\mathbf{y}) \equiv f\left[\frac{\mathbf{D}_{k}\mathbf{y}}{\mathbf{1}\mathbf{D}_{k}\mathbf{y}}\right] = \sum_{j=1}^{n} \ln\left[\frac{\overline{\mathbf{c}}\mathbf{y}}{\mathbf{x}_{kj}\mathbf{y}_{j}}\right] = n \ln(\overline{\mathbf{c}}\mathbf{y}) - \sum_{j=1}^{n} \ln(\mathbf{y}_{j}) - \sum_{j=1}^{n} \ln(\mathbf{x}_{kj}). \quad (8.19b)$$

Let us now measure the decrease in the value of the potential function (8.19a), or equivalently in the potential function (8.19b) in the y-space at iteration k. Using the potential function (8.19b), we obtain

$$F(\mathbf{y}_{\text{new}}) - F(\mathbf{y}_0) = n \ln \left[ \frac{\overline{\mathbf{c}} \mathbf{y}_{\text{new}}}{\overline{\mathbf{c}} \mathbf{y}_0} \right] - \sum_{j=1}^n \ln[n \mathbf{y}_{\text{new}}]_j]$$

since  $y_{0j} = 1/n$  for j = 1, ..., n. However, from Equation (8.18), we deduce that

$$\ln\left[\frac{\overline{\mathbf{c}}\mathbf{y}_{\text{new}}}{\overline{\mathbf{c}}\mathbf{y}_{0}}\right] \le \ln\left[1 - \frac{\alpha}{(n-1)}\right] \le -\frac{\alpha}{(n-1)}$$

by a property of the  $ln(\cdot)$  function. Using this equation, we derive

$$F(\mathbf{y}_{\text{new}}) - F(\mathbf{y}_0) \le -\frac{n\alpha}{(n-1)} - \sum_{j=1}^n \ln[ny_{(\text{new})j}].$$
(8.20)

Consequently, if  $-\sum_{i=1}^{n} \ln[ny_{(new)i}]$  is sufficiently less than  $n\alpha/(n-1)$ , we will obtain a sufficient drop in the potential function. This will enable us to guarantee the desired convergence results. In fact, defining  $\overline{\alpha} = n\alpha/(n-1)$  and selecting  $0 < \alpha < 1$  small enough so that  $\sqrt{(n-1)/n} \overline{\alpha} = \sqrt{n/(n-1)\alpha} < 1$ , we will show that

$$\|\mathbf{n}\mathbf{y}-\mathbf{1}\| \le \sqrt{\frac{n-1}{n}}\overline{\alpha} < 1, \quad \mathbf{1}\mathbf{y} = 1, \quad \text{and} \quad \mathbf{y} > \mathbf{0}$$
 (8.21a)

implies that

$$0 \le -\sum_{j=1}^{n} \ln[ny_j] \le \frac{\overline{\alpha}^2}{2(1-\overline{\alpha})^2}.$$
(8.21b)

Observe that  $\mathbf{y}_{\text{new}}$  satisfies the conditions in Equation (8.21a) since  $\mathbf{1y}_{\text{new}} = 1$ ,  $\mathbf{y}_{\text{new}} > \mathbf{0}$ , and from Equation (8.9a),  $\|\mathbf{ny}_{\text{new}} - \mathbf{1}\| = \mathbf{n\alpha} \mathbf{r} = \sqrt{(\mathbf{n}-1)/\mathbf{n}} \,\overline{\alpha} < 1$ . Using Equation (8.21b) in Equation (8.20), we obtain

$$F(\mathbf{y}_{\text{new}}) - F(\mathbf{y}_0) \le -\overline{\alpha} + \frac{\overline{\alpha}^2}{2(1 - \overline{\alpha})^2} \le -\frac{1}{5}, \text{ when } \overline{\alpha} = \frac{n\alpha}{(n-1)} \equiv \frac{1}{3}.$$
 (8.22)

Therefore, when  $\bar{\alpha} = 1/3$ , the function  $F(\cdot)$  and consequently, the potential function  $f(\cdot)$ , falls by 1/5 every iteration. This means that over k iterations,  $f(\mathbf{x}_k) - f(\mathbf{x}_0) \le -k/5$ . But

$$f(\mathbf{x}_k) - f(\mathbf{x}_0) = n \ln \left[\frac{\mathbf{c}\mathbf{x}_k}{\mathbf{c}\mathbf{x}_0}\right] - \sum_{j=1}^n \ln(n\mathbf{x}_{kj})$$

since  $\mathbf{x}_0 = (1/n, ..., 1/n)^t$ . Hence,

$$n\ln\left[\frac{\mathbf{c}\mathbf{x}_k}{\mathbf{c}\mathbf{x}_0}\right] \leq \sum_{j=1}^n \ln(n\mathbf{x}_{kj}) - \frac{k}{5}.$$

But using the fact that the geometric mean  $\left[\prod_{j=1}^{n} (x_{kj})\right]^{1/n}$  is no more than the arithmetic mean  $1x_k/n$  and that  $1x_k = 1$ , we have

$$\sum_{j=1}^{n} \ln(nx_{kj}) = n \ln \left[ n \left( \prod_{j=1}^{n} x_{kj} \right)^{1/n} \right] \le n \ln[1x_k] = 0.$$

This therefore means from the previous inequality that

$$\ln\left[\frac{\mathbf{c}\mathbf{x}_{k}}{\mathbf{c}\mathbf{x}_{0}}\right] \leq -\frac{k}{5n} \qquad \text{for all } k = 0, 1, 2, \dots \qquad (8.23)$$

Hence, although the objective function value may increase from one iteration to the next, a sufficient *overall* decrease from the original objective value at k = 0 is maintained as the iterations progress. In fact, from Equation (8.23), when  $\mathbf{cx}_{k} \leq (\mathbf{cx}_{0})e^{-k/5n} < 2^{-L}$ , we will have  $\mathbf{cx}_{k} < 2^{-L}$ . Therefore, when k = 10nL, we will have

$$\mathbf{cx}_{k} \leq (\mathbf{cx}_{0})e^{-k/5n} = \left(\sum_{j=1}^{n} c_{j}/n\right)(e^{-2L}) < (2^{L})(2^{-2L}) = 2^{-L}.$$

Furthermore, each iteration requires no more than  $O(n^3)$  computations, and so the algorithm is of polynomial complexity  $O(n^4L)$ .

More strongly, observe that

$$\mathbf{P}\mathbf{P}^{t} = \begin{bmatrix} \mathbf{A}\mathbf{D}_{k}^{2}\mathbf{A}^{t} & \mathbf{0} \\ \mathbf{0} & n \end{bmatrix}$$

and that the only change in this matrix from one iteration to the next is in the elements of the diagonal matrix  $\mathbf{D}_k$ . Accordingly, Karmarkar shows how a slight modification of the algorithm, based on *updating* rather than recomputing an appropriate inverse in the gradient projection operation, can be made to run with  $O(n^{2.5})$  effort per iteration. This results in an overall reduced polynomial complexity of  $O(n^{3.5}L)$  for the modified algorithm.

To conclude this subsection, let us sketch the derivation of Equation (8.21a, b). Toward this end, consider the following optimization problem, which enables us to bound  $-\sum_{j=1}^{n} \ln[ny_j]$  subject to the conditions in Equation (8.21a):

Maximize 
$$\left\{-\sum_{j=1}^{n}\ln[ny_{j}]:(n\mathbf{y}-\mathbf{1})^{t}(n\mathbf{y}-\mathbf{1}) \leq \left(\frac{n-1}{n}\right)\overline{\alpha}^{2}, \mathbf{1}\mathbf{y}=\mathbf{1}, \mathbf{y} \geq \mathbf{0}\right\}.$$
 (8.24)

Observe from the first constraint that since its right-hand-side is less than one, we must have  $\mathbf{y} > \mathbf{0}$  for feasibility in Problem (8.24) (why?). Because the objective function is equivalent to minimizing the product  $[y_1y_2\cdots y_n]$ , it can be shown that at optimality in Problem (8.24) (see Exercise 8.30), the first constraint is binding. Moreover, it can be shown (see Exercise 8.30) that some  $1 \le q \le (n -$ 1) components of an optimal solution are the same and are equal to the value U, say, while the remaining (n - q) components are equal to some common value V, where 0 < U < 1/n < V < 1. Since  $\mathbf{ly} = 1$  and  $(n\mathbf{y} - \mathbf{1})^t (n\mathbf{y} - \mathbf{1}) = [(n-1)/n]\overline{\alpha}^2$  must be satisfied, we get qU + (n - q)V = 1 and  $q(nU - 1)^2 + (n - q)(nV - 1)^2 = [(n - 1)/n]\overline{\alpha}^2$ . This gives

$$nU = (1 - \theta_1), nV = (1 + \theta_2)$$

where

$$\theta_1 = \sqrt{\frac{(n-1)(n-q)}{q}} \frac{\overline{\alpha}}{n} \quad \text{and} \quad \theta_2 \equiv \frac{q\theta_1}{(n-q)}.$$
(8.25)

Note that the optimal solution is positive, as required. Hence, we get for some  $1 \le q \le (n-1)$  that the objective value in Equation (8.24) satisfies

$$-\sum_{j=1}^{n} \ln[ny_j] \le -q \ln[1-\theta_1] - (n-q) \ln[1+\theta_2].$$
(8.26)

By the well-known second-order Taylor or Mean Value Theorem applied to the function  $\ln(\cdot)$ , we get for any  $0 < \theta < 1$  that  $\ln[1-\theta] = -\theta - \theta^2 / 2\Delta^2$ , where  $(1-\theta) < \Delta < 1$ . This in turn means that  $-\ln[1-\theta] \le \theta + \theta^2 / 2(1-\theta)^2$ . Similarly,  $-\ln[1+\theta] \le -\theta + \theta^2 / 2$  for any  $0 < \theta < 1$ . Using these inequalities in Equation (8.26) along with the fact that  $0 < \theta_i < 1$  for i = 1, 2 and using Equation (8.25), we obtain

$$\begin{aligned} -\sum_{j=1}^{n} \ln[ny_j] &\leq q \left[ \theta_1 + \frac{\theta_1^2}{2(1-\theta_1)^2} \right] + (n-q) \left[ -\theta_2 + \frac{\theta_2^2}{2} \right] \\ &= \frac{q \theta_1^2}{2(1-\theta_1)^2} \left[ \frac{n-q \theta_1 (2-\theta_1)}{(n-q)} \right] \\ &= \frac{(n-1)}{n} \frac{\overline{\alpha}^2}{2(1-\theta_1)^2} \left[ 1 - \frac{q \theta_1 (2-\theta_1)}{n} \right] \\ &\leq \frac{\overline{\alpha}^2}{2(1-\theta_1)^2} \leq \frac{\overline{\alpha}^2}{2(1-\overline{\alpha})^2} \end{aligned}$$

since  $0 < \theta_l < \overline{\alpha} < 1$ . This establishes Equation (8.21a, b) and completes our derivation.

# Dealing With an Unknown Optimal Objective Value and Obtaining a Basic Optimal Solution

We now describe a method for solving Problem (8.4) under Assumption (Al), but without Assumption (A2) that requires the optimal objective value of Problem (8.4) to be zero. This method conducts an interval search for the optimal objective function value, and is known as a *sliding objective functionmethod*. As before, we augment this method with a purification scheme that determines an optimal basic feasible solution to Problem (8.4). Hence, given any general linear program (8.11), we can transform it into the form (8.13) and determine an optimal basic feasible solution, if one exists, to the given problem.

Toward this end, let us first show how we can (polynomially) determine whether the optimal value  $v^*$ , say, for Problem (8.4) is positive or nonpositive. Suppose that  $v^* \leq 0$ , so that  $\overline{\mathbf{c}}\mathbf{y}^* \leq 0$ , where  $\mathbf{y}^*$  solves Problem (8.7). Let us proceed by *assuming* that  $v^* = 0$ . Now, if  $\overline{\mathbf{c}}\mathbf{y}_{new} \leq 0$  at any iteration  $\mathbf{k}$ , then we know that  $v^* \leq 0$  and we stop. Otherwise, if both  $\overline{\mathbf{c}}\mathbf{y}_0 > 0$  and  $\overline{\mathbf{c}}\mathbf{y}_{new} > 0$ , then noting that Equation (8.17) holds irrespective of the sign on  $v^*$ , we have

$$\overline{\mathbf{c}}\mathbf{y}_{\text{new}} \leq \overline{\mathbf{c}}\mathbf{y}_0 \left[1 - \frac{\alpha}{(n-1)}\right] + \overline{\mathbf{c}}\mathbf{y}^* \left[\frac{\alpha}{(n-1)}\right] \leq \overline{\mathbf{c}}\mathbf{y}_0 \left[1 - \frac{\alpha}{(n-1)}\right]$$

so that Equation (8.18) continues to hold true. Consequently, we obtain the usual decrease of 1/5 in the potential function value as in Equation (8.22) at this iteration. If we do not stop before k = 10nL iterations with the indication that  $v^* \le 0$ , then we will have obtained a feasible solution  $\mathbf{x}_k$  satisfying  $\mathbf{cx}_k < 2^{-L}$  by this time. This will then indicate to us that there does exist a feasible solution with a nonpositive objective value (why?), and such a solution may be found by using the optimal rounding routine of Section 8.4.

On the other hand, if  $v^* > 0$ , then denoting **B** as an optimal basis for Problem (8.4), we have  $v^* = N/|\det(\mathbf{B})|$  for some positive integer N (why?). Hence, we know that  $v^* \ge 1/|\det(\mathbf{B})| > 2^{-L}$  by the definition of L. Consequently, within k = 10nL iterations, we must experience a violation in the promised decrease of 1/5 in the potential function value at some iteration, or else we would produce an iterate  $\mathbf{x}_k$  with  $\mathbf{cx}_k < 2^{-L}$ , as before. This would then contradict that  $v^* > 2^{-L}$ . Therefore, within 10nL iterations, we can recognize that  $v^* > 0$ .

Let us now use this technique for recognizing the sign on the optimal value of Problem (8.4) in order to solve this problem. To begin with, suppose that we have some integer lower and upper bounds  $\ell$  and u, respectively, on  $v^*$ . Note that we can take  $\ell$  as the smallest coefficient  $c_j$  (why?) and u as  $[\mathbf{cx}_0]$ . Clearly,  $[\ell, u] \subseteq [-2^L, 2^L]$ . We will now perform a bisection search starting with this interval of uncertainty.

Suppose that we have some current interval of uncertainty, and that  $z^*$  is the midpoint of this interval. Consider the following modification of Problem (8.4):

Minimize 
$$\{\mathbf{cx} - z^*(\mathbf{1x}) : \mathbf{Ax} = \mathbf{0}, \mathbf{1x} = \mathbf{1}, \mathbf{x} \ge \mathbf{0}\}.$$
 (8.27)

Note that the objective function value in Problem (8.27) is a constant  $z^*$  smaller than that in Problem (8.4) for all feasible solutions (why?). Hence, the two problems are equivalent. Moreover, the objective value in Problem (8.27) is nonpositive if and only if  $z^* \ge v^*$ . Furthermore, at the Kth bisection,  $z^* = \ell + [N(u-\ell)/2^K]$ , where N is some integer satisfying  $0 < N < 2^K$ . Also, the current interval of uncertainty is of length  $(u-\ell)/2^{K-1}$ . As long as the interval of uncertainty is of length  $\ge 2^{-2L}$ , we have  $(u-\ell)/2^{K-1} \ge 2^{-2L}$  or  $2^{K-1} \le (u-\ell)2^{2L} \le 2^{3L+1}$ , that is, we have  $K \le 3L + 2$ . This means that as long as the interval of uncertainty is of length  $\ge 2^{-2L}$ , we have N and  $2^K$  bounded above by  $2^{3L+2}$ . Therefore, after integerizing the objective in Problem (8.27) by multiplying with  $2^K$ , we still have the size of the integer input length in Problem (8.27) of order O(L). Consequently, in O(nL) iterations, we can recognize the sign on the objective function in Problem (8.27) as before, and therefore ascertain whether  $z^* \ge v^*$  or  $z^* < v^*$ . This enables us to halve the current interval of uncertainty. (The minor details of this argument follow readily and are left to the reader in Exercise 8.35. Note that in practice, we can use the best-known solution generated at any bisection stage to further reduce the interval of uncertainty.) In this fashion, we can continue bisecting the interval of uncertainty until it is reduced to length less than  $2^{-2L}$ . This happens after at most 3L + 2bisections.

Now, denote the final interval of uncertainty as  $[\ell, u]$ . By applying the

optimal rounding routine following the solution of Problem (8.27) with  $z^* = u$  if necessary, we can assume that we also have a solution  $\overline{\mathbf{x}}$  to Problem (8.4), with objective value  $\overline{z} \le u$ . Starting with the solution  $\overline{\mathbf{x}}$ , we can use the purification scheme to obtain in polynomial time a revised solution  $\overline{\mathbf{x}}$ , which is an extreme point of Problem (8.4) having an objective value  $\mathbf{c}\overline{\mathbf{x}} \le \overline{z}$ . This resulting basic feasible solution  $\overline{\mathbf{x}}$  is indeed optimal to Problem (8.4). If this were not so, then there would exist another basic feasible solution  $\hat{\mathbf{x}}$  of objective value  $\mathbf{c}\hat{\mathbf{x}} < \mathbf{c}\overline{\mathbf{x}}$ . Denoting  $\mathbf{B}_1$  and  $\mathbf{B}_2$  as the bases corresponding to  $\overline{\mathbf{x}}$  and  $\hat{\mathbf{x}}$ , respectively, we would then have (with obvious notation)  $0 < \mathbf{c}\overline{\mathbf{x}} - \mathbf{c}\hat{\mathbf{x}} = N_1/D_1 - N_2/D_2$  where  $D_i = |\det(\mathbf{B}_i)|$ , i = 1, 2, and where  $N_1$  and  $N_2$  are integers. Hence, this would yield  $\mathbf{c}\overline{\mathbf{x}} - \mathbf{c}\hat{\mathbf{x}} \ge 1/D_1D_2 > 2^{-2L}$  by the definition of L, leading to  $\mathbf{c}\hat{\mathbf{x}} < \mathbf{c}\overline{\mathbf{x}} - 2^{-2L}$ . This contradicts that  $(u - \ell) < 2^{-2L}$  and that  $\overline{z}$  and  $v^* \in [\ell, u]$ .

This method provides a technique for obtaining an optimal extreme point solution for a general linear program of the form (8.11). After converting it to the equivalent form (8.13), we can use this procedure and determine a basic optimal solution to Problem (8.13). Of course, if  $y_{n+3} > 0$  at optimality, then Problem (8.11) is infeasible. Furthermore, if  $y_{n+1} = 0$  at optimality, being nonbasic with a negative " $z_i - c_i$ " value, then Problem (8.11) is unbounded (why?). Otherwise,  $y_{n+3} = 0$ ,  $y_{n+1} \ge 0$  is basic, and  $y_{n+2} = 1/(Q+1)$  is basic at an optimal extreme point of Problem (8.13). Therefore, the corresponding solution to Problem (8.11) obtained via the transformation  $x_i = (Q+1)y_i$ , j = 1,..., n, gives an optimal basic solution to Problem (8.11). Furthermore, using the corresponding optimal basis **B**, we can solve the system  $\mathbf{wB} = \mathbf{c}_{B}$  (in the usual notation) in polynomial time to obtain the associated complementary dual basic solution. If this is feasible, then it is also optimal for the dual problem. However, in the presence of degeneracy, some degenerate simplex pivots may be required in order to obtain an optimal basis **B** whose complementary dual basis is also feasible. Although this latter step is not of polynomial complexity, such a basis B can indeed be obtained in polynomial time as follows:

Suppose that in addition to the foregoing primal vertex, an optimal dual vertex with an associated basis is also available (via the use of a similar polynomial-time scheme, if necessary). Denote by  $v_i$ , j = 1,...,n, the slack

variables in the constraints for the dual to Problem (8.11). Let  $\overline{v}_j$ , j = 1,...,n, be the values of these variables at the given optimal dual vertex. Define  $J = \{j \in \{1,...,n\}: \overline{v}_j = 0\}$ . Note that the set J includes the indices of the m nonbasic  $v_j$ variables and those of any degenerate basic  $v_j$ -variables. Hence, the columns of  $x_j$  for  $j \in J$  have rank m. Moreover, the latter columns include those for the currently positive  $x_j$ -variables, which are themselves linearly independent. Hence, we can construct a primal basis **B** by Gaussian elimination in polynomial time, using the columns of the  $x_j$ -variables for  $j \in J$ , while including those for the positive  $x_j$ -variables. This basis **B** represents the given primal vertex (why?). Furthermore, the given dual solution is the (unique) complementary dual basic solution corresponding to **B**, and so the basis **B** satisfies the desired property.

#### Example 8.4

Consider the following linear programming problem:

Minimize 
$$-5x_1 - 6x_2 - 4x_3 - 4x_4$$
  
subject to  $x_1 - x_2 + 2x_3 - 2x_5 = 0$   
 $x_1 + 2x_2 + x_3 + x_4 - 4x_5 = 0$   
 $x_1 + x_2 + x_3 + x_4 + x_5 = 1$   
 $\mathbf{x} \ge \mathbf{0}.$ 

Notice that if we add  $4(x_1 + x_2 + x_3 + x_4 + x_5)$  to the objective function, we obtain the problem of Example 8.2. Hence, the optimal objective value for this example is  $v^* = -4$ , attained at  $(0, 2/5, 2/5, 0, 1/5)^t$ , as in Example 8.2.

Suppose that we assume the optimal objective value to be  $z^* = -3$ . Subtracting  $-3(\sum_j x_j)$  from the objective function modifies this function to:

Minimize 
$$-2x_1 - 3x_2 - x_3 - x_4 + 3x_5$$
.

Notice that since  $z^* > v^*$ , the optimal value with respect to the foregoing modified objective is negative (in fact, it is equal to -1). Applying Karmarkar's algorithm while assuming this value to be zero results in an objective value of -0.8 corresponding to the starting solution itself. Hence, we immediately recognize that  $v^* < z^* = -3$ .

On the other hand, suppose that we assume the optimal objective value to be  $z^* = -5$ . Subtracting  $-5(\sum_j x_j)$  from the objective function modifies this function to:

Minimize 
$$-x_2 + x_3 + x_4 + 5x_5$$
.

Since  $z^* < v^*$ , the foregoing modified objective has a positive optimal value (in fact, it is equal to +1). Applying Karmarkar's algorithm and assuming this value to be zero gives at the very first iteration an improvement in the potential function of the amount

$$F(\mathbf{y}_{\text{new}}) - F(\mathbf{y}_0) = n \ln \left[ \frac{\overline{\mathbf{c}} \mathbf{y}_{\text{new}}}{\overline{\mathbf{c}} \mathbf{y}_0} \right] - \sum_{j=1}^n \ln[n y_{(\text{new})j}]$$
  
= (5) \ln \left[ \frac{0.221606}{0.22973} \right] - \ln(0.9505476) = -0.12932.

(The reader may verify these values by performing one iteration of Karmarkar's algorithm.) Since the guaranteed descent of 0.2 in the potential function value is not obtained at this iteration, we recognize that  $v^* > z^* = -5$ . The bisection search uses such a technique to iteratively reduce the interval of uncertainty to a sufficiently small length.

#### Example 8.5

Consider the problem of Example 8.4. Let us illustrate the purification procedure by arbitrarily applying it to the starting solution  $\mathbf{x}_0 = (0.2, 0.2, 0.2, 0.2, 0.2, 0.2)^t$ itself. Here, the three equality constraints alone are binding. A direction d lying in the null space of these constraints should satisfy  $d_1 - d_2 + 2d_3 - 2d_5 = 0$ ,  $d_1 + 2d_2 + d_4 - 4d_5 = 0$ , and  $d_1 + d_2 + d_3 + d_4 + d_5 = 0$ . Solving this system for  $d_1$ ,  $d_3$ , and  $d_4$ , say, we obtain  $d_1 = -d_2 - 8d_5$ ,  $d_3 = d_2 + 5d_5$ , and  $d_4 = -d_2 + 4d_5$ 12d₅. Hence, for example, arbitrarily putting  $d_2 = 1$  and  $d_5 = 0$  gives a direction  $\mathbf{d} = (-1, 1, 1, -1, 0)$  that keeps the binding constraints tight. Note that  $\mathbf{cd} = -1$ , and so this direction is improving. Moving along this direction, we are blocked by both  $x_1$  and  $x_4$  dropping to zero simultaneously at a step length of 0.2 (why?). This results in the new (improved) feasible solution (0.2, 0.2, 0.2, 0.2,  $(0.2)^{t} + (0.2)(-1, 1, 1, -1, 0)^{t} = (0, 0.4, 0.4, 0, 0.2)^{t}$ . It may be verified that the three equality constraints in the problem along with  $x_1 = 0$  and  $x_4 = 0$ , which are binding at the current solution are linearly independent. Hence, we have reached an extreme point solution. For this problem, we have coincidentally attained optimality by purifying the starting solution itself. Since this optimum is nondegenerate, the associated complementary dual basic solution is also optimal.

As far as computational experience with the basic algorithm and the transformation (8.13) is concerned, it has been shown to yield very competitive results with respect to the simplex algorithm, particularly for large  $(m + n > 10^4)$  and sparse problems. (Many of the variants of Karmarkar's algorithm discussed in Section 8.6 and mentioned in the Notes and References section have been shown to be substantially faster than the simplex algorithm for such problems.) It may be noted that Karmarkar's algorithm and its variants typically converge within about 50 iterations (almost independently of problem size!), making very rapid initial improvements in objective value in relation to their tail–end convergence rate. This implies the following two noteworthy points.

First, the algorithmic efficiency can be improved by reducing the effort per iteration. Note that the major task in an iteration of the algorithm is to compute the projection  $\mathbf{c}_p$  in Equation (8.9b). This step also requires a very

careful implementation in order to avoid numerical errors from a rapid loss in feasibility of the iterates. (See the Notes and References section for a variant that permits approximate projections.) Recall that  $\mathbf{c}_p$  in Equation (8.9b) is given by

 $\overline{\mathbf{c}}^{t} - \mathbf{P}^{t}\overline{\mathbf{w}}$ , where  $\overline{\mathbf{w}}$  solves the least-squares problem  $\|\overline{\mathbf{c}}^{t} - \mathbf{P}^{t}\mathbf{w}\|^{2}$  over  $\mathbf{w} \in \mathbb{R}^{m+1}$ .

A factored-form implementation is recommended to control the numerical accuracy while solving this problem (see Exercise 8.40). Hence, the effort for computing  $\mathbf{c}_p$  can be reduced by solving this associated least-squares problem more efficiently. Alternatively, an appropriate technique may be used for directly computing  $(\mathbf{PP}^t)^{-1}$  in Equation (8.9b), which exploits the fact that the only change from one iteration to the next in computing  $\mathbf{c}_p$  is in the diagonal matrix

 $\mathbf{D}_k$ .

Second, it also has been suggested that one use Karmarkar's algorithm for some initial iterations, "purify" the available solution to an extreme point having at least as good an objective value, and then switch over to the simplex algorithm in order to complete the optimization process. This has yielded some encouraging results. Another suggestion that appears worthwhile is to drop variables that are approaching zero from the problem as the iterations progress, and hence reduce the dimension of the problem as well as avoid the possible ill–

conditioning of the matrix  $\mathbf{PP}^{t}$ , which is associated with its determinant getting too close to zero. This is done at the expense of somehow later resurrecting some deleted variables if necessary. Strategies of this type may be used to enhance the computational performance of the algorithm.

# **8.6 AFFINE SCALING, PRIMAL–DUAL PATH FOLLOWING, AND PREDICTOR–CORRECTOR VARIANTS OF INTERIOR POINT METHODS**

Inspired by the concept of Karmarkar's algorithm of deriving an efficient procedure for solving linear programming problems by traversing a trajectory that seeks a pathway toward optimality through the relative interior of the feasible region, there followed a flurry of activity at devising alternative mechanisms for generating such trajectories that might lead to computationally more effective procedures. A vast body of literature has accumulated since then (see the Notes and References section for some key survey articles), and collectively, the different variants of such procedures are referred to as interior point methods. Indeed, many of these methods are rooted in some well-known classic nonlinear programming algorithms that predate Karmarkar's method by about two decades. Some of these variants as specialized for linear programming problems are not known to be polynomially bounded, whereas others have been shown to have an improved polynomial complexity of  $O(n^3L)$  as compared with the  $O(n^{3.5}L)$ procedure proposed by Karmarkar. More importantly, suitable implementations of these methods, which frequently ignore the theoretical restriction on steplengths that guarantee polynomial-time behavior in favor of computational efficiency, have proven to be very effective and preferred alternatives over the simplex method. This is particularly so for large-scale  $(m + n > 10^4 \text{ or so})$  and sparse linear programs that do not possess any particular special structures (which are typically exploitable by the simplex method). We briefly discuss in this section some of the more effective variants of these interior point methods that have been popularly adopted by modern-day commercial software, and we refer the reader to the Notes and References section for further reading on these methods and their convergence characteristics.

#### **Affine Scaling Methods**

Soon after Karmarkar proposed his novel approach, several researchers questioned the use of the curious form (8.4) of linear programs, as opposed to the standard form of primal and dual problems given below, where A is an  $m \times n$  matrix of rank m:

P: MinimizecxD: Maximizewbsubject toAx = bsubject towA + v = c(8.28) $x \ge 0.$  $v \ge 0, w$  unrestricted.

Additionally, they also questioned the use of the projective nonlinear transformation (8.5), in contrast with the related affine transformation:

$$\mathbf{y} = \mathbf{D}_k^{-1} \mathbf{x}, \qquad \text{i.e.,} \quad \mathbf{x} = \mathbf{D}_k \mathbf{y}, \tag{8.29}$$

where as before,  $\mathbf{D}_k = \text{diag}\{x_{k1}, ..., x_{kn}\}$ , given a feasible interior point solution  $\mathbf{x}_k > \mathbf{0}$ . This gave rise to the class of *affine scaling methods*, which actually rediscovered an identical procedure proposed previously in the Soviet literature by I. Dikin in 1967. Under the transformation (8.29) at any iteration k based on the current interior feasible solution  $\mathbf{x}_k$ , Problem P is equivalently given by the following problem in the y-space:

Defining the gradient of the objective function in (8.30) as  $\overline{\mathbf{c}} = \mathbf{c}\mathbf{D}_k$ , and following the same derivation as for Equation (8.9b) with  $\mathbf{A}\mathbf{D}_k$  playing the role of **P** in this context, we can derive the projection of  $\overline{\mathbf{c}}^t$  onto the null space of the equality

constraints in (8.30) as follows:  

$$\mathbf{c}_{p} = [\mathbf{I} - (\mathbf{A}\mathbf{D}_{k})^{t} [\mathbf{A}\mathbf{D}_{k}^{2}\mathbf{A}^{t}]^{-1} (\mathbf{A}\mathbf{D}_{k})]\overline{\mathbf{c}}^{t}.$$
(8.31)

If  $\mathbf{c}_p = \mathbf{0}$ , then the current solution  $\mathbf{y}_k \equiv \mathbf{D}_k^{-1} \mathbf{x}_k = \mathbf{1}^t$  is optimal for (8.30), and correspondingly, the solution  $\mathbf{x}_k$  (and indeed, any feasible solution to P) is optimal for P (why?). Otherwise, we take a step size  $\lambda$  along the negative projected gradient direction to obtain

$$\mathbf{y}_{k+1} = \mathbf{y}_k - \lambda \mathbf{c}_p. \tag{8.32a}$$

Using (8.29), this translates to the following motion in the x-space upon premultiplying (8.32a) throughout by  $\mathbf{D}_k$ :

$$\mathbf{x}_{k+1} = \mathbf{x}_k - \lambda \mathbf{D}_k \mathbf{c}_p = \mathbf{x}_k + \lambda \mathbf{d}_k, \qquad (8.32b)$$

say, where  $\mathbf{d}_k \equiv -\mathbf{D}_k \mathbf{c}_p$ . Note that the maximum value  $\lambda_{\max}$  of  $\lambda$  that would maintain feasibility of  $\mathbf{x}_{k+1}$  is given by the usual "minimum ratio test" as:

$$\lambda_{\max} = \min\left\{\frac{x_{kj}}{-(d_{kj})} : d_{kj} < 0\right\}.$$
(8.33)

Assuming that the feasible region is bounded (by using an artificial bounding constraint if necessary), we have  $\lambda_{max} < \infty$ . However, in order to maintain the positivity of the iterates, we adopt a step-length that is short of the maximum step length, i.e., we take

$$\lambda = \alpha \lambda_{\max}, \quad \text{where } 0 < \alpha < 1.$$
 (8.34)

(In practice,  $\alpha$  is selected to lie in the interval 0.95–0.99.) This completes an iteration. Incrementing k by one, the foregoing process is repeated. It can be shown that if this process generates a sequence  $\{\|\mathbf{c}_p\|\} \to 0$ , then the corresponding sequence of iterates  $\{x_k\}$  approaches  $x^*$ , an optimal solution to P, with the sequence  $\mathbf{w}_{k}^{t} = (\mathbf{A}\mathbf{D}_{k}^{2}\mathbf{A}^{t})^{-1}(\mathbf{A}\mathbf{D}_{k})\mathbf{\overline{c}}^{t}$  approaching an optimal dual solution. (Hence, a practical termination criterion is to stop the process whenever  $\|\mathbf{c}_p\|$  becomes sufficiently small.) If both P and D are nondegenerate, this convergence can be shown to hold true for any  $0 < \alpha < 1$ . However, under degeneracy, it has been exhibited through an example that the procedure can fail to converge to an optimum whenever  $\alpha > 0.995$ , whereas one can prove in general that convergence (even under degeneracy) holds true provided  $\alpha \leq 2/3$ . Note that when convergence does occur, we can optimally round the solution to an exact solution in a finite number of iterations once the optimality gap becomes smaller than  $2^{-2L}$ , as before. However, this convergence process is not known to be polynomially bounded. In fact, it is suspected that by making  $\alpha < 1$  sufficiently large, the procedure can be contrived to follow a path close to the boundary that approximately parallels the simplex path described for the Klee-Minty example in Section 8.2, thereby portending an exponential worst-case complexity behavior. Nonetheless, this method is quite effective in practice. Finally, we comment that the foregoing procedure has been applied to P and is therefore called the *primal affine scaling* method; similar approaches adopted for D, or for both P and D simultaneously give rise to the respective classes of dual affine scaling, and primal-dual affine scaling methods.

#### Primal–Dual Path–Following Methods

Consider the pair of primal and dual linear programs in Equation (8.28) where the feasible region for P is nonempty and bounded (perhaps artificially so), and let us examine the following *Barrier Problem* BP, which is parametrized by a *barrier parameter*  $\mu > 0$ :

BP: Minimize 
$$\left\{ \boldsymbol{\beta}(\mathbf{x}) \equiv \mathbf{c}\mathbf{x} - \mu \sum_{j=1}^{n} \ln(x_j) : \mathbf{A}\mathbf{x} = \mathbf{b} \right\}.$$
 (8.35)

Observe that the nonnegativity constraints in Problem P of Equation (8.28) have been incorporated into the objective function in Problem (8.35) along with a "barrier term" that approaches  $\infty$  if any  $x_j$ -value approaches zero (from the positive

side). It is well known from nonlinear programming (see the Notes and References section) that given any desired level of accuracy  $\varepsilon > 0$ , there exists a  $\mu > 0$  small enough such that the corresponding optimal solution to Problem (8.35) is positive and has an objective value in Problem (8.28) within  $\varepsilon$  of optimality. In fact, by the strict convexity of the objective function in Problem (8.35) and the stated assumptions on P, for every  $\mu > 0$ , there exists a unique optimum  $\mathbf{x}_{\mu}$ , say, to (8.35), where  $\mathbf{x}_{\mu}$  approaches an optimum for P as  $\mu \rightarrow 0^+$ .

In fact, similar to the case of linear programs, the following Karush-Kuhn-Tucker (KKT) conditions for (8.35) are both necessary and sufficient for optimality, where the right-hand-side of Equation (8.36b) is the gradient of the objective function in Problem (8.35):

$$\mathbf{A}\mathbf{x} = \mathbf{b} \tag{8.36a}$$

$$\mathbf{wA} = \mathbf{c} - \mu[1/x_1, \dots, 1/x_n]. \tag{8.36b}$$

To imitate the KKT conditions for P, and noting the form of D in Problem (8.28), let us substitute  $\mathbf{v} \equiv \mu[1/x_1,...,1/x_n]$  in Equation (8.36b). This yields the socalled *perturbed KKT conditions* (which are equivalent to Equation (8.36), but are specially designated because they admit algorithmic steps and related performance characteristics that would be quite different from applying similar techniques directly to Equation (8.36)):

$$\mathbf{A}\mathbf{x} = \mathbf{b} \tag{8.37a}$$

$$\mathbf{wA} + \mathbf{v} = \mathbf{c} \tag{8.37b}$$

$$v_j x_j = \mu, \forall j = 1,...,n.$$
 (8.37c)

Note that given any  $\mu > 0$ , and the corresponding unique optimum  $\mathbf{x}_{\mu} > \mathbf{0}$  to Problem BP, Equation (8.37c) yields an associated unique value of  $\mathbf{v}_{\mu} > \mathbf{0}$ , and Equation (8.37b) then yields a unique value for  $\mathbf{w}_{\mu}$ , since **A** has full row rank (note that a solution exists since these are necessary optimality conditions). Let us denote the triplet  $(\mathbf{x}, \mathbf{w}, \mathbf{v})$  by  $\boldsymbol{\xi}$ , and accordingly, let  $\boldsymbol{\xi}_{\mu} \equiv (\mathbf{x}_{\mu}, \mathbf{w}_{\mu}, \mathbf{v}_{\mu})$ . (Note that throughout, for notational convenience, **x** is a column vector whereas **w** and **v** are row vectors). The trajectory  $\xi_{\mu}$ , generated as a function of  $\mu$  as  $\mu \rightarrow 0^+$ , is called the *central path* (motivated by the interiority of the solutions thus produced). Observe that from Equations (8.37a)–(8.37c), we have that the optimality gap  $\mathbf{cx} - \mathbf{wb}$  is given by

$$\mathbf{cx} - \mathbf{wb} = \mathbf{vx} + \mathbf{wAx} - \mathbf{wAx} = \sum_{j=1}^{n} v_j x_j = n\mu.$$
(8.38)

Hence, as  $\mu \to 0^+$ , the sequence of primal and dual feasible solutions  $\mathbf{x}_{\mu}$  and  $(\mathbf{w}_{\mu}, \mathbf{v}_{\mu})$  respectively approach optimal solutions to P and D.

However, rather than follow the central path precisely (which would be computationally demanding), it turns out that it is sufficient to adopt a path that is close enough to the central path in a well-defined sense, in order to achieve (polynomial-time) convergence. More specifically, at any iteration k, suppose that we have a current solution  $\xi_k = (\mathbf{x}_k, \mathbf{w}_k, \mathbf{v}_k)$ , which is close enough to  $\xi_{\mu_k}$  for some current value of  $\mu_k > 0$  in that:

$$\mathbf{A}\mathbf{x}_k = \mathbf{b}, \mathbf{x}_k > \mathbf{0}, \mathbf{w}_k \mathbf{A} + \mathbf{v}_k = \mathbf{c}, \mathbf{v}_k > \mathbf{0}, (\mathbf{w}_k \text{ is unrestricted}), (8.39a)$$

and

$$\sqrt{\sum_{j=1}^{n} (v_{kj} x_{kj} - \mu_k)^2} \le \theta \mu_k, \quad \text{while } \sum_{j=1}^{n} v_{kj} x_{kj} = n \mu_k, \quad (8.39b)$$

where  $0 \le \theta < 0.5$  is a constant. Note that whereas Equation (8.37c) might hold true only approximately in the sense of Equation (8.39b), the second condition in (8.39b) asserts that the sum of the equations in Equation (8.37c) should hold true exactly. In particular then, by Equation (8.38), the duality gap  $\mathbf{cx}_k - \mathbf{w}_k \mathbf{b}$  equals  $n\mu_k$ . We now reduce the value of  $\mu$  to

$$\mu_{k+1} = \beta \mu_k, \tag{8.40}$$

where  $0 < \beta < 1$ , and accordingly, we derive a direction of motion  $\mathbf{d}_{\xi} \equiv (\mathbf{d}_x, \mathbf{d}_w, \mathbf{d}_v)$  in the primal-dual space based on an attempt to satisfy Equation (8.37) for this revised value of  $\mu = \mu_{k+1}$ . Specifically, let us therefore examine the system

$$\mathbf{A}(\mathbf{x}_k + \mathbf{d}_x) = \mathbf{b}$$
  

$$(\mathbf{w}_k + \mathbf{d}_w)\mathbf{A} + (\mathbf{v}_k + \mathbf{d}_v) = \mathbf{c}$$
  

$$(\mathbf{v}_{kj} + d_{v_j})(\mathbf{x}_{kj} + d_{x_j}) = \mu_{k+1}, \qquad \forall j = 1, \dots, n.$$

Noting Equation (8.39a), this reduces to the system

$$\mathbf{Ad}_{\mathbf{x}} = \mathbf{0} \tag{8.41a}$$

$$\mathbf{d}_{w}\mathbf{A} + \mathbf{d}_{v} = \mathbf{0} \tag{8.41b}$$

$$v_{kj}d_{x_j} + x_{kj}d_{v_j} = \mu_{k+1} - v_{kj}x_{kj} - d_{v_j}d_{x_j}, \quad \forall j = 1,...,n.$$
 (8.41c)

Observe that the system (8.41) is linear except for the quadratic product term  $d_{v_j}d_{x_j}$  in Equation (8.41c). Moreover, if we neglect this product term, then this system yields a unique solution  $\mathbf{d}_{\xi} = (\mathbf{d}_x, \mathbf{d}_w, \mathbf{d}_v)$  (see Exercise 8.53). Indeed, this direction turns out to be equivalent to that obtained by applying a single step of Newton's classic optimization method to the perturbed KKT system given in Equation (8.37). Adopting a unit step size along this (Newton) direction, we obtain the new iterate

$$\boldsymbol{\xi}_{k+1} = \boldsymbol{\xi}_k + \mathbf{d}_{\boldsymbol{\xi}}. \tag{8.42}$$

It can now be shown, noting Equations (8.39) and (8.40), that if we select

$$\beta = 1 - \frac{\delta}{\sqrt{n}}$$
, where  $\delta = \theta = 0.35$ , (8.43)

say, then the new iterate  $\xi_{k+1}$  thus obtained would be close enough to  $\xi_{\mu_{k+1}}$  on the central path in the sense defined by Equation (8.39) (see Exercise 8.54). Hence, in particular, the optimality gap would be given by Equation (8.38). This means that for each iteration k, we would have that the optimality gap satisfies (noting (8.40) and assuming that  $\mathbf{v}_0 \mathbf{x}_0 = \mathbf{n}\mu_0$  to start):

$$\mathbf{c}\mathbf{x}_{k} - \mathbf{w}_{k}\mathbf{b} = \boldsymbol{n}\boldsymbol{\mu}_{k} = \boldsymbol{n}\boldsymbol{\mu}_{0}\boldsymbol{\beta}^{k} = \mathbf{v}_{0}\mathbf{x}_{0}\boldsymbol{\beta}^{k} \le \|\mathbf{v}_{0}\|\|\mathbf{x}_{0}\|\boldsymbol{\beta}^{k} < 2^{2}L\boldsymbol{\beta}^{k}, \quad (8.44)$$

where it can be shown that  $||\mathbf{x}_0|| < 2^L$  and  $||\mathbf{v}_0|| < 2^L$  (see Exercise 8.10). Therefore, this gap would be lesser than  $2^{-2L}$ , thereby permitting an optimal polynomialtime rounding as in Section 8.4, whenever  $2^{2L}\beta^k \le 2^{-2L}$ , i.e.,  $k \ge 4L \ln(2)/[-\ln(\beta)]$ . But from (8.43) and a property of the  $\ln(\cdot)$  function, we have

$$-\ln(\beta) = -\ln(1 - \frac{\delta}{\sqrt{n}}) \ge \frac{\delta}{\sqrt{n}}.$$

Therefore, by the iteration  $k \ge 4L \ln(2)/[\delta/\sqrt{n}]$ , that is, in  $O(\sqrt{nL})$  iterations, we would have the optimality gap being lesser than  $2^{-2L}$ . Similar to Karmarkar's algorithm, the effort per iteration is  $O(n^{2.5})$  (see Exercise 8.55), leading to an overall  $O(n^3L)$  algorithm.

Note that because the value of  $\beta$  is very close to unity, especially as *n* increases, the decay of  $\mu$ -values as controlled by Equation (8.40) can be very slow, leading to a painfully slow convergence process. Hence, a somewhat more aggressive strategy of decreasing  $\mu$  is adopted in practice, thereby sacrificing the provable polynomial-time behavior in exchange for a highly improved empirical computational performance. For example, one strategy that has been successfully used is to let

$$\mu_{k+1} = \mu_k / n \text{ if } n \le 5000, \text{ and } \mu_{k+1} = \mu_k / \sqrt{n} \text{ if } n > 5000.$$
 (8.45)

In closing, we comment here that an application of an affine scaling strategy to the barrier problem BP defined in Equation (8.35), instead of to the original underlying linear program P, recovers the standard affine scaling method in the limit as  $\mu \rightarrow 0$ . However, by holding  $\mu > 0$  but sufficiently small to enable an optimal rounding, the convergence of such an affine scaling process can be shown to hold for all values of the step-length parameter  $0 < \alpha < 1$  analogous to Equation (8.34) (see Exercise 8.43), regardless of degeneracy.

#### **Predictor–Corrector Algorithms**

One of the most computationally effective interior point variants is a predictorcorrector approach, as applied to the foregoing primal-dual path-following algorithm. The basic idea behind this technique originates from the successive approximation methods implemented for the numerical solution of differential equations. Essentially, this method adopts steps along two successive directions at each iteration. The first is a predictor step that adopts a direction based on the system (8.41) under the ideal scenario of  $\mu_{k+1} = 0$ , but again neglecting the second-order term  $d_{v_i}d_{x_i}$ ,  $\forall j = 1,...,n$ . Let  $\mathbf{d}'_{\xi}$  be this direction obtained. A tentative revised iterate  $\xi'_{k+1}$  is computed as  $\xi'_{k+1} = \xi_k + \lambda \mathbf{d}'_{\xi}$ , where the steplength  $\lambda$  is taken close to the maximum step length  $\lambda_{max}$  that would maintain positivity of the x- and v-variables, similar to the mechanism of Equation (8.34). (Here, we can take  $\alpha = 0.95-0.99$ , say.) Then a revised value  $\mu_{k+1}$  of the parameter  $\mu$  is determined via a scheme of the type of Equation (8.45) or based on some suitable function of the optimality gap or complementary slackness violation (see Equation (8.38) and Exercise 8.57) at  $\xi_k$  and at  $\xi'_{k+1}$ . Using this value of  $\mu_{k+1}$  in Equation (8.41), but this time replacing the quadratic product term in Equation (8.41c) by the estimate  $d'_{v_i}d'_{x_i}$ ,  $\forall j = 1,...,n$ , as determined by  $\mathbf{d}_{\xi}'$ , in lieu of simply neglecting this nonlinear term, a revised direction  $\mathbf{d}_{\xi}$  is derived. (Note that because of the similarity of the systems that determine  $d'_{\mu}$ and  $\mathbf{d}_{\xi}$ , factorizations developed to solve for the former direction can be reutilized to obtain the latter direction.) The revised direction  $\mathbf{d}_{\mathcal{F}}$ thus determined is then used to take a step from  $\xi_k$  to give the new iterate  $\xi_{k+1}$ . This correction toward the central path is known as a corrector step. Observe that the system (8.41) could be solved repeatedly in this manner by using the most recent direction components to estimate the quadratic term on the right-hand-side in Equation (8.41c), in order to obtain a more accurate estimate  $\xi_{k+1}$  corresponding to the parameter  $\mu_{k+1}$ . Numerical results suggest that this might be a promising alternative to using a single corrector step.

# EXERCISES

[8.1] Solve the problem to minimize  $3x_1 + 2x_2$ , subject to  $x_1 + 2x_2 \ge 2$  and  $x_1 \ge 0$ ,  $x_2 \ge 0$ , using Karmarkar's algorithm by equivalently transforming the problem into the form (8.4) that satisfies Assumptions (A1) and (A2). Plot the iterates you generate in the ( $x_1, x_2$ ) space.

**[8.2]** Consider the problem to minimize  $3x_1 + 2x_2$  subject to  $x_1 + 2x_2 - x_3 = 2$ ,  $x_1 + x_2 + x_3 + x_4 = 4$ ,  $x \ge 0$ . Transform this equivalently into the form (8.4) as in Equation (8.13) that satisfies Assumption (A1), but not necessarily Assumption (A2). Use Karmarkar's sliding objective function method described in Section 8.5 to solve the resulting problem.

**[8.3]** Provide the details of an approach that uses a polynomial-time algorithm for the linear programming *decision problem* in order to polynomially solve the linear programming *optimization problem*. What is the complexity of the latter in terms of the complexity of the former?

**[8.4]** With respect to the problem of Equation (8.3), show that the  $(z_j - c_j)$ -values corresponding to the basis with basic variables  $(s_1, s_2, ..., s_{n-1}, y_n)$  are all nonnegative.

[8.5] Demonstrate that the transformation (8.2) reduces the Klee–Minty problem to the form in Problem (8.3).

**[8.6]** Following the arguments in Section 8.2, give a detailed proof by induction that for Problem (8.3) in *n*-dimensions there exists a simplex path of length  $2^n - 1$  from the origin to the optimum using the most negative  $z_j - c_j$  entering rule

# (Dantzig's Rule).

[8.7] Plot the (original) Klee–Minty polytope for n = 2 and n = 3. What is the relationship between these polytopes and the ones shown in Figure 8.1? Analogous to the statement of Exercise 8.6, what precise complexity assertion can you make with respect to the original Klee–Minty problem?

[8.8] Consider the linear programming problem to:

Maximize 
$$\sum_{j=1}^{n} 10^{n-j} x_j$$
  
subject to 
$$\begin{bmatrix} 2\sum_{j=1}^{i-1} 10^{i-j} x_j \\ 2\sum_{j=1}^{i-1} 10^{i-j} x_j \end{bmatrix} + x_i \le 100^{i-1} \quad \text{for } i = 1, ..., n$$
  
$$x_j \ge 0 \qquad \text{for } j = 1, ..., n$$

a. Demonstrate graphically for n = 2 and n = 3 that using (Dantzig's) most negative  $z_j - c_j$  entering rule, the simplex method can go

through  $2^n - 1$  pivots, starting at the origin.

b. Provide a proof by induction for the statement in Part (a) for general n.

**[8.9]** Given a square matrix **B** with components  $B_{ij}$ , i = 1,..., m, j = 1,..., m, show by induction that  $|\det \mathbf{B}| \le \prod_{i,j=1}^{n} (1 + |B_{ij}|)$ . (*Hint*: Use the column (row)-wise expansion formula for det **B**.)

[8.10] In the usual notation, let  $\overline{\mathbf{x}} = (\overline{\mathbf{x}}_B, \overline{\mathbf{x}}_N)$  be a basic feasible solution of the system  $\mathbf{A}\mathbf{x} = \mathbf{b}, \mathbf{x} \ge \mathbf{0}$ , where **A** is  $m \times n$  of rank *m* and where the data is all integer. Show that the *k*th component  $\overline{x}_{B_k}$  of  $\overline{\mathbf{x}}_B$  satisfies  $\overline{x}_{B_k} < 2^L / (mn)$ , where

$$L = \left\lceil 1 + \log m + \log n + \sum_{i} \sum_{j} \left[ 1 + \log(1 + |a_{ij}|) \right] + \sum_{i} \left[ 1 + \log(1 + |b_i|) \right] \right\rceil.$$

Here,  $a_{ij}$  and  $b_i$  are the components of **A** and **b**, respectively. Hence, show that  $\|\overline{\mathbf{x}}\| < 2^L / n$ .

[8.11] For the linear programming problem to minimize **cx** subject to Ax = b,  $x \ge 0$ , where **A** is  $m \times n$  and where the data is all integer, define *L* as in Equation (8.1). Using Exercise 8.10, and assuming the linear program to be feasible and bounded, show that the optimal objective value lies in the interval  $[-2^L, 2^L]$ .

The following exercises 8.12-8.17 relate to Khachian's algorithm for determining in polynomial time if there exists an **x** belonging to the set

$$S = \{\mathbf{x} : \mathbf{G}\mathbf{x} < \mathbf{g}\}$$

or to conclude that  $S = \emptyset$ , where **G** is  $r \times q$ , **g** is  $r \times 1$ , with r and  $q \ge 2$ , and where the data is all integer:

[8.12] Define

$$L = \left\lceil 1 + \log r + \log q + \sum_{i} \sum_{j} \left[ 1 + \log(1 + |G_{ij}|) \right] + \sum_{i} \left[ 1 + \log(1 + |g_i|) \right] \right\rceil$$

and let  $E_0 = \{\mathbf{x} : \|\mathbf{x}\| \le 2^L\}$ . Show that if  $S \neq \emptyset$ , then

$$\operatorname{vol}[E_0 \cap S] \ge 2^{-(q+1)L}$$

where vol() denotes the q-dimensional volume. (*Hint*: The volume of a q-dimensional simplex with vertices  $\mathbf{v}_1, ..., \mathbf{v}_{q+1}$  is given by

$$(1/q!) \left| \det \begin{bmatrix} 1 & 1 & \cdots & 1 \\ \mathbf{v}_1 & \mathbf{v}_2 & \cdots & \mathbf{v}_{q+1} \end{bmatrix} \right|.$$

[8.13] (*Khachian's Main Step* 1) Starting with k = 0, suppose that at iteration k, the ellipsoid  $E_k$  defined as follows is given:

$$E_k = \{\mathbf{x} : (\mathbf{x} - \mathbf{x}_k)^t \mathbf{Q}_k^{-1} (\mathbf{x} - \mathbf{x}_k) \le 1\}$$

where  $\mathbf{x}_k$  is the center of the ellipsoid and  $\mathbf{Q}_k$  is a  $q \times q$  symmetric positive definite matrix (that is,  $\mathbf{y}^t \mathbf{Q}_k \mathbf{y} > \mathbf{0}$  for all  $\mathbf{y} \neq \mathbf{0}$ ). In particular,  $\det(\mathbf{Q}_k) \neq \mathbf{0}$ . Given  $E_k$ , if  $\mathbf{x}_k \in S$ , then halt. Otherwise, let the most violated constraint defining S be  $\mathbf{G}_v \mathbf{x} < g_v$ . Hence,  $\mathbf{G}_v \mathbf{x}_k \ge g_v$ . Geometrically, translate the hyperplane  $\mathbf{G}_v \mathbf{x} = g_v$  parallel to itself in the (feasible) direction of  $-\mathbf{G}_v^t$  until it becomes tangential to the ellipsoid  $E_k$  at the point  $\mathbf{y}_k$  (see Figure 8.8). Show that

$$\mathbf{y}_k = \mathbf{x}_k + \mathbf{d}_k$$
, where  $\mathbf{d}_k = \frac{-\mathbf{Q}_k \mathbf{G}_v^t}{\sqrt{\mathbf{G}_v \mathbf{Q}_k \mathbf{G}_v^t}}$ .

Next, compute  $\mathbf{Y}_k$  as the point on the hyperplane  $\mathbf{G}_v \mathbf{x} = g_v$  obtained by moving from  $\mathbf{x}_k$  in the direction  $\mathbf{d}_k$ . Hence,  $\mathbf{Y}_k = \mathbf{x}_k + \lambda_k \mathbf{d}_k$  for some step length  $\lambda_k$ . Show that  $\lambda_k = (g_v - \mathbf{G}_v \mathbf{x}_k)/(\mathbf{G}_v \mathbf{d}_k)$  and that  $\lambda_k \ge 0$ . Also, show that if  $\lambda_k \ge 1$ , then  $S = \emptyset$  and the procedure can terminate.

[8.14] (*Khachian's Main Step 2*) Assuming that  $\lambda_k < 1$  in Exercise 8.13, let  $\mathbf{x}_{k+1}$  be the point on the line segment  $[\mathbf{Y}_k, \mathbf{y}_k]$  that divides this in the ratio 1:q. Hence,

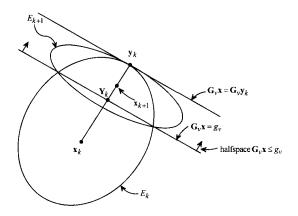
$$\mathbf{x}_{k+1} = \left(\frac{q}{q+1}\right)\mathbf{Y}_k + \left(\frac{1}{q+1}\right)\mathbf{y}_k = \mathbf{x}_k + \frac{(1+\lambda_k q)}{(1+q)}\mathbf{d}_k$$

Define the new ellipsoid  $E_{k+1} = \{\mathbf{x} : (\mathbf{x} - \mathbf{x}_{k+1})^t \mathbf{Q}_{k+1}^{-1} (\mathbf{x} - \mathbf{x}_{k+1}) \le 1\}$  with center at  $\mathbf{x}_{k+1}$  and with  $\mathbf{Q}_{k+1}$  given by the following expression:

$$\mathbf{Q}_{k+1} = \left[\frac{q^2(1-\lambda_k^2)}{(q^2-1)}\right] \left[\mathbf{Q}_k - \frac{2(1+q\lambda_k)}{(q+1)(\lambda_k+1)}\mathbf{d}_k\mathbf{d}_k^t\right].$$

Show that:

- a.  $\mathbf{Q}_{k+1}$  is symmetric and positive definite (given that so is  $\mathbf{Q}_k$ ).
- b. The point  $\mathbf{y}_k$  lies on the boundary of  $E_{k+1}$ .
- c. The hyperplane  $\mathbf{G}_{v}\mathbf{x} = \mathbf{G}_{v}\mathbf{y}_{k}$  is tangential to  $E_{k+1}$  at  $\mathbf{y}_{k}$ .
- d.  $E_k \cap \{\mathbf{x} : \mathbf{G}_v \mathbf{x} \le g_v\} \subseteq E_{k+1}$  where  $E_k = \{\mathbf{x} : (\mathbf{x} \mathbf{x}_k)^t \mathbf{Q}_k^{-1} (\mathbf{x} \mathbf{x}_k) \le 1\}$ .



### Figure 8.8. Geometry of the main step of the ellipsoid algorithm.

Inductively show that  $E_0 \cap S \subseteq E_k \cap S \subseteq E_k$  for all k = 1, 2,..., that is, each of the ellipsoids  $E_1, E_2,...$  contains at least that portion of *S* that was captured by  $E_0$ .

[8.15] Let  $V_1$  and  $V_2$  be two vectors such that  $V_1^t V_2 > 0$ . Let  $\theta$  be a scalar. Using suitable row operations, show that

$$\det\left[\mathbf{I} - \theta \mathbf{V}_1 \mathbf{V}_2^t / \mathbf{V}_1^t \mathbf{V}_2\right] = (1 - \theta).$$

[8.16] Using the fact that the volume of the ellipsoid  $E_k$  equals  $V_0 \sqrt{\det(\mathbf{Q}_k)}$ , where  $V_0$  is the volume of the unit sphere in  $\mathbb{R}^q$ , use Exercise 8.15 to show that

$$\operatorname{vol}(E_k) < e^{-k/2(1+q)} \operatorname{vol}(E_0) < e^{-k/2(1+q)} 2^{q(1+L)}.$$

**[8.17]** Using Exercises 8.12–8.16, conclude that if  $S \neq \emptyset$ , then by  $6(q+1)^2 L$  iterations, the algorithm will find a solution in S. Hence, if no solution is found in  $6(q+1)^2 L$  iterations, then  $S = \emptyset$ . Therefore, show that the overall complexity of the algorithm is  $O(q^4 L)$ .

[8.18] Consider the open system of inequalities Gx < g that defines the set

$$S = \{\mathbf{x} = (x_1, x_2) : -x_1 - x_2 < -1, x_1 < 1\}$$

Show that with L = 2, the assertion of Exercise 8.12 holds true. Use Khachian's algorithm with L = 2 to find a solution to this system. Illustrate the progress of the algorithm graphically.

**[8.19]** Consider the open inequality system  $x_1 - x_2 > 1$ ,  $2x_1 + 3x_2 > 6$ ,  $x_1 > 0$ ,  $x_2 > 0$ . Show that with L = 2, the assertion of Exercise 8.12 holds true. Use Khachian's algorithm with L = 2 in order to find a solution to this system. Illustrate the progress of the algorithm graphically.

**[8.20]** In order to be able to use Khachian's algorithm for solving linear programming problems, one needs to be able to determine if the *closed system* of inequalities  $\mathbf{G}\mathbf{x} \leq \mathbf{g}$  has a solution, where  $\mathbf{G}$  is  $r \times q$ , with r and  $q \geq 2$ , and  $\mathbf{G}$  and  $\mathbf{g}$  have all integer components. Toward this end, define  $\overline{S} = \{\mathbf{x} : \mathbf{G}\mathbf{x} \leq \mathbf{g}\}$  and consider the following open inequality system, where  $\mathbf{1}$  is a row vector of r ones, and where L is defined in Exercise 8.12:

$$Gx < g + (2^{-L})1^t$$
, that is,  $(2^L)Gx < (2^L)g + 1^t$ .

Use Farkas' Lemma (see Chapter 5) to show that  $\overline{S}$  is nonempty if and only if this open inequality system has a solution. Show that the complexity of determining whether or not  $\overline{S}$  is empty by Khachian's algorithm is  $O(rq^5L)$ .

**[8.21]** (*Optimal Rounding Routine*) Suppose that we are given a solution  $\overline{\mathbf{x}}$  to the open inequality system  $\mathbf{G}\mathbf{x} < \mathbf{g} + (2^{-L})\mathbf{1}^t$ , where *L* is defined as in Exercise 8.12. Suppose that we are to determine from that a solution to the system  $\mathbf{G}\mathbf{x} \leq \mathbf{g}$ . Of course, if  $\mathbf{G}\overline{\mathbf{x}} \leq \mathbf{g}$ , then we are done. Otherwise, define  $s_i(\mathbf{x}) = g_i - \mathbf{G}_i\mathbf{x}$  as the slack in the *i*th constraint  $\mathbf{G}_i\mathbf{x} \leq g_i$  corresponding to a given solution  $\mathbf{x}$ . Note that we have  $s_i(\overline{\mathbf{x}}) < 0$  for some  $i \in \{1, ..., r\}$ , but that  $s_i(\overline{\mathbf{x}}) > -2^{-L}$  for each i = 1, ..., r. (This evidently means that only a small adjustment in  $\overline{\mathbf{x}}$  may be required to obtain  $s_i(\overline{\mathbf{x}}) \geq 0$  for all i = 1, ..., r; hence, the name of this routine.) Consider the operations of the following two steps:

Step 1. First, refine  $\overline{\mathbf{x}}$  to a solution  $\overline{\mathbf{x}}_{new}$ , which is such that (i)  $s_i(\overline{\mathbf{x}}_{new}) \ge \min\{0, s_i(\overline{\mathbf{x}})\}$ , and (ii) every row of **G** can be written as a linear combination of the rows with index set  $V = \{i : s_i(\overline{\mathbf{x}}_{new}) \le 0\}$ . Show how this can be achieved in polynomial time. (*Hint*: If  $\overline{\mathbf{x}}$  does not satisfy these conditions, select a row  $\mathbf{G}_k$  of  $\mathbf{G}$ , with  $k \notin V$ , which is not spanned by  $\mathbf{G}_i$ ,  $i \in V$ , and find a solution  $\mathbf{d}(\neq \mathbf{0})$  to the system of equations  $\mathbf{G}_i \mathbf{d} = 0$  for  $i \in V$ ,  $\mathbf{G}_k \mathbf{d} = 1$ . Consider the ray  $\mathbf{x} = \overline{\mathbf{x}} + \lambda \mathbf{d}$ ,  $\lambda \ge 0$ , and take a suitable step along this ray. Repeat.)

Step 2. Given  $\overline{\mathbf{x}}_{new}$  from Step 1 along with the set V, find a maximal linearly independent set of rows from the set  $\mathbf{G}_i$ ,  $i \in V$ . Let these rows be  $\mathbf{G}_i$ ,  $i \in J \subseteq V$ . Then show that any solution to the system  $\mathbf{G}_i \mathbf{x} = g_i$  for  $i \in J$ , yields the desired solution to the system  $\mathbf{G}\mathbf{x} \leq \mathbf{g}$ .

Derive a polynomial complexity bound for this routine.

**[8.22]** This exercise describes an alternative approach to determining a solution to a closed system of inequalities via Khachian's algorithm. Consider the closed system of inequalities  $\mathbf{Gx} \leq \mathbf{g}$ , where  $\mathbf{G}$  is  $r \times q$ . Suppose that we have a solution  $\overline{\mathbf{x}}$  satisfying  $\mathbf{G}_i \overline{\mathbf{x}} < g_i$  for i = 1,..., p, where p < r. Examine the open system of inequalities  $\mathbf{G}_i \mathbf{x} < g_i$ , for i = 1,..., p + 1, and suppose that this system is empty. Show that  $\mathbf{G}_{p+1}\mathbf{x} = g_{p+1}$  for all feasible solutions to  $\mathbf{Gx} \leq \mathbf{g}$ . By solving for some variable in this equation in terms of the others, show how the system  $\mathbf{Gx} \leq \mathbf{g}$  can be

reduced to an equivalent one with one fewer variable and constraint. How can you repeatedly use this process along with Khachian's algorithm to determine in polynomial time whether or not a closed system  $Gx \le g$  (with integer data) has a feasible solution? What is the complexity of this procedure?

[8.23] Consider solving the following linear program in canonical form: Minimize cx, subject to  $Ax \ge b$ ,  $x \ge 0$ , where A is  $m \times n$ . Show that solving this problem is equivalent to determining a solution to a certain closed system of inequalities. How would you decide if the given linear program is infeasible or unbounded, given that the latter inequality system has no solution? Using Exercise 8.20, show that the overall complexity of using Khachian's algorithm is  $O[(m + n)^6 L]$ , where L is given by Equation (8.1).

**[8.24]** Consider the open inequality system in  $R^2$  given by  $x_1 + 0x_2 < 1 + 1/\theta$  and  $-x_1 + 0x_2 < -1$ , where  $\theta \ge 5/\sqrt{2}$ . Let  $\mathbf{x}_0 = (1 + (\sqrt{2}/5), 0)^t$  and define  $E_0 = \{\mathbf{x} : (\mathbf{x} - \mathbf{x}_0)^t \mathbf{Q}_0^{-1} (\mathbf{x} - \mathbf{x}_0) \le 1\}$ , where  $\mathbf{Q}_0 = 2\mathbf{I}$  so that  $E_0$  is a circle with center at  $\mathbf{x}_0$  and with radius  $\sqrt{2}$ . (Hence, this corresponds to "L" = 1/2.) Using this as a starting solution, apply Khachian's algorithm (Exercises 8.12–8.17) using  $\lambda_k \equiv 0$ . (This corresponds to Khachian's original algorithm.)

- a. Give the geometric interpretation of using the formulas for  $\mathbf{x}_{k+1}$  and  $\mathbf{Q}_{k+1}$  of Exercise 8.14 with  $\lambda_k = 0$ . Illustrate with a sketch similar to Figure 8.8.
- b. Derive closed form expressions for  $\mathbf{x}_k$  and  $\mathbf{Q}_k$  as a function of iteration k.
- c. Determine the smallest integer k such that  $\mathbf{x}_k$  satisfies the inequality system. Show that by making  $\theta$  arbitrarily large, we can make the algorithm go through an arbitrarily large number of iterations before terminating. What does this say about the complexity of Khachian's algorithm using real data?
- d. Suppose that  $\theta$  is an integer. Make the coefficients of the open inequality system to be integer-valued and determine *L* from Exercise 8.12. What does Part (c) say about the practical computational relationship of Khachian's algorithm with the quantity *L*?

[8.25] Show that the matrix  $\mathbf{PP}^t$  is invertible, where **P** is defined as in Equation (8.7), with **A** being  $m \times n$  of rank m and with  $\mathbf{D}_k = \text{diag}\{x_{k1}, ..., x_{kn}\}$ , given  $\mathbf{x}_k > \mathbf{0}$ .

**[8.26]** The Karush–Kuhn–Tucker optimality conditions for Problem (8.8) assert that the negative gradient of the objective function should be contained in the cone spanned by the gradients of the binding constraints. Use this fact to show that  $y_{new}$  defined by Equation (8.9) solves Problem (8.8).

[8.27] Consider the problem of minimizing  $\|\overline{\mathbf{c}}^t - \mathbf{P}^t \mathbf{w}\|^2$  over  $\mathbf{w}$  unrestricted in sign. Show by setting the gradient of the objective function equal to zero that  $\mathbf{w} = (\mathbf{P}\mathbf{P}^t)^{-1}\mathbf{P}\overline{\mathbf{c}}^t$  solves this problem.

**[8.28]** Use Exercise 8.10 to show that there exists a value of M of magnitude  $2^{O(L)}$  such that the artificial variable  $y_{n+3}$  in the problem of Equation (8.13) is zero at optimality, given that the problem in Equation (8.12) is feasible.

**[8.29]** Determine the value  $\overline{\alpha}^*$  of  $\overline{\alpha}$  that minimizes the expression  $-\overline{\alpha} + \overline{\alpha}^2 / 2(1-\overline{\alpha})^2$  in Equation (8.22). Why does this not necessarily imply that the value  $\overline{\alpha}^*$  is the best value for obtaining a maximum reduction in the potential function  $F(\cdot)$ ? How would you go about finding a better value of  $\overline{\alpha}$  from the viewpoint of reducing  $F(\cdot)$ ? (*Hint.* Examine the derivation of the inequalities in Equations (8.20) and (8.21).)

**[8.30]** The Karush-Kuhn-Tucker optimality conditions for Problem (8.24), where the constraints are written as  $\leq$  inequalities, require the gradient of the objective function to lie in the cone spanned by the gradients of the binding constraints. Show that at optimality for Problem (8.24), the first constraint is binding and that  $\mathbf{y} > \mathbf{0}$ . Using the stated optimality conditions, show that at optimality in Problem (8.24), some  $1 \leq q \leq (n - 1)$  components of  $\mathbf{y}$  are equal to a value U and the remaining components are equal to a value V, where U and V satisfy Equation (8.25).

[8.31] a. Using the procedure of Exercise 8.21, provide the details and the complexity analysis of an optimal rounding routine for Karmarkar's algorithm as applied to Problem (8.4) under Assumptions (A1) and (A2). In particular, define L as in Equation (8.1). Show that it is sufficient to determine a solution  $\mathbf{x}_k$  to Problem (8.4) with objective

function value  $\mathbf{cx}_k < 2^{-L}$  in order to round this solution by using Exercise 8.21 to an optimal solution to Problem (8.4) (with a zero objective function value) in polynomial time.

- b. Illustrate the method of Part (a) by providing the details of optimally rounding the solution  $x_{26}$  obtained for Example 8.2.
- c. What is the relationship of this procedure with the rounding routine given in Section 8.4?
- d. Present a simplex pivot type of scheme for efficiently implementing the optimal rounding routine of Section 8.4. Show that this process has a complexity bound of  $O(m^2 n)$ .

[8.32] Consider the potential function  $\hat{f}(\mathbf{x}) = \ln[\mathbf{cx}/\mathbf{1x}]$ . Show how this transforms in the y-space under the projective transformation (8.5). Can this potential function be used to analyze the complexity of Karmarkar's algorithm? (*Hint* Examine the relationship between  $\hat{f}(\mathbf{x})$  and  $\mathbf{cx}$  for Problem (8.4).)

[8.33] Analyze in detail the complexity of a single iteration of Karmarkar's algorithm for Problem (8.4).

**[8.34]** Using the development of Sections 8.4 and 8.5, show how you can use Karmarkar's algorithm to determine whether a given linear program is infeasible or whether it is unbounded.

**[8.35]** Provide the details of Karmarkar's algorithm and its complexity for solving Problem (8.4) via Problem (8.27) and the sliding objective method, under Assumption (Al) but treating the optimal objective value as unknown. Include an analysis of the optimal rounding via the purification step.

**[8.36]** Provide the complexity of solving the (general) linear programming problem (8.11) via Karmarkar's algorithm using the transformation of this problem into Problem (8.13) and the details of Exercise 8.35.

[8.37] Illustrate the procedure of Exercise 8.35 using Example 8.4 in Section 8.5 with the information that the optimal objective value  $v^* \in [-6, 0]$ .

**[8.38]** Consider the linear assignment problem to minimize  $\sum_{i=1}^{m} \sum_{j=1}^{m} c_{ij} x_{ij}$  subject to  $\sum_{i=1}^{m} x_{ij} = 1$  for j = 1, ..., m,  $\sum_{j=1}^{m} x_{ij} = 1$  for i = 1, ..., m, and  $\mathbf{x} \ge \mathbf{0}$ . Suggest a suitable transformation to use Karmarkar's algorithm for solving this problem. Provide an algorithmic statement, including a suggested starting solution and any algorithmic specializations. In particular, how would you exploit the fact that the extreme points are integer valued? (*Hint*: With **c** integer, once a solution within a unit of optimality is found, it can be optimally rounded by purification.)

**[8.39]** Consider the linear transportation problem to minimize  $\sum_{i=1}^{NS} \sum_{j=1}^{ND} c_{ij} x_{ij}$ subject to  $\sum_{j=1}^{ND} x_{ij} \le s_i$  for i = 1, ..., NS,  $\sum_{i=1}^{NS} x_{ij} = d_j$  for j = 1, ..., ND, and  $\mathbf{x} \ge \mathbf{0}$ , where NS is the number of sources with respective supplies  $s_i$ , i = 1, ..., NS, and where ND is the number of sinks with respective demands  $d_j$ , j = 1, ..., ND. (Assume all integer data and that  $\sum_{i=1}^{NS} s_i \ge \sum_{j=1}^{ND} d_j$ .) Repeat the analysis of Exercise 8.38 for this problem.

**[8.40]** Consider the following *QR factorization method* for obtaining the least-squares solution  $\overline{\mathbf{w}}$  to the problem of minimizing  $\|\overline{\mathbf{c}}^t - \mathbf{P}^t \mathbf{w}\|^2$  in order to determine  $\mathbf{c}_p$  of Equation (8.9b) via  $\mathbf{c}_p = \overline{\mathbf{c}}^t - \mathbf{P}^t \overline{\mathbf{w}}$ . Given  $\mathbf{P}^t$  of full column rank, its *QR* decomposition yields  $\mathbf{P}^t = \mathbf{QR}$ , where  $\mathbf{Q}$  is an  $n \times n$  orthogonal matrix (that is,  $\mathbf{QQ}^t = \mathbf{I}$ ) and  $\mathbf{R}$  is an  $n \times (m+1)$  matrix of the form  $\begin{bmatrix} \mathbf{R}_1 \\ \mathbf{0} \end{bmatrix}$ . Here,  $\mathbf{R}_1$  is  $(m+1) \times (m+1)$ , nonsingular, and upper triangular. (See the Notes and References section for details on performing such a decomposition.) Denote  $\mathbf{Q}^t \overline{\mathbf{c}}^t = \begin{bmatrix} \mathbf{c}_1 \\ \mathbf{c}_2 \end{bmatrix}$ , with  $\mathbf{c}_1$ 

being of dimension (m + 1) and  $\mathbf{c}_2$  being of dimension (n - m - 1). Using this decomposition, show that  $\overline{\mathbf{w}}$  is given as the solution to the linear, triangular system  $\mathbf{R}_1 \mathbf{w} = \mathbf{c}_1$ . Furthermore, show that  $\mathbf{c}_p = \mathbf{Q}\begin{bmatrix} \mathbf{0} \\ \mathbf{c}_2 \end{bmatrix}$ .

**[8.41]** Suppose that you use the techniques of Sections 8.4 and 8.5 to determine a basic solution to the primal-dual formulation in Equation (8.14). Does this necessarily yield an optimal primal basis whose complementary dual basis is dual feasible? If not, then under what conditions will this be obtained automatically, and what additional work may be required otherwise? Give the details of a polynomial-time scheme for finding such a basis. Explain the significance of being able to obtain such a basis.

**[8.42]** Consider the linear programming problem to minimize **cx** subject to  $\mathbf{Ax} = \mathbf{b}$  and  $\mathbf{x} \ge \mathbf{0}$ , where **A** is  $m \times n$  of rank *m*, the feasible region is bounded, and where the data is all integer. Suppose that the optimal objective value  $v^*$  and some (rational) feasible solution  $\overline{\mathbf{x}} > \mathbf{0}$  to this problem are known.

a. Show that by using the transformation

$$\mathbf{y} = \frac{\mathbf{D}^{-1}\mathbf{x}}{\mathbf{1}\mathbf{D}^{-1}\mathbf{x}+1}, \qquad y_0 = \frac{1}{\mathbf{1}\mathbf{D}^{-1}\mathbf{x}+1}$$

and by replacing the resulting fractional objective by the objective function  $\mathbf{cDy} - v^* y_0$ , one obtains an equivalent linear program of the form (8.4).

- b. Establish the polynomial-time complexity of Karmarkar's algorithm with respect to the original problem using this approach.
- c. Is the equivalence of Part (a) true if the feasible region of the original problem is unbounded?
- d. Consider the following linear programming problem:

Using  $\overline{\mathbf{x}} = (0.5, 0.5, 1, 0.5)^t$  and  $v^* = -2$ , show that this problem is equivalent to that of Example 8.2.

**[8.43]** Consider the linear programming problem P given in Equation (8.28), where A is  $m \times n$  of rank m < n and where the data is all integer. Without loss of generality, assume that the feasible region is bounded and that a feasible solution  $\mathbf{x}_0 > \mathbf{0}$  is known. (Show how one may use artificial variables and bounds, if necessary, for this purpose.) Construct the so-called *barrier function problem* defined by Equation (8.35) for a given barrier parameter  $\mu > 0$ . Consider the following *Affine Scaling variant* of Karmarkar's algorithm:

*Initialization.* Let  $\mathbf{x}_0$  be the given positive feasible solution, set k = 0, q = 0.97, and select  $\mu = \min\{2^{-2L-1} / n, 10^{-12}\}$ , where  $L = \left[1 + \sum_i \sum_j \log(1 + |a_{ij}|)\right]$ .

Step 1 (Dual estimates, projected gradient, and direction of motion, based on a projected gradient step in the y-space, where  $\mathbf{y} = \mathbf{D}_k^{-1}\mathbf{x}$ . The latter transformation gives the algorithm its name.) Given  $\mathbf{x}_k$ , define  $\mathbf{D}_k = \text{diag}\{x_{k1}, ..., x_{kn}\}$ ,  $\overline{\mathbf{c}}_k = \mathbf{c}\mathbf{D}_k$ , and  $\mathbf{P}_k = \mathbf{A}\mathbf{D}_k$ . Compute the following:

Dual estimate: 
$$\mathbf{w}_{k} = (\mathbf{P}_{k} \mathbf{P}_{k}^{t})^{-1} \mathbf{P}_{k} [\mathbf{\overline{c}}_{k}^{t} - \mu \mathbf{1}^{t}]$$
  
Reduced cost vector:  $\mathbf{R}_{k} = \mathbf{c}^{t} - \mu \mathbf{D}_{k}^{-1} \mathbf{1}^{t} - \mathbf{A}^{t} \mathbf{w}_{k}$   
Projected gradient vector:  $\mathbf{c}_{pk} = [\mathbf{I} - \mathbf{P}_{k}^{t} (\mathbf{P}_{k} \mathbf{P}_{k}^{t})^{-1} \mathbf{P}_{k}] [\mathbf{\overline{c}}_{k}^{t} - \mu \mathbf{1}^{t}]$   
Direction of motion:  $\mathbf{d}_{k} = -\mathbf{D}_{k} \mathbf{c}_{pk}$ .

Step 2 (Termination test). If  $\mathbf{w}_k$  is dual feasible in Problem (8.28) and  $\mathbf{c}\mathbf{x}_k - \mathbf{b}^t \mathbf{w}_k < 2^{-2L}$ , then purify  $\mathbf{x}_k$  to an extreme point of Problem (8.28) and terminate. Otherwise, continue.

Step 3 (New iterate.) Set  $\mathbf{x}_{k+1} = \mathbf{x}_k + \lambda_k \mathbf{d}_k$ , where the step length  $\lambda_k$  is given by

$$\lambda_{k} = \min \left\{ q \lambda_{\max}, \frac{(1-q)^{2}}{\mu} \right\},$$
$$\frac{1}{\lambda_{\max}} \equiv \max \left\{ -\frac{d_{kj}}{x_{kj}} : j = 1, ..., n \right\}.$$

where

Increment *k* by one and return to Step 1.

- a. Show that the algorithm generates a sequence of positive iterates  $\mathbf{x}_k$ ,  $k = 0, 1, 2, \dots$ .
- b. Show that the algorithm either stops finitely with an optimal solution  $\mathbf{x}_k$  to Problem (8.29) in case  $\|\mathbf{c}_{pk}\| = 0$  for some k, or else, ignoring the termination test at Step 2, an infinite sequence of primal-dual iterates  $(\mathbf{x}_k, \mathbf{w}_k)$  is generated such that the sequence  $\{\|\mathbf{c}_{pk}\|\} \rightarrow 0$ . Moreover, for any convergent subsequence  $\{\mathbf{x}_k, \mathbf{w}_k\}_K$  indexed by K, with limit point  $(\overline{\mathbf{x}}, \overline{\mathbf{w}})$ , show that  $\overline{\mathbf{x}} > \mathbf{0}$  and that  $\overline{\mathbf{x}}$  solves Problem (8.29).
- c. Show that  $\overline{\mathbf{w}}$  obtained in Part (b) is dual feasible to Problem (8.28). Moreover, show that the duality gap between  $\overline{\mathbf{x}}$  and  $\overline{\mathbf{w}}$  in Problem (8.28) is  $\mathbf{c}\overline{\mathbf{x}} - \mathbf{b}^t \overline{\mathbf{w}} = n\mu$ .
- d. Show that the reduced cost vector  $\mathbf{R}_k$  approaches zero as  $k \to \infty$ , and that the dual iterate  $\mathbf{w}_k$  becomes dual feasible in Problem (8.28) once

 $\mathbf{R}_k$  is sufficiently close to zero. Hence, with  $\mu$  defined as previously, show that the algorithm terminates finitely at Step 2.

- e. Present a purification process for obtaining a pair of optimal primal and dual extreme point solutions to Problem (8.28) after termination at Step 2.
- f. Comment on the use of  $\mu = 0$ . (This was the original *affine scaling algorithm*.)

**[8.44]** Consider the linear programming problem given in Exercise 8.42d. Starting with the solution  $\mathbf{x}_0 = (0.5, 0.5, 1, 0.5)^t$  apply the affine scaling algorithm of Exercise 8.43 to solve this problem. Show the progress of the iterates with respect to feasibility and objective values in Problems P and D of Equation (8.28), and purify the resulting solution to a pair of optimal primal and dual extreme point solutions to Problems P and D, respectively.

**[8.45]** Suppose that the system Ax = b,  $x \ge 0$  has a positive feasible solution. Consider the following Phase I problem, where  $x_0 > 0$  is arbitrarily chosen and  $\lambda$  is an artificial variable:

P1: Minimize 
$$\{\lambda : \mathbf{A}\mathbf{x} - (2-\lambda)\mathbf{b} - (\lambda-1)\mathbf{A}\mathbf{x}_0 = \mathbf{0}, \mathbf{x} \ge \mathbf{0}, \lambda \ge 0\}$$
.

Note that  $(\mathbf{x}, \lambda) = (\mathbf{x}_0, 2) > \mathbf{0}$  is a feasible, positive solution. Show that P1 has an optimal value that is strictly less than one. Also, show that for any feasible solution  $(\overline{\mathbf{x}}, \overline{\lambda})$  to P1, where  $\overline{\lambda} \leq 1$ , the solution  $\hat{\mathbf{x}} = [(1 - \overline{\lambda})\mathbf{x}_0 + \overline{\mathbf{x}}]/(2 - \overline{\lambda})$  is a positive, feasible solution for the given linear system. Using Exercises 8.42 and 8.43, suggest a two-phase procedure for Karmarkar's algorithm, as well as for its affine scaling variant.

**[8.46]** Show that the dual iterate  $\mathbf{w}_k$  for the affine scaling algorithm of Exercise 8.43 is the solution to a certain least-squares problem. Provide a geometric interpretation for this latter problem.

**[8.47]** Solve the problem of Exercise 8.2 using the affine scaling algorithm of Exercise 8.43, starting with the solution  $(x_1, x_2, x_3, x_4) = (1, 1, 1, 1)$ . Repeat this using the affine scaling algorithm (with  $\mu = 0$ ) described in Section 8.6.

[8.48] Consider the linear programming problem:

Minimize {**cx** : 
$$Ax = b$$
,  $-1 \le x_j \le 1$  for  $j = 1,...,n$ }, (8.46)

where A is  $m \times n$  of rank m and where the data is all integer. Show how a problem having general lower and upper bounds  $\ell_j$  and  $u_j$  on the  $x_j$ -variables, where  $-\infty < \ell_j \le u_j < \infty$ , can be put into this form. Assume (using artificial variables if necessary) that there exists some known feasible solution  $\mathbf{x}_0$  to Problem (8.46) satisfying  $-\mathbf{1}^t < \mathbf{x}_0 < \mathbf{1}^t$ . Analogous to Exercise 8.43, construct the following barrier function problem for Problem (8.46) that uses a barrier term to keep the variables strictly within their bounds:

Minimize 
$$\left\{ \mathbf{cx} - \mu \sum_{j=1}^{n} \left[ \log(1 + x_j) + \log(1 - x_j) \right] : \mathbf{Ax} = \mathbf{b} \right\}.$$
 (8.47)

Here,  $\mu > 0$  is of magnitude  $2^{-O(L)}$ , and is assumed to be sufficiently small so that a solution near enough to an optimum to Problem (8.47) can be purified to an optimal solution to Problem (8.46). Consider the following *Bounded Variables Affine Scaling Algorithm*.

*Initialization*. Let  $-\mathbf{1}^t < \mathbf{x}_0 < \mathbf{1}^t$  be the initial feasible solution. Set the iteration counter k = 0, and select  $q \in [0.97, 0.99]$  and  $\mu = 2^{-O(L)}$ .

Step 1. (Dual estimates, projected gradient, and direction of motion, based on a projected gradient step in the y-space, where  $\mathbf{y} = \mathbf{D}_k^{-1}\mathbf{x}$ .) Given  $\mathbf{x}_k$ , define  $\mathbf{D}_k = \text{diag}\{D_{k1},...,D_{kn}\}$ , where  $D_{kj} = \min\{1 + x_{kj}, 1 - x_{kj}\}$  for j = 1,...,n, and define  $\delta(x_k) = [\delta_1(x_{k1}),...,\delta_n(x_{kn})]^t$  where  $\delta_j(x_{kj}) = (-2D_{kj}x_{kj})/(1-x_{kj}^2)$  for j = 1,...,n. (Note that  $-1 < \delta_j(x_{kj}) < 1$  for j = 1,...,n.) Denote  $\overline{\mathbf{c}}_k = \mathbf{c}\mathbf{D}_k$ ,  $\mathbf{P}_k = \mathbf{A}\mathbf{D}_k$ , and compute the following:

Dual estimate: 
$$\mathbf{w}_k = (\mathbf{P}_k \mathbf{P}_k^t)^{-1} \mathbf{P}_k [\mathbf{\overline{c}}_k^t - \mu \delta(\mathbf{x}_k)]$$

Reduced cost vector:  $\mathbf{R}_k = \mathbf{c}^t - \mu \mathbf{D}_k^{-1} \delta(\mathbf{x}_k) - \mathbf{A}^t \mathbf{w}^k$ 

Projected gradient vector:  $\mathbf{c}_{pk} = \mathbf{D}_k \mathbf{R}_k \equiv [\mathbf{I} - \mathbf{P}_k^t (\mathbf{P}_k \mathbf{P}_k^t)^{-1} \mathbf{P}_k] [\mathbf{\bar{c}}_k^t - \mu \delta(\mathbf{x}_k)]$ Direction of motion:  $\mathbf{d}_k = -\mathbf{D}_k \mathbf{c}_{pk}$ .

Step 2. (Termination test.) If  $\|\mathbf{c}_{pk}\| = 0$ , then stop with  $\mathbf{x}_k$  as an optimal solution to Problem (8.47); purify  $\mathbf{x}_k$  to an optimal vertex of Problem (8.46). (Practically, one would stop if  $\|\mathbf{c}_{pk}\|$  is sufficiently small.)

Step 3. (New iterate.) Set  $\mathbf{x}_{k+1} = \mathbf{x}_k + \lambda_k \mathbf{d}_k$  where the step length  $\lambda_k$  is given by

$$\lambda_k = \min \left\{ q \lambda_{\max}, (1-q^2)^2 / 4\mu \right\}$$

where

$$\frac{1}{\lambda_{\max}} \equiv \underset{j=1,\dots,n}{\operatorname{max}} \left[ \max\left\{ \frac{d_{kj}}{(1-x_{kj})}, -\frac{d_{kj}}{(1+x_{kj})} \right\} \right] > 0$$

Increment k by one and return to Step 1.

a. Show that the bounded variables affine scaling algorithm either stops finitely with an optimal solution x_k to Problem (8.47) in case ||**c**_{pk}|| = 0, or else, an infinite sequence of primal and dual iterates {x_k, w_k} is generated such that the sequence {||**c**_{pk}||} → 0. Moreover,

for any convergent subsequence  $\{\mathbf{x}_k, \mathbf{w}_k\}_K$  indexed by K with limit point  $(\overline{\mathbf{x}}, \overline{\mathbf{w}})$ , we have  $-\mathbf{1}^t < \overline{\mathbf{x}} < \mathbf{1}^t$  and that  $\overline{\mathbf{x}}$  solves Problem (8.47).

b. Show that the dual iterates  $\mathbf{w}_k$  correspond to a dual feasible solution to Problem (8.46) for all k. Obtain an expression for the duality gap between the primal and dual solutions  $\mathbf{x}_k$  and  $\mathbf{w}_k$  for Problem (8.46). Suggest a termination criterion based on this duality gap that will permit a purification to a pair of optimal primal and dual extreme point solutions for Problem (8.46).

**[8.49]** Solve the following problem using the bounded variables affine scaling algorithm, after transforming it to the form required by Exercise 8.48:

$$\begin{array}{rcl} \text{Minimize} & -x_1 \\ \text{subject to} & 2x_1 & + & x_2 & + & x_3 & = & 2 \\ & x_1 & - & x_2 & + & x_4 & = & 4 \end{array}$$
$$-1 \leq x_1 \leq 2, \quad -3 \leq x_2 \leq -1, \quad 0 \leq x_3 \leq 7, \quad 0 \leq x_4 \leq 3. \end{array}$$

Use the solution  $\mathbf{x} = (0, -2, 4, 2)^t$  as the starting solution.

**[8.50]** For the bounded variables affine scaling algorithm of Exercise 8.48, consider the following alternative affine transformation to be used in Step 1 of the algorithm:

$$\mathbf{x} = \mathbf{D}_k \mathbf{y}$$
 where  $\mathbf{D}_k = \text{diag}\left\{\left(1 - x_{kj}^2\right), j = 1, ..., n\right\}$ 

Using the same barrier function problem (8.47), state an affine scaling algorithm analogous to the one in Exercise 8.48 and establish a similar convergence result.

**[8.51]** Illustrate the algorithm of Exercise 8.50 using the example of Exercise 8.49. **[8.52]** Consider the problem of estimating the parameters of a linear regression model  $\mathbf{b} = \mathbf{A}\mathbf{x} - \mathbf{E}$ , where  $\mathbf{b} = (b_1, ..., b_n)^t$  is a vector of *n* observations, **A** is an  $n \times m$  matrix with each row corresponding to values of some *m* independent variables, **x** is a vector of *m* parameters to be estimated, and **E** is a vector of *n* random errors that are independently and identically distributed according to some distribution. We are interested in finding out a set of values for the parameters **x** that minimize  $\sum_{i=1}^{n} |E_i|$ .

- a. Formulate this problem as a linear programming problem.
- b. Write the dual to this problem and show how the bounded variables affine scaling algorithm of Exercise 8.48 can be used to solve this problem.

**[8.53]** Consider the system in Equation (8.41). Denoting  $\mathbf{X}_k$  and  $\mathbf{V}_k$  as diagonal matrices having the respective components of  $\mathbf{x}_k$  and  $\mathbf{v}_k$  as the diagonal elements, verify that Equation (8.41c) (without the final quadratic term) can be equivalently rewritten as follows:

$$\mathbf{V}_k \mathbf{d}_x + \mathbf{X}_k \mathbf{d}_v^t = \mu_{k+1} \mathbf{1}^t - \mathbf{V}_k \mathbf{X}_k \mathbf{1}^t,$$

where  $\mathbf{1}^t$  is a column vector of ones. Hence, show that the solution to this along with Equations (8.41a and b) yields  $\mathbf{d}_{\mathcal{E}}$  uniquely via:

$$\mathbf{d}_{w}^{t} = (\mathbf{A}\mathbf{V}_{k}^{-1}\mathbf{X}_{k}\mathbf{A}^{t})^{-1}\mathbf{A}\mathbf{V}_{k}^{-1}[\mathbf{V}_{k}\mathbf{X}_{k}\mathbf{1}^{t} - \mu_{k+1}\mathbf{1}^{t}]$$
$$\mathbf{d}_{v}^{t} = -\mathbf{A}^{t}\mathbf{d}_{w}^{t}$$
$$\mathbf{d}_{x} = \mathbf{V}_{k}^{-1}[\mu_{k+1}\mathbf{1}^{t} - \mathbf{V}_{k}\mathbf{X}_{k}\mathbf{1}^{t} - \mathbf{X}_{k}\mathbf{d}_{v}^{t}].$$

**[8.54]** In the primal-dual path-following algorithm, suppose that  $\xi_k = (\mathbf{x}_k, \mathbf{w}_k, \mathbf{v}_k)$  satisfies Equation (8.39), where  $\theta = 0.35$ . Revising  $\mu_k$  to  $\mu_{k+1}$  according to Equation (8.40), where  $\beta$  is given by Equation (8.43), let  $\mathbf{d}_{\xi}$  be given via the system in Equation (8.41) (see Exercise 8.53), and define  $\xi_{k+1}$  as in Equation (8.42). Show that  $\xi_{k+1}$  and  $\mu_{k+1}$  satisfy the conditions (8.39) with *k* replaced by k + 1.

[8.55] Analyze in detail the complexity of a single iteration of the primal-dual path-following algorithm, and show that it is polynomially bounded by  $O(n^3)$ .

(This can be reduced to a complexity order of  $O(n^{2.5})$  using an argument due to Karmarkar of updating the solution to the system in Equation (8.41) from one iteration to the next, in lieu of solving it from scratch at each iteration.)

**[8.56]** Consider the problem to minimize  $2x_1 + 3x_2 + x_3$ , subject to  $3x_1 + 2x_2 + 4x_3 = 9$ ,  $\mathbf{x} \ge \mathbf{0}$ . Solve this problem using the primal-dual path-following method using a starting solution (k = 0) of  $\mathbf{x}_k = (1, 1, 1)^t$ ,  $w_k = -1$ , where w is the dual variable associated with the single equality constraint, and  $\mu_k = 5$ . Is this starting solution on the central path?

[8.57] Resolve the example of Exercise 8.56 using the predictor-corrector path-following algorithm described in Section 8.6, starting with the same solution as given in Exercise 8.56 and adopting the following rule to update the parameter  $\mu$ :

$$\mu_{k+1} = \frac{\left[\mathbf{v}_{k+1}'\mathbf{x}_{k+1}'\right]^2}{n\mathbf{v}_k\mathbf{x}_k}.$$

Give an interpretation of this formula. (Hint: Observe that

$$\mu_{k+1} = \left(\frac{\mathbf{v}_{k+1}'\mathbf{x}_{k+1}'}{\mathbf{v}_k\mathbf{x}_k}\right)^2 \left[\frac{\mathbf{v}_k\mathbf{x}_k}{n}\right].$$

#### NOTES AND REFERENCES

1. The concept of "good" or polynomially bounded algorithms was independently proposed by Edmonds [1965], and Cobham [1965]. See Cook [1971], Karp [1972], Garey and Johnson [1979], and Papadimitriou and Steiglitz [1982] for further reading on this subject.

- 2. For the complexity analysis of the simplex method under various pivoting rules, see Klee and Minty [1972], Jeroslow [1973], Avis and Chvatal [1978], and Goldfarb and Sit [1979]. (Exercise 8.8 uses Chvatal's [1983] approach.)
- 3. Around 1957, Warren Hirsch conjectured (see Dantzig [1963a]) that for bounded polyhedral sets with f facets in n dimensions, any two vertices of the polytope are connected by a simplex path of length at most (f - n). This is referred to as the *Hirsch conjecture*. Klee and Walkup [1967] showed the necessity of boundedness of the polyhedral set and established this conjecture under the restriction  $f - n \le 5$ . (Klee [1965a] showed this conjecture to be true for  $n \le 3$ .) The monotonic-bounded Hirsch conjecture asserts that there exists a simplex path between any two vertices of length no more than (f - n), which additionally has nonincreasing objective function values. Todd [1980] has shown this conjecture to be false for  $n \ge 4$ . For a related result on the zero-one set partitioning problem, see Balas and Padberg [1970].
- 4. Average-case probabilistic complexity analyses of the simplex method appear in the novel work of Borgwardt [1982a, b] and Smale [1983a, b]. This independent work has been coordinated and extended by Haimovich [1983]. Also, see Todd [1989] for a survey.
- The Soviet mathematician L. G. Khachian [1979] was the first to intro-5. duce linear programming problems in the Class P of problems. Proofs of the results appear in Khachian [1981] and Gacs and Lovasz [1981]. The latter paper contains the ideas of Exercises 8.14, and the optimal rounding scheme of Exercise 8.21. Khachian's ellipsoid algorithm derives its ideas from earlier work by other Soviet mathematicians including Shor [1970a, b]. Analysis of this algorithm using finite precision arithmetic appears in Khachian [1980] and Grotschel et al. [1981]. The "deep cut" variation discussed in Exercises 8.12-8.17 was first presented in Shor and Gershovich [1979]. The unbounded complexity of Khachian's algorithm with real, noninteger data was demonstrated by Traub and Wozniakowski [1982] (see Exercise 8.24). A polynomial variant of Khachian's algorithm that uses simplices in lieu of ellipsoids appears in Yaminitsky and Levin [1982]. An excellent survey appears in Bland et al. [1981]. Also, see the survey paper of Shor [1983] and the development of the ellipsoid algorithm in Murty [1983] and Schrijver [1986] for further details.
- 6. Using a polynomial-time linear programming subroutine, Tardos [1985, 1986] showed that the linear program to minimize  $\mathbf{cx}$  subject to  $\mathbf{Ax} \leq \mathbf{b}$  with integer data can be solved in a number of elementary arithmetic operations bounded by a polynomial in the size of  $\mathbf{A}$  alone. Hence, network structured problems, for example, admit genuinely or strongly polynomial algorithms. Megiddo [1983] also derived a strongly polynomial algorithm for linear programs having at most two nonzero coefficients in the objective function and in each of the constraints.
- 7. The projective polynomial-time algorithm for linear programming was proposed by N. Karmarkar [1984a, b, 1985] at AT&T Bell Laboratories, U.S.A. Lawler [1985] and Padberg [1986] discuss the use of larger step

sizes, and Goldfarb and Mehrotra [1988] and Anstreicher [1986a] validate techniques using approximate projection operations. An alternative to using the sliding objective function/bisection scheme is presented in Todd and Burrell [1986] and Anstreicher [1985]. Charnes et al. [1984] exhibited a worst-case linear convergence rate for Karmarkar's algorithm. However, Iri and Imai [1986] developed a modification that is quadratically convergent. For additional analyses on superlinearly convergent primaldual path-following methods, see Mehrotra [1993], Tapia et al. [1995], Ye et al. [1993], Zhang et al. [1992], and Zhang and Tapia [1993]. Implementation suggestions and transformations for solving general linear programs by Karmarkar's method appear in Tomlin [1985] and Shanno and Marsten [1985], in particular. The two-phase approach of Exercise 8.45 is from Kojima [1986]. For factorizations in solving the least-squares problem accurately, see Dongarra et al. [1979], Heath [1982], George and Heath [1980], and Todd and Burrell [1986]. Relationships of Karmarkar's algorithm to projected Newton barrier methods have been shown by Gill et al. [1986], and to the ellipsoid algorithm have been demonstrated by Todd [1989] and Ye [1987]. For computational experience using linear assignment problems, see Aronson et al. [1985]. The purification scheme first found its elements in Charnes et al. [1965]. Also, see Kortanek and Jishan [1988]. Sherali et al. [1988] showed how to use such a scheme for optimally rounding to a basic feasible solution. Ye [1987] also discusses how to obtain an optimal basis via Karmarkar's algorithm, and Ye and Kojima [1987] discuss how to recover dual solutions. Variants and discussions related to Karmarkar's projective algorithm appear in Anstreicher [1986b, c], Asic et al. [1986], Blair [1986], Blum [1985], Chang and Murty [1987], de Ghellinck and Vial [1986], Gay [1987], Gonzaga [1985, 1987b], Kojima [1986], Lustig [1985], Megiddo [1985, 1986a, b], Murty [1985], Nazareth [1986], Rinaldi [1986], Ye [1985a, b], and Chiu and Ye [1985b], among others. (See Note 8 for the affine scaling and the path-following variants.) For exploiting special structures using a variant of Karmarkar's projective algorithm, see Todd [1988]. Anstreicher [1997], Freund and Mizuno [1996], and Monma [1987], provide survey articles; see also Martin [1999], Saigal [1995], Terlaky [1998], and Vanderbei [1996].

8. The *affine scaling variant* of Karmarkar's algorithm finds its origin in Dikin [1967, 1974], but was rediscovered independently by Barnes [1986], Vanderbei et al. [1986] and Cavalier and Soyster [1985], following Karmarkar's algorithm. Barnes [1986], Vanderbei et al. [1986], Kortanek and Shi [1987], and Sherali [1987] prove convergence under various conditions. Sherali et al. [1988] have presented an assumption-free convergence analysis of a perturbation of this algorithm. (Exercises 8.43, 8.48, and 8.50 are derived from this paper.) For exploiting special structures using this variant, see Chandru and Kochar [1986]. Adler et al. [1986] and Monma and Morton [1987] have also independently developed dual affine variants of Karmarkar's algorithm. Megiddo and Shub [1987] have exhibited a worst-case exponential behavior for the affine scaling

algorithm with infinitesimal steps (continuous trajectory) on the Klee-Minty [1972] polytope by starting the algorithm close enough to a vertex. See Saigal [1995] and Vanderbei [1996] for detailed analyses regarding the convergence of the affine scaling method under degeneracy. Bv adopting an additional step that centers the iterate within the polytope, Barnes [1987] has derived a polynomial-time variant of the affine scaling algorithm. This centering amounts to increasing the denominator of Karmarkar's multiplicative potential function, while the usual gradientbased step is aimed at reducing the numerator of this potential function. Hence, we obtain a polynomial-time behavior. This approach falls under the category of path-following algorithms. These algorithms have been motivated by the work of Megiddo [1986b], and include the  $O(n^3L)$ algorithms of Ben Daya and Shetty [1988], Gonzaga [1987a], Monteiro and Adler [1989a, b], Renegar [1988], Vaidya [1987], and Ye and Todd [1987], among others (see Terlaky [1998] and Martin [1999] for further references and discussions). In particular, McShane et al. [1988] provide implementation details and computations using the primal-dual pathfollowing method of Monteiro and Adler [1989a], which is discussed in Section 8.6. The work of Gonzaga [1987a, b] also motivates a bidirectional search in the y-space based on the projection of the vector 1, in addition to that of the vector  $-cD_k$ , onto the null space of  $P_k = AD_k$  in the context of the affine scaling method. Gonzaga [1988] also shows how to derive a polynomial-time affine scaling variant through a potential function minimization process. For a polynomial-time primal-dual affine scaling variant of Karmarkar's algorithm, see Monteiro et al. [1990]. The popular predictor-corrector variants of primal-dual path-following introduced [1991, 1992]. algorithms were by Mehrotra and computationally implemented by Lustig et al. [1992a, b]. Kojima et al. [1993] (see implementation aspects in Lustig et al. [1994a, b]), and Zhang and Zhang [1995] provide convergence analyses and polynomial complexity proofs for such variants. Carpenter et al. [1993] explore higher-order variants of predictor-corrector methods. For extensions of interior point methods to quadratic and convex nonlinear programs, see the exposition given in den Hertog [1994], Nesterov and Nemirovskii [1993], and Yudin and Nemirovskii [1976].

9. Similar to Khachian's [1979] algorithm, Dunagan and Vempala [2008] discuss an algorithm to solve linear programs by finding a solution to a system of linear inequalities. Given *m* linear inequalities in Rⁿ, assumed to contain a ball of radius ρ₀, they devise a randomized *perceptron-like algorithm* (from machine learning) based on a periodic re-scaling technique to find a feasible solution with probability (1 - δ), where 0 < δ < 1, in polynomial time with complexity O(mn⁴ log(n)log(1/ρ₀) + mn³ log(n)log(1/δ)).

This page intentionally left blank

# NINE: MINIMAL COST NETWORK FLOWS

In this chapter, we present a specialization of the simplex algorithm to network structured linear programming problems. This specialization, known as the network simplex algorithm, performs the simplex operations directly on the graph or the network itself. We also discuss appropriate data structures that facilitate the implementation of such a graph-theoretic procedure on the computer. The overall efficiency with which such a procedure operates enables one to solve problems 200–300 times faster than with a standard simplex approach that ignores any inherent special structures other than sparsity. Hence, very large problems can be solved with a reasonable amount of effort. Note that the network simplex algorithm has been shown to exhibit worst-case exponential behavior on certain classes of transportation problems, although new polynomial-time variants are emerging. Moreover, there exist (strongly) polynomial-time algorithms for network flow problems based on an iterative scaling method or on an implementation of a dual simplex method, as well as specialized types of polynomial-time primal simplex algorithms. Also, Khachian's and Karmarkar's polynomial-time algorithms could be used, specialized to exploit the coefficient matrix form and sparsity. However, the algorithms discussed in this chapter and in Chapter 11 are by far the most effective in practice. Furthermore, this chapter lays the foundation for studying polynomial-time dual-simplex algorithms, as well as more advanced topics dealing with generalized networks, extracting network or generalized network structures or substructures from given linear programming problems, and solving network flow problems with side-constraints and/or sidevariables. We refer the reader to the Notes and References section for reading material on these topics.

We begin our discussion by introducing network structured linear programs and some associated concepts from graph theory that are relevant to our study. Next, we present an important property possessed by the coefficient matrix that gives this problem its special structure, and we characterize a basis matrix in graph-theoretic terms. This leads us into developing the network simplex algorithm for the nonnegatively constrained as well as for the bounded variables problem. Thereafter, we examine data structures for representing the basis matrix that enable us to implement simplex types of algorithms on the computer. This discussion includes terminology and concepts that are important in educating the reader sufficiently to study much of the modern literature on network flow programming.

# 9.1 THE MINIMAL COST NETWORK FLOW PROBLEM

Consider a *directed network* or a *digraph* G, consisting of a finite set of *nodes* (vertices or points)  $\mathcal{I} = \{1, 2, ..., m\}$  and a set of *directed arcs* (links, branches, edges, or lines)  $\mathcal{I} = \{(i, j), (k, \ell), ..., (s, t)\}$  joining pairs of nodes in  $\mathcal{I}$ . Arc (i, j)

*j*) is said to be *incident* at nodes *i* and *j* and is directed from node *i* to node *j*. We shall assume that the network has *m* nodes and *n* arcs. Figure 9.1 presents a network having four nodes and seven arcs.

With each node *i* in *G* we associate a number  $b_i$  that represents the available supply of an item (if  $b_i > 0$ ) or the required demand for the item (if  $b_i < 0$ ). Nodes with  $b_i > 0$  are called *sources*, and nodes with  $b_i < 0$  are called *sinks*. If  $b_i = 0$ , then none of the item is available at node *i* and none is required; in this case, node *i* is called a *transshipment* (or *intermediate*) node. Associated with each arc (i, j) we let  $x_{ij}$  be the amount of flow on the arc (we assume  $x_{ij} \ge 0$ ), and we let  $c_{ij}$  be the unit shipping cost along this arc.

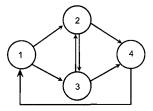
We shall assume that the total supply equals the total demand within the network, that is,  $\sum_{i=1}^{m} b_i = 0$ . If this is not the case, that is,  $\sum_{i=1}^{m} b_i > 0$ , then we can add a dummy demand node, m + 1, with  $b_{m+1} = -\sum_{i=1}^{m} b_i$  and arcs with zero cost from each supply node to the new node.

The minimal-cost network flow problem may be stated as follows: ship the available supply through the network to satisfy demand at minimal cost. Mathematically, this problem becomes the following (where summations are taken over existing arcs):

Minimize 
$$\sum_{i=1}^{m} \sum_{j=1}^{m} c_{ij} x_{ij}$$
  
subject to  $\sum_{j=1}^{m} x_{ij} - \sum_{k=1}^{m} x_{ki} = b_i, \quad i = 1,...,m$  (9.1)  
 $x_{ij} \ge 0, \quad i, j = 1,...,m.$ 

Constraints (9.1) are called the *flow conservation*, or *nodal balance*, or *Kirchhoff equations* and indicate that the flow may be neither created nor destroyed in the network. In the conservation equations,  $\sum_{j=1}^{m} x_{ij}$  represents the total flow out of node *i*, while  $\sum_{k=1}^{m} x_{ki}$  indicates the total flow into node *i*. These equations require that the net flow out of node *i*,  $\sum_{j=1}^{m} x_{ij} - \sum_{k=1}^{m} x_{ki}$ , should equal  $b_i$ . So, in particular, if  $b_i < 0$ , then there should be more flow into *i* than out of *i*. This problem is also said to be *uncapacitated*. The problem that includes upper bounds on arcs is said to be *capacitated* and is considered subsequently.

The minimal cost flow problem might arise in a logistics network in which people and materials are being moved between various points in the world. It may be associated with the movement of locomotives between points in a railroad network to satisfy power for trains while minimizing travel costs. Minimal cost network flow problems occur in the design and analysis of communication systems, supply chain and distribution problems, oil pipeline systems, tanker scheduling problems, and a variety of other areas.



#### Figure 9.1. Example of a network.

Clearly, the minimal cost flow problem is a linear program and can be solved in any one of several ways. One way is to apply the ordinary primal simplex algorithm to the problem. What we seek in this chapter is a simplification of the simplex method so that it can be applied directly on the network without the need of a simplex tableau.

# 9.2 SOME BASIC DEFINITIONS AND TERMINOLOGY FROM GRAPH THEORY

Consider the digraph G(..., ?) introduced earlier with node set ..., ? and arc set ..., ? This graph is said to be *proper* if the cardinalities of ..., ? and ..., ? satisfy  $|..., ?| \ge 2$  and  $|..., ?| \ge 1$ . Two nodes in the graph are said to be *adjacent* if they are directly connected by some arc. For the directed arc  $(i, j) \in ..., ?$ , node *i* is called its *from-node* and node *j* is called its *to-node*. For any node *i*, the set of nodes *j* for which there exists an arc (i, j) is called the *forward-star* of *i*. Similarly, for any node *i*, the set of nodes *j* for which there exists an arc (j, i) is called the *reverse-star* of *i*.

Throughout our study, we will be concerned with graphs that have directed arcs only, that is, with *digraphs*. In contrast, an arc that has no orientation and that permits flow in either direction is called an undirected arc. A graph that has all undirected arcs is called an *undirected graph*. If a graph has both directed and undirected arcs, then it is called a *mixed graph*. Note that in the context of the minimum cost network flow problem, if there exists an undirected arc (i, j) with a cost  $c_{ij} \ge 0$ , then this can be equivalently replaced by two oppositely oriented directed arcs (i, j) and (j, i), each with the same unit cost  $c_{ij}$ . However, this construction is not valid if  $c_{ij} < 0$  for flow in either direction. In such a case, if the problem is feasible, then we can take any feasible solution to the original problem and superimpose on it an infinite circulation of flow from i to j along (i, j) and back from j to i along (j, i) in the transformed network. In this manner, we can maintain feasibility in Problem (9.1) (assuming that this is feasible) and drive the objective function to  $-\infty$ , while in reality, such a circulation of flow results in a zero additional flow and cost in the original problem.

Continuing, a *path* from node  $i_0$  to  $i_p$  is a sequence of arcs  $P = \{(i_0, i_1), (i_1, i_2), ..., (i_{p-1}, i_p)\}$  in which the initial node of each arc is the same as the

terminal node of the preceding arc in the sequence and  $i_0,...,i_p$  are all distinct nodes. Thus each arc in the path is directed "toward"  $i_p$  and "away from"  $i_0$ . A *chain* is a similar structure to a path except that not all arcs are necessarily directed toward node  $i_p$ . Figure 9.2a illustrates a path, and Figure 9.2b presents a chain. A *circuit* is a path from some node  $i_0$  to  $i_p$  plus the arc  $(i_p, i_0)$ . Thus, a circuit is a *closed path*. Similarly, a *cycle* is a *closed chain*. Figures 9.2c and 9.2d depict circuits and cycles. Every path is a chain but not vice versa. Every circuit is a cycle but not conversely.

These definitions refer to what are known as *simple* paths, chains, circuits, or cycles. We will assume that these definitions apply unless otherwise specified. A *nonsimple* path, for example, can permit nodes in the set  $i_0$ ,  $i_1$ ,..., $i_p$  to repeat and hence, may include circuits. For example, the set of arcs {(1, 2),(2, 3),(3, 4),(4, 2),(2, 3),(3, 5),(5, 6),(6, 7),(7, 5),(5, 8)} describes a nonsimple path from node 1 to 8, with the sequence of nodes  $i_0$ ,  $i_1$ ,..., $i_p$  visited being  $i_0 = 1$ ,

2, 3, 4, 2, 3, 5, 6, 7, 5, and  $8 = i_p$ .

Throughout this chapter, we shall assume that the underlying graph G for the minimum cost network flow problem is *connected*, that is, there exists a chain between every pair of nodes in G. This property is also referred to as yielding a *weakly connected* graph. A strongly connected graph is one where there is a (directed) path from each node to every other node. A complete graph is one where each node is connected by an arc to every other node. Hence, a complete digraph on m nodes has m(m-1) arcs. A subgraph  $G'(\mathcal{A},\mathcal{A}')$  of a graph  $G(+^{\circ}, \mathscr{V})$  is one that satisfies  $+^{\circ} \subset +^{\circ}$  and  $\mathscr{V} \subset \mathscr{V}$ , with the understanding that if  $(i, j) \in \mathcal{V}'$ , then both i and j are in  $\mathcal{I}'$ . If  $G' \neq G$ , then G' is said to be a proper subgraph of G. If f' = f', then G' is said to be a spanning subgraph of G, that is, it "spans" all the nodes of G. A subgraph  $G'(+, \mathscr{A}')$  of  $G(+, \mathscr{A})$  is said to be induced by the node set  $\mathcal{A}'$  if  $\mathcal{A}'$ includes all the arcs in  $\mathcal{T}$  that have both their associated nodes present in  $\mathcal{T}'$ . For example, referring to Figure 9.1, the subgraph induced by the node set  $e \ell \gamma'$ = {1, 2, 4} is the graph having nodes 1, 2, and 4, and with the arc set  $\mathcal{N}' = \{(1, 2, 4)\}$ 2), (2, 4), (4, 1). A component of a graph G is a subgraph that is connected and that is not a proper subgraph of another connected subgraph. Hence, the components of a graph are maximal connected subgraphs-they are "separable pieces" of a graph. For example, if we delete arcs (1, 2), (1, 3), and (4, 1) in Figure 9.1, the resulting graph has two components (which ones?).

A tree is a connected graph having no cycles. We call a tree an *arborescence* if there exists some node r (called a *root node*) such that there exists a (directed) path connecting node r to every other node in the tree. A *spanning tree*, defined with respect to some underlying graph G, is a tree that includes every node of the graph, that is, it is a spanning, connected subgraph having no cycles. Figure 9.2e illustrates a spanning tree of the graph in Figure

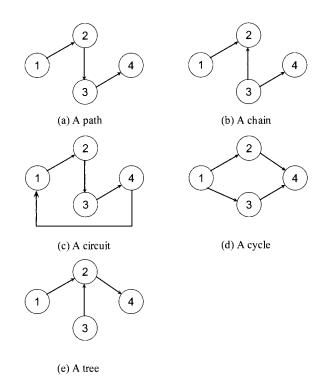


Figure 9.2. Paths, chains, circuits, cycles, and trees.

9.1. Figures 9.2a and 9.2b are also examples of spanning trees. Figures 9.2c and 9.2d are not trees. Note that a graph having no cycles has a tree as each of its components (why?). Such a graph is called a *forest*. Similarly, a *spanning forest* defined with respect to a graph G is a spanning subgraph of G having no cycles. The *rank* or *degree* of a node is the number of arcs incident at it. The *in-degree* of a node i is the number of arcs that have *i* as their to-node, and the *out-degree* of *i* is the number of arcs that have *i* as their from-node. Hence, (in-degree of *i*) + (out-degree of *i*) = (degree of *i*). For example, in Figure 9.1, the in-degree of node 1 is 1 and its out-degree is 2; its degree is 3. A node having degree 0 or 1 is an *end node*. (Sometimes, the end node of a tree is referred to as a *leaf node*.) For example, nodes 1 and 4 are end (leaf) nodes of the tree in Figure 9.2a.

We shall see shortly that trees play a very central role in network flow problems because they help us characterize bases of the coefficient matrix in Problem (9.1). Let us examine some additional facts concerning tree graphs.

## **Property 1**

Let *T* be a proper tree graph having  $m(\ge 2)$  nodes, and let  $(i, j) \in T$ . Then *disconnecting* (i, j) from *T*, that is, removing the arc (i, j) from *T* but leaving the nodes *i* and *j* in *T*, decomposes *T* into two trees  $T_1$  and  $T_2$ . This follows since disconnecting (i, j) must result in  $r \ge 2$  components, each component being a tree, or else, by putting back (i, j), we would have a cycle in *T*, a contradiction.

Because putting back (i, j) can connect no more than two components by definition, and because T is connected, we must have r = 2.

# **Property 2**

A proper tree graph has at least two end nodes. This is clearly true for a tree having only two nodes. By induction, suppose that this is true for a tree having 2, ..., (m - 1) nodes, and let us show that it is true for a tree having m nodes, where  $m \ge 3$ . Select some  $(i, j) \in T$  and disconnect it from T, creating two trees  $T_1$  and  $T_2$ , each having no more than (m - 1) nodes. If  $T_1$  or  $T_2$  has only one node, then by the induction hypothesis, the total number of end nodes in  $T_1$  and  $T_2$  is at least 3 (why?). Moreover, by putting back (i, j), we can lose at most one of these end nodes. Hence, T has at least two end nodes. Otherwise, if both  $T_1$  and  $T_2$  have at least two nodes, then they have at least four end nodes in total, and putting back (i, j) can result in a loss of at most two end nodes. This again shows that T has at least two end nodes.

# **Property 3**

A tree having *m* nodes has (m - 1) arcs. This is clearly true for m = 1 or 2. By induction, assume that this property holds for a tree having (m - 1) nodes and consider a tree with *m* nodes,  $m \ge 3$ . By Property 2, an end node *i* exists. Disconnect the (unique) arc incident at the end node and obtain two trees  $T_1$  and

 $T_2$  (by Property 1), where  $T_1 \equiv \{i\}$ . Hence,  $T_1$  has zero arcs, and  $T_2$  has (m - 1) nodes. By the induction hypothesis, it has (m - 2) arcs. Therefore, T has (m - 2) + 1 = (m - 1) arcs.

These fundamental properties help establish several equivalent characterizations of a tree graph.

# Equivalent Characterizations of a Tree Graph T

- (a) T is connected and has no cycles.
- (b) T is connected and has (m-1) arcs.
- (c) T has (m-1) arcs and has no cycles.
- (d) T is connected, but disconnecting any arc from T results in two components.
- (e) T has no cycles, but adding any new arc to T results in a graph having exactly one cycle. (Such a graph is called a *one-tree*.)
- (f) T has a unique chain connecting each pair of its nodes.

Observe that Statements (a), (b), and (c) assert that any two of the three characteristics of being connected, having no cycles, and having (m - 1) arcs implies the third. Furthermore, we shall see later that Statements (d) and (f) play a role in computing and updating dual and primal variables. Statement (e) pertains to the representation of a nonbasic variable column in terms of the basic variable columns.

The equivalence of these characterizations is readily established. For example, consider Statements (a) and (b). Note that Statement (a) implies Statement (b) by Property 3. Statement (b) also implies Statement (a), because if T is connected, has (m-1) arcs, and contains a cycle, then we can delete an arc from the cycle and not destroy connectedness (why?). Using this method, we can obtain a connected graph having no cycles, but one that has fewer than (m-1)arcs-a contradiction to Property 3. Hence, Statements (a) and (b) are equivalent. Similarly, Statements (a) and (c) are equivalent since Statement (a) implies Statement (c) by Property 3, and Statement (c) implies Statement (a), because if it did not, then we would have a graph T having (m-1) arcs and with no cycles that is not connected. Then, by adding an arc between any two components, we can reduce the number of components by one without creating any cycle (why?). Continuing in this fashion, we can obtain a connected graph having no cycles, but one that has more than (m-1) arcs—a contradiction to Property 3. Hence, Statements (a) and (c) are equivalent. The equivalence of Statement (a) with the other characterizations is easily shown in a similar manner using these properties. This is left to the reader in Exercise 9.9.

# 9.3 PROPERTIES OF THE A MATRIX

Consider the coefficient matrix **A** associated with the constraint set (9.1). The matrix **A** has one row for each node of the network and one column for each arc. Each column of **A** contains exactly two nonzero coefficients: a "+1" and a "-1." The column associated with arc (i, j) contains a "+1" in row i, a "-1" in row j, and zeros elsewhere. Thus, the columns of **A** are given by

$$\mathbf{a}_{ij} = \mathbf{e}_i - \mathbf{e}_j$$

where  $\mathbf{e}_i$  and  $\mathbf{e}_j$  are unit vectors in  $\mathbb{R}^m$ , with ones in the *i*th and *j*th positions, respectively. The A matrix is called the *node-arc incidence matrix* for the graph. The A matrix for the network of Figure 9.1 is:

	(1,2)	(1,3)	(2,3)	(2,4)	(3,2)	(3,4)	(4,1)
1	[ 1	1 0 -1	0	0	0	0	-1]
A _ 2	-1	0	1	1	-1	0	0
$\mathbf{A} = 3$	0	-1	-1	0	1	1	0
4	0	0	0	-1	0	-1	1

## Rank of the A Matrix

Assume that A is a node-arc incidence matrix of a connected digraph. Clearly, the A matrix does not have full rank, since the sum of its rows is the zero vector. To show that A has rank m - 1 we need only select an  $(m - 1) \times (m - 1)$  submatrix from A that is nonsingular.

Let T be any spanning tree in the network G. By deleting arcs involved in a cycle, we can show constructively that such a tree exists. From the earlier

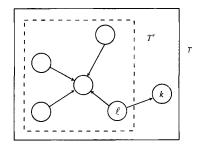


Figure 9.3. Reduction of T to T'.

discussion, T consists of the m nodes of G together with (m-1) arcs of G that do not form a cycle. Consider the  $m \times (m-1)$  submatrix  $A_T$  of A associated with the nodes and arcs in T. Since  $m \ge 2$ , T has at least one end k. Accordingly, the kth row of  $A_T$  contains a single nonzero entry. Permute the rows and columns of  $A_T$  so that this nonzero entry is in the first row and first column. Then,  $A_T$  becomes

$$\mathbf{A}_T = \left[ \begin{array}{c|c} \pm 1 & \mathbf{0} \\ \hline \mathbf{p} & \mathbf{A}_{T'} \end{array} \right].$$

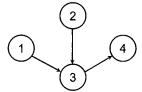
Delete the first row and column of  $\mathbf{A}_T$  and consider the matrix  $\mathbf{A}_{T'}$ , which is  $(m-1) \times (m-2)$ . Correspondingly, obtain the graph T' from T by removing node k and the incident arc (see Figure 9.3). Note that T' is also a tree. It must contain at least one end, say, node  $\ell$ . Permuting the rows and columns of  $\mathbf{A}_{T'}$  so that the single nonzero entry in row  $\ell$  is in the first row and column, we may write  $\mathbf{A}_T$  as

$$\mathbf{A}_T = \begin{bmatrix} \frac{\pm 1}{p_1} & \mathbf{0} & \mathbf{0} \\ \frac{p_1}{\mathbf{p}_2} & \pm 1 & \mathbf{0} \\ \mathbf{p}_2 & \mathbf{q} & \mathbf{A}_{T''} \end{bmatrix}$$

We can continue in this manner exactly m - 1 times, after which all m - 1 columns of  $A_T$  are fixed. Deleting the remaining bottom row of  $A_T$ , we will have an  $(m - 1) \times (m - 1)$  matrix  $B_T$  that is lower triangular with nonzero diagonal elements and therefore, nonsingular. Thus, the rank of A is m - 1.

If we select columns (1, 3), (2, 3), and (3, 4) from the node-arc incidence matrix for the network of Figure 9.1, we get the following lower triangular matrix after using the foregoing permutation process, with (end) nodes selected in the order 1, 2, and 3, and by finally discarding row 4:

The corresponding spanning tree is given as follows:



#### The Artificial Variable

Recall that the simplex method always starts with a full rank constraint matrix. We demonstrated earlier that the rank of **A** is m - 1. Therefore, an artificial variable could be added so that the rank of the new matrix is m. Introducing an artificial variable corresponding to node m (any other node would do) leads to the constraint matrix  $(\mathbf{A}, \mathbf{e}_m)$ . We need not penalize the artificial variable, since it must be zero in any feasible solution to the artificial problem (why?).

Any basic solution must contain m linearly independent columns, and hence the artificial variable must appear in every basic solution. If we liberalize our definition of an arc, then the new column can be viewed as an arc beginning at node m and terminating in space (see Figure 9.4). This one-ended arc is called a *root arc*. The associated node (m) is called a *root node*.

## **Characterization of a Basis Matrix**

We determined the rank of **A** by examining the submatrix associated with any spanning tree. This also demonstrates that a spanning tree together with a single artificial variable corresponds to a basis for the **A** matrix. A graph of this type is called a *rooted spanning tree* and is illustrated in Figure 9.5. Note that the associated basis matrix **B** obtained by adding the root arc and the root node as the last column and row, respectively, to  $\mathbf{B}_T$  is lower triangular, because  $\mathbf{B}_T$  is

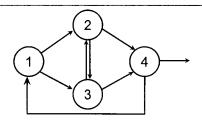


Figure 9.4. A generalized graph G.

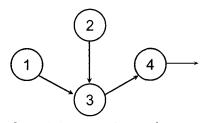


Figure 9.5. A basis subgraph is a rooted spanning tree.

lower triangular and the root arc column is  $e_m$ . This is shown below for the previous example.

	(1,3)	(2,3)	(3,4)	root arc	;
1	1	0	0	0 ]	
1 <b>B</b> $ 2$	0	1	0	0	
$\mathbf{D} = 3$	-1	-1	1	0	•
4	0	0	-1	1	

A rooted spanning tree corresponds to a (lower triangular) basis for  $(\mathbf{A}, \mathbf{e}_m)$ . The converse of this is also true. Namely, any basis for  $(\mathbf{A}, \mathbf{e}_m)$  is a node-arc incidence matrix of a rooted spanning tree. To see this, let **B** be an  $m \times m$  basis matrix of  $(\mathbf{A}, \mathbf{e}_m)$ , and let  $G_B$  be the graph whose node-arc incidence matrix is **B**. Since the artificial column must be a part of every basis and since **B** is  $m \times m$ ,  $G_B$  is a rooted spanning subgraph of G, that is, it is a spanning subgraph plus the root arc. Besides the root arc, it has (m - 1) arcs. Furthermore, it must be connected or else, it contains a component having no root arc. However, the rows of **B** corresponding to the nodes in such a component must add to zero since each basic arc column having nonzero entries in these rows has a + 1 and a -1 in these rows and zeros elsewhere. Hence,  $G_B$  has m nodes and one root arc, it is connected, and has (m - 1) arcs. By the equivalent characterization (b) of a tree in the foregoing section,  $G_B$  is a rooted spanning tree.

Although the previous argument implies that  $G_B$  cannot contain a cycle, it is instructive to see this property more directly. Suppose that  $G_B$  is a rooted spanning subgraph of G, and by contradiction, suppose that  $G_B$  contains a cycle (see Figure 9.6). Select some arc (i, j) in the cycle and orient the cycle in the direction of that arc. Then, for each column of **B** associated with an arc in the cycle, assign a coefficient of +1 if the arc is in the direction of orientation of the cycle and -1 otherwise. Applying these coefficients to the respective columns in **B**, we find that the weighted sum of these columns is the zero vector. In Figure 9.6 we have

$$\mathbf{a}_{ij} - \mathbf{a}_{kj} - \mathbf{a}_{\ell k} + \mathbf{a}_{\ell p} + \mathbf{a}_{pq} + \dots = (\mathbf{e}_i - \mathbf{e}_j) - (\mathbf{e}_k - \mathbf{e}_j) - (\mathbf{e}_\ell - \mathbf{e}_k) + (\mathbf{e}_\ell - \mathbf{e}_p) + (\mathbf{e}_p - \mathbf{e}_q) + \dots = \mathbf{0}.$$

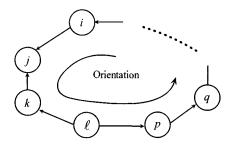


Figure 9.6. Illustration of a linearly dependent set of columns.

Thus, the columns of **B** could not have been linearly independent. This contradiction shows that  $G_B$  contains no cycles. But  $G_B$  contains *m* nodes and m-1 arcs. Hence,  $G_B$  is a tree (why?).

To summarize, we have shown that each basis consists of the root together with a spanning tree (see Figure 9.5), and conversely. Thus, we have the following theorem holding true.

#### Theorem 9.1

Consider a minimum-cost network flow problem defined on a connected digraph G having one root arc. Then **B** is a basis matrix for this problem if and only if it is the node-arc incidence matrix of a rooted spanning tree of G.

If we have a minimum-cost network flow problem defined on a graph G having more than one component, each component having at least one root arc, or if the problem is defined on a graph G having only one component but more than one root arc, then a basis is characterized in general by a *rooted spanning forest* (see Exercise 9.37). However, as shown in Section 9.7, we can easily transform such a problem equivalently to a form where G is a connected digraph having a single root arc. Hence, Theorem 9.1 characterizes a basis matrix without loss of generality.

#### Triangularity, Integrality, and Total Unimodularity

For a minimum-cost network flow program defined on a digraph G having one root arc, we have seen that every basis **B** corresponds to a rooted spanning tree. Moreover, this basis has elements  $\pm 1$  or 0 and can be put in lower triangular form with  $\pm 1$  or -1 on the diagonals. This fact implies two very useful features. First, the systems of equations  $\mathbf{B}\mathbf{x}_B = \mathbf{b}$  and  $\mathbf{w}\mathbf{B} = \mathbf{c}_B$  that determine the values of the basic variables  $\mathbf{x}_B$  and the dual variables (simplex multipliers) **w** can be efficiently solved by a simple forward or backward substitution process. We shall see shortly how these equations can be solved directly on the network itself. Second, if the  $b_i$ -values are all integers, then since det  $\mathbf{B} = \pm 1$  and **B** has all integer components, we see by Cramer's Rule or by directly solving the triangular system that the solution to  $\mathbf{B}\mathbf{x}_B = \mathbf{b}$  is all integer. Hence, every extreme point is integer-valued. Therefore, if the problem requires an integer optimal solution, then we can solve it by simply determining an optimal extreme point solution to the linear programming network flow problem obtained by ignoring the integrality restrictions.

There is a richer property that the matrix A satisfies, namely, that of total unimodularity. A matrix A is said to be totally unimodular if every square submatrix of A has determinant +1, -1, or 0. In the case of the node-arc incidence matrix A, since all entries are  $\pm 1$  or 0, every  $1 \times 1$  submatrix has determinant  $\pm 1$  or 0. Hence, by induction, suppose that this property is true for every square submatrix of size  $(k - 1) \times (k - 1)$ , and let  $A_k$  be any  $k \times k$ submatrix of A, where  $k \ge 2$ . We must show that det  $A_k = \pm 1$  or 0. Note that each column of  $A_k$  has either all zeros or only a single nonzero entry that is +1 or -1, or it has exactly two nonzero entries, namely a + 1 and a - 1. If any column of  $A_k$  is zero, then det  $A_k = 0$ . If any column of  $A_k$  has a single nonzero entry, then expanding the determinant of  $A_k$  by the minors of that column, we get det  $A_k = \pm$  det  $A_{k-1}$ , where  $A_{k-1}$  is a square submatrix of size  $(k-1) \times (k-1)$ - 1). By the induction hypothesis, det  $A_{k-1} = \pm 1$  or 0, and hence det  $A_k = \pm 1$ or 0. Otherwise, every column of  $A_k$  must have a +1 and a -1. In this case, since the rows of  $A_k$  add up to the zero vector, we have that det  $A_k = 0$ . Hence, A is totally unimodular.

Note that this proof holds true even if we delete rows or columns from **A**, or more importantly, if we add  $\pm$  unit vector columns to **A**. These columns may correspond to slack or surplus or artificial variable columns. The resulting coefficient matrix in such cases continues to be totally unimodular. Consequently, det **B** =  $\pm 1$  for all bases **B**, and every extreme point is integer–valued for integer right–hand–sides **b**. For any basis **B**, the inverse matrix **B**⁻¹ is also comprised of elements that are  $\pm 1$  or 0 (why?). Furthermore, the updated column  $\mathbf{y}_{ij}$  in any canonical representation (simplex tableau) of a basic solution is comprised of  $\pm 1$  or 0 elements. To see this, note that  $\mathbf{y}_{ij}$  is given by the system  $\mathbf{B}\mathbf{y}_{ii} = \mathbf{a}_{ij}$ . Hence, the *k*th element  $y_{ijk}$  of  $\mathbf{y}_{ij}$  is given by Cramer's Rule as

$$y_{ijk} = \frac{\det \mathbf{B}_k}{\det \mathbf{B}},$$

where  $\mathbf{B}_k$  is obtained from **B** by replacing its *k*th column with  $\mathbf{a}_{ij}$ . Hence,  $\mathbf{B}_k$  is a square submatrix of **A**, and so det  $\mathbf{B}_k = \pm 1$  or 0. Because det  $\mathbf{B} = \pm 1$ , it follows that  $y_{ijk} = \pm 1$  or 0. Hence, any column  $\mathbf{a}_{ij}$  can be obtained by the simple addition and subtraction of basic variable columns. (We shall also see this fact constructively later.)

To summarize, we have shown that the matrix  $\mathbf{A}^0$ , comprised of the node-arc incidence matrix of a graph along with  $\pm$  unit vector columns, is totally unimodular. Hence, for any basis **B** of  $\mathbf{A}^0$ , **B** and  $\mathbf{B}^{-1}$  have elements that are  $\pm 1$  or 0, det  $\mathbf{B} = \det \mathbf{B}^{-1} = \pm 1$ , the extreme points of  $\{\mathbf{x} : \mathbf{A}^0 \mathbf{x} = \mathbf{b}, \mathbf{x} \ge 1\}$ 

**0**} are all integer-valued for any integer vector **b**, and  $\mathbf{B}^{-1}\mathbf{A}^{0}$  has all  $\pm 1$  or 0 elements.

# 9.4 REPRESENTATION OF A NONBASIC VECTOR IN TERMS OF THE BASIC VECTORS

Consider the basis subgraph  $G_B$  corresponding to a rooted spanning tree; select any nonbasic arc (p, q). Because  $G_B$  is a tree, we know that there is a unique chain between nodes p and q. This chain is called a *basis equivalent chain*, and together with the nonbasic arc (p, q), constitutes a cycle (see Figure 9.7). Assigning the cycle an orientation consistent with (p, q), we have

$$\mathbf{a}_{pq} - \mathbf{a}_{pj} + \mathbf{a}_{kj} + \dots + \mathbf{a}_{qt}$$

 $= (\mathbf{e}_p - \mathbf{e}_q) - (\mathbf{e}_p - \mathbf{e}_j) + (\mathbf{e}_k - \mathbf{e}_j) + \dots + (\mathbf{e}_q - \mathbf{e}_t) = \mathbf{0}$ 

or

$$\mathbf{a}_{pq} = \mathbf{a}_{pj} - \mathbf{a}_{kj} + \cdots - \mathbf{a}_{qt}$$

This development leads to the following simple procedure for representing any nonbasic column in terms of the basic columns. First, the unique cycle formed by introducing the nonbasic arc into the basis subgraph is determined. The cycle is then given an orientation consistent with the nonbasic variable. A basic column in the cycle that has the same orientation receives a coefficient of -1 in the representation, and a basic column in the cycle opposite to its orientation receives a coefficient of +1 in the representation. Other basic columns receive zero coefficients.

As an example, consider the subgraph of Figure 9.5, which is a basis for the network of Figure 9.4. Suppose that we seek the representation of the nonbasic arc (1, 2). Using the foregoing rule, we get

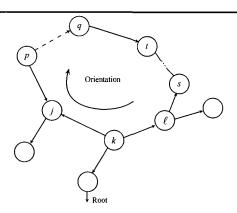
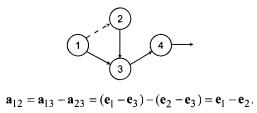


Figure 9.7. Cycle formed by adding a nonbasic arc to the basis tree.



Note that the coefficients in the representation of the nonbasic column  $\mathbf{a}_{pq}$  in terms of the basic columns give rise to the vector  $\mathbf{y}_{pq}$  [that is, they yield the entries in the simplex tableau under the (p, q) column]. Because the artificial column never appears in the representation for any other column, and because the artificial variable always remains basic at value zero, we may select any value for its associated cost coefficient, say,  $c_q = 0$ .

#### 9.5 THE SIMPLEX METHOD FOR NETWORK FLOW PROBLEMS

The general steps of the simplex method are as follows. First, find a starting basic feasible solution. Next, compute  $z_j - c_j$  for each nonbasic variable  $x_j$ . If

optimality is achieved, stop; otherwise, select an entering column. If unboundedness is not achieved, determine the exiting (blocking) column and pivot. The following paragraphs present a discussion of each of these operations applied to network flow problems. For the moment, we shall postpone the difficulties associated with identifying a feasible basis (that is, Phase I of the simplex method) and assume that a feasible basis is at hand. We shall also assume that the problem is defined on a digraph having one root arc. To fix ideas, we shall apply each of the foregoing steps to the problem presented in Figure 9.8.

#### **Computing the Values of the Basic Variables**

Adding the artificial arc to node 5, suppose that we select the feasible basis given by the subgraph in Figure 9.9. The basic system of equations  $\mathbf{B}\mathbf{x}_B = \mathbf{b}$  to be solved is

1	0	0	0	0	$x_{15}$		2
0	1	0	0	0	x ₂₃		5
0	-1	1	0	0	x ₃₄	=	1
0	0	-1	1	0	x45		4
-1	0	0	-1	1	x5		4

where  $x_5$  is the artificial variable associated with node 5.

Taking advantage of the lower triangular structure of the basis matrix, we may iteratively solve for the basic variables. From the top equation,  $x_{15} = 2$ . From the second equation,  $x_{23} = 5$ . From the third equation,  $x_{34} = 1 + x_{23} = 6$ .

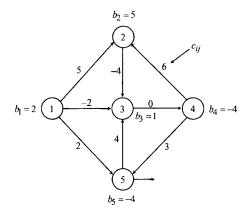


Figure 9.8. An example network flow problem.

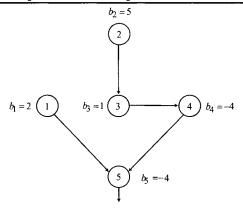
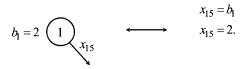


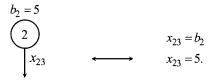
Figure 9.9. A basis subgraph.

Next,  $x_{45} = -4 + x_{34} = 2$ . Finally,  $x_5 = -4 + x_{15} + x_{45} = 0$  and thus, the basis is feasible. These same computations can be made directly on the graph in Figure 9.9 as follows:

Examining node 1 in Figure 9.9, we see that it is an *end* of the basis tree, that is, it is a node having only one basic arc incident to it. Hence, the corresponding basic equation contains only one variable, and the value of that variable can be readily obtained. In this case, arc (1, 5) points out of node 1 and thus,  $x_{15}$  has a +1 in row 1. Therefore,  $x_{15} = b_1$ , or  $x_{15} = 2$ .



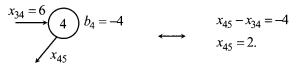
Examining node 2, we see that it is an end node and hence,  $x_{23}$  can be computed similarly:



Next, notice that node 3 has values assigned for all of its incident arc variables, except one. Thus, we can use the conservation equation for node 3 to solve for this remaining variable:



We can now solve for  $x_{45}$ :



Finally, we solve for  $x_5$ :

The process of obtaining the basic solution proceeds from the ends of the tree toward the root (see Figure 9.10). As we shall see later, the process of obtaining the dual variables is just reversed.

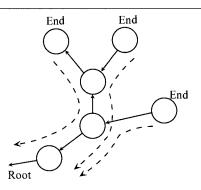


Figure 9.10. Computing the values of the basic variables.

Let us provide an insight with respect to the computation of  $\mathbf{y}_{pq}$  via the system  $\mathbf{B}\mathbf{y}_{pq} = \mathbf{a}_{pq}$ , in Section 9.4. Note that this is similar to the system " $\mathbf{B}\mathbf{x}_B = \mathbf{b}$ ," where  $\mathbf{a}_{pq}$  plays the role of the vector "**b**." Since  $\mathbf{a}_{pq} = \mathbf{e}_p - \mathbf{e}_q$ , the situation is analogous to having a supply of 1 at node p and a demand of 1 (net supply of -1) at node q. All other nodes are transshipment nodes. Hence, the solution to  $\mathbf{B}\mathbf{y}_{pq} = \mathbf{a}_{pq}$  corresponds to sending a flow of 1 along the *basis equivalent chain* from p to q. Consequently, referring to Figure 9.7, the coefficients of  $\mathbf{y}_{pq}$  corresponding to the basic variables  $x_{pj}$ ,  $x_{k\ell}$ , and  $x_{\ell s}$  are +1, and the coefficients corresponding to the basic variables  $x_{kj}$  and  $x_{qt}$  are -1.

# Computing Dual Variables w and $z_{ii} - c_{ii}$

Given a basis subgraph, we need to compute  $z_{ij} - c_{ij}$  for each nonbasic variable  $x_{ij}$  and either stop or proceed by entering a nonbasic variable having a positive  $z_{ij} - c_{ij}$ . Toward this end, we may compute the dual or simplex multiplier vector **w** through the system **wB** = **c**_B, and then determine  $z_{ij} - c_{ij}$  through the expression  $z_{ij} - c_{ij} = \mathbf{wa}_{ij} - c_{ij}$ . For the basis subgraph of Figure 9.9 we have,

$$\begin{bmatrix} w_1, w_2, w_3, w_4, w_5 \end{bmatrix} \begin{bmatrix} 1 & 0 & 0 & 0 & 0 \\ 0 & 1 & 0 & 0 & 0 \\ 0 & -1 & 1 & 0 & 0 \\ 0 & 0 & -1 & 1 & 0 \\ -1 & 0 & 0 & -1 & 1 \end{bmatrix} = \begin{bmatrix} 2, -4, 0, 3, 0 \end{bmatrix}.$$

Note that the rows of the lower triangular basis matrix are also permuted as 1, 2, 3, 4, and 5.

Using the last **w** equation, the one associated with the root arc, we get  $w_5 = 0$ . We may now proceed away from the root in the following fashion:

$$w_4 - w_5 = c_{45} \implies w_4 = 3 + 0 = 3$$
  

$$w_3 - w_4 = c_{34} \implies w_3 = 0 + 3 = 3$$
  

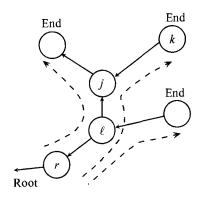
$$w_2 - w_3 = c_{23} \implies w_2 = -4 + 3 = -1$$
  

$$w_1 - w_5 = c_{15} \implies w_1 = 2 + 0 = 2.$$

We therefore start by setting the dual variable for the root node at zero value, and then proceed away from the root node toward the ends of the tree using the relationship that  $w_i - w_j = c_{ij}$  along the basic arcs in the tree.

While the process of computing primal variables consisted of working from the ends of the basis tree inward toward the root node (see Figure 9.10), the process of computing dual variables consists of working from the root node of the basis tree outward toward the ends (see Figure 9.11).

To compute  $z_{ij} - c_{ij}$  for the nonbasic arc (i, j), we apply the definition

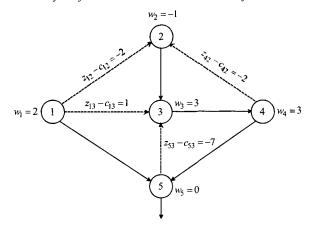




$$z_{ij} - c_{ij} = \mathbf{w} \mathbf{a}_{ij} - c_{ij}$$
  
=  $\mathbf{w} (\mathbf{e}_i - \mathbf{e}_j) - c_{ij}$   
=  $w_i - w_j - c_{ij}$ .

Thus, the  $z_{ij} - c_{ij}$  can be conveniently computed on the network. Notice also that by requiring that  $w_i - w_j = c_{ij}$  along basic arcs, we are actually requiring that  $z_{ij} - c_{ij} = 0$  for basic variables.

Using the values of the dual variables obtained earlier, we summarize below the value of  $z_{ij} - c_{ij}$  for each nonbasic variable  $x_{ij}$ .



Let us provide some interpretations for the dual variables  $w_i$  and for the reduced costs  $c_{ij} - z_{ij}$ . The dual variables  $w_i$  are sometimes referred to as *node potentials* because of the following analogy. Consider a basis tree and suppose that the flow sustained by this tree has resulted in certain pressure heads or "node potentials" at the nodes. Imagine that the  $c_{ij}$  values are reverse pressures or forces along the arcs and that the root node is at a zero potential. The equations

 $w_i - w_j = c_{ij}$  for the basic arcs assert that the net force  $w_i - w_j$  along (i, j) due to the node potential difference equals the back pressure  $c_{ij}$ . Hence, the system **wB**  $= \mathbf{c}_B$  determines, as if it were, the node potentials **w** at equilibrium or steady state, with respect to the flow sustained by the basis tree. For a nonbasic variable arc (i, j), if  $w_i - w_j - c_{ij} \le 0$ , then this says that the back pressure  $c_{ij}$  is at least as much as the potential difference  $w_i - w_j$  along (i, j), and so the net flow pressure along (i, j) is nonpositive. If this is true for all nonbasic arcs, then the entire network is in equilibrium, and we are optimal. On the other hand, if  $w_i - w_j - c_{ij} > 0$ , then the node potential difference  $w_i - w_j$  exceeds the back pressure  $c_{ij}$ . This will have the tendency to force flow along (i, j). Hence, we can enter  $x_{ij}$  into the basis in this case.

Observe that only the differentials, rather than the particular values, of the **w**-variables matter in the foregoing analysis. Indeed, since the cost  $c_a$  on the root arc can be fixed at any arbitrary value, if  $\overline{\mathbf{w}}$  represents the dual variables calculated with  $c_a = 0$ , then with an arbitrary cost value  $c_a$ , the **w**-values are given by  $w_i = \overline{w}_i + c_a$  for all i = 1, ..., m. This is evident from the nature of the system  $\mathbf{wB} = \mathbf{c}_B$  (why?). Hence, all the dual variables can be scaled up or down by a constant if desired.

The node potentials have an interesting marginal cost economic interpretation as well. Recall that  $w_i = \partial z / \partial b_i$  in the usual sense, that is,  $w_i$  is the increase in cost if  $b_i$  is increased (marginally) by a unit and if all other righthand-sides and nonbasic variables are held at their current values. But increasing  $b_i$  by a unit amounts to putting an extra unit of supply at node *i*, which must consequently leak out through the root arc via the unique chain joining node *i* to the root node because of the conservation of flow equations. Hence,  $w_i$  is the cost of a unit flow along this chain. (Note that some arcs in this chain may have a reverse orientation, and so the flow on that arc would decrease by a unit.) For example, for node 2 in Figure 9.9,  $w_2 = c_{23} + c_{34} + c_{45} = -1$ , and for node *k* in Figure 9.11,  $w_k = c_{kj} - c_{\ell j} + c_{\ell r}$ .

Let us now define  $\pi_i = -w_i$  for i = 1,...,m, so that  $\pi_i$  is interpreted as the increase in cost if an extra unit of demand is created at node *i* (given that flow can occur only on the arcs in the basis tree). Hence, if each node is imagined to be a market,  $\pi_i$  plays the role of the *marginal cost* of supplying an extra unit of the product at market *i*. (By using  $c_a$  as previously, we can make all  $\pi_i \ge 0$  if so desired.) For any basic arc (*i*, *j*), the equation  $w_i - w_j = c_{ij}$  implies that  $\pi_j = \pi_i + c_{ij}$ , that is, we break even if we purchase a unit at market *i*, transport it along the arc (*i*, *j*), and sell it at market *j*. Similarly, if  $w_i - w_j - c_{ij} \le 0$  for any

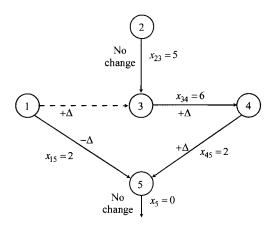
nonbasic arc (i, j), then  $\pi_j \le \pi_i + c_{ij}$ ; therefore, the foregoing venture is not profitable. If this is true for all nonbasic arcs, then the market system is in equilibrium—the current set of basic flows have generated a set of prices that hold the flows in steady state. On the other hand, if  $w_i - w_j - c_{ij} > 0$  for a nonbasic arc (i, j), then  $\pi_j > \pi_i + c_{ij}$ , and an entrepreneur would find it profitable to purchase in market *i* and sell at market *j* by transporting the product over the arc (i, j). For example, for the nonbasic arc (1, 3),  $z_{13} - c_{13} = w_1 - w_3 - c_{13} = 1$ , and so it is profitable to pay  $\pi_1 = -2$  per unit at node 1, pay the transportation cost of  $c_{13} = -2$  per unit, and receive  $\pi_3 = -3$  per unit at node 3. The net gain is -(-2) - (-2) + (-3) = 1 per unit.

Note also that  $z_{ij} - c_{ij} = \mathbf{c}_B \mathbf{y}_{ij} - c_{ij}$ . From Section 9.4, we see that  $\mathbf{y}_{ij}$  has a +1 corresponding to basic arcs that point in a direction opposite to the orientation of flow change in the cycle created by introducing (i, j) in the basis, a -1 corresponding to basic arcs in the cycle that have the same orientation as the flow change, and zero otherwise. Hence,  $z_{ij} - c_{ij}$  is the *negative* of the cost of sending a unit along the cycle in the same orientation as (i, j). For example,  $z_{13} - c_{13} = -c_{34} - c_{45} + c_{15} - c_{13} = 0 - 3 + 2 - (-2) = 1$ . Therefore, the objective function will fall by a unit for every unit of flow sent around this cycle in the orientation of (i, j). Although this gives another method of computing  $z_{ij} - c_{ij}$  through the dual variables **w** (why?). Hence, it is not used in practice.

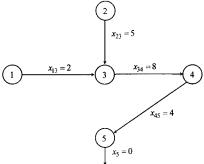
### **Determining the Exiting Column and Pivoting**

When we applied the cycle method to compute  $z_{ij} - c_{ij}$  for a nonbasic arc, we essentially identified the pivot process. In the foregoing example,  $z_{13} - c_{13} > 0$  and so,  $x_{13}$  is a candidate to enter the basis. What we must do is proceed to increase  $x_{13}$ , adjust the basic variables to maintain feasibility with respect to the right-hand-side, and determine the first basic variable (if any) to reach zero. This blocking basic variable, if it exists, is the exiting variable that leaves the basis.

Consider the basis tree together with arc (1, 3). If we increase  $x_{13}$  by  $\Delta$ , then to provide balance, we must increase  $x_{34}$  by  $\Delta$ , increase  $x_{45}$  by  $\Delta$ , and finally decrease  $x_{15}$  by  $\Delta$ . This process of adjustment can be thought of as sending an additional amount of flow  $\Delta$  around the unique cycle created when the nonbasic arc is added to the basis tree. Naturally, sending flow against the direction of an arc corresponds to decreasing flow on the arc.



As  $x_{13}$  increases by  $\Delta$ , the only basic variable to decrease is  $x_{15}$  and its new value is  $x_{15} = 2 - \Delta$ . Thus, the critical value of  $\Delta$  is equal to 2, at which instant  $x_{15}$  drops to zero and leaves the basis. All of the other basic variables are adjusted appropriately in value and the new basic solution is given as follows:



We leave it as an exercise for the reader to show that determining the exiting variable, and adjusting the values of the basic variables accordingly as described earlier, is equivalent to performing the usual minimum ratio test and pivoting.

We have seen earlier how the basis tree and the flows are updated in a pivot operation. To complete the discussion of an *iteration* of the network simplex method, let us show how the dual variables may be *updated* rather than recomputed from scratch with respect to the new basis tree. Suppose that  $x_{pq}$  enters the basis, and  $x_{uv}$  is the exiting variable. Disconnect the leaving arc (u, v) from the current basis tree. By Property 1 of tree graphs, this decomposes the tree into two trees  $T_1$  and  $T_2$ , with the root node r, say, belonging to tree  $T_1$ . Hence, the new dual variable values for the nodes in  $T_1$  will remain the same as before, since the chains connecting these nodes to the root node remained unchanged. For tree  $T_2$ , let us consider two cases. First suppose that  $q \in T_2$ .

Node q is then called the *leading node* with respect to the entering arc (p, q). Note that for each  $(i, j) \in T_2$ , we currently have  $w_i - w_j = c_{ij}$ . If we change all the  $w_i$ -values in  $T_2$  by a constant, we will still satisfy  $w_i - w_j = c_{ij}$  for all  $(i, j) \in T_2$ . Consequently, once we know the new value  $w_{q(new)}$  of the dual variable associated with node q, we can compute the new dual value  $w_{i(new)}$  for each node i in  $T_2$  as  $w_i + (w_{q(new)} - w_q)$ , since  $(w_{q(new)} - w_q)$  is the amount by which  $w_q$  has increased. However, denoting  $\delta_{pq} = z_{pq} - c_{pq} > 0$ , we have  $\delta_{pq} = w_p - w_q - c_{pq}$ , while  $w_p - w_{q(new)} = c_{pq}$  (why?). Hence,  $w_{q(new)} - w_q = \delta_{pq}$ , and all the dual variables in  $T_2$  simply *increase* by  $\delta_{pq}$ .

On the other hand, if p is the leading node, that is,  $p \in T_2$ , then we have  $w_{p(\text{new})} - w_q = c_{pq}$ , and  $w_{p(\text{new})} - w_p = -\delta_{pq}$ . Hence, in this case, all the duals of  $T_1$  will remain the same as previously, but the duals of  $T_2$  will *fall* by  $\delta_{pq}$ . For example, in the foregoing pivot operation, (p, q) = (1, 3) enters and  $(k, \ell) = (1, 5)$  leaves the basis. Disconnecting (1, 5), we find that the tree  $T_1$  contains the nodes 2, 3, 4, and 5, but  $T_2$  contains node 1 alone. Since  $p \in T_2$ , the dual of node 1 falls by  $\delta_{pq} = 1$  to the value  $w_{l(\text{new})} = 1$  and the duals of the other nodes remain the same as before.

#### Summary of the Network Simplex Algorithm

#### INITIALIZATION STEP

Find an initial basic feasible solution represented by a rooted spanning tree, with r as the root node. (Section 9.7 discusses how to achieve this, using artificial variables if necessary.) Compute the basic flows  $\mathbf{x}_B$  and the dual variables  $\mathbf{w}$  associated with this basis tree.

#### MAIN STEP

Compute  $\delta_{pq} = z_{pq} - c_{pq} = w_p - w_q - c_{pq} = \text{maximum } \{z_{ij} - c_{ij} = w_i - w_j - c_{ij}: (i, j) \text{ is nonbasic} \}$ . If  $z_{pq} - c_{pq} \leq 0$ , then stop; the current solution is optimal. (If any artificial variables are positive at optimality, the problem is infeasible.) Otherwise, introduce (p, q) into the basis tree and determine the unique cycle formed by tracing the basis equivalent chain connecting p and q. Find the maximum flow  $\Delta \geq 0$  that can be sent along this cycle in the orientation of the entering arc (p, q). If  $\Delta \rightarrow \infty$ , then stop; the problem is unbounded. (If the big-M method is being used and some artificial variable is positive, the original problem is infeasible; otherwise, it is unbounded.) If  $\Delta$  is finite, determine an exiting or blocking variable arc (u, v). Update flows by appropriately adjusting the flows in the cycle by  $\Delta$ . Disconnect (u, v) from the basis tree and decompose

it into two trees  $T_1$  and  $T_2$ , where the root node  $r \in T_1$ . Update the basis tree by adding arc (p, q) to it. Update the dual variables by respectively increasing or decreasing the dual values of nodes in  $T_2$  by  $\delta_{pq}$ , according to whether q or p is the (leading) node in  $T_2$ . Repeat the main step.

## 9.6 AN EXAMPLE OF THE NETWORK SIMPLEX METHOD

## Example 9.1

Consider the network of Figure 9.12. In Figure 9.13 we describe the complete solution of this minimal cost network flow problem. The value  $\delta_{pq} = z_{pq} - c_{pq}$ 

for the entering variable is circled. The exiting variable is denoted by * in the figure.

## 9.7 FINDING AN INITIAL BASIC FEASIBLE SOLUTION

We have assumed thus far that we are given a minimum cost network flow problem defined on a connected digraph having a single root arc and that we have a starting basic feasible solution represented by a rooted spanning tree to commence the network simplex algorithm. We now give a method for generally attaining this situation.

Suppose that by adding any necessary slack or surplus variables and by employing the usual transformations on variables (including the replacement of undirected arcs that have nonnegative costs by two oppositely oriented directed arcs), we have put the given problem in the form: Minimize { $\mathbf{cx} : \mathbf{A}^0 \mathbf{x} = \mathbf{b}, \mathbf{x} \ge \mathbf{0}$ }, where  $\mathbf{A}^0$  is  $m \times n$  and is composed of columns that are either  $\pm$  unit vector columns or that have a +1 in some row, a -1 in some other row, and zeros elsewhere. Hence, we have a network structured problem. Although we can possibly use some of the arcs (columns) in  $\mathbf{A}^0$  itself as part of a starting basis, let us present the general use of an all artificial start.

Suppose that we add an artificial column for *every* row of  $\mathbf{A}^0$ , the *i*th artificial column being  $\pm \mathbf{e}_i$  depending on the sign of  $b_i$  (that is,  $+\mathbf{e}_i$  if  $b_i \ge 0$ ;  $-\mathbf{e}_i$  otherwise). Also, let us add a redundant row given by the negative of the sum

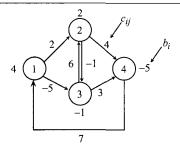
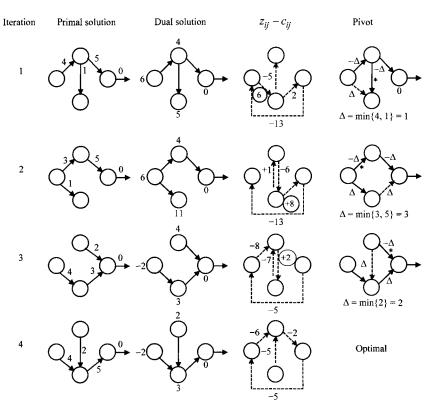


Figure 9.12. An example network.



$$x_{13}^* = 4$$
,  $x_{23}^* = 2$ ,  $x_{34}^* = 5$ , all other  $x_{ii}^* = 0$ ,  $z^* = -7$ .

### Figure 9.13. The solution to Example 9.1.

of the rows of the "extended"  $A^0$  matrix. The problem constraints then become as follows, where  $\mathbf{x}_a$  is a vector of artificial variables:

A ⁰	±1	±1	•••	±1	$\begin{pmatrix} \mathbf{x} \\ \mathbf{x}_a \end{pmatrix}$	=	b	
$-1\mathbf{A}^{0}$	∓1	∓1		∓1			1b	

Let the foregoing system be denoted by  $\mathbf{A}_{new}^0 \mathbf{x}' = \mathbf{b}_{new}$ . Observe that each column in  $\mathbf{A}_{new}^0$  has exactly one +1, one -1, and zeros elsewhere. Hence, it may be viewed as a graph. This new graph has one additional node (m + 1) because of the new row in  $\mathbf{A}_{new}^0$ . Furthermore, all the original arcs in  $\mathbf{A}^0$  are present in  $\mathbf{A}_{new}^0$  as well, with the unit slack (root) arc columns in  $\mathbf{A}^0$  either terminating or

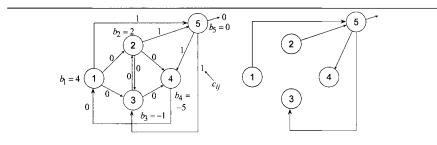
originating at the new node (m + 1) in  $\mathbf{A}_{new}^0$ . Additionally, the new graph has *m* new arcs—one arc between each original node and the new node. Observe that because of the artificial arcs, the graph is clearly connected, and moreover, the elements of  $\mathbf{b}_{new}$  add to zero as they should. Furthermore, arbitrarily designating the new node (m + 1) as the root node *r* and adding the unit column  $\mathbf{e}_{(m+1)}$  to  $\mathbf{A}_{new}^0$ , which acts as the single root arc in the problem, we obtain a full row rank system. A feasible basis for this new problem is given by that rooted spanning tree that is defined by the *m* artificial variable arcs in addition to the root arc.

Beginning with this artificial basis, we may proceed to apply the twophase method or the big-M method, using appropriate costs in each case, until feasibility is achieved, if at all. If feasibility is achieved, we may drop all of the artificial arcs not in the basis, keep the basic degenerate artificial arcs with a big-M cost in the problem, and continue the optimization.

To illustrate the technique, consider Example 9.1. After adding appropriate artificial columns and creating the new row, we get the following:

	<i>x</i> ₁₂	<i>x</i> ₁₃	<i>x</i> ₂₃	<i>x</i> ₂₄	<i>x</i> ₃₂	<i>x</i> ₃₄	<i>x</i> ₄₁	x _l	<i>x</i> ₂	<i>x</i> 3	<i>x</i> ₄	<i>x</i> 5	b _{new}
1	1	1	0	0	0	0	-1	1	0	0	0	0	+4
2	-1	0	1	1	1	0	0	0	1	0	0	0	+2
3	0	-1	-1	0	1	1	0	0	0	-1	0	0	-1
4	0	0	0	-1	0	-1	1	0	0	0	-1	0	-5
5	0	0	0	0	0	0	0	-1	-1	1	1	1	0

Selecting the two-phase method, the artificial variables  $x_1, x_2, x_3$ , and  $x_4$  in Phase I will have cost coefficients of 1 while all other variables have zero cost coefficients. This leads to the associated network flow problem of Figure 9.14 where the cost coefficient of the root  $x_5$  is zero. With this feasible basis at hand we proceed to solve the Phase I problem, using the procedures developed in this chapter.



The Phase 1 problem

A feasible basis

Figure 9.14. The Phase I network flow problem and a starting feasible basis.

## Example 9.2

As another example, consider the following problem:

This problem states that no more than six and four units of supply are available at nodes 1 and 2, respectively. At least two and five units of demand also must be absorbed at nodes 3 and 4, respectively, with additional units being permissible if this is profitable. We now add slack variables  $s_1$ ,  $s_2$ ,  $s_3$ , and  $s_4$ with zero costs and add appropriate artificial variables  $x_1$ ,  $x_2$ ,  $x_3$ , and  $x_4$  with big-*M* costs to the problem. Creating a new row equal to the negative of the sum of the other rows and including the artificial root-arc variable  $x_5$  with a zero cost yields the following system of equations:

	<i>x</i> ₁₂	<i>x</i> ₁₃	<i>x</i> ₂₃	<i>x</i> ₂₄	<i>x</i> ₃₄	<i>s</i> 1	<i>s</i> ₂	<i>s</i> ₃	<i>s</i> ₄	xl	<i>x</i> ₂	<i>x</i> ₃	$x_4$	<i>x</i> ₅	b _{new}
1	1	1			0										6
2	-1	0	1	1	0	0	1	0	0	0	1	0	0	0	4
3	0	-1	-1	0	1	0	0	1	0	0	0	-1	0	0	-2
4	0	0	0	-1	1	0	0	0	1	0	0	0	-1	0	-5
5	0	0	0	0	0	-1	-1	-1	-1	1	-1	1	1	1	-3

We now ask the reader to draw the graph corresponding to this system, to construct the starting artificial basis tree, and to optimize using the big-M method (see Exercise 9.14).

Note also that we could have used the slacks  $s_1$  and  $s_2$  in lieu of the artificial variables  $x_1$  and  $x_2$ , respectively in the starting basis. This use of an all-artificial start is only for illustrative purposes.

#### 9.8 NETWORK FLOWS WITH LOWER AND UPPER BOUNDS

It is simple and straightforward to make the transition from the ordinary simplex method for network flow problems to the bounded variables simplex method for network flow problems. We briefly review the essential changes required to effect such an extension to this method.

## **Getting Started and Computing the Flows**

Via standard transformations, including the method of Section 9.7, we can assume without loss of generality that the given problem is in the form:

Minimize {
$$\mathbf{cx} : \mathbf{A}^0 \mathbf{x} = \mathbf{b}, \ell \le \mathbf{x} \le \mathbf{u}$$
}

where  $\mathbf{A}^0$  is an  $(m + 1) \times n$  node-arc incidence matrix of a connected digraph, including *m* appropriate artificial arcs and a single root arc,  $\sum_i b_i = 0$ , and where  $-\infty < \ell_{ij} < u_{ij} \le \infty$  for all arcs (i, j) in the problem. Using the Phase I or the big-*M* method, all the original arcs in the problem may be set at one of their (finite) bounds for the initial basis. This uniquely determines the flow values of the *m* artificial variables, and uniquely determines the root-arc flow value as zero (why?). (Note that the artificial variables should be added with the appropriate signs so that they are all nonnegative in this solution.) Hence, we have a starting basic feasible solution. For the remaining iterations, we need not worry about the conservation of flow equations, since we will automatically enforce these equations by modifying the flow in cycles. This process will also automatically update the arc flows. However, if we are given a basic partition and we need to compute the flows, this may be done by adjusting the right-hand-side values to  $\mathbf{b} - \mathbf{N}_1 \ell_{N1} - \mathbf{N}_2 \mathbf{u}_{N2}$  (in the notation of Section 5.2) and solving the system  $\mathbf{Bx}_B = \mathbf{b} - \mathbf{N}_1 \ell_{N1} - \mathbf{N}_2 \mathbf{u}_{N2}$  (as in Section 9.5).

## Computing the Dual Variables and the $z_{ii} - c_{ii}$ values

Lower and upper bounds have no effect on the computation of the dual variables and on the computation of the  $z_{ij} - c_{ij}$  values. Note, however, that in the presence of lower and upper bounds the optimality criteria are

$$x_{ij} = u_{ij} \Longrightarrow z_{ij} - c_{ij} \ge 0$$

and

$$x_{ij} = \ell_{ij} \Longrightarrow z_{ij} - c_{ij} \le 0.$$

These are easy to check and we can readily determine whether some nonbasic variable  $x_{ii}$  should be increased or decreased if optimality is not achieved.

## **Determining the Exiting Column and Pivoting**

Once the entering column is selected, it is again an easy task to select the exiting column and to pivot. We add the entering nonbasic arc, regardless of whether the variable is increasing or decreasing, to the basis tree and determine the unique cycle formed. Then, if the entering variable is increasing, we send an amount  $\Delta$  around the cycle in the direction of the entering variable. If the entering variable is decreasing, we send an amount  $\Delta$  around the cycle against the direction of the entering variable. Figure 9.15 illustrates these two possibilities. To compute the critical value of  $\Delta$  we check those basic variables increasing as well as those decreasing and the possibility that  $x_{ij}$  may reach its other bound. If the last possibility occurs,  $x_{ij}$  remains nonbasic (at its other bound) and all basic variables along the cycle are adjusted accordingly. Otherwise, the nonbasic variable enters and some basic variable exits at one or

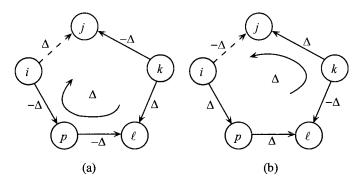


Figure 9.15. Two cases for entering are: (a)  $x_{ii}$  increasing;

(b)  $x_{ij}$  decreasing.

other of its bounds, and all variables along the cycle are adjusted accordingly. If the basis tree remains the same, the duals are unchanged. Otherwise, the duals are updated exactly as before.

# An Example of the Network Simplex Method in the Presence of Lower and Upper Bounds

Consider the network flow problem of Figure 9.16. We present, in Figure 9.17, the complete solution to this problem. We have identified a starting basic feasible solution, thus omitting Phase 1. The notation " $\overset{u}{\longrightarrow}$ " represents a nonbasic arc at value u. The exiting variable is noted by *.

Table 9.1	The Simplex	Tableau	Associated	with	the	Final	Basis i	n J	Figure
9.13.									

	Ζ	$x_{12}$	<i>x</i> ₁₃	<i>x</i> ₂₃	<i>x</i> ₂₄	$x_{32}$	<i>x</i> ₃₄	<i>x</i> ₄₁	<i>x</i> ₄	RHS
Z	1	-6	0	0	-2	-5	0	-5	0	-7
<i>x</i> ₁₃	0	1	1	0	0	0	0	-1	0	4
<i>x</i> ₂₃	0	-1	0	1	1	- 1	0	0	0	2
x ₃₄	0	0	0	0	1	0	1	-1	0	5
<i>x</i> ₄	0	0	0	0	0	0	0	0	1	0

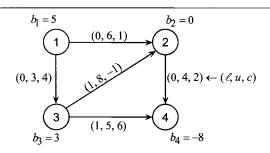


Figure 9.16. An example network with lower and upper bounds.

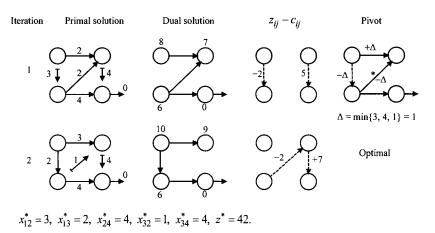


Figure 9.17. The solution to the example in Figure 9.16.

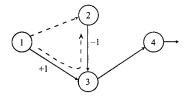
# 9.9 THE SIMPLEX TABLEAU ASSOCIATED WITH A NETWORK FLOW PROBLEM

In Section 9.4, we showed how to construct the column  $\mathbf{y}_{ij}$  for any nonbasic arc (i, j). Elsewhere, we have seen how to obtain the values of the basic variables and the  $z_{ij} - c_{ij}$  values. Thus, it is possible to construct the entire updated tableau by examining the basis subgraph at the corresponding iteration.

As an example, consider the final (optimal) basis in Figure 9.13 for the network flow problem of Example 9.1. The simplex tableau for this basis is given in Table 9.1, where  $x_4$  denotes the artificial variable at node 4. To illustrate how a particular nonbasic column is obtained, consider  $x_{12}$ . We have already indicated how  $z_{12} - c_{12} = -6$  may be computed. To produce the other entries in the column we consider the unique chain formed by adding (1, 2) to the basis subgraph. The unique chain in the basis tree is  $C = \{(1, 3), (2, 3)\}$ . To reorient this into a path from 1 to 2 we multiply column  $x_{13}$  by 1 and  $x_{23}$  by -1; thus we obtain the coefficients in the tableau. As a check, we see that

$$\mathbf{a}_{13} - \mathbf{a}_{23} = (\mathbf{e}_1 - \mathbf{e}_3) - (\mathbf{e}_2 - \mathbf{e}_3)$$
  
=  $\mathbf{e}_1 - \mathbf{e}_2 = \mathbf{a}_{12}$ 

as required:



The other columns of the simplex tableau are obtained in a similar manner.

# 9.10. LIST STRUCTURES FOR IMPLEMENTING THE NETWORK SIMPLEX ALGORITHM

In this section, we will describe an enhancement of the *augmented threaded index* (ATI) list structures for efficiently implementing the network simplex algorithm on the computer. Although simpler labeling techniques are possible, the method we describe is very efficient. In this process, we shall also introduce terminology and concepts that are now standard in network programming literature.

The main construct in any list structure scheme lies in the representation of a rooted spanning tree. The ATI method prescribes three fundamental node– length arrays that not only represent the layout of the tree, but also facilitate the efficient execution of a simplex iteration, and the updating of the primal and dual solutions and of the list structures. Additionally, three other node–length arrays obtainable from these three fundamental lists may be explicitly maintained in order to enhance the updating of the list structures. These are described later along with the simplex algorithm and the updating operations.

#### **List Structures: Definitions**

Imagine that a rooted spanning tree *T* having *m* nodes is given, where *r* is the root node, and that this tree is laid out in the convenient form depicted in Figure 9.18. The list structures described here enable the computer to "see" this tree in the form shown in the figure. The first list is the *predecessor index* list, denoted p(i), i = 1,...,m. For any node *i*, p(i) uniquely gives the node connected to node *i* on the chain from *i* to the root node. For this reason, p(i) is also referred to as the "down" node of *i*. In Figure 9.18, for example, p(1) = r, p(9) = 5, p(17) = 12, and p(27) = 23. Thus, p(i) precedes *i* or is the "parent" of *i* in the "growth" of the tree. By convention, we let  $p(r) \equiv 0$ .

Define the *level of node i* as the number of arcs in the (unique) chain connecting node *i* to the root node. Denote this by  $\ell(i)$ , i = 1,...,m. Hence,  $\ell(1) = 1$ ,  $\ell(10) = 4$ ,  $\ell(17) = 5$ , and  $\ell(i) = 6$  for nodes i = 19, 20,..., 25, that is, these nodes are all at "level" 6 with respect to the tree in Figure 9.18.

Next, let us define the *thread index* t(i) for i = 1,...,m. Imagine the process of sewing the nodes of the tree in Figure 9.18 with a needle and a thread; proceeding from bottom to top, from left to right, and finally, returning to node rafter sewing all the nodes together. The nodes might then be sewn in the order of the following list  $\tau = \{r, 1, 2, 4, 8, 14, 19, 20, 15, 5, 9, 16, 21, 22, 3, 6, 10, 11,$  $7, 12, 17, 23, 26, 27, 18, 24, 25, 13, <math>r\}$ . Formally, let us define the *subtree rooted at node i* to be that tree  $T_i$  that is obtained by disconnecting the arc connecting *i* and p(i) and which contains the node *i*. For the root node *r*, the tree  $T_r$  is the entire tree *T*. For example,  $T_8$  is obtained in Figure 9.18 by disconnecting the arc (8,4) and is the subgraph of *T* that is induced by the nodes 8, 14, 15, 19, and 20. The nodes in  $T_i$  (other than node *i*) are called the *successors* of *i*, since node *i* lies on the chains joining each of these nodes to the

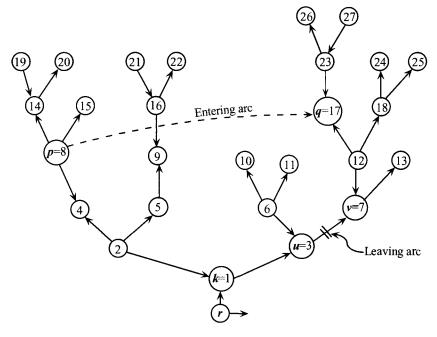


Figure 9.18. List structures for network flow programming.

root node. The *immediate successors* of *i* have node *i* as their predecessor. We now can define  $\tau$  as an ordering of the nodes such that for any node *i*, the list of its successors, that is, the nodes in the subtree rooted at *i*, follow it *consecutively* in the list. Note that the ordering of the nodes in  $\tau$  is not unique. For example, by interchanging the relative positions of nodes 2 and 3 in Figure 9.18 and following the bottom-top, left-right rule, we would have obtained another valid ordering. In any case, the ordering should be such that once a node *i* is "sewn," the next set of nodes sewn are the successors of *i*. The function t(i), also known as the *next* node of *i*, is then identified with  $\tau$  according to  $\tau \equiv \{r, t(r), t(t(r)) = t^2(r), t^3(r), \dots, t^{m-1}(r), t^m(r) \equiv r\}$ , where  $t^k(r)$  composes  $t(\cdot)$  with itself *k* times, 1  $\leq k \leq m$ . Hence,  $t(r) = 1, t(1) = 2, t(2) = 4, \dots, t(24) = 25, t(25) = 13, and t(13) = r$ . Note that the nodes in  $T_i$  are readily obtained using the lists  $t(\cdot)$  and  $\ell(\cdot)$ . Namely,  $T_i$  is comprised of nodes  $t^0(i) \equiv i, t(i), t^2(i), \dots, t^k(i)$ , where *k* is the largest positive integer such that  $\ell[t^j(i)] > \ell(i)$  for  $j = 1, \dots, k$ , if it exists, and is zero otherwise.

For convenience, a *reverse thread index*  $t_R(\cdot)$  is also sometimes maintained, where  $t_R(i) = j$  if and only if t(j) = i. By way of terminology, the nodes that come before node *i* in the list  $\tau$  are called its *antecedents*, and the *preorder distance* of  $i \neq r$  is its rank or position in the list  $\tau$ . The traversal of the tree following the thread index is called a *preorder traversal*, and a traversal following the reverse thread is called a *postorder traversal*. Additionally, another useful list both conceptually as well as computationally is f(i), the *final* of node *i* for i = 1,...,m. Given that  $T_i$  is comprised of the nodes  $t^0(i) = i,...,t^k(i)$ ,  $k \ge 0$ , the node  $f(i) \equiv t^k(i)$  is the final node threaded in  $T_i$ . Loosely speaking, f(i) is the "final or last successor" of *i* in the list  $\tau$ . Note that if *i* is an end node, then  $T_i \equiv i$  and  $f(i) \equiv i$ . Let us also denote another list n(i) as the number of nodes in  $T_i$ , i = 1,...,m. Thus,  $f(i) = t^{\lfloor n(i)-1 \rfloor}(i)$ . In Figure 9.18, for example, f(8) = 15, n(8) = 5, f(9) = 22, n(9) = 4, f(7) = 13, n(7) = 10, f(21) = 21, n(21) = 1, f(r) = 13, and n(r) = 28.

#### Initialization

The foregoing lists are readily constructed for the all artificial basis in which the tree is comprised of arcs connecting each node and the root node. For this tree, we have p(i) = r for all  $i \neq r$  and  $p(r) \equiv 0$ ,  $\ell(i) = 1$  for all  $i \neq r$ , and  $\ell(r) = 0$ , t(r) = 1, t(1) = 2, t(2) = 3,...,t(m-1) = r (assuming that node "m" is the root r). Also, f(i) = i and n(i) = 1 for all  $i \neq r$ , while f(r) = m - 1 and n(r) = m.

On the other hand, if a certain advanced basis is available, then these lists may be initialized as follows. (Use the example of Figure 9.18 while reading this procedure.) Pick some node as the root node r. Let S(r) be the immediate successors of r determined by finding the basic arcs incident at r. Then, p(i) = rand  $\ell(i) = 1$  for all  $i \in S(r)$ . Pick some node  $j \in S(r)$ , put t(r) = j, and remove j from S(r). Similarly, construct S(j) as the set of all nodes other than node r that are adjacent to node j for some basic arc. Assume that  $S(j) \neq \emptyset$ . Then p(i) = jand  $\ell(i) = \ell(j) + 1$  for all  $i \in S(j)$ . Pick some node  $k \in S(j)$ , put t(j) = k, and remove k from S (i). Continue in this manner until some node e is reached for which  $S(e) = \emptyset$ . Hence, e is an end node of the basis tree T. In this case, follow the predecessor index to come down the tree until a node q is reached for which  $S(q) \neq \emptyset$ . In this event, pick some  $\ell \in S(q)$ , put  $t(e) = \ell$ , and remove  $\ell$  from S(q). While coming down the tree, each node *i* that is crossed over downwards, including node e itself, gets node e as its final successor node f(i). Also, the number of new nodes labeled between threading *i* and giving node *i* its  $f(\cdot)$ value yields n(i). The process can now be continued by constructing  $S(\ell)$  and proceeding "up" the tree again. The procedure stops at the point when following the chain down from some end e, it reaches node r and finds  $S(r) = \emptyset$ , whereupon, in particular, among other labels, it sets f(r) = e and t(e) = r.

## **Simplex Operations**

Observe that each arc in the problem is uniquely identified with some node via its predecessor index. That is, for each node  $i \neq r$ , there is an associated, uniquely identified arc connecting i and p(i). This arc may be [i, p(i)] or [p(i), i]. Hence, a node-length array ORIENT( $\cdot$ ) may be carried to record the orientation of the basic arcs, having a + 1 in one case and a - 1 in the other case, respectively. For example, for node 20, the associated arc is  $[p(20), 20] \equiv (14, 20)$ 

and ORIENT(20) = -1, while for node 8, the associated arc is [8, p(8)] = (8, 4)and ORIENT(8) = 1. Consequently, the basic arc flow vector can be stored in a node-length array FLOW(·), where FLOW(*i*) is the flow on the arc connecting *i* and p(i). Let DUAL(*i*) represent the dual variable associated with node *i*. The arrays DUAL(·) and FLOW(·) are readily initialized via a preorder traversal and a postorder traversal, respectively. For example, in Figure 9.18, the dual values may be determined in the order of the nodes *r*, 1, 2, 4, 8, 14, 19, 20, 15,... as they appear in  $\tau$ , based on the arc connecting each node *i* and its predecessor p(i), since the dual of p(i) is already computed for each *i* in this order. Similarly, the flows may be computed by following the nodes *i* in the reverse thread order 13, 25, 24, 18, 27, 26, 23, 17, 12,..., and determining the flow on the arc connecting *i* and p(i). This is based on the nodal balance equation for node *i* in this order, since the flow on at most one incident arc is unknown in each case.

Suppose that by following the usual pricing scheme, we determine an entering arc (p, q). The basis equivalent chain may be traced by coming down from p and q following the predecessor index list  $p(\cdot)$  until a first intersection point k is reached. Note that node k may be p or q itself. Hence, if  $\ell(p) \ge \ell(q)$ , say, then we can come down from p until we reach the level of q, from where it is known whether or not  $k \equiv q$ . If not, then we can come down simultaneously one level at a time along the two chains until they intersect. While doing this, a minimum ratio test can be conducted simultaneously (how?), so that the leaving arc is known once the basis equivalent chain has been traced. Let the leaving arc connect nodes u and v, where u = p(v) (see Figure 9.18). Note that the actual leaving arc may be (u, v) or (v, u). When the leaving arc is disconnected from T, the tree not containing the root is the subtree  $T_v$ . Let us also assume that q is the leading node in  $T_v$ —the entering arc may actually be (p, q) or (q, p).

## **Updating Operations**

The flows are updated as usual on the basis equivalent chain by tracing down from p and q to k after determining the flow change  $\Delta$ . The predecessor index  $p(\cdot)$  changes only on the  $q \rightarrow v$  chain, also known as the *stem*, simply reversing or inverting on this chain with p(q) = p. Hence, in Figure 9.18, we get p(v) = 12, p(12) = 17, and p(17) = 8, with p(i) as before, otherwise. Accordingly, the tree arcs that are associated with the nodes on the stem  $q \rightarrow v$  through the predecessor index change in this reversal process, and so the ORIENT( $\cdot$ ) and FLOW( $\cdot$ ) vectors should be appropriately updated. For example, FLOW(12) now corresponds to the flow on arc (12, 17) and ORIENT(12) = 1. The dual values in  $T - T_v$  remain the same, while the dual values in  $T_v$  all increase by  $\delta_{pq} = z_{pq} - c_{pq}$  if (p, q) is the entering arc, and decrease by  $\delta_{qp} = z_{qp} - c_{qp}$  if (q, p) is the entering arc. Hence, the dual values can be updated by following the thread index from v to f(v). (Notice how n (v) helps in this respect.) Finally, we need to update  $t(\cdot)$ ,  $\ell(\cdot)$ ,  $f(\cdot)$ , and  $n(\cdot)$ . This is done by a **grafting process.** Notice that  $T_v$  is, as if it were, rooted at node v, while  $T'_r \equiv T - T_v$  is rooted at r. Suppose that we reroot  $T_v$  at q to get  $T_q$ , that is, we obtain the list structures for the new tree  $T_q$ , and similarly, obtain the list structures for  $T'_r$ . Then we can simply graft  $T_q$  onto  $T'_r$  by connecting p and q to obtain the new tree. In this process, let x = f(p) and y = t(x) in  $T'_r$ , and let z = f(q) in  $T_q$ . In Figure 9.18, x = 15, y = 5, and, say, z = 13. Then, because  $T_q$  is a part of  $T_p$  in the new tree, we set t(x) = q and t(z) = y. Figure 9.19a illustrates this grafting process. Also, the levels of the nodes in  $T_q$  after grafting will all increase by one plus the level of p in  $T'_r$ . Furthermore, p and all nodes not in  $T_p$  that had the final of node p as their last successor in  $T'_r$  will now have z = f(q) as their last successor. Letting  $\gamma = p(t[f(p)])$  in  $T'_r$ , these nodes are on the chain from p to  $\gamma$ , not including  $\gamma$  if  $\gamma \neq 0$ , and on the chain from p to r, otherwise. In Figure 9.18, we have  $\gamma = p[t(15)] = p(5) = 2$ , and so, after grafting, we will have f(8) = f(4) = 13.

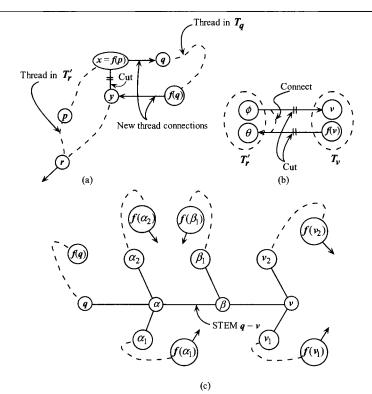


Figure 9.19. Updating process for the list structures. (a) Grafting. (b) Updating  $T'_r$ . (c) Rerooting  $T_v$  at q.

Similarly, the  $n(\cdot)$ -values for each node on the chain from p to r in  $T'_r$  (inclusive) will increase by the number of nodes in  $T_q$ . Hence, the principal task in the grafting process is to update  $T'_r$  and to reroot  $T_v$  at q.

# Updating $T'_r$

The  $p(\cdot)$  and  $\ell(\cdot)$  values remain the same. For the thread index, because the arc (u, v) is disconnected, the thread entering  $T_v$  and the thread leaving  $T_v$  to reenter  $T'_r$  need to be cut and reconnected as shown in Figure 9.19b. Let  $\phi$  and  $\theta$  be such that  $\phi = t_R(v)$  (that is,  $t(\phi) = v$ ) and  $\theta = t[f(v)]$ . Then we put  $t(\phi) = \theta$  in  $T'_r$ . The  $n(\cdot)$ -values of the nodes on the chain from u to r (inclusive) will fall by n(v). For updating  $f(\cdot)$  in  $T'_r$ , note that all the nodes that have f(v) as their final node will get the new f(u) as their final node. With respect to the previous indices, we find  $\gamma = p[t(f(v))]$ , set  $\delta = f(u)$  if  $f(u) \notin T_v$ , and let  $\delta = t_R(v)$ , otherwise. In Figure 9.18, f(v) = 13, t(13) = r, p(r) = 0, and  $\delta = t_R(v) = 11$ . If  $\gamma = 0$ , as it is here, then we put  $f(i) = \delta$  for all i in the chain from u to r inclusive. Hence, we would have f(3) = f(1) = f(r) = 11 in the example. Otherwise, if  $\gamma \neq 0$ , the f(i) values change for i on the chain from u to  $\gamma$ , not including  $\gamma$ , and become the same as  $\delta$ .

## Rerooting $T_{\nu}$ at q

To begin with, consider the stem  $q \rightarrow v$ . Without loss of generality, for clarity in exposition, we shall discuss this step with respect to Figure 9.19c. (Several of the following steps can be made more efficient by a simultaneous processing. A different scheme using the reverse thread function is also possible.)

If  $v \equiv q$ , the updating is vacuous. Hence, suppose that  $v \neq q$ . For each node distinct from q in the stem, find its immediate successors not belonging to the stem. For example, consider node  $\alpha$  in Figure 9.19c. Noting that  $T_v$  is currently rooted at v,  $t(\alpha)$  is either q,  $\alpha_1$ , or  $\alpha_2$ . Say,  $t(\alpha) = \alpha_1$ . Then  $t[f(\alpha_1)]$  is either q or  $\alpha_2$ , say, q. Hence,  $t[f(q)] = \alpha_2$ . But then the level of  $t[f(\alpha_2)]$  is less than the level of  $\alpha$  and we know that we have found all the immediate successors of  $\alpha$  as the nodes  $\alpha_1, q$ , and  $\alpha_2$ .

Next, update  $t(\cdot)$  as follows. Leave the  $t(\cdot)$ -values unchanged for nodes *i* in the current subtree rooted at *q*, except put  $t[f(q)] = \alpha$ . Now, put  $t(\alpha) = \alpha_1$ , and leave t(i) the same for nodes *i* in the subtree rooted at  $\alpha_1$ , except put  $t[f(\alpha_1)] = \alpha_2$ . Again, leave t(i) the same in the subtree rooted at  $\alpha_2$ , except put  $t[f(\alpha_2)] = \beta$ . (Notice how the use of  $n(\cdot)$  makes this process efficient.) Hence, we essentially tie up the loose thread ends shown in Figure 9.19c until finally, we put  $t[f(v_2)] = q$ .

The levels  $\ell(\cdot)$  of the nodes that are shown explicitly in Figure 9.19c are obviously available. The levels of the other nodes in subtrees rooted at the nodes q,  $\alpha_1$ ,  $\alpha_2$ ,  $\beta_1$ ,  $v_1$ , and  $v_2$  change by the same amounts as the levels of these corresponding nodes.

As far as  $f(\cdot)$  and  $n(\cdot)$  are concerned, these stay the same for nodes that are not on the stem. For nodes *i* on the stem, we have  $f(i) \equiv f(v_2)$ . Also,  $n(v) = 1 + n(v_1) + n(v_2)$ ,  $n(\beta) = 1 + n(\beta_1) + n(v)$ ,  $n(\alpha) = 1 + n(\alpha_1) + n(\alpha_2) + n(\beta)$ , and n(q) equals the total number of nodes in  $T_v$  (the old n(v)).

In conclusion, we mention one important expedient. Note that instead of the foregoing grafting procedure, we could alternatively have left  $T_v$  rooted at v, rerooted  $T'_r$  at p to get  $T_p$ , and then grafted  $T_p$  onto  $T_v$  by connecting p and q. Then node v would have become the new root node. This process can be done exactly as previously. The tree that is rerooted at p or q is called the *upper tree*, while the other is called the *lower tree*. The decision as to which tree to make the upper tree depends on the ease with which the rerooting of the "upper" tree can be effected. Since this effort is directly related to the length of the stem, the tree having the shorter stem q-v or p-r may be chosen as the upper tree.

# 9.11 DEGENERACY, CYCLING, AND STALLING

In the absence of degeneracy, the network simplex algorithm converges in a finite number of iterations as in Chapter 3. (By degeneracy, we mean a basic arc other than the root arc has a zero flow value; the root arc flow is zero for *all feasible solutions*) However, simple examples (see Exercise 9.50) have been constructed that show that the network simplex algorithm can cycle, that is, infinitely loop through a sequence of degenerate pivots. Hence, cycling prevention rules need to be employed. It turns out that a special lexicographic type of rule for the network simplex algorithm is not only easy to implement with no significant overheads, but is *computationally* beneficial for highly degenerate problems as, for example, the linear assignment problem.

The prescribed cycling prevention rule is based on maintaining what are known as strongly feasible bases. A strongly feasible (basis) tree (SFT) for Problem (9.1) (including the root arc) is a feasible rooted spanning tree in which all degenerate arcs (if any) are pointing toward the root A directed arc (i, j) is said to be "pointing toward the root" if j = p(i), that is, if j lies on the chain from i to the root node r. It is instructive to identify the connection between strongly feasible and "lexicographically positive" bases of Chapter 4. The *i*th row of  $\mathbf{B}^{-1}$ is given as the solution  $\mathbf{R}_i$  to the system  $\mathbf{R}_i \mathbf{B} = \mathbf{e}_i^t$ . Observe that this is similar to the system " $\mathbf{wB} = \mathbf{c}_B$ ." Hence,  $\mathbf{R}_i$  may be found by giving the *i*th basic arc a cost of 1, the other arcs a cost of zero, and computing the dual variables. If the *i*th arc is a root arc, then  $\mathbf{R}_i$  has all ones (why?). If the *i*th arc is not a root arc, then from Section 9.5, the component of  $\mathbf{R}_i$  corresponding to node j is zero if the *i*th arc does not lie on the chain from j to the root. Otherwise, it is +1 if the *i*th arc is pointing toward the root, and is -1 if the *i*th arc is pointing away from the root. In particular, for a basis corresponding to a strongly feasible tree, the row of  $\mathbf{B}^{-1}$  corresponding to a degenerate arc has all components equal to 0 or 1. In fact, the foregoing argument shows that a basis **B** has lexicographic positive rows in  $[\mathbf{B}^{-1}\mathbf{b}, \mathbf{B}^{-1}]$  if and only if it corresponds to a strongly feasible tree (why?). Hence, from Chapter 4 we are guaranteed finiteness if we maintain strongly feasible trees.

#### **Obtaining an Initial Strongly Feasible Basis**

If an all-artificial starting basis is used, then by simply defining the artificial arc connected to a transshipment node as being directed toward the (dummy (m + m)1)st) root node, we will have a strongly feasible starting basis. On the other hand, if some advanced starting basis is given, then consider the spanning graph formed by the arcs having positive flows and let some node be designated as the root node. This graph is a spanning forest. If it is connected, then it is a strongly feasible tree. Otherwise, one at a time, connect a component tree not containing the root node to the one containing the root node, using any arc in the problem that is pointing from a node in the former tree to one in the latter tree. Such an arc must of course be degenerate. Notice that if at any stage there are no arcs pointing from the set  $X = \{i : node i \text{ is not as yet connected to the root}\}$  to the complement set  $\overline{X}$ , then the problem is separable over the node sets X and  $\overline{X}$ . This follows because we must have  $\sum_{i \in X} b_i = \sum_{i \in \overline{X}} b_i = 0$ , and the flow on any arc from a node in  $\overline{X}$  to a node in X must be zero for all feasible solutions (why?). Hence, we may solve these separable problems independently. Note that we already have a strongly feasible tree for the node set  $\overline{X}$ . Alternatively, we can connect any node in X to the root node via a degenerate artificial arc and continue this process.

#### **Maintaining Strongly Feasible Trees**

Given a strongly feasible basis tree at the beginning of an iteration, and given an entering arc (p, q), the following simple rule for selecting a leaving variable arc (u, v) ensures that we maintain a strongly feasible tree. Trace the basis equivalent chain by tracing the unique chains from p and q to the root node r until they intersect at some common node k. Figure 9.20a depicts the situation generically. Note that k can coincide with p and/or r or with q and/or r. Define the cycle C(e) created as having the orientation of the flow along (p, q) and commencing at node k, proceeding first along the  $k \rightarrow p$  chain, then including arc (p, q), and finally proceeding along the  $q \rightarrow k$  chain. Determine the exiting variable in C(e), breaking ties (if any) by selecting the *last* blocking arc in C(e). For example, in Figure 9.20b, when (4,7) enters, we have p = 4, q = 7, and k = 5, and of the blocking arcs (4, 3) and (6, 7), we select (6, 7) as the leaving variable arc.

It is easy to see following Figure 9.20a that this rule maintains strongly feasible bases. Note that any degenerate arc not involved in the cycle C(e) is still

pointing toward the root after the pivot, irrespective of the choice for the leaving variable (why?). Observe that the pivot is degenerate if and only if there exists a degenerate arc on the chain  $k \rightarrow p$ . In such a case, since the last degenerate arc on the chain  $k \rightarrow p$  leaves the basis, the other degenerate arcs on  $k \rightarrow p$  are still pointing toward the root, as are arcs (p, q) and any degenerate arcs that may have existed on the chain  $q \rightarrow k$ . If the pivot is nondegenerate, then there are no degenerate arcs on the chain  $k \rightarrow p$ . Moreover, any old degenerate arc on the chain  $q \rightarrow k$  will now have a positive flow. Hence, we only need to examine the orientation of any new degenerate arcs created, which must correspond to alternative blocking arcs. Because the last blocking arc in C(e) has been selected to leave the basis, the other blocking arcs are pointing toward the root after the pivot, and so we maintain a strongly feasible tree.

In Chapter 4, it was proven that the foregoing algorithm will converge finitely. However, a more direct argument based on the network simplex algorithm is instructive. Note that it is sufficient to show that the algorithm cannot cycle (why?). Consider a degenerate pivot in which (p, q) enters with  $\delta_{pq} = z_{pq} - c_{pq} > 0$ . The leaving variable arc (u, v) must lie on the chain  $k \rightarrow p$ . Hence, p is the leading node in the subtree  $T_1$  that is obtained when (u, v) is disconnected from the current tree and that does not contain the root node. Consequently, the dual values of the nodes in  $T_1$  fall by  $\delta_{pq}$ , while the dual values of the nodes in  $T - T_1$  remain the same. Therefore, in a sequence of degenerate pivots, the sum of the dual variables, for example, provides a strictly (decreasing) monotone function that guarantees that a basis tree cannot repeat. This establishes the finite convergence of the network simplex algorithm. Note that as in Chapter 4, the vector  $(\mathbf{c}_B \mathbf{B}^{-1} \mathbf{b}, \mathbf{c}_B \mathbf{B}^{-1})$  is lexicographically decreasing over all iterations (why?).

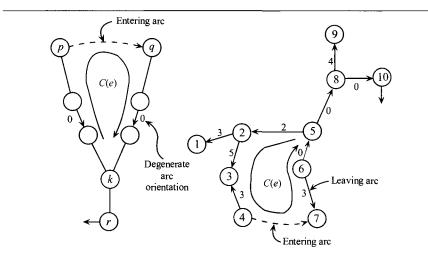


Figure 9.20. Maintaining strongly feasible trees. (a) Generic situation. (b) An example.

491

This cycling prevention rule is readily extended to the bounded variables network simplex algorithm. A *strongly feasible basis tree* may be defined here as one in which the basic arcs that are degenerate at their lower bounds are pointing toward the root and those basic and degenerate at their upper bounds are pointing away from the root. Then, the same leaving variable rule (which includes the case of the entering arc blocking itself) maintains strong feasibility and guarantees finite convergence. We leave the details to the reader in Exercise 9.38.

#### **Stalling and its Prevention**

Although the foregoing technique guarantees finite convergence, it is still entirely possible that the algorithm may *stall* at an extreme point, that is, go through a number of consecutive degenerate pivots that, although finite, is exponential in m and n. For example, if  $\mathbf{b} \equiv \mathbf{0}$  in Problem (9.1), then all possible bases represent the same extreme point, namely, the origin, and there may be an exponential number of such bases that one may enumerate before terminating with  $z_{ij} - c_{ij} \leq 0$  for all nonbasic variables. In fact, there exist examples exhibiting this phenomenon (see the Notes and References section). In any case, it seems desirable to devise a rule that would guarantee that the number of consecutive degenerate pivots is bounded above by a polynomial in m and n.

As seen in Chapter 4, a key to preventing stalling is to keep the length as well as the number of stages small. Recall that a stage is a sequence of degenerate pivots in which no nonbasic variable remains enterable throughout and no strict subset of this sequence has the same property. The length of a stage may be controlled by adopting an appropriate "affirmative action" rule for selecting an entering variable. For example, the Least Recently Considered (LRC) variable choice rule discussed in Chapter 4 guarantees that the number of pivots in a stage is no more than n. It turns out that independent of the rule for choosing an entering variable, if we maintain strongly feasible basis trees as previously, then the number of stages in a sequence of consecutive degenerate pivots is no more than the number of degenerate basic variables at the current extreme point. Hence, the number of stages in a sequence of degenerate pivots is bounded above by m, so that the number of consecutive degenerate pivots using strongly feasible bases in conjunction with the LRC entering rule, for example, is bounded above by the polynomial mn. This underscores the relevance of maintaining strongly feasible bases.

To establish the preceding bound on the number of stages, let  $T_0, T_1, ..., T_M$ be the basis trees in a sequence of consecutive degenerate pivots such that either optimality is recognized at  $T_M$  or the pivot executed on  $T_M$  is nondegenerate. Notice that the nondegenerate basic arcs are common in all of the trees  $T_0$ ,  $T_1, ..., T_M$  (why?). Consider the spanning graph formed by these nondegenerate basic arcs. Let this graph have (tree) components  $G_1, G_2, ..., G_P$ , where  $P \le m$ . In each of the trees  $T_0, ..., T_M$ , these components  $G_1, ..., G_P$  are connected to each other via some P - 1 degenerate arcs. In particular, let  $T_M$  be as shown in Figure 9.21, with the root node  $r \in G_1$ . Let  $L \le P - 1$  be the maximum number of degenerate arcs in the chain from any node to the root node in  $T_M$ . Observe that P = 7 and L = 3 in Figure 9.21. We shall show that the number of stages in the sequence  $T_0, ..., T_M$  is no more than L, and hence no more than m - 1.

Toward this end, let us make certain observations. First, since  $T_0,...,T_M$  are strongly feasible and the pivots in this sequence are degenerate, the dual variable of each node is nonincreasing in this sequence and the sum is strictly decreasing. Second, since the leaving arc is degenerate in each pivot, the dual variables of the nodes in each subgraph  $G_i$  either remain the same or all strictly decrease by the same amount for i = 1,...,P in each pivot. Third, denoting  $\overline{\mathbf{w}}$  as the dual values in  $T_M$ , we have that  $w_i = \overline{w_i}$ , for all  $i \in G_1$  in each of the trees  $T_0,...,T_M$ , since the arcs in  $G_1$  are basic in all these trees. Fourth, from the first point above, as long as the dual values of the nodes in any subgraph are not equal to their values in  $\overline{\mathbf{w}}$ , they are strictly greater than these values.

By contradiction, suppose that the procedure goes through more than L stages. Consider a subgraph  $G_k$  at the first "level" in  $T_M$ . By the "level" of a subgraph we will mean the number of degenerate arcs in a chain in  $T_M$  connecting any node in this subgraph to the root node. Suppose that for some tree  $T_j, j \in \{0, ..., M-1\}$ , the dual values  $w_i$  of nodes  $i \in G_k$  are strictly greater than  $\overline{w}_i$ . In particular, let (p, q) be the degenerate arc connecting  $G_k$  to  $G_1$  in  $T_M$ . Then, in the tree  $T_j$  we have  $w_p - w_q - c_{pq} = w_p - \overline{w}_q - c_{pq} > \overline{w}_p - \overline{w}_q - c_{pq} = 0$ 

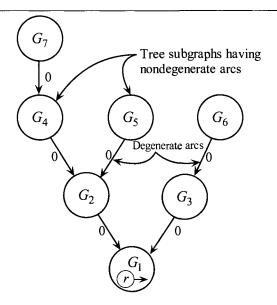


Figure 9.21. Final tree  $T_M$  in a sequence of degenerate pivots.

(why?). As long as the dual values in  $G_k$  are not equal to those in  $\overline{\mathbf{w}}$ , arc (p, q) remains enterable and a stage persists. By the time the first stage is over within the sequence  $T_0, ..., T_M$ , we will have  $w_i = \overline{w}_i$  for all  $i \in G_k$ . This equality holds in every tree after this stage.

Inductively, assume that the procedure has gone through some  $\ell \ge 1$ stages and the dual values of nodes in subgraphs at levels  $\ell$  or lower are all at their corresponding values in  $\overline{\mathbf{w}}$ . Consider a subgraph  $G_k$  at level  $(\ell + 1)$  and let (p, q) be the first degenerate arc encountered in the chain from any node in  $G_k$ to the root node. If  $w_i > \overline{w}_i$  for  $i \in G_k$  in any tree following stage  $\ell$ , then as before, in this tree we have  $w_p - w_q - c_{pq} = w_p - \overline{w}_q - c_{pq} > \overline{w}_p - \overline{w}_q - c_{pq} = 0$ so that arc (p, q) is enterable. As long as the dual values in  $G_k$  are not fixed at their corresponding values in  $\overline{\mathbf{w}}$ , (p, q) remains enterable and stage  $(\ell + 1)$  persists. When stage  $(\ell + 1)$  is completed within the sequence  $T_0,...,T_M$ , the dual values of nodes in subgraphs at level  $(\ell + 1)$  are all at their values in  $\overline{\mathbf{w}}$ . Consequently, the number of stages in the sequence  $T_0,...,T_M$ , cannot be more than L. This establishes the required result.

#### Another Useful Entering Variable Choice Rule that Prevents Stalling

Besides the partial pricing rule for selecting an entering variable described in Chapter 3 and the LRC rule described in this chapter, there is another competitive entering variable selection rule that is well suited to how data are customarily stored. Suppose that the arcs in the problems are stored in a one-dimensional array with arcs having node 1 as their from-node appearing first, then arcs having node 2 as their from-node, and so on. Consider the following rule. Suppose that an arc having node j at its from-node has just entered. (Assume j = 1 to initialize.) Then the next entering variable is chosen as the *best* enterable arc with node j again as its from-node, and if none exists, then the *best* enterable arc having node j + 1 as its from-node, and so on, considering arcs having nodes j + 2,..., m, 1, 2,..., and node j - 1 as their from-node, in this order. Then, we show that the maximum number of consecutive degenerate pivots using strongly feasible basis trees is no more than mL, which is less than  $m^2$ .

Note that the use of strongly feasible basis trees ensures that the number of stages in a sequence of degenerate pivots is no more than L, independent of the rule for choosing an entering variable. To show that the length of a stage is no more than m, consider a tree  $T_j$  in the sequence  $T_0,...,T_{M-1}$  that leads to a degenerate pivot. Let **w** be the dual values in  $T_j$ . Suppose that arc (p, q) enters, say, where  $p \in G_k$ . Referring to Figure 9.21 (assuming that this represents tree  $T_j$  and not  $T_M$ ), note that the pivot will be degenerate if and only if q does not lie in  $G_k$  or in its "successors," that is, if and only if the basis equivalent chain includes the degenerate arc (u, v), which is defined as the first degenerate arc encountered by tracing from any node in  $G_k$  to the root node. Moreover, by the rule for breaking ties for the leaving variable (see Figure 9.20a), the arc (u, v) must be the leaving variable arc. Consequently, if (p, q) enters degenerately, then the dual values of nodes in  $G_k$  and its successors reduce by  $\delta_{pq} = z_{pq} - c_{pq} > 0$ , while those of the other nodes remain the same. Let these revised dual variables in  $T_{j+1}$  be called w'. Because the set of nodes in  $G_k$  or in its successors have been unaffected by the pivot, for any node  $\ell$  not in this set, we have  $w'_p - w'_\ell - c_{p\ell} = (w_p - \delta_{pq}) - w_\ell - c_{p\ell} = (w_p - w_\ell - c_{p\ell}) - \delta_{pq} \le 0$  since  $\delta_{pq}$  was the most positive  $z_{pt} - c_{pt}$  value among all arcs of the type (p, t). If some arc having node p as its from-node is now enterable, the resulting pivot must be nondegenerate. Consequently, if the next pivot is degenerate, the from-node cannot be node p, which means that in a sequence of degenerate pivots the length of a stage is  $\leq m$ . This establishes the required bound. In Exercise 9.49 we ask the reader to consider another variation of this rule.

#### 9.12 GENERALIZED NETWORK PROBLEMS

Consider a linear programming problem of the form:

$$\begin{array}{rcl} \text{Minimize} & \mathbf{cx} \\ \text{subject to} & \mathbf{Ax} &= \mathbf{b} \\ & \mathbf{x} &\geq \mathbf{0}, \end{array}$$

where the matrix **A** is  $m \times n$  of rank *m* and where each column  $\mathbf{a}_j$  of **A** has at most two nonzero entries. Then one may conceptualize the constraints  $\mathbf{Ax} = \mathbf{b}$  as a set of generalized nodal flow balance equations on a graph  $G(\mathcal{A}_i, \mathcal{A})$  that is constructed as follows. Let  $\mathcal{A}$  be the set of *m* nodes  $\{1, ..., m\}$ , with node *i* being associated with the *i*th row of **A**. For each column  $\mathbf{a}_j$  of **A** having two nonzero entries, occurring, say, in rows *p* and *q*, construct an undirected link  $L_j$  between nodes *p* and *q*. For each column  $\mathbf{a}_j$  of **A** having a single nonzero entry, occurring, say, in row *p*, construct an undirected link  $L_j$  incident at node *p*. Let  $\mathcal{A}$  denote the set of these links, and let  $x_j$  denote the flow associated with link  $L_j$ . Additionally, for each node *p*, examine the links that are incident at *p* and associate with each such link  $L_j$  at the point of incidence at *p* a multiplier equal to the coefficient in column  $\mathbf{a}_j$  and row *p*. Then the nodal balance equations assert that at each node *p*, the sum of the weighted flows on the incident links, where the weights equal the corresponding incident multipliers, must equal  $b_p$ . Because of this interpretation of modified flows, this type of problem is called a

generalized network or a network flow with gains problem. Problems of this type are used to model a variety of situations involving a gain or loss in flow or the transformation of one type of product to another in a network-based system. (See Exercises 9.54 - 9.55.)

As an illustration, consider the following example problem:

The corresponding graph  $G(1, 1, \infty)$  is shown in Figure 9.22a along with the multipliers associated with the seven links.

Consider the subgraph  $G_B(1/1, N_B)$  of  $G(1/1, N_C)$  shown in Figure 9.22b, where the quantity  $b_i$  is shown against each node *i*, for i = 1, ..., 5. Suppose that the flows are permitted to be positive only on the links shown in Figure 9.22b, that is, the flows  $x_6$  and  $x_7$  are restricted to zeros. Then at node 1, we have  $2x_1 = 6$  or  $x_1 = 3$ ; at node 2, we must therefore have  $3x_2 - x_1 = 0$  or  $x_2 = x_1/3 = 1$ . Notice how the structure of the rooted tree is used to compute these values, as in the network simplex method. Similarly, treating the second component in Figure 9.22b as a tree for a fixed value of  $x_3$ , we must have at node 3 that  $2x_4 = 8 - x_3$  or  $x_4 = 4 - (x_3/2)$ ; we must have at node 4 that  $2x_5 = 8 - 3x_3$  or  $x_5 = 4 - (3/2)x_3$ , and we must have at node 5 that  $x_4 - x_5 = 2$ . Substituting for  $x_4$  and  $x_5$  in terms of  $x_3$  into this last equation gives  $x_3 = 2$ , from which we obtain  $x_4 = 3$  and  $x_5 = 1$ . Hence, this solution, which is feasible and is uniquely obtained when  $x_6$  and  $x_7$  are fixed at zero, is a *basic* feasible solution (why?). Notice how this directly generalizes the network simplex technique for solving the system  $\mathbf{Bx}_B = \mathbf{b}$ .

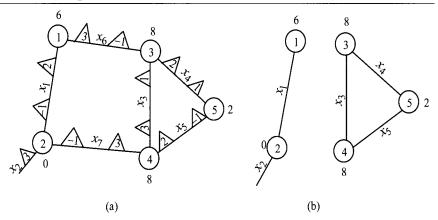


Figure 9.22. Example of a generalized network. (a) Network. (b) Basis.

This example illustrates the following general characterization of a basis of A. Let B be any basis of A. Corresponding to B, construct a spanning sub-

graph  $G_B(./, \mathscr{A}_B)$  of  $G(./, \mathscr{A})$  as follows. Let  $\mathscr{A}$  be the set of nodes 1,..., m, and let  $\mathscr{A}_B$  be the set of links corresponding to the columns of **B**. Let  $G_{Bi}(./i, \mathscr{A}_{Bi})$ , i = 1,..., r, be the  $r \ge 1$  components of  $G_B$ . Then, as we show next, each component  $G_{Bi}$ , i = 1,...,r, is either a rooted tree or is a one-tree. Such a graph  $G_B$  is called a *pseudorooted spanning forest*. Note that r = 2 in the example, and that one component is a rooted tree, while the other component is a one-tree.

To establish the foregoing claim, let  $m_i = | \cdot i_i |$  be the number of nodes in component *i* for i = 1,..., r. Note that since  $G_{Bi}$  is connected, we have from Property 3 of tree graphs that  $| \cdot \gamma_{Bi} | \ge (m_i - 1)$  for i = 1,..., r. Suppose that for some *i*, we have  $| \cdot \gamma_{Bi} | = (m_i - 1)$ , so that  $G_{Bi}$  is a tree graph. Consider the  $m_i$ rows of **B** corresponding to the nodes in  $| \cdot i_i |$ . Observe that these rows have nonzero entries only in the  $(m_i - 1)$  columns corresponding to the links in  $\cdot \gamma_{Bi}$ , and so, these rows cannot be linearly independent, a contradiction to the fact that **B** is a basis. Consequently, we must have  $| \cdot \gamma_{Bi} | \ge m_i$  for i = 1,...,r. However,  $\sum_{i=1}^r m_i = m$  and  $\sum_{i=1}^r | \cdot \gamma_{Bi} | = m$ , the total number of basic columns. Hence, we must have  $| \cdot \gamma_{Bi} | = m_i$  for each i = 1,...,r. By our equivalent characterizations of tree graphs in Section 9.1, it then follows that each component, which is a connected graph on some  $m_i$  nodes and having  $m_i$  links, must either be a rooted tree graph or a one-tree graph.

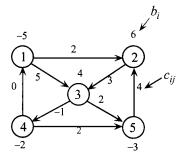
As a result of this characterization, any basis **B** of **A** can be arranged into r diagonal blocks  $\mathbf{B}_1, ..., \mathbf{B}_r$ , with  $\mathbf{B}_i$  representing the square (generalized) incidence matrix of component  $G_{Bi}$  for i = 1, ..., r. Hence, the various operations associated with the simplex method, including the computation of dual variables, the generation of an updated column, and the pivot and update operations, can now be specialized to exploit this characterization and be performed essentially on the graph itself.

For example, in order to solve the system  $\mathbf{wB} = \mathbf{c}_B$  for the basis illustrated in Figure 9.22b, we may compute  $(w_1, w_2)$  from the first component of the basis graph and compute  $(w_3, w_4, w_5)$  from the second component by directly generalizing the network simplex technique using the appropriate link multipliers. This yields  $3w_2 = 1$  from the root arc incident at node 2 or  $w_2 = 1/3$ , and from link (1, 2) we get  $2w_1 - w_2 = 3$  or  $w_1 = 3/2 + w_2/2 = 5/3$ . Similarly, from the second component, for a fixed value of  $w_3$ , say, we obtain from link (3,4) that  $w_3 + 3w_4 = -1$ , that is,  $w_4 = -1/3 - w_3/3$ , and from link (4,5) we obtain that  $2w_4 - w_5 = 1$ , that is,  $w_5 = 2w_4 - 1 = -5/3 - (2/3)w_3$ , and finally, we obtain from link (3, 5) that  $2w_3 + w_5 = 2$ . Substituting for  $w_5$  in this last equation gives  $2w_3 - 5/3 - (2/3)w_3 = 2$  or  $w_3 = 11/4$ , which yields  $w_4 = -5/4$ ,

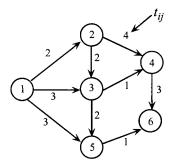
and  $w_5 = -7/2$ . Having now determined  $\mathbf{w} = (5/3, 1/3, 11/4, -5/4, -7/2)$ , we may price the nonbasic variables by computing  $z_j - c_j = \mathbf{w}\mathbf{a}_j - c_j$ . This gives  $z_6 - c_6$  $= 3w_1 - w_3 - c_6 = 5 - 11/4 + 2 = 17/4$  and  $z_7 - c_7 = -w_2 + 3w_4 - c_7 = -1/3 - 15/4 - 1 = -61/12$ . Hence,  $x_6$  is enterable. We may now generate the updated entering column  $\mathbf{y}_6$  by solving the system  $\mathbf{B}\mathbf{y}_6 = \mathbf{a}_6$  in a manner similar to the solution of the system  $\mathbf{B}\mathbf{x}_B = \mathbf{b}$ , and then perform the pivot and updating operations. We leave the details of specifying the general rules for this procedure and the completion of the example to the reader in Exercise 9.48.

#### EXERCISES

[9.1] Solve the following network flow problem.

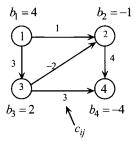


**[9.2]** Suppose that the following figure represents a railroad network. The numbers beside each arc represent the time it takes to traverse the arc. Three locomotives are stationed at point 2 and one locomotive at point 1. Four locomotives are needed at point 6. Find the minimum total time solution to get the power required to point 6.



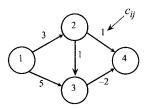
**[9.3]** Put the following problem in the standard form (Problem (9.1)). Construct an all artificial initial basis and optimize using the two-phase or the big-M method.

**[9.4]** Solve the following flow problem. (*Note*:  $\sum b_i \neq 0$ .) Does it have alternative optimal solutions?

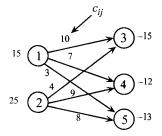


[9.5] Consider the following network flow problem.

In addition: Node 1 can produce an unlimited supply of units at a cost of two per unit; Node 2 can produce up to three units at a cost of four per unit; Node 3 needs three units; and Node 4 needs five units. Find an optimal production and shipping policy.

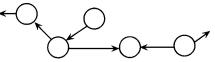


**[9.6]** Solve the following transportation problem by the network simplex method of this chapter:



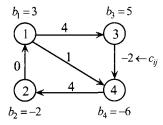
**[9.7]** If it is known in advance that a certain arc will be carrying positive flow in any optimal solution to an uncapacitated network flow problem, what simplifications can be made in the solution method?

[9.8] Show that the two root arcs and the chain between them form a dependent set.



**[9.9]** Provide a complete detailed proof for the equivalence of the six characterizations of a tree given in Section 9.2.

**[9.10]** Solve the following network flow problem using  $x_{13}$ ,  $x_{34}$ , and  $x_{42}$  as part of a starting basis.



**[9.11]** It is often necessary (particularly in the *dual simplex algorithm* and in integer programs) to generate a row of the simplex tableau. Indicate how this can easily be done for a network flow problem. Illustrate by generating the row associated with  $x_{13}$  in the starting simplex tableau for Exercise 9.10. [*Hint*: Remove some arc (basic in a given row) of the basis tree, thereby separating the nodes into two subsets. Then consider the set of nonbasic arcs going between the two node sets—those in the same direction as the given basic arc and those in the opposite direction.]

**[9.12]** Indicate how we can generate a row or a column of  $\mathbf{B}^{-1}$  associated with a network flow problem. Illustrate by generating the row of  $\mathbf{B}^{-1}$  associated with  $x_{13}$  in the initial basis for Exercise 9.10.

[9.13] Apply the two-phase method and the big-M method to the network of Exercise 9.10 to find an optimal solution.

**[9.14]** Draw the underlying graph for the transformed problem of Example 9.2. Optimize using the big-M method. Start with an all artificial variable basis.

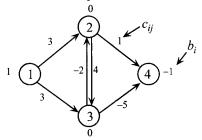
**[9.15]** Prove or give a counterexample: In order for a variable to be basic in a given row of the linear program for a network flow problem, the variable must have a nonzero entry (that is,  $\pm 1$ ) in that row of the original constraint matrix; that is, the arc must be incident with the associated node.

**[9.16]** According to the rule of Section 9.5, show that the root is the last basic variable to be assigned a value.

**[9.17]** In the network flow problem of Section 9.1, suppose that we locate a path from a supply point to a demand point. Putting as much flow as possible on the path, decreasing the corresponding supply and demand, suppose that we repeat this process until all supplies are allocated (and demands satisfied).

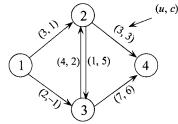
- a. Will the feasible solution obtained be basic?
- b. If not, how can the solution obtained be made basic?

**[9.18]** Solve the following network flow problem. (*Note*: For this choice of  $b_i$  – values, we will have found a shortest path from node 1 to node 4.)

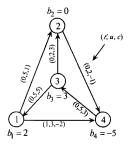


**[9.19]** Consider the following network. Node 1 has five units available. Node 3 has two units available. Node 2 needs four units. Node 4 needs one unit.

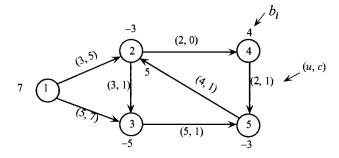
- a. Set up the linear program for this problem.
- b. Solve the problem by the network simplex method. Is the optimal solution obtained degenerate?



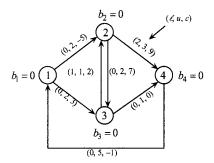
**[9.20]** Starting with  $x_{12}$ ,  $x_{24}$ , and  $x_{31}$  as part of a basis where  $x_{14}$  is nonbasic at its upper bound and where all other  $x_{ij}$  variables are nonbasic at their lower bounds, solve the following network flow problem:



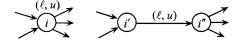
**[9.21]** Apply the two-phase method and the big-*M* method to Exercise 9.20. **[9.22]** Solve the following network flow problem:



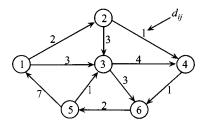
[9.23] Solve the following network flow problem:



**[9.24]** Indicate how we can handle lower and upper capacity constraints on flow through a node *i*. (*Hint*: Consider splitting node *i* into two nodes.)



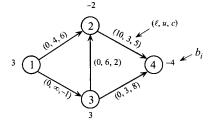
**[9.25]** Consider the following network of cities. Each city must be visited exactly once by some salesman traveling in a nontrivial circuit. Use network flows to indicate the number of salesmen necessary and their routes to minimize the total distance traveled. Assume that an unlimited number of salesmen are available at no cost to be positioned wherever needed. (*Hint*: See Exercise 9.24.) Can we impose the additional constraint that only one salesman be used? (This would be the classic *traveling salesman problem*.)



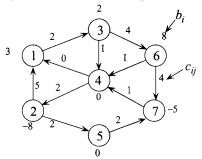
**[9.26]** Show that a network flow problem having zero lower bounds and finite upper bounds can be converted to one having zero lower bounds and no (infinite) upper bounds. [*Hint*: Consider splitting arc (i, j) as shown.]

$$\underbrace{)}_{b_i} \underbrace{)}_{b_j} \underbrace{)}_{b_i} \underbrace{)}_{b_i} \underbrace{)}_{b_i} \underbrace{)}_{b_i} \underbrace{)}_{b_i} \underbrace{)}_{b_i} \underbrace{)}_{-u_{ij}} \underbrace{)}_{b_j} \underbrace{)}_{b_j+u_{ij}} \underbrace{)}_{b_j+u_{ij}} \underbrace{)}_{b_j} \underbrace{$$

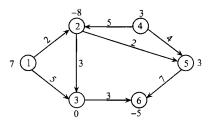
Derive this transformation algebraically by performing appropriate row operations after converting the upper bounding constraints to equalities. Illustrate by converting the following network to one without upper bounds:



**[9.27]** Indicate how any finite-valued, uncapacitated, minimal-cost flow problem of Section 9.1 can be transformed into a transportation problem. Illustrate by the network shown. (*Hint*: Locate the minimal cost path from each supply point to each demand point.) How would you achieve this transformation for capacitated problems? (*Hint*: See Exercise 9.26.)



**[9.28]** Consider the following network for a minimum-cost network flow problem with the net supply values  $(b_i)$  shown on the nodes and the arc costs  $c_{ij}$  shown on the arcs:



- a. Construct a rooted spanning tree with Node 2 as the root node and the arcs (1, 2), (2, 3), (2, 5), (3, 6), and (4, 5) along with the root arc as basic. Determine the associated primal and dual solutions for this basis.
- b. Show that this basis is dual feasible. On the *graph*, perform a dual simplex iteration in which the dual variable complementary to  $x_{25}$  enters the (dual) basis. Show all details.

**[9.29]** Consider a feasible minimum-cost network flow programming problem (9.1) being solved using an all-artificial start basis along with the big-M method. In terms of the cost on chains from nodes to the root node, prescribe a value of M that is sufficiently large. (*Hint*: Consider any optimal basis to the original problem and determine how big M should be so that the artificial nonbasic arcs have  $z_{ij} - c_{ij} < 0$ .)

**[9.30]** Indicate how the lexicographic simplex method may be applied to the network flow problem. Identify each step with that using strongly feasible basis trees.

**[9.31]** Develop in detail two algorithms for solving network flow problems that are respectively based on the dual simplex and the primal-dual methods.

**[9.32]** Suppose that a minimum-cost network flow program contains an undirected arc (i, j) with a cost per unit flow of  $c_{ij}$ . Show how the corresponding

variable  $x_{ij}$  appears in the mathematical formulation of the problem *before* using any transformations on this variable.

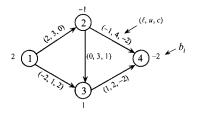
**[9.33]** How can we handle undirected arcs when  $\ell = 0$  and  $\mathbf{c} \ge 0$  in a network flow problem? (*Hint*: Consider replacing a single undirected arc by two oppositely directed arcs.) What happens when  $c_{ij} < 0$  or when  $\ell_{ij} > 0$  for some  $\operatorname{arc}(\mathfrak{o})$  (*i*. i)? Balata the transformation used to solve the problem of Exercise

arc(s) (*i*, *j*)? Relate the transformation used to solve the problem of Exercise 9.32.

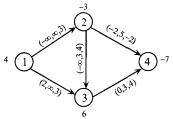


[9.34] Show how a network flow problem with  $\ell = 0$ , for which the cost function associated with each arc is piecewise linear and convex, can be solved by the methods of this chapter. (*Hint*: Consider adding parallel arcs—one for each segment—with proper costs and upper bounds.) Can the methods of this chapter be also used for network problems having piecewise linear and concave functions? Explain.

**[9.35]** How can we transform a network flow problem with some  $\ell_{ij} \neq 0$  into one with all  $\ell = 0$ ? Illustrate by the following network:



**[9.36]** Consider the following network flow problem with the  $b_i$ -values shown on the nodes and with the triple  $(\ell_{ij}, u_{ij}, c_{ij})$  shown on the arcs. Convert this problem to an equivalent network flow problem having all lower bounds equal to zero.



[9.37] Prove that when we discard a redundant constraint, a network flow basis is characterized by a *rooted spanning forest* (a collection of trees, each having exactly one root, which spans the node set). Using this characterization, develop the representation of a nonbasic column in terms of the basic columns. Utilize your results to describe a complete simplex method for network flow problems without any redundant constraint. Apply the method to the network in Exercise 9.10 with the last constraint deleted.

**[9.38]** Using the definition given in Section 9.11 of a strongly feasible basis tree for bounded variables network flow problems, show how the rule given there maintains strong feasibility and prevents cycling. (*Hint*: See Exercise 9.26!)

**[9.39]** A company has requirements for a certain type of machine during the next N months of  $D_i$  per month, i = 1, 2, ..., N. These requirements must be met, although excesses are permitted to any desirable extent. No machines are available at the beginning of month 1. At the beginning of each of the N months, the company may purchase machines. The machines are delivered immediately; that is, there is no lead time. The company may purchase machines that last one month, two months, and so on up to M months. The number of months a machine is usable is called its service life. The cost of a machine depends on the month in which it is bought and on its service life. In particular, a machine bought in the *i*th month with service life of k months costs  $c_{ik}$  dollars. Naturally, a machine that lasts longer costs more, so that  $c_{ip} < c_{is}$  for p < s.

a. Formulate a mathematical statement for this problem, assuming that the objective is to minimize the sum of the monthly costs. Let  $x_{ik}$  be

the number of machines bought in month i with service life of k months.

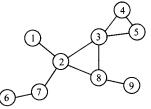
b. Derive an equivalent formulation for the *general* problem as a network flow problem. Use N = 4 and M = 3 to illustrate, summarizing the resultant formulation on a network. (*Hint*: Consider elementary row operations to obtain a 1 and -1 in every column.)

**[9.40]** The following network represents an electrical power distribution network connecting power generating points with power consuming points. The arcs are undirected; that is, power may flow in either direction. Points 1, 4, 7, and 8 are generation points with generating capacities and unit costs given by the following table.

		Generati	ing Point	
	1	4	7	8
Capacity (thousands of kilowatt hours)	100	60	80	150
Unit Cost (\$/1000 kilowatt	50.0	63.5	75.0	84.5
hours)				

Points 2, 5, 6, and 9 are consuming points with demands of 35,000 kwh, 50,000 KWH, 60,000 kwh, and 40,000 kwh, respectively. There is no upper bound on the transmission line capacity. The unit cost of transmission on each line segment is \$25.0 per 1000 kwh.

- a. Set up the power distribution problem as a network flow problem.
- b. Solve the resulting problem.



**[9.41]** Consider the following *production-transportation-inventory problem*. A firm produces a single product at two locations in each of two time periods. The unit costs and production limits vary by time period and are given in the following table:

Production	Time	Period	_
Location	1	2	
1	\$30/6	\$50/2	Unit cost/
2	\$35/10	\$57/9	Production limit

The product will be shipped (instantaneously) to each of two locations to satisfy specified demands over the two periods. These demands are as follows:

Consumer	Time Period		
Location	1	2	
1	3	1	
2	5	4	

Production Location	Period 1; Consumer Location:		Production Location	Period 2; Consumer Location:	
	1	2	Location	1	2
1	\$60	\$65	1	\$65	\$90
2	\$50	\$75	2	\$75	\$100

The unit shipping cost varies over time and is given by the following:

Finally, the product may be held in inventory at the production and consumer locations to satisfy later period needs. The relevant data are given below.

Production Location		Consume	r Location	
1	2	1	2	
\$1/2	\$3/3	\$3/1	\$5/3	Unit cost/ Inventory limit

Set up a network flow problem that can be used to solve the problem of minimizing the total cost to satisfy the demand over the two periods. (*Hint:* Create a separate node that represents each location at each time period. Shipping arcs connect nodes for the same time period; inventory arcs connect nodes in different time periods.)

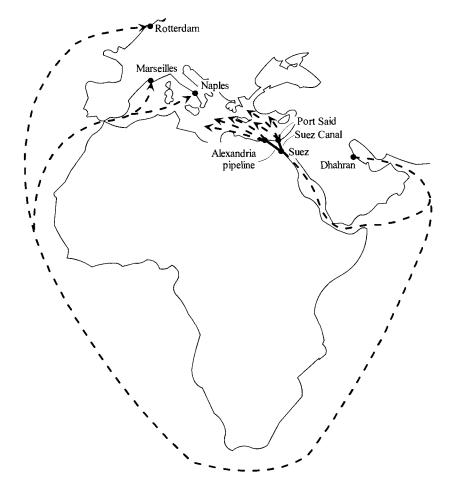
**[9.42]** Formulate Exercise 1.16 as a network flow problem. Solve this problem by the network simplex method.

**[9.43]** Thirty million barrels of oil must be transported from Dhahran in Saudi Arabia to the ports of Rotterdam, Marseilles, and Naples in Europe. The demands of these ports are, respectively, 8, 18, and 4 million barrels. The following three alternative routes are possible (see accompanying map).

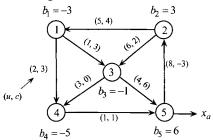
- a. From Dhahran, around Africa (through the Cape of Good Hope) to Rotterdam, Marseilles, and Naples. The average transportation and handling cost per barrel is \$2.20, \$2.40, and \$2.45, respectively.
- b. From Dhahran to the city of Suez, and then through the Suez Canal to Port Said. From Port Said the oil is shipped to Rotterdam, Marseilles, and Naples. The average transportation and handling cost from Dhahran to the city of Suez is \$0.35 and the additional unit cost of transporting through the canal is \$0.25. Finally, the unit transportation costs from Port Said to Rotterdam, Marseilles, and Naples are, respectively, \$0.30, \$0.23, and \$0.20.
- c. From Dhahran to the city of Suez, and then through the proposed pipeline system from Suez to Alexandria. The average transportation cost per barrel through the pipeline system is \$0.17, and the unit transportation costs from Alexandria to Rotterdam, Marseilles, and Naples are \$0.28, \$0.22, and \$0.20.

Furthermore, 35 percent of oil in Dhahran is transported by large tankers that cannot pass through the Suez Canal. Also, the pipeline system from Suez to Alexandria has a capacity of 10 million barrels of oil.

- a. Formulate the problem as a general network flow problem.
- b. Use the procedures of this chapter to find an optimal shipping pattern.



- [9.44] a. State the dual problem for the lower-upper bounded network flow problem in Section 9.8.
  - b. Give the values of all of the optimal dual variables for Figure 9.17 at iteration 2.
  - c. Verify optimality by computing the dual objective function.
- [9.45] Consider the following network:



Consider a basis given by  $x_{21}$ ,  $x_{23}$ ,  $x_{34}$ ,  $x_{52}$  and the artificial (root arc) variable  $x_a$  with  $x_{14}$  nonbasic at its upper bound and all other variables nonbasic at their lower bounds, that is, zero.

- a. Find the basic solution. Is it feasible?
- b. Give the basis in lower triangular form.
- c. Give the simplex tableau associated with the specified basic solution.
- d. State the dual program.
- e. Find the complementary dual solution. Is it feasible?
- f. Regardless of costs, perform one pivot on the network to bring  $x_{14}$  into the basis.
- g. Is the new basis optimal?

**[9.46]** Show that the coefficient matrix for the lower–upper bounded network flow problem is totally unimodular. This matrix is of the form:

X	s ₁	s ₂	RHS
Α	0	0	b
Ι	-I	0	l
Ι	0	Ι	u

- [9.47] a. Provide the values of p(i),  $\ell(i)$ ,  $t_R(i)$ , f(i), n(i) for i = r, 1,...,27 corresponding to the tree in Figure 9.18.
- b. If this was an advanced starting basis, show how you would construct these lists (*without* using a graphical display) and how you would compute the flow and dual values using these lists.
- c. For the pivot shown in Figure 9.18, provide a precise account of how these lists and quantities are updated using  $T'_r$  as the lower tree.
- d. Repeat Part (c) using  $T_{y}$  as the lower tree.

**[9.48]** Consider the generalized network problem introduced in Section 9.12. Given the characterization of a basis as a pseudorooted spanning forest, develop specialized rules for computing the complementary dual basic solution, generating the updated column of an entering variable, and for performing the pivot operation and updating the basis along with the associated primal and dual solutions. Illustrate using the example of Section 9.12.

**[9.49]** Consider a minimum-cost network flow problem in which the nodes are numbered 1, 2,...,m and the arcs are stored in the same order as those having node 1 as their from-node, then those having Node 2 as their from-node, and so on. Suppose that the following rule for selecting an entering variable is adopted. If an arc having node j as its from-node was last selected, pick the next arc as the best enterable arc having the earliest node in the list j + 1,...,m, 1, 2,...,j as its from-node. Using this rule in conjunction with strongly feasible trees, show that the maximum number of consecutive degenerate pivots is bounded above by mL, where L is the largest number of degenerate arcs in any chain from a node to the root node in the final tree  $T_M$  of the degenerate sequence. (*Hint:* Follow

the original stalling prevention proof of Section 9.11. Note that it is no longer necessarily true that the stage length is less than or equal to m in this case.)

**[9.50]** Consider a network flow problem with three vertices that each have  $b_i = 0$  and with twelve arcs given as follows. Between each pair of nodes *i* and *j*, there are two arcs from *i* to *j* having costs +1 and -1, respectively, and there are also two reverse arcs from *j* to *i* having costs +1 and -1, respectively. Consider a starting basis in which the arc (1, 2) with cost 1 and the arc (2, 3) with cost -1 are basic. By always keeping one arc with a cost 1 and one arc with a cost -1 basic, and entering appropriate arcs in the cyclic order between 1 and 3, then between 2 and 3, and next between 1 and 2, starting with the entering arc from 1 to 3 with a cost -1, construct a sequence of bases that exhibits the phenomenon of cycling. (*Hint*: Try to construct a cycle of length 12, that is, trees  $T_0$ ,  $T_1$ ,... $T_{11}$ ,  $T_{12}$ , where  $T_{12} \equiv T_0$ , in which for each i = 0, 1,...,5, the tree  $T_{i+6}$  is identical to  $T_i$  except that the two basic arcs of the same cost have reverse orientations.)

[9.51] Consider a directed graph  $G(\mathcal{A}^{(n)}, \mathcal{N})$  and suppose that a two-commodity minimum-cost network flow problem is defined on this digraph, where x and y denote the flow variables for the two respective commodities.

Minimize 
$$\mathbf{cx} + \mathbf{dy}$$
  
subject to  $\sum_{j:(i,j)\in \mathscr{V}} x_{ij} - \sum_{k:(k,i)\in \mathscr{V}} x_{ki} = b_{1i}$  for  $i = 1,...,m$   
 $\sum_{j:(i,j)\in \mathscr{V}} y_{ij} - \sum_{k:(k,i)\in \mathscr{V}} y_{ki} = b_{2i}$  for  $i = 1,...,m$   
 $\theta_1 \mathbf{x} \le \mathbf{y} \le \theta_2 \mathbf{x}$   
 $\mathbf{x}, \mathbf{y} \ge \mathbf{0},$ 

where  $0 < \theta_1 < \theta_2$  are given constants.

- a. Add nonnegative slack variable vectors  $\mathbf{s}_1$  and  $\mathbf{s}_2$  to write  $\theta_1 \mathbf{x} \le \mathbf{y} \le \theta_2 \mathbf{x}$ as  $\theta_1 \mathbf{x} - \mathbf{y} + \mathbf{s}_1 = \mathbf{0}$  and  $\mathbf{y} - \theta_2 \mathbf{x} + \mathbf{s}_2 = \mathbf{0}$ . Show that the nonnegativity constraints on  $\mathbf{x}$  and  $\mathbf{y}$  are implied by the other constraints.
- b. Treating x and y as *unrestricted* above, solve for them in terms of the slack variables and eliminate them from the problem. Demonstrate that the resulting problem is a network flow problem separable in the variables  $s_1$  and  $s_2$ .
- c. Comment on the algorithmic implications of this strategy.
- [9.52] Develop a method to solve a linear program of the form:

Minimize 
$$\mathbf{cx} + c_{n+1}x_{n+1}$$
  
subject to  $\mathbf{Ax} + \mathbf{a}_{n+1}x_{n+1} = \mathbf{b}$   
 $\mathbf{x} \ge \mathbf{0}, x_{n+1} \ge \mathbf{0},$ 

where A is a node-arc incidence matrix. Apply the method to the following problem:

**[9.53]** Can the results of Exercise 9.52 be generalized to the case where the constraint matrix is of the form (A, D), where A is a node-arc incidence matrix and D is any arbitrary matrix? Apply the method to the previous problem with the additional column  $x_7$  having  $\mathbf{a}_7 = (1, -6, 2, 0)^t$  and  $c_7 = -4$ .

**[9.54]** Consider the investment problem presented in Exercise 1.1. Construct a generalized network to represent this *flow with gains* problem. Solve this problem using the algorithm discussed in Section 9.12.

[9.54] In the copper market, copper ore is mined at different mines i = 1, ..., M, having respective supplies  $s_i$  tons, i = 1, ..., M, and shipped to various smelters j  $= 1, \dots, S$ , where it is processed to produce blister copper, which is then sent to different refineries, k = 1, ..., K, which produce high purity copper. This final product is used to satisfy demands  $d_{\ell}$ ,  $\ell = 1, ..., L$ , occurring in some L end-use markets. There also exist predominantly copper-based scrap metal markets r =1,...,R, having respective supplies  $\sigma_r$  tons, r = 1,...,R, which feed back copper into the system by shipping this copper-based scrap metal to the refineries for purification. Assume that a ton of ore sent from mine *i* to smelter *j* will produce  $\alpha_{ij} \in (0,1)$  tons of blister copper at smelter j at a total mining, transportation, and smelting cost of  $c_{ij}^1$  per ton; a ton of blister copper sent from smelter j to refinery k will produce  $\beta_{ik} \in (0,1)$  tons of refined copper at a total transportation and refining cost of  $c_{ik}^2$  per ton; a ton of scrap metal sent from scrap metal market r to refinery k will produce  $\gamma_{rk} \in (0,1)$  tons of refined copper at a total transportation and refining cost of  $c_{rk}^3$  per ton; and that the distribution cost from each refinery k to end-use market  $\ell$  is  $c_{k\ell}^4$  per ton of refined copper. For this simplified single period description of the copper market, construct a generalized network of the form depicted in Figure 9.22a to find a least cost copper processing and distribution solution, displaying the  $b_i$ values at the nodes, and the A-matrix elements and cost coefficients on the edges. Define your decision variables associated with the different types of edges. Discuss how you might extend this model to a multi-period situation. (Soyster and Sherali (1981) describe a more sophisticated multi-period model for the U.S. copper market.)

[9.55] Consider the linear program LP to minimize  $\mathbf{x}$  subject to  $\mathbf{A}\mathbf{x} = \mathbf{b}$ ,  $\mathbf{x} \ge \mathbf{0}$ , where A is an  $m \times n$  matrix of rank m < n. Consider any column  $\mathbf{a}_i$  of A

associated with the variable  $x_j$ . For example, let  $\mathbf{a}_j = (3, 2, -4, 6, 0, \dots, 0)^t$ , and suppose that we write

$$\begin{bmatrix} \mathbf{a}_{j} \end{bmatrix} x_{j} = \begin{bmatrix} 3 \\ 2 \\ 0 \\ \vdots \\ 0 \end{bmatrix} x_{j1} + \begin{bmatrix} 0 \\ 0 \\ -4 \\ 6 \\ 0 \\ \vdots \\ 0 \end{bmatrix} x_{j2}, \text{ where we additionally impose } x_{j1} = x_{j2}(=x_{j}).$$

(This technique is called *variable splitting* based on its operation, and the relationship of the type  $x_{j1} = x_{j2}$  is referred to as an *equal-flow constraint*.) Show how the general linear program LP can thus be converted to a generalized network flow problem with equal-flow side-constraints. Referring to the Lagrangian relaxation decomposition strategy in Chapter 7, discuss how you might exploit this induced structure to solve LP.

#### NOTES AND REFERENCES

- 1. The simplex method for general network flow problems is a natural extension of the work on the transportation problem and the work of Koopmans [1949] relating linear programming bases for transportation problems and trees in a graph. On this subject, also see Ahuja et al. [1993] and Bertsekas [1991, 1998].
- 2. Computational experience with the network simplex algorithm, as reported by Glover et al. [1974a, b], Langley and Kennington [1973], Ali et al. [1978], and others, indicates that this algorithm compares favorably with several other procedures for solving network flow problems. However, recent work by Bertsekas [1985] and Bertsekas and Tseng [1988a, b; 1994] has resulted in a primal-dual type of algorithm (see Chapter 11) that appears to dominate the primal simplex algorithm. The codes RELAX and RELAXT based on this algorithm solve the standard NETGEN benchmark test problems (Klingman et al. [1974]) two-four times faster than the primal simplex code RNET written at Rutgers University. All commercial LP solvers have a specialized option to solve network structured problems (e.g., the popular software CPLEX has the NETOPT option based on the network simplex algorithm). For an application of interior point methods to network flow problems, see Mehrotra and Wang [1996].
- 3. Zadeh [1973] has exhibited the worst-case exponential behavior of the primal simplex and the primal-dual network algorithm among others, using a class of modified transportation problems. Edmonds and Karp [1972] were the first to propose a polynomial-time algorithm for network flow problems. Their procedure is based on a scaling technique that solves a sequence of network flow problems with modified (scaled)

right-hand-side values, where the solution to each problem is obtained from the previous one via at most m shortest path problems, and where the first problem is a shortest path problem. Tardos [1985] and Orlin [1984] showed how this algorithm can be modified to derive strongly polynomial dual simplex types of algorithms for minimum cost network flow programming problems. A first polynomial-time primal simplex type of network flow algorithm is presented in Orlin [1997]. (Also, see Sokkalingham et al. [2000].)

- 4. The discussion of list structures in Section 9.10 is based on the enhancements to the augmented threaded index (ATI) method of Glover et al. [1974a] as discussed in Barr et al. [1979]. (See Barr et al. [1979] for a discussion on rerooting  $T_v$  at q based on reverse threads as an alternative to the technique presented here.) Glover and Klingman [1982] present some computational comparison studies. For an alternative to perform tree-based operations using a data structure called *dynamic trees*, see Sleator and Tarjan [1983, 1985].
- 5. The strongly feasible bases of Section 9.11 were introduced by Cunningham [1976]. Their equivalence with lexicographic positivity was exhibited by Orlin [1985]. The instance of cycling in Exercise 9.50 is from Cunningham [1979]. Cunningham [1979] also exhibits the occurrence of stalling and discusses its prevention. Orlin [1985] has shown that using Dantzig's entering criterion along with the lexicographic cycling prevention rule, the maximum number of consecutive degenerate (primal simplex) pivots for the minimum cost network flow problem is bounded by  $O(m^2 n \log m)$ .
- 6. A general technique for converting linear programs to network flow problems wherever possible via elementary row operations and variable scaling (i.e., finding *hidden networks*) is presented in Bixby and Cunningham [1980] (see Exercise 9.39). See also Klingman [1977]. Cunningham [1983] shows an instance in which the elimination of unrestricted variables can help in such a conversion process. In cases where a complete conversion is not possible, methods for exploiting network substructures are discussed in Glover et al. [1978], Glover and Klingman [1981], and Frendewey and Glover [1981]. Also see Patty [1987] for a survey.
- 7. Section 9.12 (also see Exercise 9.48) discusses the extension of the models of this chapter to the *flow with gains* or the *generalized network* models. Jewell [1962] first solved this problem by a primal-dual method. Ellis Johnson [1965], Langley [1973], and others have since treated the problem via the simplex method. For further reading on this subject, see McBride [1981], Elam et al. [1979], Glover et al. [1974b], Kennington and Helgason [1980], and Bertsekas and Tseng [1988a, b; 1994]. Goldfarb and Lin [2002] discuss interior point methods for this class of problems.

## TEN: THE TRANSPORTATION AND ASSIGNMENT PROBLEMS

Transportation and assignment problems are important network structured linear programming problems that arise in several contexts and that have deservedly received a great deal of attention in the literature. Although these problems are special cases of network flow problems, we have seen in the previous chapter that any finite–valued, capacitated or uncapacitated, minimum–cost network flow problem can be transformed into an equivalent (uncapacitated) transportation problem (see Exercise 9.27). In fact, although the assignment problem is itself a special case of the transportation problem, any transportation problem, can be equivalently transformed into an assignment problem, as shown in Section 10.7. However, this is computationally inadvisable. Nonetheless, this feature is one reason for the interest generated by this pair of problems.

Algorithmically, the uncapacitated or the capacitated transportation problem may be solved using the techniques of the previous chapter. Some specialization in implementation is possible, but for the most part, the basic technique remains the same. For the sake of exposition, we will present some of these specializations in the context of the transportation tableau, which is customarily used to pedagogically present the network simplex algorithm for transportation problems. Although we will rely on the previous chapter for justifications and proofs, and we will exhibit the relationships of the method presented here with the general techniques of the foregoing chapter, the discussion in the present chapter is more or less self-contained.

On the other hand, because of its very special structure, a host of specialized algorithms have been proposed for the assignment problem. The well-known and instructive Hungarian algorithm, which led to the development of a general primal-dual algorithm for linear programming problems, is presented here. We also comment on a specialization of the strongly feasible network simplex algorithm for assignment problems, known as the alternating basis algorithm, which yields a competitive solution procedure. Another algorithm that runs up to seven times faster than the latter algorithm is based on a successive shortest-path procedure. We present this method here, but postpone the actual solution of the shortest-path subproblems to Chapter 12.

#### **10.1 DEFINITION OF THE TRANSPORTATION PROBLEM**

Consider *m* origin points, where origin *i* has a supply of  $s_i$  units of a particular item (commodity). In addition, suppose that there are *n* destination points, where

destination j requires  $d_i$  units of the commodity. We assume that  $s_i$ ,  $d_i > 0$ . Associated with each link (i, j), from origin *i* to destination *j*, there is a unit cost  $c_{ii}$  for transportation. The problem is to determine a feasible "shipping pattern" from origins to destinations that minimizes the total transportation cost. This problem is known as the *Hitchcock* or the *transportation problem*.

Let  $x_{ij}$  be the number of units shipped along link (i, j) from origin i to destination j. Furthermore, assume that the problem is balanced, that is, the total supply equals the total demand. Hence,

$$\sum_{i=1}^m s_i = \sum_{j=1}^n d_j.$$

If the total supply exceeds the total demand, then a dummy destination can be created having demand  $d_{n+1} = \sum_i s_i - \sum_j d_j$ , and  $c_{i,n+1} = 0$  for i = 1, ..., m. Assuming that the total supply equals the total demand, the linear programming model for the transportation problem becomes as follows.

#### Minimize

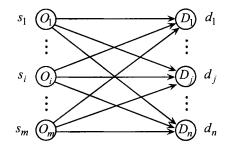
 $c_{11}x_{11} + \dots + c_{1n}x_{1n} + c_{21}x_{21} + \dots + c_{2n}x_{2n} + \dots + c_{m1}x_{m1} + \dots + c_{mn}x_{mn}$ 

subject to

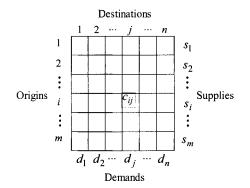
 $x_{11} + \cdots + x_{1n}$  $x_{11}$  $x_{1n}$  $x_{1n}$ ,  $x_{11},...$ 

The transportation problem is graphically illustrated in Figure 10.1.

The underlying graph, which is comprised of the origin and destination nodes  $O_i$ , i = 1,..., m and  $D_j$ , j = 1,..., n, respectively, and the connecting links or arcs, is said to be *bipartite*. That is, the nodes are partitioned into two sets such that all the arcs in the network are directed from a node in the first set to a node in the second set. It is a complete bipartite graph in the sense that all such possible arcs are present. Here, we assume that if any connection between an origin-destination pair (i, j) is prohibited, then the corresponding cost coefficient  $c_{ii}$  is large enough so that the variable  $x_{ii}$  is essentially an artificial variable in the problem. The problem also may be represented by a transportation tableau in which the rows 1,...,m represent the origin nodes, the columns j = 1, ..., n represent the destination nodes, and the cell in row i and column j represents the flow variable  $x_{ij}$ . The corresponding cost coefficient  $c_{ij}$ is often displayed as shown in cell (i, j).



#### Figure 10.1. Illustration of the graph of a transportation problem.



We can cast the transportation problem in matrix form if we let

$$\mathbf{x} = (x_{11}, x_{12}, ..., x_{1n}, x_{21}, ..., x_{2n}, ..., x_{mn})^{t}$$
$$\mathbf{c} = (c_{11}, c_{12}, ..., c_{1n}, c_{21}, ..., c_{2n}, ..., c_{mn})$$
$$\mathbf{b} = (s_1, s_2, ..., s_m, -d_1, -d_2, ..., -d_n)^{t}$$
$$\mathbf{A} = (\mathbf{a}_{11}, \mathbf{a}_{12}, ..., \mathbf{a}_{1n}, \mathbf{a}_{21}, ..., \mathbf{a}_{2n}, ..., \mathbf{a}_{mn})$$

where

$$\mathbf{a}_{ii} = \mathbf{e}_i - \mathbf{e}_{m+i}$$

and  $\mathbf{e}_i$  and  $\mathbf{e}_{m+j}$  are unit vectors in  $\mathbb{R}^{m+n}$ , with ones in the *i*th and (m+j)th positions, respectively. The reader should note that we have multiplied the demand constraints through by -1 in order to be consistent with Chapter 9. An identical derivation without this operation is readily evident. With these definitions the problem takes the following form:

The A matrix, which is the node-arc incidence matrix defined in Chapter 9 and which is of dimension  $(m + n) \times mn$  has the following special form:

$$\mathbf{A} = \begin{bmatrix} \mathbf{1} & \mathbf{0} & \cdots & \mathbf{0} \\ \mathbf{0} & \mathbf{1} & \cdots & \mathbf{0} \\ \vdots & \vdots & & \vdots \\ \mathbf{0} & \mathbf{0} & \cdots & \mathbf{1} \\ -\mathbf{I} & -\mathbf{I} & \cdots & -\mathbf{I} \end{bmatrix} m + n \text{ rows}$$

where 1 is an *n*-row vector of all ones and I is an  $n \times n$  identity matrix. It is the A matrix that gives the transportation problem its special structure.

As an example of a transportation problem, consider a 2-origin, 3destination transportation problem with data as indicated below.

For this problem,

$$\mathbf{A} = \begin{bmatrix} 1 & 1 & 1 & 0 & 0 & 0 \\ 0 & 0 & 0 & 1 & 1 & 1 \\ -1 & 0 & 0 & -1 & 0 & 0 \\ 0 & -1 & 0 & 0 & -1 & 0 \\ 0 & 0 & -1 & 0 & 0 & -1 \end{bmatrix}$$

#### Feasibility of the Transportation Problem

Under the assumption that total supply equals total demand, the transportation problem always has a feasible solution. For example, it is easy to show that

$$x_{ij} = \frac{s_i d_j}{d}, \qquad i = 1,...,m, \qquad j = 1,...,n,$$

where  $d = \sum_i s_i = \sum_j d_j$ , is a feasible solution. Note that for each feasible vector **x**, every component  $x_{ij}$  is bounded as follows:

$$0 \le x_{ij} \le \min \{s_i, d_j\}.$$

We know that a bounded linear program having a feasible solution has an optimal solution. Thus, we now need to describe how to find an optimal solution.

#### **10.2 PROPERTIES OF THE A MATRIX**

We shall examine some of the properties of the A matrix that give the transportation problem its special structure. As we shall see, these properties permit a simple and efficient application of the simplex method for transportation problems.

#### Rank of the A Matrix

Clearly, rank (A)  $\neq m + n$ , since the sum of the rows equals zero. In fact, as seen in Chapter 9, the rank of A is m + n - 1. Hence, we are left with two choices for a basis—we can either delete the last row, or any row, leaving m + n - 1 linearly independent constraints for which a basis exists, or we can add an artificial variable in one constraint. When applying the simplex method, we shall select the latter approach and augment A with a new artificial or root arc variable  $x_a$ 

having a column  $\mathbf{e}_{m+n}$ . Henceforth, we denote  $\mathbf{A}^0 = (\mathbf{A}, \mathbf{e}_{m+n})$ .

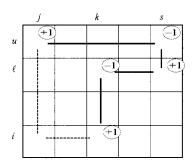
### Total Unimodularity of the A⁰ Matrix

The single most important property that the transportation matrix possesses is the total unimodularity property. In Chapter 9, we showed that the  $\mathbf{A}^0$  matrix is totally unimodular, that is, the determinant of every square submatrix formed from it has value -1, 0, or +1. This means that every basis **B** of  $\mathbf{A}^0$ , and hence its inverse, has determinant ±1, and that the elements of  $\mathbf{B}^{-1}$  are all ±1 or 0 (why?). Using Cramer's Rule (see Section 2.2), we conclude that the updated simplex column  $\mathbf{y}_{ij}$  of the variable  $x_{ij}$  in a canonical representation with respect to the basis **B**, which is given as a solution to the linear system  $\mathbf{B}\mathbf{y}_{ij} = \mathbf{a}_{ij}$ , is comprised of elements that are ±1 or 0. This means that any vector  $\mathbf{a}_{ij}$  can be obtained by the simple addition and subtraction of basic vectors. It is instructive to see how we can construct such a representation on the transportation tableau.

In particular, in the representation of the nonbasic vector  $\mathbf{a}_{ij} = \mathbf{e}_i - \mathbf{e}_{m+j}$ in terms of basic vectors, there must be a basic vector of the form  $\mathbf{a}_{ik} = \mathbf{e}_i - \mathbf{e}_{m+k}$  with a coefficient of +1. Then there must exist a basic vector of the form  $\mathbf{a}_{\ell k} = \mathbf{e}_{\ell} - \mathbf{e}_{m+k}$  with a coefficient of -1 in the representation. This process continues until finally there must exist a vector of the form  $\mathbf{a}_{uj} = \mathbf{e}_u - \mathbf{e}_{m+j}$  with a coefficient of +1 in the representation. A typical representation of  $\mathbf{a}_{ij}$  is

$$\mathbf{a}_{ij} = \mathbf{a}_{ik} - \mathbf{a}_{\ell k} + \mathbf{a}_{\ell s} - \mathbf{a}_{us} + \mathbf{a}_{uj}$$
  
=  $(\mathbf{e}_i - \mathbf{e}_{m+k}) - (\mathbf{e}_\ell - \mathbf{e}_{m+k}) + (\mathbf{e}_\ell - \mathbf{e}_{m+s})$   
 $-(\mathbf{e}_u - \mathbf{e}_{m+s}) + (\mathbf{e}_u - \mathbf{e}_{m+j})$   
=  $\mathbf{e}_i - \mathbf{e}_{m+j}$ .

A representation of the nonbasic vector  $\mathbf{a}_{ij}$  in terms of the basic vectors is illustrated by the transportation matrix (tableau) in Figure 10.2. Note that the cell (i, j) together with the cells (i, k),  $(\ell, k)$ ,  $(\ell, s)$ , (u, s), and (u, j) form a *cycle* in the matrix. The cells (i, k),  $(\ell, k)$ ,  $(\ell, s)$ , (u, s), and (u, j) form a *chain* in the matrix between cell (i, k) and cell (u, j). Other basic cells that do not appear in



# Figure 10.2. Illustration of the representation of $a_{ij}$ in terms of the basic vectors.

the representation of  $\mathbf{a}_{ij}$  are not shown in Figure 10.2. Also, note that the signs of the coefficients alternate throughout the chain.

#### Characterization of a Basis on a Transportation Tableau

In Chapter 9, we saw that any basis **B** of  $A^0$  corresponds to a *rooted spanning tree* and vice versa. In the sense of the transportation tableau, the interpretation of this fact is as follows. The basis is *rooted*, that is, it (necessarily) contains the root arc  $x_a$ . The remaining (m + n - 1) basic variables correspond to some cells in the transportation tableau. The basis must be spanning, that is, there must be at least one basic cell in each row and in each column of the transportation tableau, or else, a row of **B** would have all zero elements (why?), which would disqualify it as a basis. Finally, the basis must be a *tree*, that is, the (m + n - 1) basic cells should not contain a cycle, or else we can write one column of **B** in terms of the others.

Figure 10.3 shows a basis on the transportation tableau as well as its graph representation. The basic cells are identified with **B**s on the transportation tableau and the corresponding arcs are depicted on the graph. Note that there is a unique chain connecting every pair of basic cells shown by the lines in Figure 10.3, that is, there is a unique way of getting from any row or column of the tableau to another row or column while stepping along the basic cells. This corresponds to a unique chain comprised of basic arcs connecting any pair of nodes in the basis graph. For example, to get from origin 1 to destination 3, we step along the basic cells or arcs (1, 2), (2, 2), and (2, 3). This connectedness property is a consequence of the fact that the basis has (m + n - 1) basic arcs or cells and has no cycles.

The basis is also lower triangular (after a suitable permutation of its rows and columns). Because the basis graph is a tree having at least two nodes, it has at least one *end node* that is not the root node, that is, not a node at which the root arc is incident. Since such an *end node* is one at which only one arc is incident, this corresponds to a row or column of the transportation tableau that has only one basic cell. In Figure 10.3 the origin nodes 1 and 3 and the destination node 1 are the ends of the basis tree. Let us now select the end

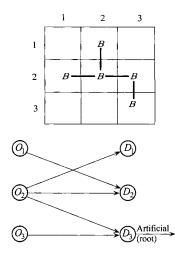


Figure 10.3. Illustration of a basis on the transportation tableau and the transportation graph.

 $O_1$ , say, and permute the rows and columns of B so that its first row and column correspond to  $O_1$  and  $x_{12}$ , respectively. Deleting  $O_1$  and its incident arc in the graph, and hence, deleting row 1 along with the basic cell (1, 2) in the transportation tableau, the remaining graph or tableau represents another tree having one less node. Repeating this process, we obtain **B** in lower triangular form. The rows and columns identify the sequence in which the ends and their corresponding incident arcs have been considered.

		x_12	x ₂₂	<i>x</i> ₂₁	<i>x</i> ₂₃	<i>x</i> ₃₃	$x_a$
	$O_1$	1	0	0	0	0	0
	$D_2$	-1	-1	0	0	0	0
<b>B</b> =	$D_1$	0	0	-1	0	0	0
	<i>O</i> ₂	0	1	1	1	0	0
	$O_3$	0	0	0	0	1	0
	$D_3$	0	0	0	-1	-1	1

Because of the triangularity of the basis, the systems of equations  $\mathbf{B}\mathbf{x}_B = \mathbf{b}$ , wB =  $\mathbf{c}_B$ , and  $\mathbf{B}\mathbf{y}_{ij} = \mathbf{a}_{ij}$  for computing the flows, the dual variable values, and the representation of a nonbasic variable column in terms of the basic variable columns, respectively, can be solved very simply and efficiently. The solution of these systems of equations on the transportation tableau, along with the accompanying simplex operations are addressed next.

### **10.3 REPRESENTATION OF A NONBASIC VECTOR IN TERMS OF THE BASIC VECTORS**

We have determined that each nonbasic cell together with a subset of the basic cells forms a cycle and that the basic cells in this cycle provide the required representation for the nonbasic cell. Then we saw that the set of basic cells forms a spanning tree on the transportation matrix. We further know that there is a unique chain between every pair of cells in the tree; otherwise, cycles would exist. All of this suggests that to find the representation of a given nonbasic cell (i, j) we can use the chain in the basic tree between some basic cell in row i and some basic cell in column j. This is essentially accurate except that not all basic cells in this chain (in the transportation matrix) are in the representation.

To produce the proper representation for a given nonbasic cell (variable) we simply locate the unique cycle, in the basis graph, containing the arc associated with the particular nonbasic cell. Then all of the basic cells of the transportation matrix associated with the arcs of the cycle in the graph are required for the representation of the nonbasic cell. The process of locating the representation directly on the transportation matrix is essentially the same, except that not all basic cells in the unique cycle are used. In this case, we use only those cells of the chain for which there is another cell of the chain in the same row and another cell of the chain in the same column, that is, the *corners of the cycle*.

To illustrate, consider Figure 10.4. Suppose that we want to represent  $\mathbf{a}_{14}$  in terms of the basic vectors. In Figure 10.5 the unique cycle of the graph is given by (1, 4), (3, 4), (3, 1), (1, 1). Deleting the nonbasic arc (1, 4), we are left with the unique basic chain (3, 4), (3, 1), (1, 1). As we already know, these are assigned alternating signs of +1 and -1, giving the following representation:

$$\mathbf{a}_{14} = \mathbf{a}_{11} - \mathbf{a}_{31} + \mathbf{a}_{34},$$

which we may verify by

$$\mathbf{e}_1 - \mathbf{e}_{4+4} = (\mathbf{e}_1 - \mathbf{e}_{4+1}) - (\mathbf{e}_3 - \mathbf{e}_{4+1}) + (\mathbf{e}_3 - \mathbf{e}_{4+4}).$$

Figure 10.4. Illustration of finding the representation of a nonbasic cell.

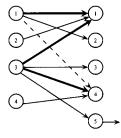
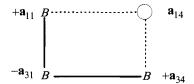


Figure 10.5. The cycle in the graph associated with the basis of Figure 10.4.

If we had sought the representation from the transportation tableau, we would first obtain the unique cycle (1, 4), (1, 2), (1, 1), (2, 1), (3, 1), (3, 3), (3, 4). Other than the nonbasic cell (1, 4), the corners of the cycle are cells (1, 1), (3, 1), and (3, 4).

The representation is given below:



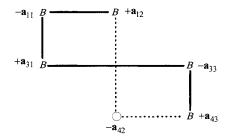
As another example, we shall represent the vector  $\mathbf{a}_{42}$  associated with the nonbasic cell (4,2) in terms of the basic variables. Tracing the cycle C in the transportation tableau, we get

$$C = \{(4, 2), (1, 2), (1, 1), (2, 1), (3, 1), (3, 3), (4, 3)\}.$$

The required basic cells are the corners (1, 2), (1, 1), (3, 1), (3, 3), and (4, 3). Hence, the representation is

$$\mathbf{a}_{42} = \mathbf{a}_{12} - \mathbf{a}_{11} + \mathbf{a}_{31} - \mathbf{a}_{33} + \mathbf{a}_{43},$$

which can easily be verified as correct. Pictorially, the representation is (ignoring other basic points) as follows. Although this appears to be two cycles, it is actually one cycle through the basic cells and cell (4,2), since the cell (3,2), where the lines cross, is not basic.



#### The Role of the Artificial Variable in the Transportation Problem

We note that the representation of a nonbasic vector involves only basic vectors associated with the unique chain through the basic cells. In particular, the artificial vector never becomes involved in any representation, and therefore, the artificial variable will always remain zero. This fact will allow us essentially to ignore the artificial variable in the application of the simplex method to transportation problems.

#### **10.4 THE SIMPLEX METHOD FOR TRANSPORTATION PROBLEMS**

The general steps in the application of the simplex method to a linear program are as follows:

- 1. Find a starting basic feasible solution.
- 2. Compute  $z_j c_j$  for each nonbasic variable. Stop or select an entering column.
- 3. Determine an exiting column.
- 4. Obtain the new basic feasible solution and repeat Step 2.

We shall show how each of these steps can be carried out directly on the transportation tableau.

#### **Finding a Starting Basic Feasible Solution**

In Section 10.2 we produced a feasible solution for the transportation problem. However, the solution was not basic. While it would not be difficult to convert that solution into a basic feasible solution, we shall consider another procedure for obtaining a basic feasible solution. This method is called the *northwest* corner rule. During its process, as a variable  $x_{ij}$  is assigned a value, we reduce the corresponding  $s_i$  and  $d_j$  by that value. Let the reduced values of  $s_i$  and  $d_j$  be

denoted by  $\hat{s}_i$  and  $\hat{d}_j$ , respectively. In particular, to start with,  $\hat{s}_i = s_i$  and  $\hat{d}_j = d_j$ .

Assuming that the total supply equals the total demand, beginning in cell (1, 1) we let

$$x_{11} = \min \{\hat{s}_1, \hat{d}_1\}$$

and replace  $\hat{s}_1$  by  $\hat{s}_1 - x_{11}$  and  $\hat{d}_1$  by  $\hat{d}_1 - x_{11}$ . Then, if  $\hat{s}_1 > 0$ , we move to cell (1, 2), let

 $x_{12} = \min(\{\hat{s}_1, \hat{d}_2\})$ 

and replace  $\hat{s}_1$  by  $\hat{s}_1 - x_{12}$  and  $\hat{d}_2$  by  $\hat{d}_2 - x_{12}$ . However, if  $\hat{s}_1 = 0$ , then we move to cell (2, 1), let

$$x_{21} = \min \{\hat{s}_2, \hat{d}_1\}$$

and replace  $\hat{s}_2$  by  $\hat{s}_2 - x_{21}$  and  $\hat{d}_1$  by  $\hat{d}_1 - x_{21}$ . Note that the case  $s_1 = d_1$  produces *degeneracy*, because after computing  $x_{11}$ , the revised values  $\hat{s}_1$  and  $\hat{d}_1$  are both zeros. Hence, the basic variable  $x_{21} = 0$ . (Observe that in this case we could have alternatively moved to the cell (1, 2) and made the variable  $x_{12}$  basic at value zero.) In the general case, after assigning some variable  $x_{k\ell}$  the value

$$x_{k\ell} = \min \{\hat{s}_k, \hat{d}_\ell\},\$$

we replace  $\hat{s}_k$  by  $\hat{s}_k - x_{k\ell}$  and  $\hat{d}_\ell$  by  $\hat{d}_\ell - x_{k\ell}$ . If  $(k, \ell) = (m, n)$ , we terminate. Otherwise, if  $\hat{s}_k > 0$ , we move to the cell  $(k, \ell + 1)$ , which must exist (why?), and compute  $x_{k,(\ell+1)} = \min \{\hat{s}_k, \hat{d}_{\ell+1}\}$ . On the other hand, if  $\hat{s}_k = 0$ , we move to the cell  $(k + 1, \ell)$ , which must exist (why?), and compute  $x_{k+1,\ell} = \min \{\hat{s}_{k+1}, \hat{d}_\ell\}$ . Note that if  $\hat{s}_k = \hat{d}_\ell$  in the computation of  $x_{k\ell}$ , then in the latter case we will have the revised  $\hat{d}_\ell = 0$  and we would obtain  $x_{k+1,\ell}$  as a degenerate basic variable. The process of assigning a variable the minimum of the remaining supply or demand, adjusting both, and moving to the right, or down, one cell at a time continues until all supplies and demands are allocated. Figure 10.6 illustrates how the process might work.

The northwest corner rule produces exactly m + n - 1 basic, nonnegative  $x_{ij}$  variables. Each time an  $x_{ij}$  is made basic and assigned some nonnegative value, either a supply or a demand constraint is satisfied. When m + n - 1 variables have been assigned values, then m + n - 1 of the constraints are satisfied. Noting that one of the constraints of the transportation problem is redundant, then all the constraints are met.

The graphical structure of the basic cells is obviously connected and spanning. To demonstrate that the graph is a spanning tree and therefore a basis, it remains only to show that it contains no cycles. (Actually, this follows from the additional fact that the graph has m + n - 1 basic arcs.) Since, at each step, either the row or column index of the basic variable is increased by 1, it is not

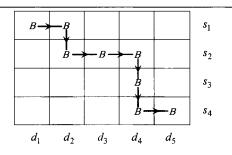


Figure 10.6. Graphical illustration of how the northwest corner rule might allocate values to the variables.

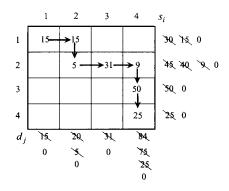


Figure 10.7. Example of the northwest corner rule.

possible to make a new variable in an earlier row or column basic—the only way to produce cycles. Therefore, the northwest corner method produces a basic feasible solution. An alternative procedure, called *Vogel's approximation method*, is described in Exercise 10.25.

To illustrate, consider the transportation tableau of Figure 10.7 where the supplies and demands are indicated. We first let  $x_{11} = \min \{\hat{s}_1, \hat{d}_1\} = 15$ , decrease  $\hat{s}_1$  and  $\hat{d}_1$  by  $x_{11} = 15$ , and move to cell (1, 2), since  $\hat{s}_1 > 0$ . Next, let  $x_{12} = \min \{\hat{s}_1, \hat{d}_2\} = \min \{15, 20\} = 15$ , decrease  $\hat{s}_1$  and  $\hat{d}_2$ , and move to cell (2, 2), since  $\hat{s}_1 = 0$ . This process is continued until all supplies and demands are satisfied. Notice that we do have the required number of basic variables, namely 7 = m + n - 1. The blank cells are nonbasic and the associated variables have zero values.

#### Computing $z_{ii} - c_{ii}$ for Each Nonbasic Cell

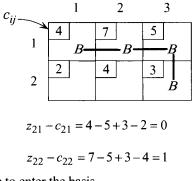
Given a basic feasible solution, our next task is to determine whether that solution is optimal or to select an entering variable. Now,

$$z_{ij} - c_{ij} = \mathbf{c}_B \mathbf{y}_{ij} - c_{ij}$$

We have shown how to obtain the components of  $\mathbf{y}_{ij}$ , that is, the coefficients of the representation of  $\mathbf{a}_{ij}$  in terms of the basic vectors. Since  $\mathbf{y}_{ij}$  consists of 1, -1, and 0 elements, then  $\mathbf{c}_B \mathbf{y}_{ij}$  is calculated by simply adding and subtracting the costs of some basic variables. To illustrate, consider Figure 10.2. The  $z_{ij} - c_{ij}$  value for the nonbasic variable  $x_{ij}$  is given by

$$z_{ij} - c_{ij} = (c_{uj} - c_{us} + c_{\ell s} - c_{\ell k} + c_{ik}) - c_{ij}.$$

Using the data of the example in Section 10.1 and the basis indicated below, we get the following result:



and  $x_{22}$  is a candidate to enter the basis.

The optimality criterion for the transportation problem is given by  $z_{ij} - c_{ij} \le 0$  for each nonbasic variable  $x_{ij}$ . A given cell  $(k, \ell)$  is a candidate to enter the basis if  $z_{k\ell} - c_{k\ell} > 0$ .

The foregoing procedure for calculating  $z_{ii} - c_{ii}$  utilizes the form

$$z_{ij}-c_{ij}=\mathbf{c}_B\mathbf{B}^{-1}\mathbf{a}_{ij}-c_{ij}=\mathbf{c}_B\mathbf{y}_{ij}-c_{ij}.$$

The vector  $\mathbf{y}_{ij}$  is determined by constructing the unique cycle through cell (i, j) and some of the basic cells, as discussed earlier. Hence, this method is sometimes called the *cycle method*. Note, however, that calculating  $z_{ij} - c_{ij}$  can be alternatively performed as follows, which is the preferable method.

$$z_{ij}-c_{ij}=\mathbf{c}_B\mathbf{B}^{-1}\mathbf{a}_{ij}-c_{ij}=\mathbf{w}\mathbf{a}_{ij}-c_{ij}.$$

Let  $w_i$ , *i*,..., *m*, be denoted by  $u_i$  and  $w_{m+j}$ , j = 1,..., n, by  $v_j$ . Then the dual vector **w** is given by

$$\mathbf{w} = (u_1, ..., u_m, v_1, ..., v_n).$$

Since  $\mathbf{a}_{ij}$  has a 1 in the *i*th and a -1 in the (m + j)th position, then  $\mathbf{w}\mathbf{a}_{ij} = u_i - v_j$ . Hence,  $z_{ij} - c_{ij} = u_i - v_j - c_{ij}$ . This method of calculating  $z_{ij} - c_{ij}$  is thus called the *dual variable method* or the  $(u_i, v_j)$ -method.

Because the dual vector is given by  $\mathbf{w} = \mathbf{c}_B \mathbf{B}^{-1}$ , then  $\mathbf{w}$  is the solution to the system

$$\mathbf{wB} = \mathbf{c}_B$$
,

where

$$\mathbf{B} = (\mathbf{a}_{pq}, ..., \mathbf{a}_{st}, \mathbf{e}_{m+n})$$
$$\mathbf{c}_B = (c_{pq}, ..., c_{st}, c_q)$$

and  $\mathbf{a}_{pq},...,\mathbf{a}_{st}$  are m + n - 1 basic columns,  $c_{pq},...,c_{st}$  are their corresponding cost coefficients,  $\mathbf{e}_{m+n}$  is the artificial column, and  $c_a$  is its cost coefficient. Because the value of the artificial variable will never vary from zero, as previously shown, the value of  $c_a$  does not matter. For convenience, we shall select  $c_a = 0$ . Because **B** is triangular, we have an easy system to solve. The system

$$(u_1,...,u_m,v_1,...,v_n)(\mathbf{a}_{pq},...,\mathbf{a}_{st},\mathbf{e}_{m+n}) = (c_{pq},...,c_{st},0)$$

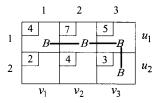
is equivalent to (since  $\mathbf{a}_{ij} = \mathbf{e}_i - \mathbf{e}_{m+j}$ ):

$$u_p - v_q = c_{pq}$$
  
$$\vdots$$
  
$$u_s - v_t = c_{st}$$
  
$$v_p = 0.$$

The foregoing system has m + n variables and m + n equations. Utilizing the concept of triangularity, we back-substitute the value  $v_n = 0$  into each equation where  $v_n$  appears and solve for a *u*-variable. Using this newly found *u*-variable, we back-substitute to find some *v*-variable value(s), and so on.

As an illustration, consider the example problem of Section 10.1 with the basis as indicated. The last dual variable  $v_3$  receives the value zero from the artificial column.

Using the artificial column  $\Rightarrow v_3 = 0$ Using the basic cell (2, 3):  $u_2 - v_3 = 3 \Rightarrow u_2 = 3$ Using the basic cell (1, 3):  $u_1 - v_3 = 5 \Rightarrow u_1 = 5$ Using the basic cell (1, 2):  $u_1 - v_2 = 7 \Rightarrow v_2 = -2$ Using the basic cell (1, 1):  $u_1 - v_1 = 4 \Rightarrow v_1 = 1$ .



Only the basic cells are used to solve for the dual variables. Given the w-vector, we may compute  $z_{ij} - c_{ij}$  for each nonbasic variable in order to determine an entering column. In particular:

$$z_{21} - c_{21} = u_2 - v_1 - c_{21} = 3 - 1 - 2 = 0$$
  
$$z_{22} - c_{22} = u_2 - v_2 - c_{22} = 3 + 2 - 4 = 1$$

and, again, we see that  $x_{22}$  is a candidate to enter the basis.

#### **Determination of the Exiting Column**

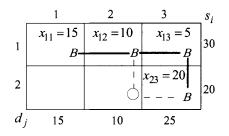
Once a column (cell), say,  $(k, \ell)$ , has been selected to enter the basis, it is an easy matter to determine the exiting column. Recall that the coefficients in the basic representation for that column are the negatives of the rates of change of the corresponding basic variables with a unit increase in the nonbasic (entering) variable. Thus, if the entry in column  $y_{k\ell}$  corresponding to a basic variable is -1, then the basic variable will increase at the same rate as the nonbasic variable  $x_{k\ell}$  increases. If this entry is +1, then the basic variable will decrease at the same rate as the nonbasic variable  $x_{k\ell}$  increases.

Let  $\hat{x}_{ij}$  be the value of  $x_{ij}$  in the current solution and let  $\Delta$  be the amount by which the nonbasic variable  $x_{k\ell}$  increases. Because each component of  $\mathbf{y}_{k\ell}$  is either 1,-1, or 0, then the usual minimum ratio test gives

 $\Delta$  = minimum { $\hat{x}_{ii}$ : basic cell (*i*, *j*) has a +1 in the representation

of the nonbasic cell  $(k, \ell)$ .

Given  $\Delta$ , we proceed to adjust the values of the variables around the cycle by this amount, according to the sign of the coefficient in the representation. For the example of Section 10.1 with the basis indicated below, as  $x_{22}$  enters the basis, we get the following result:

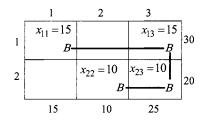


 $\Delta = \min \{x_{12}, x_{23}\} = \min \{10, 20\} = 10.$ 

The new solution is given by

 $\begin{aligned} x_{12} &= \hat{x}_{12} - \Delta = 10 - 10 = 0 & \text{(leaves the basis)} \\ x_{13} &= \hat{x}_{13} + \Delta = 5 + 10 = 15 & \text{(leaves the basis)} \\ x_{23} &= \hat{x}_{23} - \Delta = 20 - 10 = 10 & \text{(leaves the basis)} \\ x_{22} &= \Delta &= 10 & \text{(leaves the basis)} \\ x_{11} &= 15 & \text{(unchanged)}. \end{aligned}$ 

The new basis is identified in the following tableau:



## **10.5 ILLUSTRATIVE EXAMPLES AND A NOTE ON DEGENERACY**

#### Example 10.1

Consider the transportation problem indicated by the data of Figure 10.8. The number in the upper left-hand corner of each cell is the cost associated with the particular variable. The starting basic feasible solution produced by the northwest corner method is illustrated in Figure 10.9.

Beginning with (1, 3), we price out each of the nonbasic cells by the cycle method:

$$z_{13} - c_{13} = (12 - 18 + 12) - 13 = -7$$
  

$$z_{14} - c_{14} = (12 - 18 + 16) - 8 = 2$$
  

$$z_{15} - c_{15} = (12 - 18 + 16 - 14 + 10) - 14 = -8$$
  

$$\vdots$$
  

$$z_{45} - c_{45} = (10 - 18 + 13) - 12 = -7.$$

	1	2	3	4	5	6	$S_i$
1	10	12	13	8	14	19	18
2	15	18	12	16	19	20	22
3	17	16	13	14	10	18	39
4	19	18	20	21	12	13	14
d,	10	11	13	20	24	15	J

Figure 10.8. Example data for a transportation problem.

	1	2	3	4	5	6
1	10	8				
2		3	13	6		
3				14	24	1
4						14

Figure 10.9. The northwest corner basic solution.

The current values of the basic variables and the tree are shown in Figure 10.10; the  $z_{ij} - c_{ij}$  values for the nonbasic variables are the circled values. Because  $z_{ij} - c_{ij} = 0$  for the basic variables, these are not indicated. Note that the  $z_{ij} - c_{ij}$  values could have been alternatively calculated more efficiently as follows. First solve for the dual variables (their values are summarized in Figure 10.10).

	$\Rightarrow v_6 = 0$
$u_4 - v_6 = 13$	$\Rightarrow u_4 = 13$
$u_3 - v_6 = 18$	$\Rightarrow u_3 = 18$
$u_3 - v_5 = 10$	$\Rightarrow v_5 = 8$
$u_3 - v_4 = 14$	$\Rightarrow v_4 = 4$
$u_2 - v_4 = 16$	$\Rightarrow u_2 = 20$
$u_2 - v_3 = 12$	$\Rightarrow v_3 = 8$
$u_2 - v_2 = 18$	$\Rightarrow v_2 = 2$
$u_1 - v_2 = 12$	$\Rightarrow u_1 = 14$
$u_1 - v_1 = 10$	$\Rightarrow v_1 = 4$ .
	$u_{3} - v_{6} = 18$ $u_{3} - v_{5} = 10$ $u_{3} - v_{4} = 14$ $u_{2} - v_{4} = 16$ $u_{2} - v_{3} = 12$ $u_{2} - v_{2} = 18$ $u_{1} - v_{2} = 12$

Then,  $z_{ij} - c_{ij} = u_i - v_j - c_{ij}$ . For example,  $z_{14} - c_{14} = u_1 - v_4 - c_{14} = 14 - 4 - 8$ = 2. Figure 10.10 indicates that the maximal  $z_{ij} - c_{ij}$  value is  $z_{14} - c_{14} = 2$ . Therefore,  $x_{14}$  enters the basis. Referring to Figure 10.10, we see that

$$\mathbf{a}_{14} = \mathbf{a}_{12} - \mathbf{a}_{22} + \mathbf{a}_{24}$$

and the corresponding cycle is as follows:

From this we find

	1	2	3	4	5	6	_
1	10 <i>B</i> -	B	(-7)	2	-8	-5	$u_1 = 14$
2		3 B-	<u>13</u> B-	6 B	-7	0	$u_2 = 20$
3	-3	0	-3	14 <i>B</i>	24 B-	<i>B</i>	$u_3 = 18$
4	-10	-7)	-15	-12	-7	14 _B	$u_4 = 13$
	$v_1 = 4$	$v_2 = 2$	$v_3 = 8$	$v_4 = 4$	$v_5 = 8$	$v_6 = 0$	

Figure 10.10. The  $(z_{ii} - c_{ii})$ -values for the nonbasic cells.

 $x_{14} = \min \{\hat{x}_{12}, \hat{x}_{24}\} = \min \{8, 6\} = 6$   $x_{12} = 8 - 6 = 2$   $x_{22} = 3 + 6 = 9$  $x_{24} = 6 - 6 = 0 \quad \text{(leaves the basis).}$ 

The new basis and the values of the basic variables are summarized in Figure 10.11. Using the dual variable method,  $z_{ij} - c_{ij}$  is calculated for each nonbasic variable.

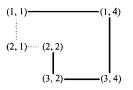
As indicated by the circled entries in Figure 10.11,  $x_{32}$  can be selected as the entering variable. The cycle associated with cell (3, 2) is as follows:



From this we obtain

 $x_{32} = \min \{\hat{x}_{12}, \hat{x}_{34}\} = \min \{2, 14\} = 2$   $x_{12} = 2 - 2 = 0 \quad \text{(leaves the basis)}$   $x_{14} = 6 + 2 = 8$  $x_{34} = 14 - 2 = 12.$ 

The new basic feasible solution and the new  $z_{ij} - c_{ij}$  values are given in Figure 10.12. Examining the  $z_{ij} - c_{ij}$  entries, we find that  $x_{21}$  is enterable. The associated cycle is as follows:



1 2 3 4 5 6 1 -7 2 (-1Ò)  $u_1 = 12$ 10 6 R <u>13</u> B (-2) 2 (1)-9) 9  $u_2 = 18$ 24 ______B____ 3 (2)(-1)(-1) 14 4 (-5) (-12) -7 (-13)  $v_2 = 0$  $v_4 = 4$  $v_3 = 6$ 

Figure 10.11. Second basic feasible solution.

From this we obtain

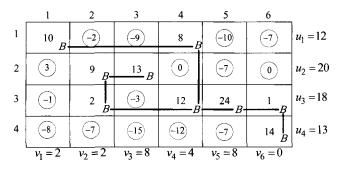


Figure 10.12. Third basic feasible solution.

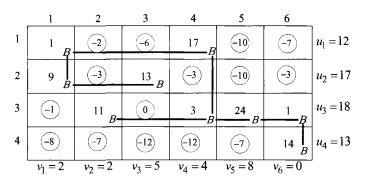


Figure 10.13. Fourth basic feasible solution.

 $\begin{aligned} x_{21} &= \min \{\hat{x}_{11}, \hat{x}_{34}, \hat{x}_{22}\} = \min \{10, 12, 9\} = 9\\ x_{11} &= 10 - 9 = 1\\ x_{14} &= 8 + 9 = 17\\ x_{34} &= 12 - 9 = 3\\ x_{32} &= 2 + 9 = 11\\ x_{22} &= 9 - 9 = 0 \quad \text{(leaves the basis).} \end{aligned}$ 

Figure 10.13 presents the new basic feasible solution and the new  $z_{ij} - c_{ij}$ . Because  $z_{ij} - c_{ij} \le 0$  for each nonbasic variable, the indicated solution is optimal.

### Example 10.2

(Degeneracy)

Consider the example of Figure 10.14. Applying the northwest corner rule to this example we obtain the following sequence of calculations:

 $x_{11} = \text{minimum} \{\hat{s}_1, \hat{d}_1\} = \text{minimum} \{20, 10\} = 10$  $\hat{s}_1 = 20 - 10 = 10, \quad \hat{d}_1 = 10 - 10 = 0$ 

$$x_{12} = \min \{\hat{s}_1, \hat{d}_2\} = \min \{10, 10\} = 10$$
  
 $\hat{s}_1 = 10 - 10 = 0, \quad \hat{d}_2 = 10 - 10 = 0.$ 

At this point we may move to either (2, 2), or to (1, 3). Suppose that we move to (2, 2).

$$x_{22} = \min \{\hat{s}_2, \hat{d}_2\} = \min \{30, 0\} = 0$$
  

$$\hat{s}_2 = 30 - 0 = 30, \quad \hat{d}_2 = 0 - 0 = 0$$
  

$$x_{23} = \min \{\hat{s}_2, \hat{d}_3\} = \min \{30, 20\} = 20$$
  

$$\hat{s}_2 = 30 - 20 = 10, \quad \hat{d}_3 = 20 - 20 = 0$$
  

$$x_{24} = \min \{\hat{s}_2, \hat{d}_4\} = \min \{10, 50\} = 10$$
  

$$\hat{s}_2 = 10 - 10 = 0, \quad \hat{d}_4 = 50 - 10 = 40$$
  

$$x_{34} = \min \{\hat{s}_3, \hat{d}_4\} = \min \{40, 40\} = 40$$
  

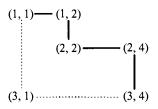
$$\hat{s}_3 = 40 - 40 = 0, \quad \hat{d}_4 = 40 - 40 = 0.$$

	1	2	3	4	$s_i$
1	2	3	4	9	20
2	14	12	5	1	30
3	12	15	9	3	40
$d_{j}$	10	10	20	50	

## Figure 10.14. An example of degeneracy.

Figure 10.15. Initial (degenerate) basic feasible solution.

All other  $x_{ij}$ -variables are nonbasic and are assigned zero values. The initial basic feasible solution is given in Figure 10.15. As required, there are m + n - 1 = 3 + 4 - 1 = 6 basic variables forming a spanning tree. Note, however, that the basic feasible solution is degenerate since the basic variable  $x_{22} = 0$ . For each nonbasic variable we calculate  $z_{ij} - c_{ij}$  by the dual variable method. The values are displayed in circles in Figure 10.15 for the nonbasic variables. Because  $z_{31} - c_{31} = 1$ , then  $x_{31}$  enters the basis. The corresponding cycle is as follows:



 $x_{31} = \min \{\hat{x}_{11}, \hat{x}_{22}, \hat{x}_{34}\} = \min \{10, 0, 40\} = 0$ 

 $x_{11} = 10 - 0 = 10$   $x_{21} = 10 + 0 = 10$   $x_{22} = 0 - 0 = 0$  (leaves the basis)  $x_{24} = 10 + 0 = 10$  $x_{34} = 40 - 0 = 40.$ 

Note that  $x_{22}$  leaves the basis and  $x_{31}$  enters the basis at a zero level. This results in the same extreme point solution, but a different basis. The new basis and the new  $(z_{ij} - c_{ij})$ -values for the nonbasic variables are shown in Figure 10.16. Since  $z_{ij} - c_{ij} \le 0$  for each nonbasic variable, the current solution is optimal.

Notice that in this example we have

 $20 = s_1 = d_1 + d_2 = 10 + 10$ 

Figure 10.16. Optimal basic feasible solution.

or, in other words, the sum of a subset of the supplies equals that for a subset of the demands. We shall show that this is always true when degeneracy occurs in the transportation problem.

### A Necessary Condition for Degeneracy in the Transportation Problem

Suppose that at some iteration of the transportation algorithm we obtain a degenerate basic feasible solution, such as that shown in Figure 10.17. Deleting one of the degenerate cells disconnects the tree into several components as shown in Figure 10.18. Summing the supply constraints over the variables in one of the components, say,  $C_1$ , we obtain

$$\sum_{C_1} x_{ij} = \sum_{C_1} s_i.$$

Summing the demand constraints over the variables in the same component, we get

$$\sum_{C_1} x_{ij} = \sum_{C_1} d_j.$$

Together, these equations imply that

$$\sum_{C_1} s_i = \sum_{C_1} d_j.$$

Thus, a necessary condition for the presence of degeneracy is that a proper subset of the rows and columns have their total supply equal to their total demand. Therefore, there is no degeneracy (and cycling) if no such proper subset exists (see Exercise 10.21).

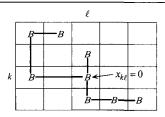


Figure 10.17. A degenerate basis.

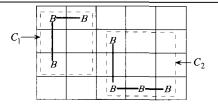


Figure 10.18. Components created by deleting a zero basic cell.

# **10.6 THE SIMPLEX TABLEAU ASSOCIATED WITH A TRANSPORTATION TABLEAU**

We have all of the information available to construct the simplex tableau associated with a transportation tableau, if we so desire. In Section 10.3, a method was described for calculating the updated column vector  $\mathbf{y}_{ij}$ . In Section

10.4, we saw how to calculate  $z_{ij} - c_{ij}$  for a nonbasic variable  $x_{ij}$ . This information together with the basic solution provide all the necessary entries in the simplex tableau.

As an example, consider the transportation problem given by the following data:

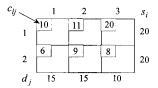


Figure 10.19 presents the initial transportation tableau and the associated simplex tableau (including the artificial variable). Examining either tableau, we see that  $x_{21}$  enters the basis and  $x_{22}$  leaves. We ask the reader to verify the entries in the simplex tableau by generating the  $(z_{ij} - c_{ij})$ - and the  $y_{ij}$ -values from the transportation tableau.

# 10.7 THE ASSIGNMENT PROBLEM: (KUHN'S) HUNGARIAN ALGORITHM

An important special case of the transportation problem is the case where m = n, each  $s_i = 1$ , and each  $d_j = 1$ . This special case is called the *assignment* problem. As an example, suppose that we have m individuals and m jobs. If

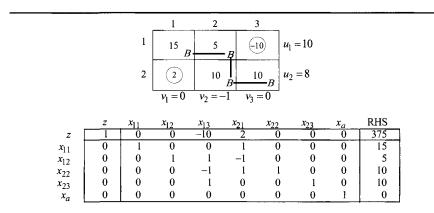


Figure 10.19. An initial transportation tableau and the associated simplex tableau.

individual *i* is assigned to job *j*, the cost incurred will be  $c_{ij}$ . We wish to find the minimal cost assignment or a *one-to-one matching* of individuals to jobs. In each basic feasible solution  $x_{ij} = 1$  means that individual *i* is assigned to job *j*, and  $x_{ii} = 0$  indicates that individual *i* is not assigned to job *j*.

Because the assignment problem is a special case of the transportation problem, we could apply the transportation algorithm developed in this chapter. Note, however, as will be discussed in more detail, that the constraints of the assignment problem admit exactly m positive variables at each basic feasible solution. The number of basic variables is 2m - 1. Thus, if the transportation algorithm is used, we would have m - 1 basic variables at zero level, leading to a highly degenerate problem. A partial resolution of this difficulty is addressed in Section 10.8. In this section, we shall exploit the special structure of the assignment problem to derive a competitive primal-dual type of algorithm.

A mathematical model for the assignment problem is given as follows:

Minimize 
$$\sum_{i=1}^{m} \sum_{j=1}^{m} c_{ij} x_{ij}$$
  
subject to 
$$\sum_{j=1}^{m} x_{ij} = 1, \qquad i = 1,...,m$$
$$-\sum_{i=1}^{m} x_{ij} = -1, \qquad j = 1,...,m$$
$$x_{ii} = 0 \text{ or } 1, \qquad i, j = 1,...,m.$$

In matrix form, the assignment problem can be stated as follows:

Minimize cx  
subject to 
$$Ax = b$$
  
 $x_{ij} = 0 \text{ or } 1, \quad i, j = 1,..., m,$ 

where  $\mathbf{x} = (x_{11}, ..., x_{1m}, ..., x_{m1}, ..., x_{mm})^t$ , **A** is a  $2m \times m^2$  matrix whose (i, j)th column is  $\mathbf{a}_{ij} = \mathbf{e}_i - \mathbf{e}_{m+j}$  for i = 1, ..., m and j = 1, ..., m, and  $b = (1, -1)^t$ , where **1** is a row-vector of *m* ones. Thus, we see that **A** is the same constraint matrix as that for the transportation problem. The underlying graph is bipartite, and so the assignment problem is sometimes referred to as a "minimum weighted matching problem on a bipartite graph," with weights  $c_{ij}$ . Applying the total unimodularity property of **A**, we know that an optimal basic feasible solution to the assignment problem with the constraint  $x_{ij} = 0$  or 1 replaced by  $x_{ij} \ge 0$  will be all integer. Furthermore, as a result of the constraints, no  $x_{ij}$  value can exceed 1. Hence, all  $x_{ij}$  values will be either 0 or 1 in an optimal solution to the linear program. This permits us to replace the constraint  $x_{ij} = 0$  or 1 by the constraint  $x_{ij} \ge 0$ . Thus, we obtain the following:

$$\begin{array}{rcl} \text{Minimize} & \mathbf{cx} \\ \text{subject to} & \mathbf{Ax} &= \mathbf{b} \\ & \mathbf{x} &\geq \mathbf{0}. \end{array}$$

It is interesting to note that any transportation problem can be equivalently transformed into (its special case) an assignment problem. This is readily, although inefficiently, accomplished by making  $s_i$  copies of origin  $O_i$ , each with a unit supply for i = 1,...,m, and similarly, by making  $d_j$  copies of destination  $D_j$ , each with a unit demand for j = 1,...,n. The problem hence becomes one of matching the  $d = \sum_i s_i = \sum_j d_j$  units of supply and demand, where the cost of matching a unit of supply from a copy of  $O_i$  to a unit of demand at a copy of  $D_j$  is  $c_{ij}$ .

Observe that the assignment polytope has m! extreme points. Viewing the assignment constraints as matching *m* "origins"  $O_i$ , i = 1,...,m, to *m* destinations  $D_j$ , j = 1,...,m, there are evidently m! possible matchings, each corresponding to some permutation of the destinations being matched with the origins  $O_1, ..., O_m$ . For each matching, choosing the corresponding  $x_{ii}$  variables that equal 1 as basic variables, we obtain m basic variables that are unity. Figure 10.20a depicts the situation for some matching with m = 4. To complete the basis, we need to select (m - 1) (degenerate) variables or arcs so that the resulting graph is connected and hence, a tree. (Note that a connected assignment subgraph with (2m - 1) arcs cannot contain a cycle.) Figure 10.20b shows one choice of degenerate basic arcs. Because every feasible integer solution is a matching, and every matching is an extreme point of the assignment polytope, the assignment polytope has m! vertices. Moreover, every basic feasible solution has (m - 1)degenerate arcs, as noted earlier. In fact, it can be shown that every vertex has  $(2^{m-1})(m^{m-2})$  bases representing it. Furthermore, given any pair of extreme points  $x \neq y$ , either x and y are adjacent vertices or there exists a third extreme point z such that x and z are adjacent and so are y and z (see Exercises 10.41 and 10.42).

#### **The Dual Problem**

The dual of the assignment problem, with the nonnegativity restrictions replacing the 0 - 1 constraints, can be written as follows:

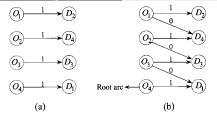


Figure 10.20. Matchings and basic feasible solutions.

Maximize 
$$\sum_{i=1}^{m} u_i - \sum_{j=1}^{m} v_j$$
  
subject to 
$$u_i - v_j \le c_{ij}, \qquad i, j = 1, ..., m$$
  
$$u_i, v_i \quad \text{unrestricted}, \qquad i, j = 1, ..., m$$

The complementary slackness conditions are given by

$$(c_{ij} - u_i + v_j)x_{ij} = 0, \quad i, j = 1, ..., m.$$

Thus, if we can find a set of feasible values for the  $\mathbf{x}$ ,  $\mathbf{u}$ ,  $\mathbf{v}$ , variables that satisfy complementary slackness, the resulting primal-dual solution will be optimal.

A feasible dual solution is given by

$$\hat{u}_{i} = \min_{\substack{1 \le j \le m \\ 1 \le i \le m}} \{c_{ij}\}, \qquad i = 1, ..., m$$

$$\hat{v}_{i} = -\min_{\substack{1 \le i \le m \\ 1 \le i \le m}} \{c_{ij} - \hat{u}_{i}\}, \qquad j = 1, ..., m$$

From this we see that  $\hat{u}_i$  is the minimum  $c_{ij}$  in row *i* and  $\hat{v}_j$  is the negative of the minimum  $c_{ij} - \hat{u}_i$  in column *j*.

## The Reduced Matrix

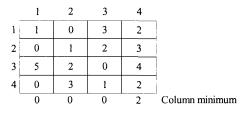
Consider a reduced cost coefficient matrix where  $c_{ij}$  is replaced by  $\hat{c}_{ij} = c_{ij} - u_i + v_j$ . In other words, the reduced cost matrix is obtained by first subtracting from each row the minimum in that row, and then on the resulting matrix subtracting from each column the minimum in that column. The reduced matrix will have a zero in every row and column, and all of its entries will be nonnegative. The reduced matrix is actually the matrix of dual slack variables (why?).

Suppose that we can find a feasible set of  $x_{ij}$ -variables such that each  $x_{ij}$  with value 1 is associated with a zero cell of the reduced matrix. Then, by complementary slackness, we can conclude that we have an optimal solution. What, then, constitutes a set of feasible  $x_{ij}$ -values? Reviewing the constraints of the assignment problem, it is clear that we must have exactly one  $x_{ij}$  in each row equal to 1 and exactly one  $x_{ij}$  in each column equal to 1. Thus, in a feasible solution, there will be exactly *m* of the  $x_{ij}$ -variables equal to 1, the rest being zero.

Let us illustrate the foregoing ideas with an example. Consider the following cost coefficient matrix for an assignment problem:

	1	2	3	4	Row minimum
1	3	2	5	4	2
2	0	1	2	3	0
3	4	1	-1	3	-1
4	2	5	3	4	2

Subtracting the row minimum from each element in the row, we get the following tableau:



Subtracting the column minimum in the new matrix from each element in the column, we get the reduced matrix as follows:

	1	2	3	4	
1	1	0	3	0	
2	0	1	2	1	$(=\hat{c}_{ij})$
3	5	2	0	2	
4	0	3	1	0	

Now, if we let  $x_{12}^* = x_{21}^* = x_{33}^* = x_{44}^* = 1$  and if we let all other  $x_{ij}^*$ -values be zero, then we have a feasible solution with positive  $x_{ij}$ -values associated with the indicated zero cells of the reduced matrix, thus producing an optimal solution.

It is not always so easy to find an optimal solution. Take, for example, the following cost matrix:

	1	2	3	
1	2	5	7	
2	4	2	1	$(=c_{ij})$
3	2	6	5	

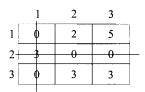
The reduced matrix is given by:

	1	2	3	
1	0	2	5	
2	3	0	0	$(=\hat{c}_{ij})$
3	0	3	3	

Here, it is not possible to set three of the  $x_{ij}$ -variables equal to 1 such that all three positive  $x_{ij}$ -values occur in zero cells and no two positive  $x_{ij}$ -values occur in the same row or column.

## **A Partial Solution**

Notice that for the foregoing reduced matrix, the maximum number of  $x_{ij}$  variables associated with the zero cells, which can be set equal to 1 without any two positive  $x_{ij}$ -values occurring in the same row or column, is two. For example, we might let  $x_{11} = x_{22} = 1$ , or  $x_{11} = x_{23} = 1$ , or  $x_{31} = x_{22} = 1$ , or  $x_{31} = x_{23} = 1$ . In this case, the maximum number of cells having zero  $\hat{c}_{ij}$ -values such that no two cells occupy the same row or column is two. The corresponding cells are called *independent*. Notice also that if we were to draw a set of lines through the rows and columns to *cover the zeros* so that there is at least one line through each zero, the minimum number of such lines for this matrix is two: A line through column 1 and a line through row 2.



We see in this example that the maximum number of independent zero cells and the minimum number of lines required to cover the zeros are equal. This result, which is true in general, is given by the following theorem. We shall not prove this theorem here. (In Chapter 12, Exercise 12.17 asks the reader to show that this theorem is a special case of the maximal flow-minimal cut theorem for networks. At that time we also suggest a method for systematically finding the required number of lines. Also, see Exercise 10.38 and Exercise 10.39.)

## Theorem 10.1

The maximum number of independent zero cells in a reduced assignment matrix is equal to the minimum number of lines to cover all the zeros in the matrix.

## Modifying the Reduced Matrix

Suppose that we have not yet obtained an optimal solution, that is, we cannot find a feasible set of positive  $x_{ij}$ -values associated with the zero cells of the reduced matrix. Consider the covered matrix obtained by covering the zeros in the reduced matrix by using the fewest number of lines. Let k be the number of lines required. Also, let  $S_r = \{i_1, i_2, ...\}$  be the set of uncovered rows and  $S_c = \{j_1, j_2, ...\}$  be the set of uncovered rows and  $S_c = \{j_1, j_2, ...\}$  be the set of uncovered columns. Define  $\overline{S}_r = M - S_r$  and  $\overline{S}_c = M - S_c$ , where  $M = \{1, 2, ..., m\}$ . Finally, let p be the number of rows in  $S_r$  and q be the number of columns in  $S_c$ . Then, k = (m - p) + (m - q).

Let  $c_0$  be the minimum uncovered element, that is,

$$c_0 = \min_{\substack{i \in S_r \\ j \in S_c}} \{\hat{c}_{ij}\} > 0.$$

It can be easily demonstrated that a new dual feasible solution is given by

$$\begin{split} \overline{u}_{i} &= \hat{u}_{i} + c_{0}, & i \in S_{r} \\ \overline{u}_{i} &= \hat{u}_{i}, & i \in \overline{S}_{r} \\ \overline{v}_{j} &= \hat{v}_{j}, & j \in S_{c} \\ \overline{v}_{j} &= \hat{v}_{j} + c_{0}, & j \in \overline{S}_{c}. \end{split}$$

In the reduced matrix having elements  $c_{ij} - u_i + v_j$ , this is equivalent to subtracting  $c_0$  from each uncovered row and adding  $c_0$  to each covered column. Another way to view this is that  $c_0$  is subtracted from each uncovered element and added to each twice-covered element. The new reduced cost coefficient matrix has nonnegative elements and a zero in every row and column (why?).

For the previous  $3 \times 3$  matrix, we have  $c_0 = \min \{2, 5, 3, 3\} = 2$ and the new reduced cost matrix is given by:

	1	2	3
1	0	0	3
2	5	0	0
3	0	1	1

Notice that now a feasible set of  $x_{ij}$ -values exists having positive  $x_{ij}$ -values associated with the zero cells (zero dual slack variables).

Note that primal feasibility is attained, dual feasibility is maintained (since the entries in the reduced cost matrix are nonnegative), and finally, complementary slackness holds true (since  $x_{ij} = 1$  only if the corresponding dual slack is zero). Thus, the Karush–Kuhn–Tucker conditions are satisfied and an optimal solution given by  $x_{12}^* = x_{23}^* = x_{31}^* = 1$  (with all other  $x_{ij}^*$ -values equal to 0) is at hand.

#### Summary of the Hungarian Algorithm

The algorithm developed in this section may be summarized as follows.

## **INITIALIZATION STEP**

For each row of the cost matrix, subtract the minimum element in the row from each element in the row. For each column of the resulting matrix, subtract the minimum element in the column from each element in the column. The result is a reduced matrix.

### MAIN STEP

- 1. Draw the minimum number of lines through the rows and columns to cover all zeros in the reduced matrix. If the minimum number of lines is *m*, then an optimal solution is available. Otherwise, go to Step 2.
- 2. Select the minimum uncovered element. Subtract this element from each uncovered element and add it to each twice-covered element. Return to Step 1.

## An Example

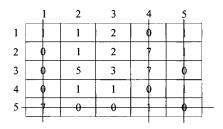
Consider the following cost matrix:

	1	2	3	4	5
1	2	3	5	1	4
2	-1	1	3	6	2
3	-2	4	3	5	0
4	1	3	4	1	4
5	7	1	2	1	2

The reduced matrix is as follows:

	1	2	3	4	5	
1	1	2	3	Ø	2	
2	Ø	2	3	7	2	
3	Ø	6	4	7	1	
4	Ø	2	2	0	2	
5 -	6	0	0	•	0	

Here, the minimum number of lines to cover all zeros is three. The minimum uncovered element is 1. Subtracting this from each uncovered element, and adding it to each twice–covered element, yields the following reduced matrix:



Again, we do not have an optimal solution at hand. The minimum uncovered element is 1. Subtracting 1 from each uncovered element, and adding it to each twice-covered element, leads to the following reduced matrix:

	1	2	3	4	5
1	1	0	1	0	1
2	0	0	1	7	1
3	0	4	2	7	0
4	0	0	0	0	1
5	8	0	0	2	1

In this matrix, an optimal solution is given by  $x_{12}^* = x_{21}^* = x_{35}^* = x_{44}^* = x_{53}^* = 1$ and all other  $x_{ij}^*$ -values equal to zero.

In Exercise 10.40 we ask the reader to show that the Hungarian method for assignment problems is precisely the primal-dual algorithm applied to the assignment problem.

#### Finite Convergence of the Hungarian Algorithm

Whenever we cannot find a feasible set of  $x_{ij}$ -values having ones associated with the zero cells of the reduced matrix, we repeat the process of drawing lines and adjusting the reduced matrix. We show below that we can only do this a finite number of times before an optimal solution is found. Clearly, an optimal solution can be found if all reduced costs become zero. To show finiteness we note that the reduced costs are always nonnegative and that

$$\begin{split} \sum_{i} \sum_{j} \hat{c}_{ij} - \sum_{i} \sum_{j} \overline{c}_{ij} &= \sum_{(S_r, S_c)} (\hat{c}_{ij} - \overline{c}_{ij}) + \sum_{(S_r, \overline{S}_c)} (\hat{c}_{ij} - \overline{c}_{ij}) \\ &+ \sum_{(\overline{S}_r, S_c)} (\hat{c}_{ij} - \overline{c}_{ij}) + \sum_{(\overline{S}_r, \overline{S}_c)} (\hat{c}_{ij} - \overline{c}_{ij}) \\ &= \sum_{(S_r, S_c)} c_0 + \sum_{(S_r, \overline{S}_c)} 0 + \sum_{(\overline{S}_r, \overline{S}_c)} 0 + \sum_{(\overline{S}_r, \overline{S}_c)} (-c_0) \\ &= pqc_0 - (m-p)(m-q)c_0 \\ &= m(p+q-m)c_0. \end{split}$$

But p + q is the number of uncovered rows and columns, so that

$$p+q-m=(2m-k)-m=m-k,$$

where k is the total number of covered rows and columns. By Theorem 10.1, k is also the maximum number of independent zero cells. In particular, k < m because otherwise, we would have had an optimal solution at the last iteration. Therefore,

$$\sum_{i} \sum_{j} (\hat{c}_{ij} - \overline{c}_{ij}) = m(m-k)c_0$$

is a positive integer provided that the original cost matrix consists of integers. Because the entries in the reduced cost matrix are always nonnegative by construction, and because the sum of the entries is reduced by a positive integer at each iteration, the algorithm stops in a finite number of steps. At termination we have an optimal solution since the Karush-Kuhn-Tucker conditions hold true.

As a final insight with respect to the Hungarian method, consider the following variation in the method. Suppose that at each step of covering the zeros of the reduced matrix, in lieu of using the fewest number of lines k, we cover the zeros using some  $\overline{k} < m$  lines, if possible (else, an optimal solution is at hand). As before, then, let  $c_0$  be the minimum resultant uncovered element and suppose that we perform the same type of reduction operation. From the foregoing discussion or the corresponding dual solution adjustment, we have that the difference between the new and the previous dual objective values is given by

$$\begin{split} & [\sum_{i} \overline{u}_{i} - \sum_{j} \overline{v}_{j}] - [\sum_{i} \hat{u}_{i} - \sum_{j} \hat{v}_{j}] \\ &= c_{0} \left| S_{r} \right| - c_{0} \left| \overline{S}_{c} \right| = c_{0} (m - \left| \overline{S}_{r} \right| - \left| \overline{S}_{c} \right|) = c_{0} (m - \overline{k}) \ge 1 \,. \end{split}$$

Hence, we obtain a dual ascent by at least a unit, and since the dual objective value is bounded above, we will converge in a finite number of iterations. Observe, however, that in order to maximize the dual ascent at each iteration, it is not simply sufficient to select the minimum number of lines  $\overline{k} = k$  to cover the zeros of the reduced matrix because the value  $c_0$  is also governed by this covering process. That is, we can try and devise a mechanism to cover the zeros using  $\overline{k} < m$  lines, whenever possible, such that the resultant product  $c_0(m-\overline{k})$  is maximized in order to accelerate the convergence process. The Notes and References section cites some improved modifications of the Hungarian method conducted along these lines.

## 10.8 ALTERNATING PATH BASIS ALGORITHM FOR ASSIGNMENT PROBLEMS

We have seen that every basic feasible solution to the assignment problem has degeneracy of order (m - 1). In fact, it has been empirically observed that typically 90 percent of the pivots used to solve the assignment problem by the usual primal simplex algorithm are degenerate when  $m \ge 500$ . This should not be surprising since we know that every non-optimal vertex is either adjacent to an optimal vertex or is adjacent to a neighbor of this optimal vertex. Hence, it stands to reason that if we devise a primal simplex algorithm that circumvents a sizeable portion of the degenerate pivots, then a significant savings in computational effort will result. The alternating path basis algorithm is a step in this direction. This algorithm is a special case of the strongly feasible network simplex algorithm discussed in Chapter 9, in which we additionally designate an origin node as the root node. For the assignment problem, a strongly feasible basis that has an origin node as a root node is called an *alternating path basis*. Because the algorithm encounters only strongly feasible bases, that is, bases in which all degenerate arcs point toward the root, it automatically circumvents

several bases representing the extreme points of the assignment polytope. As a result, this procedure yields about a 25% savings in pivots over the usual network simplex algorithm.

Figure 10.20b shows an alternating path basis that is a chain graph. Such a basis can always be used to initialize the algorithm, given any choice of a starting one-to-one matching. (Exercise 10.47 indicates why this may be an advantageous starting point in the absence of any other information.) Figure 10.21a displays a typical alternating path basis. Figure 10.21b exhibits a basis representing this same extreme point that is *not* an alternating path basis (why?). Note that the name "alternating path" arises from the fact that the arcs having flows of one and zero alternate on the chain from any node to the root node. These arcs are respectively called *one-arcs* and *zero-arcs*. Observe, however, that not any feasible basis having an origin node as a root node and having onearcs and zero-arcs alternating is an alternating path basis. For example, consider the basis obtained (with m = 5) in Figure 10.21b by removing  $O_3$ ,  $D_3$ ,  $O_7$ , and  $D_7$  along with their incident arcs. In fact, it can be easily shown (see Exercise 10.45) that a feasible basis is an alternating path basis if and only if all one-arcs are pointing away from the root. This holds if and only if an origin node is a root node having one incident basic arc (other than the root arc), and all other origin nodes have exactly two incident arcs. This gives a special structure to an alternating path basis that can be algorithmically exploited.

The algorithm using alternating path bases follows exactly the strongly feasible tree network simplex procedure of Chapter 9. However, some specializations are possible. For example, observe that a pivot with entering arc  $(O_i, D_j)$  is nondegenerate if and only if  $D_j$  is a successor of  $O_i$ , that is,  $O_i$  lies on the chain from  $D_j$  to the root node. Whether the pivot is degenerate or not, the leaving arc, by the strongly feasible tree rule, is the one incident at  $O_i$  in the basis equivalent chain or in the cycle that is formed by adding  $(O_i, D_j)$  to the basis graph. By noting that each origin node has a unique immediate successor, which is the destination node assigned to it, the tree may be stored by considering each such origin–destination pair as a single "married" unit, thereby reducing the storage and updating requirements by roughly one–half. We ask the reader to explore these specializations in Exercise 10.50.

Computationally, the primal-dual algorithm of the previous section dominates the alternating path basis algorithm for totally dense problems when the cost parameters are in the range 0–100. However, unlike the primalsimplex-based approaches, the primal-dual algorithm is quite sensitive to ranges in cost coefficients, as evident from its computational complexity. (It is also instructive to examine its finite convergence arguments.) Hence, the primal-simplex-based approaches dominate this algorithm for cost ranges exceeding 0–1000. Nonetheless, as the papers cited in the Notes and References section indicate, primal-dual types of algorithms do provide competitive alternatives to primal-simplex-based approaches for the assignment problem.

## **10.9 A POLYNOMIAL-TIME SUCCESSIVE SHORTEST PATH APPROACH FOR ASSIGNMENT PROBLEMS**

In this section, we will briefly present a polynomial-time algorithm for assignment problems based on solving a succession of shortest path problems. Although specialized polynomial-time techniques for solving shortest path problems on digraphs that do not contain any negative cost circuits will be discussed later in Chapter 12, we shall be content here to assume that a procedure is available that polynomially produces a basic optimal solution to a shortest path network flow problem as defined later. Computationally, when the procedure described in this section is used in conjunction with an efficient shortest path algorithm, it has been found to run up to seven times faster than the alternating path basis algorithm of the previous section.

Let us present the fundamental algorithmic strategy of a successive shortest path approach using an example with m = 3 and with cost coefficients as given below:

	1	2	3
1	3	2	2
2	1	3	4
3	1	5	2

Suppose that at any intermediate step of the procedure, we have at hand a partial assignment solution in which some origin–destination pairs are *tentatively* 

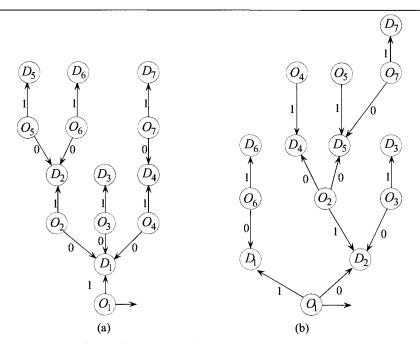


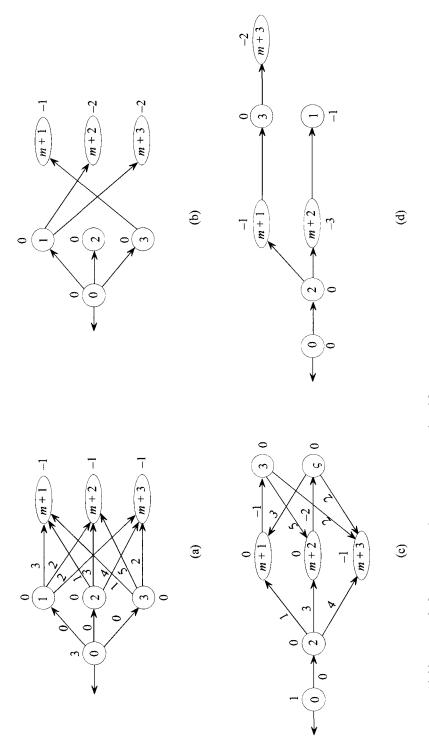
Figure 10.21. Alternating path basis for assignment problems.

matched. Let the sets UO and UD, respectively, contain the unassigned or active origin and destination nodes, and let  $\overline{UO}$  and  $\overline{UD}$  be their respective complements. To begin with,  $\overline{UO}$  and  $\overline{UD}$  are both empty. Let  $\overline{\mathbf{x}}$  denote the present partial assignment solution. Hence,  $\overline{\mathbf{x}} = \mathbf{0}$  at the initialization step, and whenever an origin-destination assignment is made, the corresponding component of  $\overline{\mathbf{x}}$  will be set equal to one. Also, assume that currently  $|UO| = |UD| \ge 1$  so that  $\overline{\mathbf{x}}$  is infeasible to the assignment problem.

Given a partial solution  $\overline{\mathbf{x}}$ , we first execute the *shortest path step*. For this purpose, let us construct a special network from the assignment graph as follows. For convenience, let the origin node  $O_i$  be indexed as *i* for i = 1, ..., m, and let the destination node  $D_j$  be indexed as m + j for j = 1,..., m. Create an additional dummy root node 0 and connect this to each origin node in UO using a zero cost arc. (Let the flow on this arc be represented by the nonnegative variable  $z_i$ , for  $i \in UO$ .) For each  $(O_i, D_j)$  pair for which  $\overline{x}_{ij}$  is currently unity, create the reverse arc (m + j, i) and let the cost on this arc be  $-c_{ij}$ . (Let the flow on this arc be represented by the nonnegative variable  $y_{ij} \equiv 1 - x_{ij}$ ; note that currently, we therefore have  $\overline{y}_{ij} = 0$ .) All the other  $(O_i, D_j)$  arcs in the assignment graph for which  $\overline{x}_{ij} = 0$  are present as the usual arcs (i, m + j) in this new graph with the same variable  $x_{ii}$  and cost  $c_{ii}$ . Next, place a supply of |UD|= |UO| at node 0, and place a demand of one unit at each of the destination nodes m + j for  $D_j \in UD$ . Let all the other nodes be transshipment nodes. The resulting network flow problem can be solved as the shortest path problem  $SP(\bar{\mathbf{x}})$ , which seeks a shortest path from node 0 to all the origin and destination nodes in this network (not just to  $D_i \in UD$ ). Exercises 10.53 asks the reader to show that  $SP(\bar{\mathbf{x}})$  actually results from relaxing the assignment problem by aggregating the unassigned origin node constraints; using the transformation  $y_{ii}$ =  $1 - x_{ij}$  for each  $(O_i, D_j)$  pair for which  $\overline{x}_{ij} = 1$ ; and tentatively relaxing the nonnegativity restriction on the latter  $x_{ij}$ -variables (i.e., not imposing  $y_{ij} \le 1$  in  $SP(\overline{\mathbf{x}})).$ 

Note that  $SP(\overline{\mathbf{x}})$  is feasible, (i.e., a path exists from node 0 to each of the origin and destination nodes in the underlying network for  $SP(\overline{\mathbf{x}})$ ), since we are considering a complete bipartite assignment network problem. (For a problem on a non-complete bipartite graph, if  $SP(\overline{\mathbf{x}})$  is infeasible, then so is the original assignment problem—see Exercise 10.46.) Hence, if  $SP(\overline{\mathbf{x}})$  is not unbounded, that is, it does not contain any circuit having a total negative cost, then it has an optimal solution. This is clearly so for the starting problem  $SP(\overline{\mathbf{x}})$  with  $\overline{\mathbf{x}} = \mathbf{0}$ , since the graph for this problem has all the original assignment graph arcs, and

has a supply of m at the root node 0 and a demand of one at each of the destination nodes m + j, j = 1, ..., m. This is depicted in Figure 10.22a, where the supplies and demands are shown against each node and the costs are shown on the respective arcs. In fact, an optimal basic feasible solution here has basic arcs  $(0, i), i = 1, ..., m, and (k_i, m + j), j = 1, ..., m, where k_i \in argmin \{ c_{ij} : i = 1, ..., m, where k_i \in argmin \}$ m}. Figure 10.22b shows an optimal basis for the example problem, where the optimal dual variables are shown against the nodes. Later, we show that the primal feasible problem  $SP(\bar{\mathbf{x}})$  is always dual feasible as well, and hence always has an optimal solution. In this case, efficient polynomial-time algorithms described in Chapter 12 may be used to obtain a basic optimal solution. Let  $T(\bar{\mathbf{x}})$  represent the corresponding optimal basis tree, which will, in fact, be an arborescence with node 0 as the root node (e.g., see Figures 10.22b and 10.22d). The next step of the algorithm is the *flow augmentation step*. In particular, the basis tree  $T(\bar{\mathbf{x}})$  obtained at the previous step gives shortest paths from node 0 through some unassigned origin nodes, to all the unassigned destination nodes. Let us pick any such destination node m + j (which has a unit demand) and trace the chain (reverse path) to the root node 0. This chain must finally pass through some unassigned origin node i, say, before reaching the root node 0. Along the corresponding path from i to m + j, let us complement the partial assignment values. Note that since the origin and destination nodes alternate on this path, as do the zero and one partial assignment values, the origin and destination nodes in UO or UD on this path remain in these respective sets. Additionally, we have  $i \in UO$  and  $(m + i) \in UD$ , so that the cardinality of UO (and hence, UD) falls by one. Observe that, in effect, this amounts to sending a unit of flow along this path (from node 0), where the  $x_{ij}$ -variables on this path go from  $\overline{x}_{ij} = 0$  to  $\overline{x}_{ij} = 0$ 1, and the  $y_{ij}$ -variables on this path also go from  $\overline{y}_{ij} = 0$  to  $\overline{y}_{ij} = 1$ , i.e., the corresponding  $x_{ij}$ -variables transition from  $\overline{x}_{ij} = 1$  to  $\overline{x}_{ij} = 0$ ; hence, the complementation process. If there is another chain (reverse path) from another unassigned destination node to the root node 0 that goes through some other origin node in the updated UO set, then this step is repeated with respect to this path. This is carried out sequentially until the final updated graph contains no such path. Note that any two paths considered sequentially at this step must be disjoint since the basis tree has no cycles. If UD (and hence, UO) is empty at the end of this step, then as shown later, the current assignment  $\overline{\mathbf{x}}$  is optimal. Otherwise, we return to the shortest path step and repeat the procedure. Since UD drops by at least one at each iteration, we can loop through these two steps at most *m* times, which yields an  $O(m^4)$  polynomial-time algorithm (assuming that the complexity of the shortest path algorithm is  $O(m^3)$ -see Chapter 12).





For the example problem, we can trace a path  $\{0, 3, m + 1\}$  to destination node 1 in Figure 10.22b at the flow augmentation step. This gives  $\overline{x}_{31} = 1$ , UO =  $\{1, 2\}$ , and UD =  $\{2, 3\}$ . A second path to destination 2 can be traced as  $\{0, 1, m + 2\}$ , which yields  $\overline{x}_{12} = 1$ , UO =  $\{2\}$ , and UD =  $\{3\}$ . No additional disjoint paths can be traced, and so currently we have the partial assignment solution  $\overline{x}_{12} = \overline{x}_{31} = 1$ , and  $\overline{x}_{ii} = 0$  otherwise.

Repeating the shortest path step, the new  $SP(\bar{\mathbf{x}})$  graph obtained is shown in Figure 10.22c. An optimal basis tree (arborescence)  $T(\bar{\mathbf{x}})$  for this problem is shown in Figure 10.22d. At the flow augmentation step, we trace the path {0, 2, m + 1, 3, m + 3} from node 0 to the unassigned destination node m + 3. Note that currently,  $\bar{x}_{21} = 0$ ,  $\bar{x}_{31} = 1$  (i.e.,  $\bar{y}_{31} = 0$ ), and  $\bar{x}_{33} = 0$  alternate on this path. Complementing these values, we get  $\bar{x}_{21} = 1$ ,  $\bar{x}_{31} = 0$  (i.e.,  $\bar{y}_{31} = 1$ ), and  $\bar{x}_{33} = 1$ . The value  $\bar{x}_{12} = 1$  remains unaffected. Hence, the resulting assignment solution is  $\bar{x}_{12} = \bar{x}_{21} = \bar{x}_{33} = 1$ , and  $\bar{x}_{ij} = 0$  otherwise, with  $UO = UD = \emptyset$ . We therefore terminate, claiming this solution to be optimal, with the corresponding optimal dual solution to the final shortest path problem  $SP(\bar{\mathbf{x}})$  solved, as shown against the nodes in Figure 10.22d.

To justify this algorithm, consider an optimal basis tree  $T(\bar{\mathbf{x}})$  for the shortest path problem  $SP(\bar{\mathbf{x}})$  at some iteration. Note that, as shown above, an optimal solution exists for  $SP(\bar{\mathbf{x}})$  at the initial step when  $\bar{\mathbf{x}} = 0$ . Presently, assume that an optimum exists for the current shortest path problem  $SP(\bar{\mathbf{x}})$ corresponding to the given partial assignment  $\overline{\mathbf{x}}$ , and we shall inductively verify later than an optimum must then exist for the subsequent shortest path problem in case there remain unassigned origins and destinations. Accordingly, let  $\overline{\mathbf{w}} = (\overline{w}_1, ..., \overline{w}_m, \overline{w}_{m+1}, ..., \overline{w}_{m+m})$  be the associated set of optimal dual multipliers for  $SP(\overline{\mathbf{x}})$ . Note that if  $\overline{x}_{ij} = 0$ , then arc (i, m + j) is present in the problem  $SP(\bar{\mathbf{x}})$  and we have  $\overline{w}_i - \overline{w}_{m+j} \le c_{ij}$ , with this constraint holding as an equality if the arc (i, m + j) belongs to  $T(\bar{\mathbf{x}})$ . On the other hand, if  $\bar{x}_{ij} = 1$ , then arc (m + j, j)i) is present in the problem  $SP(\bar{\mathbf{x}})$  with a cost  $-c_{ij}$  and, moreover, this arc must belong to the shortest path tree  $T(\bar{\mathbf{x}})$  since this is the only arc coming into node *i*  $\in \overline{UO}$ . Therefore, we have  $\overline{w}_{m+i} - \overline{w}_i = -c_{ij}$  or  $\overline{w}_i - \overline{w}_{m+j} = c_{ij}$ . Consequently,  $\overline{\mathbf{w}}$  is dual feasible to the assignment problem: Minimize {cx :  $Ax = b, x \ge 0$ } and is complementary slack with respect to  $\overline{\mathbf{x}}$  (why?). Moreover, the tree  $T(\overline{\mathbf{x}})$ also contains the arcs  $(0, i), \forall i \in UO$ , because these are the only arcs coming into the respective unassigned origin nodes. Hence, we also have  $\overline{w}_i = 0, \forall i \in$ UO.

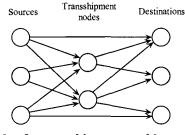


Figure 10.23. Example of a transshipment problem.

Now, let  $\overline{\mathbf{x}}^{new}$  be the revised partial assignment solution obtained from  $\overline{\mathbf{x}}$ based on the flow augmentation step. Consider any (i, j) for which  $\overline{x}_{ii}^{\text{new}} = 1$ . If  $\overline{x}_{ij} = 1$  also, then the arc (m + j, i) belongs to  $T(\overline{\mathbf{x}})$  as indicated above and we have  $\overline{w}_{m+i} - \overline{w}_i = -c_{ii}$ , i.e.,  $\overline{w}_i - \overline{w}_{m+i} = c_{ii}$ . On the other hand, if  $\overline{x}_{ii} = 0$ , then the arc (i, m + j) must have been present in  $T(\bar{\mathbf{x}})$  to be involved in the flow augmentation step (whence we obtained  $\overline{x}_{ii}^{\text{new}} = 1$ ), and so we again have  $\overline{w}_i - \overline{w}_{m+i} = c_{ii}$ . Consequently,  $\overline{\mathbf{x}}^{\text{new}}$  is also complementary slack with respect to  $\overline{\mathbf{w}}$ . Hence, if  $\overline{\mathbf{x}}^{new}$  is a feasible assignment solution, that is, the revised UD = $\emptyset$ , then it is optimal. Otherwise, we construct the problem  $SP(\overline{x}^{new})$ . But for  $SP(\overline{\mathbf{x}}^{new})$ , the solution  $\overline{\mathbf{w}}$  is still *dual feasible*, because (a) for the  $z_i$ -arcs,  $i \in$ UO, we have  $\overline{w}_0 - \overline{w}_i = 0$  since  $\overline{w}_0 \equiv 0$ , and  $\overline{w}_i = 0, \forall i \in UO$  from above; (b) for the  $x_{ij}$ -arcs we have  $\overline{w}_i - \overline{w}_{m+j} \le c_{ij}$  since  $\overline{w}$  is dual feasible to the assignment problem; and (c) for the  $y_{ij}$ -arcs (corresponding to  $\overline{x}_{ij}^{\text{new}} = 1$ ), we have  $\overline{w}_{m+j} - \overline{w}_i = -c_{ij}$ , i.e.,  $\overline{w}_i - \overline{w}_{m+j} = c_{ij}$  since  $\overline{\mathbf{x}}^{\text{new}}$  is complementary slack with respect to  $\overline{\mathbf{w}}$  from above. Hence,  $SP(\overline{\mathbf{x}}^{new})$  is primal and dual feasible; therefore, it has an optimal solution. The algorithmic process can now continue, and after at most *m* iterations, we achieve optimality.

#### **10.10 THE TRANSSHIPMENT PROBLEM**

In the transportation problem studied in this chapter we have assumed that each point is either an origin, where goods are available, or a destination, where goods are required. Suppose that, in addition, there are intermediate points where goods are neither available nor required, but where goods can be transshipped. The problem of finding a shipping pattern having the least cost is called the *transshipment problem* and is illustrated in Figure 10.23.

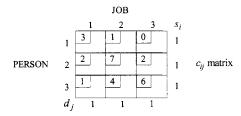
This problem is a particular type of network flow problem that can be solved directly using the network simplex algorithm of Chapter 9, for example. It is also possible to convert this problem into a transportation problem by tracing shortest paths between each origin-destination pair (see Exercise 9.27).

Another procedure for converting the model into a transportation problem is to add buffer stocks at certain nodes, as discussed in Exercise 10.51.

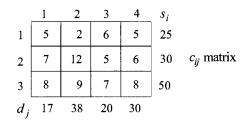
## EXERCISES

[10.1] Consider the following transportation problem:

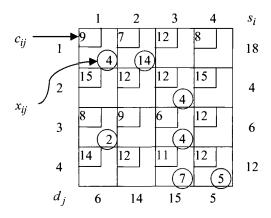
- a. Construct a basic feasible solution by the northwest corner method. Show the basis tree.
- b. Find an optimal solution.
- [10.2] Solve the following assignment problem by the transportation method:



[10.3] Consider the transportation problem corresponding to the following tableau:



- a. Solve the problem by the transportation algorithm.
- b. Suppose that  $c_{24}$  is replaced by 2. Without resolving the problem, find a new optimal solution.
- c. How large should  $c_{12}$  be made before some optimality condition of the solution in Part (a) is violated?
- [10.4] The following is a transportation tableau:



- a. Is the solution basic?
- b. Show that the solution is optimal.
- c. Does this problem have alternative optimal solutions?
- d. Give the original linear programming problem and its dual.
- e. Derive the optimal solution to the dual problem.
- f. Give the optimal simplex tableau associated with the foregoing transportation tableau.
- g. Suppose that  $c_{43}$  is increased from 11 to 15. Is the solution still optimal? If not, find a new optimal solution.
- [10.5] Consider Exercise 10.4.
  - a. Add 10 to each  $c_{ij}$ . Applying the cycle method, is the tableau still optimal?
  - b. Multiply each  $c_{ij}$  by 10. Applying the cycle method, is the tableau still optimal?
  - c. Repeat Parts (a) and (b) for a general constant k.
  - d. What can we conclude from Part (c) for transportation problems?
- [10.6] Solve the following transportation problem:

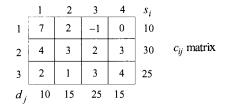
[10.7] Consider the following transportation problem:

Destination

a. Prove by duality theory that  $(x_{11}, x_{12}, x_{13}, x_{21}, x_{22}, x_{23}) = (0, 3, 0, 1, 0, 4)$ is an optimal solution.

b. Interpret, economically, the dual variables for the solution in Part (a).

[10.8] Consider the following transportation problem:



- a. Give the northwest corner starting basic feasible solution.
- b. Find an optimal solution.
- c. What is the effect on the optimal solution if  $c_{11}$  is changed to 0?

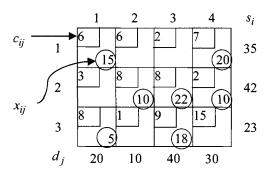
**[10.9]** Consider the data of Exercise 10.8. Apply the method of Section 10.1 to obtain a feasible solution. Convert the feasible solution into a basic feasible solution. Show the basis tree.

[10.10] Consider the following data for a transportation problem:

	1	2	3	4	s _i	
1	14	87	48	27	71	
2	52	35	21	81	47	$c_{ij}$ matrix
3	99	20	71	63	95	
d _i	71	35	47	60	1	

- a. Indicate a starting basic feasible solution by the northwest corner rule. Give the basis tree.
- b. Find an optimal solution.
- c. Give the simplex tableau associated with the basic feasible solution in Part (a).

**[10.11]** The following tableau depicts a feasible solution to a transportation problem. Is this solution basic? If not, then starting with this solution, construct a basic feasible solution. Compare the costs of the two solutions. Do the columns of variables  $x_{11}$ ,  $x_{12}$ ,  $x_{23}$ ,  $x_{32}$ ,  $x_{33}$ ,  $x_{34}$ , and  $x_a$  yield a basis?



[10.12] On Tuesday, the GT Railroad Company will have four locomotives at 1E Junction, one locomotive at Centerville, and two locomotives at Wayover City. Student trains each requiring one locomotive will be at A-Station, Fine Place, Goodville, and Somewhere Street. The local map gives the following distances:

	A	Fine		Somewhere
_	Station	Place	Goodville	Street
IE Junction	15	38	45	11
Centerville	6	61	18	30
Wayover City	17	14	6	10

How should they assign power (locomotives) so that the total distance traveled is minimized?

[10.13] An automobile manufacturer has assembly plants located in the Northwest, Midwest, and Southeast. The cars are assembled and sent to major markets in the Southwest, West, East, and Northeast. The appropriate distance matrix, availabilities, and demands are given by the following chart.

	Southwest	East	West	Northeast	s _i
Northwest	1200	8500	1850	2250	2,500,000
Midwest	400	800	900	1400	1,800,000
Southeast	800	1200	1000	1100	1,600,000
$d_j$	2,000,000	1,500,000	1,200,000	1,200,000	

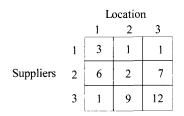
- a. Assuming that cost is proportional to distance, find an optimal shipment pattern.
- b. Assuming that cost is proportional to the square of distance, find an optimal shipment pattern.

**[10.14]** A company has contracted for five jobs. These jobs can be performed in six of its manufacturing plants. Because of the size of the jobs, it is not feasible to assign more than one job to a particular manufacturing facility. Also, the second job cannot be assigned to the third manufacturing plant. The cost estimates, in thousands of dollars, of performing the jobs in the different manufacturing plants, are summarized below.

			PLA	<b>N</b> T		
JOB	1	2	3	4	5	6
1	60	55	42	57	20	52
2	66	73	_	68	75	63
3	81	78	72	80	85	78
4	30	42	38	50	46	42
5	50	55	40	60	56	70

- a. Formulate the problem of assigning the jobs to the plants so that the total cost is minimized.
- b. Solve the problem by the transportation algorithm.
- c. Solve the problem by the Hungarian assignment algorithm.
- d. Apply the primal-dual algorithm to this problem. Make all possible simplifications.

[10.15] An airline company can buy gasoline from three suppliers. The suppliers have available 2K, 6K, and 6K gallons, respectively. The company needs gasoline at three locations with each location requiring 5K, 3K, and 2K gallons, respectively. The per/K gallon quoted price for gas delivered to each location is as follows:



How can the company buy the gasoline to minimize the total cost?

[10.16] Describe in detail how any finite-valued, capacitated minimum-cost network flow programming problem can be transformed into an equivalent assignment problem.

**[10.17]** Referring to the transportation problem defined in Section 10.1, state whether the following are true or false and provide a brief justification.

- a. If the total supply of a proper subset of the origin nodes equals the total demand of a proper subset of the destination nodes, then there exists a degenerate basic feasible solution.
- b. The entries in any updated simplex tableau column add to unity.
- c. Given an optimal basic feasible solution, if some of the cost coefficients of the basic variables are decreased, the solution remains optimal.

**[10.18]** Devise a method for applying the lexicographic simplex method directly on the transportation tableau. Show how the northwest corner rule can be used to obtain a starting basic feasible solution with lexicographically positive rows in  $(\mathbf{B}^{-1}\mathbf{b}, \mathbf{B}^{-1})$ .

[10.19] Show that if the cost coefficient for the artificial variable is increased by an amount  $\theta$  in the transportation problem, then all of the  $u_i$  and  $v_j$  variables

will change by the same amount  $\theta$ . Show that the cost coefficient of the artificial variable does not matter in the computation of  $z_{ii} - c_{ii}$ .

[10.20] Show how a transportation problem having rational supplies, demands, and cost coefficients can be scaled into an equivalent transportation problem having integer data.

[10.21] Show that if we define

$$\hat{s}_i = s_i + \varepsilon, \quad i = 1, ..., m$$
$$\hat{d}_j = d_j, \quad j = 1, ..., n - 1$$
$$\hat{d}_n = d_n + m\varepsilon,$$

then by a proper choice of  $\varepsilon$  we can totally avoid degeneracy in the transportation problem (and maintain an equivalent problem).

[10.22] Consider a transportation problem having *m* sources and *n* sinks with respective supplies and demands  $s_i$ , i = 1, ..., m, and  $d_j$ , j = 1, ..., n. Assume that only a subset  $\mathcal{N}$  of the possible arcs (i, j) are present in the problem having given cost coefficients  $c_{ij}$ , and with each source and sink node having at least one incident arc. Create a dummy source node (m + 1) with supply equal to  $\sum_{j=1}^{n} d_j$ , and create a dummy sink node (n + 1) with demand equal to  $\sum_{i=1}^{m} s_i$ . Also, construct slack arcs (i, n + 1), i = 1, ..., m + 1 with zero cost coefficients, and construct artificial arcs (m + 1, j), j = 1, ..., n, with cost coefficients equal to M.

a. Show that the following value of M is sufficient to ensure that the total flow on the artificial arcs is at its minimum feasible value at optimality.

$$M = 1 + \{\text{sum of the } Q \text{ largest } c_{ij} - \text{values, } (i, j) \in \mathscr{V} \}$$
$$- \{\text{sum of the } (Q - 1) \text{ smallest } c_{ii} - \text{values, } (i, j) \in \mathscr{V} \}$$

where  $Q = \min \{m, n, \lceil |. \gamma | / 2 \rceil\}$ , and where  $\lceil \cdot \rceil$  denotes the rounded-up integer value.

- b. Examining the role played by M in your proof, comment on how alternative bounds on M may be derived.
- [10.23] Consider the following problem:

Minimize 
$$\sum_{i=1}^{m} \sum_{j=1}^{n} c_{ij} x_{ij}$$
  
subject to 
$$\sum_{j=1}^{n} x_{ij} = s_i, \qquad i = 1,...,m$$
$$\sum_{i=1}^{m} p_{ij} x_{ij} = d_j, \qquad j = 1,...,n$$
$$x_{ij} \ge 0, \qquad i = 1,...,m, \qquad j = 1,...,n,$$

where  $p_{ij} > 0$  for all *i*, *j*. Extend the transportation algorithm of this chapter to handle the foregoing problem (which is sometimes referred to as the *generalized transportation problem*).

**[10.24]** Formulate the problem of Exercise 1.13 as a generalized transportation model, and use the procedure of Exercise 10.23 to find an optimal solution.

**[10.25]** The following is *Vogel's approximation method* for obtaining a reasonably good starting basic feasible solution to a transportation problem:

- Step 0. Begin with all cells unallocated.
- Step 1. In the problem at hand, compute for each row and each column the difference between the lowest and next lowest cost cell in the row or column.
- Step 2. Among those rows and columns at hand, select the one that yields a maximum difference.
- Step 3. Allocate as much as possible to the  $x_{ij}$ -variable having the least cost coefficient in the selected row or column. Decrease the corresponding supply and demand. Drop the row or column whose supply or demand is zero.
- Step 4. Make any allocations where only one unallocated cell remains in a row or column. After reducing the corresponding supply and demand and dropping the row or column, repeat Step 4 as necessary.
- Step 5. Stop if no rows and columns remain. Otherwise, return to Step 1 with the reduced problem.
  - a. Show that Vogel's approximation method leads to a basic feasible solution, after including any required zero cells.
  - b. Apply Vogel's method to the data of Exercises 10.2, 10.6, and 10.8.

**[10.26]** The following is the *matrix minimum method* for obtaining a reasonably good starting feasible solution for a transportation problem:

- Step 0. Begin with all cells unallocated.
- Step 1. Identify the lowest-cost unallocated cell in the matrix and allocate as much as possible to this cell.
- Step 2. Reduce the corresponding supply and demand, dropping the one going to zero, and repeat Step 1 until all supplies and demands are allocated.
  - a. Show that the procedure produces a basic feasible solution.
  - b. Apply the procedure to the data of Exercises 10.6 and 10.8.

[10.27] Show how sensitivity analysis with respect to varying each of the  $c_{ij}$ -,

 $s_i$ , and  $d_i$  parameters can be conducted on a transportation tableau.

[10.28] Prove or give a counterexample: For a variable to be basic in a particular row of the linear program for a transportation problem, the variable must have a nonzero entry in that row.

[10.29] Show how the dual simplex method can be applied to transportation problems directly on the transportation tableau.

[10.30] Devise a formal procedure for identifying the unique cycle of basic cells associated with an entering nonbasic cell. The procedure must specify the cells having coefficients 1, -1, and 0 in the representation of the nonbasic cell. (Such a procedure must be developed when the transportation algorithm is coded on a digital computer.)

**[10.31]** Give the dual of a transportation problem. Is it possible to readily specify a feasible solution to the dual problem? If so, starting with this solution, devise a method for applying the primal-dual method directly to a transportation tableau.

[10.32] Consider the following *capacitated transportation problem*:

Minimize 
$$\sum_{i=1}^{m} \sum_{j=1}^{n} c_{ij} x_{ij}$$
  
subject to 
$$\sum_{j=1}^{n} x_{ij} = s_i, \qquad i = 1,...,m$$
$$\sum_{i=1}^{m} x_{ij} = d_j, \qquad j = 1,...,n$$
$$0 \le x_{ii} \le u_{ii}, \qquad i = 1,...,m, \qquad j = 1,...,n$$

Specialize the bounded variables simplex method of Chapter 5 (or Chapter 9) to solve the foregoing transportation problem on the *transportation tableau*. Describe all details: Finding a starting basic feasible solution, computing the dual variables and the  $(z_{ij} - c_{ij})$ -values, and determining the entering, and the leaving variables

leaving variables.

- [10.33] Consider Exercise 1.14.
  - a. Formulate the problem.
  - b. Solve the problem by the capacitated transportation algorithm that you developed in Exercise 10.32.
  - c. Suppose that the third manufacturing company lost one of its other contracts so that 700 tons are available to the furniture company. Find a revised optimal solution.

[10.34] Apply the Hungarian method to the following assignment problem:

	1	2	3	4	5	
1	3	6	4	5	3	Cost motiv
2	4	5	4	-2	6	Cost matrix
3	0	2	4	1	5	

4	4	6	3	3	5
5	6	4	5	2	7

[10.35] Given an optimal reduced matrix for an assignment problem, show how to construct an optimal basis tree for the associated linear program. Demonstrate by the following reduced matrix:

3	2	0	4
0	3	4	0
0	0	2	4
1	0	2	1

[10.36] A carpenter, plumber, and engineer are available to perform certain tasks. Each person can perform only one task in the allotted time. There are four tasks available, three of which must be done. The inefficiency matrix for person i assigned to task j is as follows:

	SOLDERING	FRAMING	DRAFTING	WIRING
Carpenter	4	6	4	4
Plumber	3	4	2	3
Engineer	7	5	6	5

Which person should be assigned to which job? (*Hint*: Create a dummy person.) Which job will go unfinished? Now suppose that each person can perform up to two tasks, and all tasks must be done. What should they do?

[10.37] Sally, Susan, and Sandra will go on a date with Bob, Bill, and Ben. Sally likes Bill twice as much as Bob and three times as much as Ben. Susan likes Bill three times as much as Bob and seven times as much as Ben (Ben is a loser!). Sandra likes Bob about as much as Bill, but likes them both about six times as much as Ben. How should the couples pair up so that in the aggregate the girls are as happy as possible? If one girl is willing to stay home, which one should it be? Which boy will lose out? (You guessed it!)

**[10.38]** Describe a procedure suitable for computer coding that will find, directly on the reduced matrix, the maximum number of independent zero cells in the reduced matrix (or equivalently, the minimum number of lines to cover all zeros). The reader may wish to study Exercise 12.17.

[10.39] Use the theorems of duality to prove that the minimum number of lines to cover all zeros in a reduced assignment matrix equals the maximum number of independent zero cells. (*Hint*: Consider the problem:

Maximize 
$$\sum_{\substack{i \ j \\ c_{ij}=0}} \sum_{ij} x_{ij}$$
  
subject to 
$$\sum_{\hat{c}_{ij}=0}^{j} \mathbf{a}_{ij} x_{ij} \leq \mathbf{1},$$
$$x_{ii} \geq 0, \quad \forall (i, j),$$

where  $\mathbf{a}_{ij} = \mathbf{e}_i + \mathbf{e}_{m+j}$  and the sum in the constraint is taken only over zero cells of the reduced matrix. Take the dual of this linear program and examine its properties.)

**[10.40]** Compare the Hungarian method for the assignment problem with the primal-dual method applied to the assignment problem.

**[10.41]** Show that every vertex of the assignment polytope of Section 10.7 has  $(2^{m-1})(m^{m-2})$  bases representing it.

**[10.42]** Referring to the assignment polytope of Section 10.7, show that two extreme points  $\mathbf{x} \neq \mathbf{y}$  are adjacent if and only if  $P(\mathbf{x}) \cup P(\mathbf{y})$  contains exactly one cycle, where  $P(\mathbf{x})$ , for a given vertex  $\mathbf{x}$ , is the subgraph of the assignment graph that contains only the positive flow arcs (see Figure 10.20a, for example). Show that given any pair of extreme points  $\mathbf{x} \neq \mathbf{y}$  of the assignment polytope, either  $\mathbf{x}$  and  $\mathbf{y}$  are adjacent or there exists an extreme point  $\mathbf{z}$  such that  $\mathbf{x}$  and  $\mathbf{z}$  as well as  $\mathbf{y}$  and  $\mathbf{z}$  are adjacent. (*Hint*: Recall that  $\mathbf{x}$  and  $\mathbf{y}$  are adjacent if and only if they have bases representing them such that the union of the respective spanning tree graphs contains exactly one cycle.)

[10.43] Show that each new dual solution in the assignment procedure specified in Section 10.7 is feasible.

[10.44] Show how one can construct the simplex tableau associated with an optimal assignment matrix.

- [10.45] a. Show that a feasible basis for an assignment problem is an alternating path basis if and only if all one-arcs are pointing away from the root, which is also equivalent to having an origin node as the root node, with a single arc incident at the root node, and with all other origin nodes having exactly two incident arcs.
  - b. Give equivalent definitions of "alternating path bases" by designating a demand node as the root node.

**[10.46]** Consider an assignment problem for which the underlying bipartite graph is not complete. Suppose that we construct the shortest path problem  $SP(\bar{\mathbf{x}})$  for some partial solution  $\bar{\mathbf{x}}$ , as in the successive shortest path algorithm of Section 10.9. Show that if  $SP(\bar{\mathbf{x}})$  is infeasible, then so is the original assignment problem. (*Hint*: Show that based on a feasible assignment, if one exists, a (reverse) path can be constructed from any unassigned destination node to the root node 0 in  $SP(\bar{\mathbf{x}})$ .)

[10.47] Show that given any basis representing an extreme point of the assignment polytope, the maximum number of potential nondegenerate pivots on this basis graph is m(m-1)/2, and the minimum number is (m-1). Show that the maximum number is achieved if and only if the basis tree is a chain graph (see Figure 10.20b) and the minimum number is achieved on a basis in which all the degenerate arcs originate at some node or all terminate at some node. Can both types of bases be alternating path bases?

**[10.48]** Is it true that a feasible basis for an assignment problem in which some origin node is the root node, and in which the one-arcs and the zero-arcs alternate on the chain from any node to the root node is an alternating path basis?

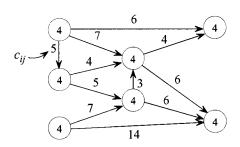
[10.49] Solve the problem in Exercise 10.2 using the successive shortest path algorithm of Section 10.9. At each iteration, give the basic primal and dual optimal solutions to the shortest path problem  $SP(\bar{\mathbf{x}})$ . Demonstrate that this dual solution is feasible to the original assignment problem as well as to the updated shortest path problem  $SP(\mathbf{x}_{new})$ , and that it is complementary slack with respect to both  $\bar{\mathbf{x}}$  and  $\bar{\mathbf{x}}_{new}$ .

[10.50] Using the alternating path basis algorithm for solving assignment problems, provide details for all the specializations you can make in the algorithmic operations, including any specializations in the list structures of Chapter 9.

[10.51] Given a transshipment problem, the following procedure is suggested to convert it into a transportation problem. First the nodes are classified into the following mutually exclusive categories:

- 1. Pure source: a node that only ships.
- 2. Pure sink: a node that only receives.
- 3. Transshipment node: a node that may ship and receive.

A transportation tableau is constructed as follows. The origins are the pure sources and the transshipment nodes. The availability at each transshipment node *i* is replaced by  $s_i + B$ , where  $s_i$  is the maximum of zero and the net out of node *i*, and *B* is a buffer stock to be specified later. The destinations are the pure sinks and the transshipment nodes. The requirement at a transshipment node *i* is  $d_i + B$ , where  $d_i$  is the maximum of 0 and the net into node *i*. If there is no direct link from node *i* to node *j*, then  $c_{ij}$  is equal to *M*, where *M* is a large positive number. Also,  $c_{jj} = 0$  for transshipment nodes. Finally, *B* is a large



- a. Using the foregoing instructions, form the transportation tableau corresponding to the above transshipment problem, where the availability at nodes 1, 2, and 3, are respectively, 10, 20, and 15, and the requirements at nodes 5, 6, and 7 are, respectively, 10, 25, and 10.
- b. Solve the problem using the transportation algorithm. Interpret the solution. What is the interpretation of the buffer *B*?
- c. Show that the procedure outlined in this exercise is valid in general. (*Hint*: On the original flow conservation constraints, use appropriate

substitutions of the type where a new variable equals B minus the sum of some variables.)

d. Convert the problem into a transportation problem using the least cost method discussed in Section 10.10. Apply the transportation algorithm and interpret your solution.

[10.52] If it is known in advance that a certain variable will be positive in any optimal solution to a transportation problem, what simplifications can result in the solution method?

[10.53] Consider the assignment problem AP to minimize  $\sum_{i=1}^{m} \sum_{j=1}^{m} c_{ij} x_{ij}$ , subject

to 
$$\sum_{j=1}^{m} x_{ij} = 1$$
 for each origin  $i = 1, ..., m$ ;  $-\sum_{i=1}^{m} x_{ij} = -1$  for each destination  $j =$ 

1,...,*m*, and  $\mathbf{x} \ge \mathbf{0}$ . Suppose that we are applying the successive shortest path algorithm to solve this problem, where at a certain main step in this procedure, we are given a partial assignment  $\overline{\mathbf{x}}$  having  $|UO| = |UD| = q \ge 1$  and  $|\overline{UO}| =$ 

 $\left|\overline{UD}\right| = m - q \ge 1$ . Accordingly, construct a relaxation of Problem AP as follows:

(i) Aggregate the unassigned origin constraints to obtain  $\sum_{i \in UO} \sum_{j=1}^{m} x_{ij} = q.$  Now, define  $z_i \equiv \sum_{j=1}^{m} x_{ij}, \forall i \in UO,$  and

rewrite this equation as the following set of constraints:

$$\sum_{i \in UO} z_i = q$$

$$\sum_{j=1}^m x_{ij} - z_i = 0, \ \forall i \in UO$$

- (ii) For each (i, j) such that x
  _{ij} = 1, use a change of variables y_{ij} = 1 x_{ij}, and impose y_{ij} ≥ 0 (but not y_{ij} ≤ 1, i.e., relax x_{ij} ≥ 0 for these x_{ij}-variables).
- a. Show that the resulting relaxed problem is a minimum cost network flow program that is defined as  $SP(\bar{\mathbf{x}})$  in Section 10.9.
- b. Explain how the flow augmentation step of the successive shortest path algorithm ensures that the relaxed nonnegativity constraints in the transformation (ii) above are not violated when revising  $\bar{\mathbf{x}}$  to  $\bar{\mathbf{x}}^{new}$ .

## NOTES AND REFERENCES

- 1. Hitchcock [1941] is credited with the first formulation and discussion of a transportation model. Dantzig [1951c] adapted his simplex method to solve transportation problems. Charnes and Cooper [1954] developed an intuitive presentation of Dantzig's procedure through what is called the "stepping stone" method. In this chapter, we called this the "cycle method."
- 2. Koopmans [1949] was the first to note the relationship between basic solutions in the transportation problem and the tree structure of a graph. Other good discussions are provided by Dantzig [1963a] and Johnson [1965].
- 3. The bound on the value of M in Exercise 10.22 is derived in Sherali [1988].
- 4. A good study of the properties of the assignment polytope appears in Balinski and Russakoff [1974]. In addition to the results in Exercises 10.41 and 10.42, they show that the assignment polytope is of dimension  $(m-1)^2$ , has  $m^2$  facets, and has a simplex path linking any two vertices of length no more than 2m 1. Therefore, the Hirsch conjecture (see the Notes and References section of Chapter 8) holds for this polytope.
- 5. The Hungarian method for the assignment problem was developed by Kuhn [1955]. This method finds its roots in the work of the Hungarian mathematician Egerváry [1931], hence its name. Kuhn's paper led to the general primal-dual method for linear programs in the following year.
- 6. McGinnis [1983] presents a computational comparison between the Hungarian algorithm and the primal simplex alternating path basis algorithm. For improvements and variations in the Hungarian algorithm, see Bertsekas [1981], Carpenito and Toth [1980], Redlack and Huang [1987], Jonker and Volgenant [1986], and Sherali and Driscoll [2003]. In particular, the last two papers examine alternatives to simply covering the zeros in the reduced matrix using the fewest number of lines versus focusing on a maximal dual improvement. Balinski [1984, 1985] provides an excellent study of the dual polyhedra of transportation and assignment problems, and exhibits why dual-based simplex approaches may be more suitable for these problems than primal procedures.
- 7. The alternating path basis algorithm was developed by Barr et al. [1977]. This algorithm turns out to be a special case of the strongly feasible tree algorithm of Cunningham [1976] that was independently developed for general network flow problems. The results in Exercises 10.45 and 10.50 are from the former paper. The result in Exercise 10.47 is from Bazaraa and Sherali [1982].
- 8. The successive shortest path algorithm for assignment problems discussed in Section 10.9 is from Glover et al. [1986]. The threshold shortest path subroutine is used to derive a computationally very efficient algorithm. For another successive shortest path algorithm, see Engquist [1982]. Other polynomial algorithms for the assignment problem appear

in Akgul [1986a], Balinski [1985] (see Goldfarb [1985] for an improvement of this "signature algorithm"), Balinski [1986], and Hung [1983]. Also, see Orlin [1985] for some relevant discussions.

9. The reader interested in a further study of transportation problems involving aggregation and disaggregation methods for large-scale problems is referred to Balas [1965], Zipkin [1980], and Zipkin and Raimer [1983].

This page intentionally left blank

# ELEVEN: THE OUT-OF-KILTER ALGORITHM

In Chapter 9, we presented a network simplex method for solving minimal-cost network flow problems. In this chapter, we present another method for solving minimal-cost network flow problems, called the out-of-kilter algorithm. This algorithm is similar to the primal-dual algorithm in that it begins with dual feasibility, but not necessarily primal feasibility, and iterates between primal and dual problems until optimality is achieved. However, it differs from the primaldual algorithm (as strictly interpreted) in that the out-of-kilter algorithm does not always maintain complementary slackness. In fact, the principal thrust is to attain complementary slackness. A version of the algorithm can be designed in which we maintain primal and dual feasibility (not necessarily basic solutions) and strive to achieve complementary slackness. Computationally, the state-ofthe-art primal simplex codes run two-three times faster than traditional out-ofkilter codes. However, advances in primal-dual methods that use the basic ingredients of the out-of-kilter algorithm, although in a manner different from this algorithm, have resulted in algorithms that run two-four times faster than the best primal simplex code with the speed-up factor increasing by an order of magnitude for large problems. (We provide some related comments on such procedures in the concluding section of this chapter, and refer the reader to the Notes and References section for further reading on this subject.) From this viewpoint, the concepts of the various algorithmic steps presented in this chapter are important.

## 11.1 THE OUT-OF-KILTER FORMULATION OF A MINIMAL-COST NETWORK FLOW PROBLEM

For convenience of presentation, the form of the minimal-cost flow problem that we shall work with is:

where it is understood that the sums and bounding inequalities are taken over existing arcs only. We call any flow (choice of the  $x_{ij}$ -variables) that satisfy the equality constraints in Problem (11.1) a *conserving flow*. A conserving flow that satisfies the remaining constraints  $\ell_{ij} \leq x_{ij} \leq u_{ij}$  is a *feasible flow* (solution).

We shall assume that  $c_{ij}$ ,  $\ell_{ij}$ , and  $u_{ij}$  are integers and that  $-\infty < \ell_{ij} \le u_{ij} < \infty$ . Since all right-hand-side values of the flow conservation equations in Problem (11.1) are zero, we conclude that the flow in the network does not have a starting point or an ending point, but *circulates* continuously throughout the network. Thus a conserving flow in the network will involve flows along circuits (directed cycles). For this reason, the representation in Problem (11.1) is known as a *circulatory network flow problem*.

The foregoing formulation is completely equivalent to the formulation of the minimal-cost network flow problem presented in Chapter 9. This is readily seen by noting that a minimum cost network flow problem can be first of all put in the form (11.1) with a general (integer) right-hand-side vector **b** instead of a zero vector in the flow conservation constraints, and in particular, with  $0 \le \ell_{ij} < u_{ij} < \infty$  for all (i, j). Here, we assume that the variables  $x_{ij}$  that are unbounded from above are artificially bounded by using  $u_{ij} = M$ , where M is sufficiently large. By replacing each right-hand-side magnitude  $|b_i|$  with a variable  $y_i$ , where  $y_i$  is bound restricted as  $|b_i| \le y_i \le |b_i|$ , it is readily seen how we can transform the given problem into the form (11.1) (see Exercise 11.1). Hence, in particular, note that we may possibly have some  $\ell_{ij} = u_{ij}$  in Problem (11.1).

We emphasize here that the homogeneous form in Problem (11.1) is only for the sake of convenience. The same algorithm discussed in the sequel is applicable with a general right-hand-side vector and with  $-\infty < \ell_{ij} \le u_{ij} < \infty$ , given a starting solution that is flow-conserving (perhaps to an artificial network). More specifically, consider a bounded variables network flow problem in the following general form as discussed in Chapter 9.

Minimize  $\{cy : Ay = b, \overline{\ell} \le y \le \overline{u}\},\$ 

where **A** is a node-arc incidence matrix, and where  $-\infty < \overline{\ell}_{ij} \le \overline{u}_{ij} < \infty$ , for all arcs (i, j). Now let  $\overline{\mathbf{y}}$  be any arbitrary flow-conserving solution that satisfies  $A\overline{\mathbf{y}} = \mathbf{b}$ , and consider the transformation

$$\mathbf{x} = \mathbf{y} - \overline{\mathbf{y}},$$
 i.e.,  $\mathbf{y} = \overline{\mathbf{y}} + \mathbf{x}.$ 

Under this transformation, the preceding problem becomes:

Minimize  $\{c(\overline{y} + x) : A\overline{y} + Ax = b, \overline{\ell} - \overline{y} \le x \le \overline{u} - \overline{y}\}.$ 

Dropping the constant term  $c\overline{y}$  from the objective function, using the fact that  $A\overline{y} = b$ , and defining  $\ell = \overline{\ell} - \overline{y}$  and  $u \equiv \overline{u} - \overline{y}$ , this problem is equivalent to: Minimize {cx :  $Ax = 0, \ell \le x \le u$ },

where  $-\infty < \ell_{ij} \le u_{ij} < \infty$ . This problem is now in the form (11.1). Note that in this form, **x** can be interpreted as the modification in the given flow  $\overline{\mathbf{y}}$  that is required to achieve an optimal solution (if one exists). Hence, Problem (11.1) can essentially be viewed as a *flow augmentation formulation* of a minimal-cost

network flow program. We ask the reader to explore this concept further in Exercises 11.2 and 11.3.

### The Dual of the Circulatory Network Flow Problem and Its Properties

If we associate a dual variable  $w_i$  with each node's flow conservation equation in Problem (11.1), a dual variable  $h_{ij}$  with the constraint  $x_{ij} \le u_{ij}$  (which is treated as  $-x_{ij} \ge -u_{ij}$  for the purpose of taking the dual), and a dual variable  $v_{ij}$ with the constraint  $x_{ij} \ge \ell_{ij}$ , the dual of the out-of-kilter formulation for the minimal-cost network flow problem is given by:

$$\begin{array}{ll} \text{Maximize} & \sum\limits_{i=1}^{m} \sum\limits_{j=1}^{m} \ell_{ij} v_{ij} - \sum\limits_{i=1}^{m} \sum\limits_{j=1}^{m} u_{ij} h_{ij} \\ \text{subject to} & w_i - w_j + v_{ij} - h_{ij} = c_{ij}, \quad i, j = 1, ..., m \\ & h_{ij}, v_{ij} \ge 0, \quad i, j = 1, ..., m \\ & w_i \quad \text{unrestricted}, \quad i = 1, ..., m, \end{array}$$

where the summations and the constraints are taken over existing arcs. The dual problem has a very interesting structure. Suppose that we select any set of  $w_i$ -values (we shall assume throughout the development that the  $w_i$ -values are integers). Then the dual constraint for arc (i, j) becomes

$$v_{ij} - h_{ij} = c_{ij} - w_i + w_j, \qquad h_{ij} \ge 0, \qquad v_{ij} \ge 0,$$

and is satisfied by letting

$$v_{ij} = \text{maximum} \{0, c_{ij} - w_i + w_j\}$$
  
 $h_{ij} = \text{maximum} \{0, -(c_{ij} - w_i + w_j)\}$ 

Thus, the dual problem always possesses a feasible solution given any set of  $w_i$ -values. In fact, the choices of  $v_{ij}$  and  $h_{ij}$  just given yield optimal values of  $v_{ii}$  and  $h_{ii}$  for a fixed set of  $w_i$ -values (why?).

#### The Complementary Slackness Conditions

The complementary slackness conditions for optimality of the out-of-kilter formulation are (review the Karush-Kuhn-Tucker optimality conditions) the following:

$$(x_{ij} - \ell_{ij})v_{ij} = 0, \qquad i, j = 1, ..., m$$
 (11.2)

$$(u_{ij} - x_{ij})h_{ij} = 0, i, j = 1,..., m.$$
 (11.3)

Define  $z_{ij} - c_{ij} \equiv w_i - w_j - c_{ij}$ . Then by the definition of  $v_{ij}$  and  $h_{ij}$  we get

$$v_{ij} = \max(0, -(z_{ij} - c_{ij}))$$
(11.4)

$$h_{ij} = \text{maximum} \{0, \ z_{ij} - c_{ij}\}.$$
 (11.5)

Note that  $z_{ij} - c_{ij}$  would be the familiar coefficient of  $x_{ij}$  in the objective function row of the lower-upper bounded simplex tableau if we had a basic

solution to the primal problem. However, we need not have a basic solution here, and no such implication of a basis is being made here by this notation.

Given a set of  $w_i$ -values, we can compute  $z_{ij} - c_{ij} = w_i - w_j - c_{ij}$ . Noting Equations (11.4) and (11.5), the complementary slackness conditions (11.2) and (11.3) hold only if

$$z_{ij} - c_{ij} < 0 \Rightarrow v_{ij} > 0 \Rightarrow x_{ij} = \ell_{ij}, \qquad i, j = 1, ..., m$$
  
$$z_{ij} - c_{ij} > 0 \Rightarrow h_{ij} > 0 \Rightarrow x_{ij} = u_{ij}, \qquad i, j = 1, ..., m.$$

Conversely, if  $x_{ij} = \ell_{ij}$  for all (i, j) such that  $z_{ij} - c_{ij} < 0$ , and if  $x_{ij} = u_{ij}$  for all (i, j) such that  $z_{ij} - c_{ij} > 0$ , then defining  $v_{ij}$  and  $h_{ij}$  as in Equations (11.4) and (11.5), respectively, we have complementary slackness holding true. Hence, we obtain the following key result that embodies the optimality conditions of Problem (11.1), as well as the principal thrust of the out–of–kilter algorithm.

#### Theorem 11.1

Let **x** be any conserving flow, and let  $\mathbf{w} = (w_1, ..., w_m)$  be any integer vector. Then **x** and **w** are, respectively, primal and dual optimal solutions to Problem (11.1) if and only if for all (i, j)

$$z_{ij} - c_{ij} < 0 \text{ implies } x_{ij} = \ell_{ij},$$
  

$$z_{ij} - c_{ij} > 0 \text{ implies } x_{ij} = u_{ij},$$
  

$$z_{ij} - c_{ij} = 0 \text{ implies } \ell_{ij} \le x_{ij} \le u_{ij},$$
  
where  $(z_{ij} - c_{ij}) \equiv w_i - w_j - c_{ij}$  for all  $(i, j)$ .

The problem then is to search over values of the  $w_i$ -variables and flow conserving  $x_{ij}$ -variables until the three conditions of Theorem 11.1 are satisfied.

Consider Figure 11.1a. Selecting a set of starting  $w_i$ -values, say, each  $w_i = 0$ , and a conserving flow, say, each  $x_{ij} = 0$ , we can check for optimality. Figure 11.1b displays the values for  $z_{ij} - c_{ij}$ ,  $x_{ij}$ , and  $w_i$  for the network of Figure 11.1a. In Figure 11.1b we see that  $z_{12} - c_{12} = -2$  and  $x_{12} = 0$  (=  $\ell_{12}$ ), and thus arc (1, 2) is said to be *in-kilter*, that is, *well*. On the other hand,  $z_{23} - c_{23} = 3$  and  $x_{23} = 0$  (<  $u_{23}$ ), and thus arc (2, 3) is said to be *out-of-kilter*, that is, *unwell* or in *improper condition*. Hence, the name *out-of-kilter*.

To bring arc (2,3) into kilter we must either increase  $x_{23}$  or decrease  $z_{23} - c_{23}$  by changing the  $w_i$ -values. This is exactly what the out-of-kilter algorithm attempts to do. During the primal phase of the out-of-kilter algorithm we shall be changing the  $x_{ij}$ -values in an attempt to bring arcs into kilter. During the dual phase we change the  $w_i$ -values in an attempt to reach an in-kilter state.

#### The Kilter States and Kilter Numbers for an Arc

The in-kilter and out-of-kilter states for each arc in a network are given in Figure 11.2. Note that an arc is in kilter if  $\ell_{ij} \le x_{ij} \le u_{ij}$  and the conditions (of Theorem 11.1) hold true. As we change the flow on arc (i, j), the arc moves up and down a particular column in Figure 11.2 depending on whether  $x_{ij}$  is increased or is decreased. As we change the  $w_i$ -values the arc moves back and forth along a row. Figure 11.2b gives a graphical depiction of the kilter states of an arc. Each of the cells in the matrix in Figure 11.2a corresponds to a particular subregion in Figure 11.2b.

In order to assure that the algorithm will converge, we need some measure of the "distance" from optimality. If we can construct an algorithm that periodically (at finite intervals) reduces the distance from optimality by an integer, then the algorithm will eventually converge.

There are many different measures of distance for the out-of-kilter method. We present in Figure 11.3 one measure of distance that we call the *kilter number*  $K_{ij}$  for an arc (i, j). The kilter number is defined here to be the

minimal change of flow on the arc that is needed to bring it into kilter. The kilter number of an arc is illustrated graphically in Figure 11.3b. Notice that since all terms involve absolute values, the kilter number for an arc is nonnegative. Also, notice that if the arc is in-kilter, the associated kilter number

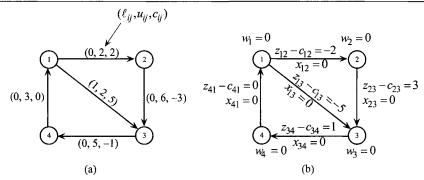
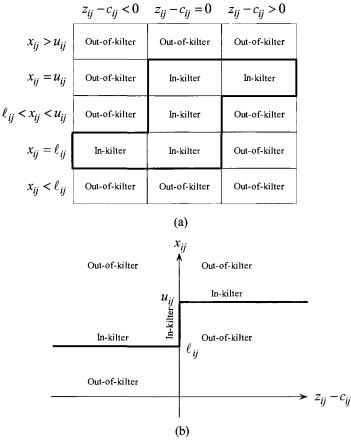


Figure 11.1. An example network: (a) The network. (b) Values of  $w_i$ ,  $z_{ij} - c_{ij}$ ,  $x_{ij}$ .





is zero, and if the arc is out-of-kilter, the associated kilter number is strictly positive. Note that if  $z_{ij} - c_{ij} < 0$ , then arc (i, j) is in-kilter only if the flow is equal to  $\ell_{ij}$ , and hence the kilter number  $|x_{ij} - \ell_{ij}|$  indicates how far the current flow  $x_{ij}$  is from the required value  $\ell_{ij}$ . Similarly, if  $z_{ij} - c_{ij} > 0$ , then the kilter number  $|x_{ij} - u_{ij}|$  gives the distance from the required flow of  $u_{ij}$ . Finally, if  $z_{ij} - c_{ij} = 0$ , then the arc is in-kilter if  $\ell_{ij} \le x_{ij} \le u_{ij}$ . In particular, if  $x_{ij} > u_{ij}$ , then the arc is brought in-kilter if the flow decreases by  $|x_{ij} - u_{ij}|$ , and if  $x_{ij} < \ell_{ij}$ , then the arc is brought in-kilter if the flow increases by  $|x_{ij} - \ell_{ij}|$ , and hence we obtain the entries in Figure 11.3, as shown under the column  $z_{ij} - c_{ij} = 0$ .

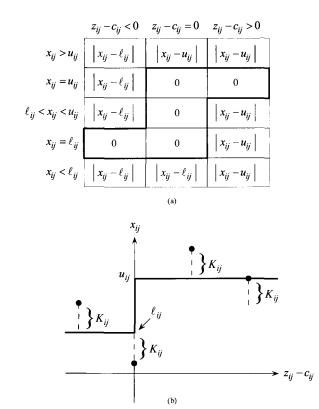


Figure 11.3. The kilter numbers  $K_{ii}$ .

One method of assuring finite convergence of the out-of-kilter algorithm is to guarantee the following:

- 1. The kilter number of any arc never increases.
- 2. At finite intervals, the kilter number of some arc is reduced (by an integer).

This is exactly what we shall be able to achieve.

## **11.2 STRATEGY OF THE OUT-OF-KILTER ALGORITHM**

As indicated before, the out-of-kilter algorithm may be generally viewed as a primal-dual type of algorithm. In this respect the generic steps of the algorithm are as follows:

1. Begin with a conserving flow, such as each  $x_{ij} = 0$ , and a feasible solution to the dual with **w** arbitrarily chosen, such as each  $w_i = 0$ , and with  $h_{ij}$  and  $v_{ij}$  as defined in Equations (11.4) and (11.5) for all arcs (i, j). Identify the kilter states and compute the kilter numbers.

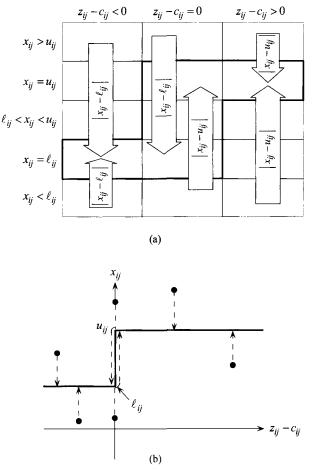
- 2. If the network has an out-of-kilter arc, conduct a primal phase of the algorithm. During this phase an out-of-kilter arc is selected and an attempt is made to construct a new conserving flow in such a way that the kilter number of no arc is worsened and that of the selected arc is improved.
- 3. When no such improving flow can be constructed during the primal phase, the algorithm constructs a new dual solution in such a way that no kilter number is worsened and Step 2 is repeated.
- 4. Iterating between Steps 2 and 3, the algorithm eventually constructs an optimal solution or determines that no feasible solution exists.

#### The Primal Phase: Flow Change

During the primal phase, the out-of-kilter algorithm attempts to decrease the kilter number of an out-of-kilter arc by changing the conserving flows in such a way that the kilter number on any other arc is not worsened. Examining Figure 11.3, we see that the flows must be changed in such a way that the corresponding kilter states move closer to the in-kilter states. For example, for the out-of-kilter state  $x_{ij} > u_{ij}$  and  $z_{ij} - c_{ij} < 0$ , we can decrease  $x_{ij}$  by as much as  $|x_{ij} - \ell_{ij}|$  before the arc comes into kilter. If we decrease  $x_{ij}$  beyond this, the arc will pass the in-kilter state (we do not want this to happen). Also, we do not permit any increase in this  $x_{ij}$  value. A similar analysis of the other kilter states produces the results in Figure 11.4a.

Several cells in Figure 11.4a deserve special attention. The out-of-kilter state  $x_{ij} > u_{ij}$  and  $z_{ij} - c_{ij} = 0$  indicates that the flow can be decreased by as much as  $|x_{ij} - \ell_{ij}|$ . Referring to Figure 11.3, we see that we really only need to decrease the particular  $x_{ij}$  by  $|x_{ij} - u_{ij}|$ , a smaller amount, to reach an in-kilter state. However, as can be seen in Figure 11.3, we may continue to decrease  $x_{ij}$  by an amount up to  $|x_{ij} - \ell_{ij}|$  from its original value and the arc will still remain in-kilter. It might be indeed desirable to do this in order to aid other arcs in reaching in-kilter states. Also, an arc in the in-kilter state for which  $\ell_{ij} < x_{ij} < u_{ij}$  and  $z_{ij} - c_{ij} = 0$  may have its flow appropriately either increased or decreased, while still maintaining its in-kilter status. Figure 11.4b illustrates the permitted flow changes graphically.

Now that we have ascertained how much an individual flow on an arc may change, we must still determine what combination of flows we can change in order to maintain a *conserving flow*. If  $\overline{\mathbf{x}}$  is the vector of (current) conserving flows, then the conservation of flow equality constraints in Problem (11.1) can be rewritten as  $A\overline{\mathbf{x}} = \mathbf{0}$ , where A is the node-arc incidence matrix. If  $\Delta$  is a vector of flow changes, then we must have





$$A(\overline{x} + \Delta) = 0$$
 or  $A\Delta = 0$ .

If  $A\Delta = 0$  for a nonzero  $\Delta$ , then the columns of A corresponding to the nonzero components of  $\Delta$  must be linearly dependent. Since A is a node-arc incidence matrix, then each column of A has exactly one +1 and one -1, and the nonzero components of  $\Delta$  must correspond to a (not necessarily directed) cycle or a set of cycles (why?). Hence, flows must be changed along a cycle or a set of cycles in order to continue satisfying the conservation of flow equations.

Given an out-of-kilter arc, we need to construct a cycle containing that arc. This cycle must have the property that when assigned an orientation and when flow is added, no arc has its kilter number worsened. A convenient method for doing this is to construct a new network G' from the original network according to the information in Figure 11.4. First, every node of the original network is in the new network. Next, if an arc (i, j) is in the original network and the flow may be increased, then arc (i, j) becomes part of the new network with the appropriate permitted flow change being as indicated in Figure 11.4. Finally, if an arc (i, j) is in the original network and the flow can be decreased, then arc (j, i) becomes part of the new network with the permitted flow change being as indicated for arc (i, j) in Figure 11.4. Arcs in the original network having  $\ell_{ij} < x_{ij} < u_{ij}$  and  $z_{ij} - c_{ij} = 0$  will produce two arcs, (i, j) and (j, i), each with an appropriate permitted flow change in the new network. Arcs not permitted to change in flow are omitted entirely from G'.

Given the example indicated in Figure 11.1, a new network G' is constructed by the foregoing rules and is presented in Figure 11.5. To illustrate, consider arc (1, 3) in Figure 11.1. Note that  $x_{13} < \ell_{13}$  and  $z_{13} - c_{13} < 0$ . From Figure 11.4 the flow on (1, 3) can increase to  $\ell_{13} = 1$ . This results in arc (1, 3) in Figure 11.5, with a permitted flow change of 1.

Once the new network G' is constructed and an out-of-kilter arc (p, q) in G' is selected, we look for a circuit (directed cycle) containing that arc in G'. This circuit in G' corresponds to a cycle in G. The flow in the cycle in G is changed according to the orientation provided by the circuit in G'. The amount of change is specified by the smallest permitted flow change of any arc that is a member of the circuit in G'. If no circuit containing the selected out-of-kilter arc exists in G', then we proceed to the dual phase of the algorithm.

We remark here that the construction of G' presented is only for pedagogical purposes. In essence, given an actual out-of-kilter arc (p, q) in G', we wish to determine if there exists a circuit in G' that involves this arc. Note that this arc may be (p, q) or (q, p) in G, depending on whether an increase or a decrease in the flow on this arc is required in G. Hence, in G', we need to find a (directed) path from q to p. This may be done by constructing a tree T that begins with the node q, and at each stage scans for a pair of nodes i and j with  $i \in T$  and  $j \notin T$  such that there is an arc (i, j) in G that can permit a flow increase or such that there is an arc (j, i) in G that can permit a flow decrease. Arcs of this type are called *label eligible arcs*. If such an arc exists, it is used to include node j in the tree T and the process repeats. If node p gets included in T at any step, then we will have found a circuit in G' oriented along (p, q) that permits a positive flow change. This situation is called a *breakthrough*. If no

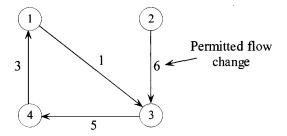


Figure 11.5. The modified network G' for Figure 11. 1. additional nodes can be added to T at some step and  $p \notin T$ , then there does not exist any circuit in G' involving (p, q) (why?). This situation is called a

*nonbreakthrough*. In this event, we proceed to the dual phase with the nodes in T forming a set X and the remaining nodes in  $\overline{X}$ . A labeling scheme that constructs such a tree T is described in Section 11.5. For now, let us continue to work with the network G'.

As an illustration of the primal phase, consider the modified network G' of Figure 11.5. We select an out-of-kilter arc, say, (1, 3). From Figure 11.5, we see, that a circuit exists in G' containing arc (1, 3), namely,  $C = \{(1, 3), (3, 4), (4, 1)\}$ . Hence, we can change the flow around the associated cycle in G, increasing flows on arcs having the orientation of the circuit in G' and decreasing flows on arcs against the orientation of the circuit in G', and obtain an improved (in the kilter number sense) solution. The amount of permitted change in flow is  $\Delta = \min \{1, 5, 3\} = 1$ . The new solution and associated modified network is given in Figure 11.6a. Arcs (2, 3) and (3, 4) are still out-of-kilter in G. Selecting one of the associated arcs in G' (see Figure 11.6b), say, (2, 3), we attempt to find a circuit in G' containing the selected arc. Because no such circuit exists, we must pass to the dual phase of the out-of-kilter algorithm. The tree T in this case consists of nodes 3, 4, and 1, and arcs (3, 4) and (4, 1) from G'.

It is convenient (but not necessary—see Section 11.6) for the various proofs of convergence to work on the same out–of-kilter arc (p, q) until it comes in–kilter. We shall assume throughout our discussion of the algorithm that this is done.

### The Dual Phase: Dual Variable Change

When it is no longer possible to construct a circuit in G' containing a specific out-of-kilter arc, then we must change the  $(z_{ij} - c_{ij})$ -values so that no kilter number is worsened and either the out-of-kilter arc is brought into kilter or some new arcs are introduced into G' that would eventually allow us to find a circuit containing the out-of-kilter arc under consideration.

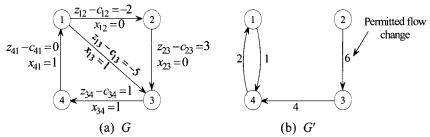


Figure 11.6. The new solution for the network of Figure 11.1.

Since  $z_{ij} - c_{ij} = w_i - w_j - c_{ij}$ , we must change the  $w_i$ -values in order to change the  $(z_{ij} - c_{ij})$ -values. Let (p, q) be an out-of-kilter arc in G', and let X be the set of nodes in G' that can be reached from node q along some paths in

G'. Hence, X is the set of nodes in the tree T constructed earlier. Let  $\overline{X} \equiv . / . - X$ . where  $. / . = \{1, ..., m\}$ . Note that neither X nor  $\overline{X}$  is empty when we pass to the dual phase, since  $q \in X$  and  $p \in \overline{X}$ . For (p, q) = (2, 3) in Figure 11.6 we have  $X = \{3, 4, 1\}$  and  $\overline{X} = \{2\}$ . In Figure 11.7, we illustrate the sets X and  $\overline{X}$ .

We would like to change the  $w_i$ -values so that no kilter number is worsened and the set X gets larger periodically. If at least one node comes into X at finite intervals, then eventually p will come into X and a circuit will be created in G'. We have implicitly assumed that X will not get smaller. To ensure this, we should change the  $w_i$ -values so that all arcs having both ends in X are retained in the modified graph.

Consider  $z_{ij} - c_{ij} = w_i - w_j - c_{ij}$ . If  $w_i$  and  $w_j$  are changed by the same amount, then  $z_{ij} - c_{ij}$  remains unchanged. Thus, we can ensure that the set X will contain at least all of the same nodes after a dual variable change if we change all of the  $w_i$ -values in X by the same amount  $\theta$ . Suppose that we leave the  $w_i$ -values in  $\overline{X}$  unchanged. Then the only arcs that will be affected will be arcs going from X to  $\overline{X}$  and from  $\overline{X}$  to X. Specifically, if  $\theta > 0$  and we change the  $w_i$ -values according to

$$w_i' = \begin{cases} w_i + \theta, & i \in X \\ w_i, & i \in \overline{X} \end{cases}$$

then the revised  $(z_{ij} - c_{ij})$ -values are given by

$$(z_{ij} - c_{ij})' = z_{ij} - c_{ij} \quad \text{if} \quad i \in X, \ j \in X$$
  
or  $i \in \overline{X}, \ j \in \overline{X}.$ 

However, if  $i \in X$  and  $j \in \overline{X}$ , we get

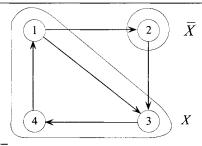


Figure 11.7. X and  $\overline{X}$  in G for (p, q) = (2, 3) in Figure 11.6.  $(z_{ij} - c_{ij})' = (w_i + \theta) - w_j - c_{ij}$  $= (z_{ij} - c_{ij}) + \theta.$ 

Also, for  $i \in \overline{X}$  and  $j \in X$  we get

$$(z_{ij} - c_{ij})' = w_i - (w_j + \theta) - c_{ij}$$
  
=  $(z_{ii} - c_{ii}) - \theta.$ 

Thus, arcs from X to  $\overline{X}$  will have their  $(z_{ij} - c_{ij})$ -values increased by  $\theta$ , and those from  $\overline{X}$  to X will have their  $(z_{ij} - c_{ij})$ -values decreased by  $\theta$ . We must determine  $\theta$  so that the kilter number of no arc is worsened and the kilter state of some arc is changed. First, we must identify the arcs that can be in the set  $(X, \overline{X})$  and in the set  $(\overline{X}, X)$ . (The notation (X, Y) represents the set  $S = \{(x, y): x \in X, y \in Y\}$ . The set of arcs in G going between X and  $\overline{X}$ , in either direction, are said to constitute the *cut* with respect to X and  $\overline{X}$ , and will be denoted by  $[X, \overline{X}]$ . Hence,  $[X, \overline{X}] = (X, \overline{X}) \cup (\overline{X}, X)$ .)

Examining Figure 11.4, we see that the set  $(X, \overline{X})$  cannot contain an arc associated with the kilter state  $x_{ij} < \ell_{ij}$  and  $z_{ij} - c_{ij} < 0$ , since such an arc (i, j)in G would become an arc in G' with the result that if i can be reached (along a path) from q, then j can be reached from q, and thus  $j \in X$  (a contradiction). Examining the remaining kilter states, we find that the only candidates for membership in  $(X, \overline{X})$  are those identified in Figure 11.8. Recall that arcs from X to  $\overline{X}$  in G have their  $(z_{ij} - c_{ij})$ -values increased. Thus, these arcs change kilter states in a left-to-right fashion as indicated in Figure 11.8a. Examining an arc from X to  $\overline{X}$  in G that has  $x_{ij} > u_{ij}$  and  $z_{ij} - c_{ij} < 0$ , we see from Figure 11.3 that as  $\theta$  increases,  $K_{ij}$  decreases from  $K_{ij} = |x_{ij} - \ell_{ij}|$  to  $K_{ij} = |x_{ij} - u_{ij}|$  and thereafter remains constant. Thus, for such an arc, we can increase  $\theta$  as much as we like and the arc's kilter number will never increase. Hence, such an arc gives rise to an upper limit on  $\theta$  of  $\infty$ , as indicated in Figure 11.8a. Any arc from X to  $\overline{X}$  in G that has  $x_{ij} = u_{ij}$  and  $z_{ij} - c_{ij} < 0$  will have its kilter number first decrease and then remain unchanged as  $\theta$  increases (why?). Thus, again  $\infty$  is an upper limit on the permitted change in  $\theta$  for such an arc to ensure that no kilter number will worsen. However, examining an arc from X to  $\overline{X}$  in G that has  $\ell_{ii}$  $< x_{ij} < u_{ij}$  and  $z_{ij} - c_{ij} < 0$ , we see that the associated kilter number  $K_{ij}$  first decreases (to zero), then starts to increase. In order to eliminate the potential increase in  $K_{ij}$  for the arc we must place a limit of  $|z_{ij} - c_{ij}|$  on  $\theta$ . Similarly, we must place a limit of  $|z_{ij} - c_{ij}|$  on  $\theta$  for arcs having  $x_{ij} = \ell_{ij}$  and  $z_{ij} - c_{ij} < 0$ . This analysis justifies the entries in Figure 11.8. Each of the possible cases for arcs in  $(X, \overline{X})$  is graphically portrayed in Figure 11.8b.

A similar analysis of arcs from  $\overline{X}$  to X in G gives rise to the information in Figure 11.9.

Insofar as worsening of kilter numbers is concerned, Figures 11.8 and 11.9 indicate that we need only compute  $\theta$  based on arcs from X to  $\overline{X}$  having  $x_{ij} < u_{ij}$  and arcs from  $\overline{X}$  to X with  $x_{ij} > \ell_{ij}$ . However, if we proceed to define a method of computing  $\theta$  based only on these considerations, difficulties would arise in interpreting the meaning of the value  $\theta = \infty$ . Matters are greatly simplified if, instead of strict inequalities on flow (that is,  $x_{ij} < u_{ij}$  and  $x_{ij} > \ell_{ij}$ ), we admit weak inequalities on flow (that is,  $x_{ij} \leq u_{ij}$  and  $x_{ij} \geq \ell_{ij}$ ). The reason for this deviation from intuition will become apparent when we proceed to establish convergence of the algorithm.

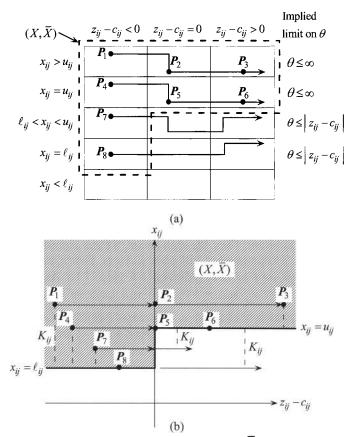


Figure 11.8. Possible kilter states for arcs from X to  $\overline{X}$  in G and limits on  $\theta$ .

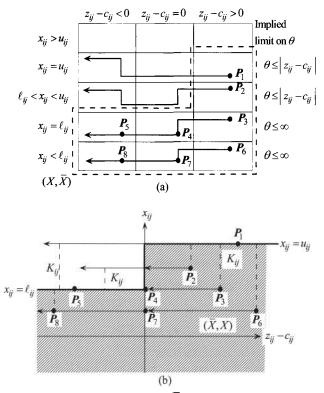


Figure 11.9. Possible cases for arcs from  $\overline{X}$  to X in G and limits on  $\theta$ .

The previous discussion concerning limits on  $\theta$  based on kilter number considerations and on (yet to be established) convergence properties leads to the following formal procedure for computing  $\theta$ .

In G define  $S_1$  and  $S_2$  by

$$S_1 = \{(i, j) : i \in X, j \in \overline{X}, z_{ij} - c_{ij} < 0, x_{ij} \le u_{ij}\}$$

and

$$S_2 = \{(i, j) : i \in \overline{X}, j \in X, z_{ij} - c_{ij} > 0, x_{ij} \ge \ell_{ij} \}.$$

Let

$$\theta_{1} = \min_{\substack{(i,j) \in S_{1}}} \left\{ \left| z_{ij} - c_{ij} \right| \right\}$$
$$\theta_{2} = \min_{\substack{(i,j) \in S_{2}}} \left\{ \left| z_{ij} - c_{ij} \right| \right\}$$
$$\theta = \min_{\substack{(i,j) \in S_{2}}} \left\{ \theta_{1}, \theta_{2} \right\},$$

where  $\theta_i \equiv \infty$  if  $S_i$  is empty. Thus,  $\theta$  is either a positive integer or  $\infty$ . These two possibilities are briefly discussed.

## Case 1: $0 < \theta < \infty$ .

In this case, we make the appropriate changes in  $w_i$  (that is,  $w'_i = w_i + \theta$  if  $i \in X$  and  $w'_i = w_i$  if  $i \in \overline{X}$ ) and pass to the primal phase of the algorithm.

## Case 2: $\theta = \infty$ .

In this case, the primal problem has no feasible solution. (We shall show this shortly.)

This completes the specification of the dual phase of the out-of-kilter algorithm and provides the foundation of the overall out-of-kilter algorithm.

As an illustration, consider the example of Figure 11.1 with the current solution specified by Figures 11.6 and 11.7. Here,

$$S_1 = \{(1, 2)\}, \quad \theta_1 = |-2| = 2$$
  

$$S_2 = \{(2, 3)\}, \quad \theta_2 = |3| = 3$$
  

$$\theta = \text{minimum} \{2, 3\} = 2.$$

This gives rise to the following change in dual variables:

$$w'_1 = w_1 + \theta = 2$$
$$w'_2 = w_2 = 0$$
$$w'_3 = w_3 + \theta = 2$$
$$w'_4 = w_4 + \theta = 2.$$

The  $x_{ij}$ -values and the new  $(z_{ij} - c_{ij})$ -values are given in Figure 11.10a. Passing to the primal phase of the out-of-kilter algorithm, we see that G' in Figure 11.10b contains a circuit involving arc (2, 3), and so we may change the flows. The remaining iterations are not shown.

There is really no need to work directly with the dual variables themselves since we may transform the  $(z_{ij} - c_{ij})$ -values directly as follows:

$$(z_{ij} - c_{ij})' = \begin{cases} (z_{ij} - c_{ij}) & \text{if } i \in X, j \in X \text{ or } i \in \overline{X}, j \in \overline{X} \\ (z_{ij} - c_{ij}) + \theta & \text{if } i \in X, j \in \overline{X} \\ (z_{ij} - c_{ij}) - \theta & \text{if } i \in \overline{X}, j \in X. \end{cases}$$

In Exercise 11.18 we ask the reader to show how the dual variables can be recovered from these  $(z_{ij} - c_{ij})$ -values anytime we need them. Note that the  $(z_{ij} - c_{ij})$ -values are integral (why?).

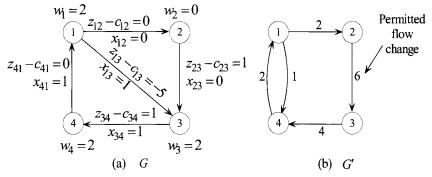


Figure 11.10. The new solution obtained from Figure 11.6 after the first dual variable change.

As an example of infeasibility, consider the example network of Figure 11.11a. Selecting a set of  $x_{ij}$  – and  $w_i$  –values, we find in Figure 11.11b that arc (2, 1) is out-of-kilter. Setting up G' in Figure 11.11c, we find no circuit containing the arc (2, 1). In this case,  $X = \{1\}$  and  $\overline{X} = \{2\}$ . Here,  $S_1 = \emptyset$  (the empty set) and  $S_2 = \emptyset$ , and thus  $\theta = \infty$ . It is clear by examining  $u_{12}$  and  $\ell_{21}$  that no feasible solution exists.

#### Infeasibility of the Problem When $\theta = \infty$

Suppose that during some application of the dual phase of the out-of-kilter algorithm, we reach the case where  $\theta = \infty$ . When this occurs, we must have  $S_1 = S_2 = \emptyset$ . Since  $S_1 = \emptyset$ , then by reviewing the definition of  $S_1$ , we conclude that  $i \in X$  and  $j \in \overline{X}$  imply one of the following cases:

1. 
$$z_{ij} - c_{ij} < 0$$
 and  $x_{ij} > u_{ij}$ ;  
2.  $z_{ij} - c_{ij} = 0$ ;  
3.  $z_{ij} - c_{ij} > 0$ .

From Figure 11.8 and since  $i \in X$  and  $j \in \overline{X}$ , possibility (2) or (3) can hold only if  $x_{ij} \ge u_{ij}$ . Hence,  $S_1 = \emptyset$  holds true only if  $x_{ij} \ge u_{ij}$  for  $i \in X$  and  $j \in \overline{X}$ . Similarly,  $S_2 = \emptyset$  holds true only if  $i \in \overline{X}$  and  $j \in X$  implies that  $x_{ij} \le \ell_{ij}$ . Hence,  $S_1 = S_2 = \emptyset$  implies

$$x_{ij} \ge u_{ij}$$
 if  $i \in X, j \in \overline{X}$  (11.6)

and

$$x_{ij} \le \ell_{ij} \quad \text{if} \quad i \in \overline{X}, j \in X. \tag{11.7}$$

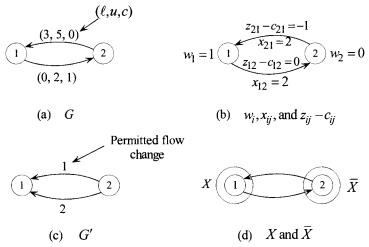


Figure 11.11. An example of an infeasible network.

In particular, consider the out-of-kilter arc (p, q) in G'. If (p, q) is in G, then by Equation (11.7) we have  $x_{pq} \le \ell_{pq}$ . Suppose that  $x_{pq} = \ell_{pq}$ . Since (p, q) is outof-kilter, then  $z_{pq} - c_{pq} \ge 0$ , violating the assumption that  $S_2 = \emptyset$ . Thus,  $x_{pq} < \ell_{pq}$ . If, on the other hand, (q, p) is in G, then by a similar argument, we may show that  $x_{qp} > u_{qp}$ . Thus, at least one of the inequalities (11.6) or (11.7) is strict. Summing these two inequalities, we get

$$\sum_{\substack{i \in X \\ j \in \overline{X}}} x_{ij} - \sum_{\substack{i \in \overline{X} \\ j \in X}} x_{ij} > \sum_{\substack{i \in X \\ j \in \overline{X}}} u_{ij} - \sum_{\substack{i \in \overline{X} \\ j \in \overline{X}}} \ell_{ij}.$$
(11.8)

Since the current flow given by the  $x_{ij}$ -values is conserving, then the equality constraints in Problem (11.1) hold true. Noting that the node set consists of  $X \cup \overline{X}$  and that  $X \cap \overline{X} = \emptyset$ , these conservation of flow constraints can be written as

$$\sum_{j \in X} x_{ij} + \sum_{j \in \overline{X}} x_{ij} - \sum_{j \in X} x_{ji} - \sum_{j \in \overline{X}} x_{ji} = 0, \qquad i = 1, ..., m.$$

Summing these equations over  $i \in X$ , we get

$$\sum_{\substack{i \in X \\ j \in X}} x_{ij} + \sum_{\substack{i \in X \\ j \in \overline{X}}} x_{ij} - \sum_{\substack{j \in X \\ i \in X}} x_{ji} - \sum_{\substack{i \in X \\ j \in \overline{X}}} x_{ji} = 0.$$

Noting that

$$\sum_{\substack{i \in X \\ j \in X}} x_{ij} = \sum_{\substack{j \in X \\ i \in X}} x_{ji}$$

and that

$$\sum_{\substack{i \in X \\ i \in \overline{X}}} x_{ji} = \sum_{\substack{i \in \overline{X} \\ j \in X}} x_{ij},$$

the foregoing equation reduces to

$$\sum_{\substack{i \in X \\ i \in \overline{X} \\ j \in \overline{X}}} x_{ij} - \sum_{\substack{i \in \overline{X} \\ j \in X}} x_{ij} = 0.$$
(11.9)

Substituting in Equation (11.8), we get

$$0 > \sum_{\substack{i \in X \\ j \in \overline{X}}}^{\infty} u_{ij} - \sum_{\substack{i \in \overline{X} \\ j \in X}} \ell_{ij}.$$
(11.10)

Suppose by contradiction that there is a feasible flow represented by  $\hat{x}_{ij}$  for *i*, *j* = 1,...,*m*. Therefore,  $u_{ij} \ge \hat{x}_{ij}$  and  $-\ell_{ij} \ge -\hat{x}_{ij}$ , and so, Equation (11.10) gives

$$0 > \sum_{\substack{i \in X \\ j \in \overline{X}}} u_{ij} - \sum_{\substack{i \in \overline{X} \\ j \in X}} \ell_{ij} \ge \sum_{\substack{i \in X \\ j \in \overline{X}}} \hat{x}_{ij} - \sum_{\substack{i \in \overline{X} \\ j \in X}} \hat{x}_{ij}.$$
(11.11)

But since the  $\hat{x}_{ij}$ -values represent a feasible flow, they must be conserving. In a fashion similar to Equation (11.9), it is clear that the right-hand-side of the inequality in (11.11) is equal to zero. Therefore, Equation (11.11) implies that 0 > 0, which is impossible. This contradiction shows that if  $\theta = \infty$ , there could be no feasible flow.

Note that if we had defined  $S_1$  and  $S_2$  by strict inequalities on  $x_{ij}$  (namely,  $x_{ij} < u_{ij}$  and  $x_{ij} > \ell_{ij}$ , respectively), we could not have produced the strict inequality needed in Equation (11.8).

#### Convergence of the Out-of-Kilter Algorithm

For the purpose of the following finite convergence argument we make the assumption that the vectors  $\ell$ , **u**, and **c** are integer-valued.

In developing a finite convergence argument for the out-of-kilter algorithm, there are several properties of the algorithm that should be noted. First, every time a circuit is constructed in G' containing an out-of-kilter arc, the kilter number of that arc and of the total network is reduced by an integer (why?). We can construct only a finite number of circuits containing out-ofkilter arcs before an optimal solution is obtained (why?). Second, after each dual variable change, the kilter state of each arc in G that has both ends in X remains unchanged. Hence, if (p, q) is not in kilter, then after a dual variable change, each node in X before the change is in X after the change. Two possibilities exist. One possibility is that a new node k may be brought into X by virtue of an arc being added in G' from some node in X to node k. Each time this occurs the set X grows by at least one node. This can occur at most a finite number of times before node p becomes a member of X and a circuit is created containing (p, q). Thus, if the algorithm is not finite, it must be the case that an infinite number of dual variable changes take place without the set X increasing or  $\theta$  equalling  $\infty$ . We shall show that this cannot occur.

Suppose that after a dual variable change, no new node becomes a member of X; that is, X does not increase. Then, upon passing to the next dual phase, we have the same sets X and  $\overline{X}$  and the same  $x_{ii}$ -values. In addition, each arc

from X to  $\overline{X}$  has had its  $z_{ij} - c_{ij}$  increased and each arc from  $\overline{X}$  to X has had its  $z_{ij} - c_{ij}$  decreased. Thus, after the dual variable change, the new sets  $S'_1$  and  $S'_2$  satisfy

 $S_1' \subseteq S_1$  and  $S_2' \subseteq S_2$ 

(why?). Furthermore, by the choice of the (finite) value of  $\theta$ , at least one arc has been dropped from either  $S_1$  or  $S_2$ . Thus, at least one of the foregoing inclusions is proper. Now,  $S_1$  and  $S_2$  may decrease at most a finite number of times before  $S_1 \cup S_2 = \emptyset$  and  $\theta = \infty$  occurs, in which case the algorithm stops.

This completes a finiteness argument for the out-of-kilter algorithm. We now summarize the algorithm and present an example.

## **11.3 SUMMARY OF THE OUT-OF-KILTER ALGORITHM**

The complete algorithm consists of three phases: the initialization phase, the primal phase, and the dual phase.

#### **Initialization Phase**

Begin with a conserving (integer) flow, say, each  $x_{ij} = 0$ , and an initial set of (integral) dual variables, say, each  $w_i = 0$ . Compute  $z_{ij} - c_{ij} = w_i - w_j - c_{ij}$ .

## **Primal Phase**

Determine the kilter state and the kilter number for each arc. If all arcs are in kilter, stop; an optimal solution has been obtained. Otherwise, select or continue with a previously selected out-of-kilter arc. From the network G construct a new network G' according to Figure 11.4. For each arc (i, j) in G that is in a kilter state that permits a flow increase, place an arc (i, j) in G' with a permitted flow increase, as indicated in Figure 11.4. For any arc (i, j) in G that is in a kilter state that permits a flow decrease, place an arc (j, i) in G' with the permitted flow as indicated in Figure 11.4. For those arcs in G that are members of states that permit no flow change, place no arc in G'. In G', attempt to construct a circuit containing the selected out-of-kilter arc (p, q). If such a circuit is available, we have a breakthrough. Determine a flow change  $\Delta$  equal to the minimum of the permitted flow changes on arcs of the circuit. Change the flow on each arc of the associated cycle in G by the amount  $\Delta$  using the orientation specified by the circuit as the direction of increase. In particular, let  $x'_{ii} = x_{ii} + x_{ii}$  $\Delta$  if (i, j) was a member of the circuit in G'; let  $x'_{ij} = x_{ij} - \Delta$  if (j, i) was a member of the circuit in G'; let  $x'_{ij} = x_{ij}$  otherwise. Repeat the primal phase. If no circuit containing arc (p, q) is available in G', we have a nonbreakthrough, and we pass to the dual phase. (Note that the construction of the tree T described in Section 11.2 can be used to detect breakthroughs or a nonbreakthrough, in lieu of actually constructing the graph G'.)

#### **Dual Phase**

Determine the set of nodes X that can be reached from node q along a path in G'. (This is available via the tree T constructed as in Section 11.2.) Let  $\overline{X} = \sqrt{1-X}$ . In G, define  $S_1$  and  $S_2$  by

$$S_{1} = \{(i, j) : i \in X, j \in X, z_{ij} - c_{ij} < 0, x_{ij} \le u_{ij}\}$$
$$S_{2} = \{(i, j) : i \in \overline{X}, j \in X, z_{ij} - c_{ij} > 0, x_{ij} \ge \ell_{ij}\}.$$

Let

$$\theta = \min_{(i,j)\in S_1\cup S_2} \{ |z_{ij} - c_{ij}|, \infty \}.$$

If  $\theta = \infty$ , stop; no feasible solution exists. Otherwise, change the  $w_i$ -values and the corresponding  $(z_{ij} - c_{ij})$ -values according to:

$$w_i' = \begin{cases} w_i + \theta & \text{if } i \in X \\ w_i & \text{if } i \in \overline{X} \end{cases}$$
$$(z_{ij} - c_{ij})' = \begin{cases} (z_{ij} - c_{ij}) & \text{if } (i, j) \in (X, X) \cup (\overline{X}, \overline{X}) \\ (z_{ij} - c_{ij}) + \theta & \text{if } (i, j) \in (X, \overline{X}) \\ (z_{ii} - c_{ii}) - \theta & \text{if } (i, j) \in (\overline{X}, X) \end{cases}$$

and pass to the primal phase.

## 11.4 AN EXAMPLE OF THE OUT-OF-KILTER ALGORITHM

Consider the network given in Figure 11.12. Initializing the out–of–kilter algorithm with each  $x_{ij} = 0$  and each  $w_i = 0$ , we get the sequence of primal and dual phases given in Figure 11.13.

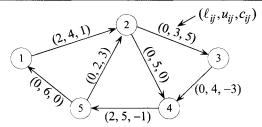


Figure 11.12. An example network.

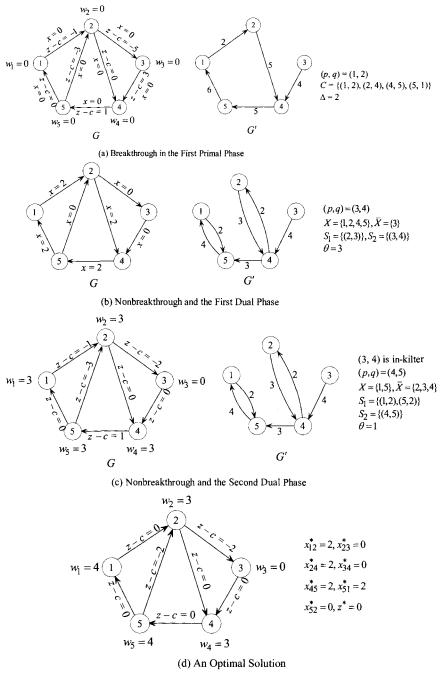


Figure 11.13. The out-of-kilter method solution for Figure 11.12.

## **11.5 A LABELING PROCEDURE FOR THE OUT-OF-KILTER ALGORITHM**

Either for hand or computer calculations there are simple and convenient ways to maintain the information required to solve a minimal-cost flow problem by the out-of-kilter algorithm. Suppose that we associate with each node *j* a label  $L(j) = (\pm i, \Delta_j)$ . A label  $(i, \Delta_j)$  indicates that the flow on arc (i, j) could be increased by an amount  $\Delta_j$  without worsening the kilter number of any arc. A label  $(-i, \Delta_j)$  indicates that the flow on arc (j, i) could be decreased by an amount  $\Delta_j$  without worsening the kilter number of any arc. Note that  $\Delta_j$  represents the current estimate of the amount of flow change that can take place along some cycle containing an out-of-kilter arc and either arc (i, j) or (j, i) in such a way that the kilter number of no arc is increased. The labeling algorithm becomes as follows.

## **INITIALIZATION STEP**

Select a conserving flow, for example, each  $x_{ij} = 0$ , and a set of dual variables, such as each  $w_i = 0$ .

### Main Step

- If all arcs are in kilter according to Figure 11.2, stop; an optimal solution is obtained. Otherwise, select (or continue with a previously selected) out-of-kilter arc, say (s, t). Erase all labels. If (s, t) is in one of the states where a flow increase, Δ_{st}, is required according to Figure 11.4, then set q = t, p = s, and L(q) = (+p, Δ_{st}). Otherwise, if (s, t) is in one of the states where a flow decrease, Δ_{st}, is required according to Figure 11.4, then set q = s, p = t, and L(q) = (-p, Δ_{st}).
- 2. If node *i* has a label, node *j* has no label, and flow may be increased by an amount Δ_{ij} along arc (*i*, *j*) according to Figure 11.4, then assign node *j* the label L(*j*) = (+ *i*, Δ_j) where Δ_j = minimum {Δ_i, Δ_{ij}}. If node *i* has a label, node *j* has no label, and flow may be decreased by an amount Δ_{ji} along arc (*j*, *i*) according to Figure 11.4, then give node *j* the label L(*j*) = (-*i*, Δ_j) where Δ_j = minimum (Δ_i, Δ_{iji}). Repeat Step 2 until either node *p* is labeled or until no more nodes can be labeled. If node *p* is labeled, go to Step 3 (a *breakthrough* has occurred); otherwise, go to Step 4 (a *nonbreakthrough* has occurred and the labeled nodes are in the tree *T*).

- Let Δ = Δ_p. Change flow along the identified cycle as follows. Begin at node p. If the first entry in L(p) is +k, then add Δ to x_{kp}. Otherwise, if the first entry in L(p) is -k, then subtract Δ from x_{pk}. Backtrack to node k and repeat the process until node p is reached again in the backtracking process. Go to Step 1.
- 4. Let X be the set of labeled nodes and let  $\overline{X} = . / . X$ . Define  $S_1 = \{(i, j): i \in X, j \in \overline{X}, z_{ij} c_{ij} < 0, x_{ij} \le u_{ij}\}$  and  $S_2 = \{(i, j): i \in \overline{X}, j \in X, z_{ij} c_{ij}\}$ > 0,  $x_{ij} \ge \ell_{ij}\}$ . Let  $\theta$  = minimum  $\{|z_{ij} - c_{ij}|, \infty: (i, j) \in S_1 \cup S_2\}$ . If  $\theta = \infty$ , stop; no feasible solution exists. Otherwise, let

$$w_i' = \begin{cases} w_i + \theta & \text{if } i \in X \\ w_i & \text{if } i \in \overline{X} \end{cases}$$

and

$$(z_{ij} - c_{ij})' = \begin{cases} (z_{ij} - c_{ij}) & \text{if } (i, j) \in (X, X) \cup (\bar{X}, \bar{X}) \\ (z_{ij} - c_{ij}) + \theta & \text{if } (i, j) \in (X, \bar{X}) \\ (z_{ij} - c_{ij}) - \theta & \text{if } (i, j) \in (\bar{X}, X) \end{cases}$$

and return to Step 1.

### An Example of the Labeling Algorithm

We shall illustrate the labeling method for the out-of-kilter algorithm by performing the first two iterations represented in Figure 11.13a and b. From Figure 11.13a we find that arc (1, 2) is an out-of-kilter arc whose flow must be increased.

The sequence of operations of the labeling algorithm are as follows:

- 1. (s, t) = (1, 2), q = 2, p = 1, L(2) = (+1, 2).
- 2. L(4) = (+2, 2).
- 3. L(5) = (+4, 2).
- 4. L(1) = (+5, 2).
- 5. Breakthrough:  $\Delta = 2$ .
- 6.  $L_1(1) = +5 \Rightarrow x'_{51} = x_{51} + \Delta = 2.$

7. 
$$L_1(5) = +4 \Rightarrow x'_{45} = x_{45} + \Delta = 2.$$

8. 
$$L_1(4) = +2 \implies x'_{24} = x_{24} + \Delta = 2.$$

- 9.  $L_1(2) = +1 \Rightarrow x'_{12} = x_{12} + \Delta = 2.$
- 10. Erase all labels, (s, t) = (3, 4), q = 4, p = 3, L(4) = (+3, 4).
- 11. L(5) = (+4, 3).
- 12. L(1) = (+5, 3).
- 13. L(2) = (-4, 2).
- 14. Nonbreakthrough:  $X = \{1, 2, 4, 5\}, \overline{X} = \{3\}, \theta = 3$ .
- 15.  $w_1 = w_2 = w_4 = w_5 = 3, w_3 = 0.$

Since arc (3, 4) is now in-kilter, we select another out-of-kilter arc, erase all labels, and continue.

## **11.6 INSIGHT INTO CHANGES IN PRIMAL AND DUAL FUNCTION VALUES**

It is instructive to see how the primal (penalty) and dual objective function values change in the primal and dual phases of the out-of-kilter algorithm. Not only does this provide an alternative convergence argument in which we need not necessarily work on the same out-of-kilter arc until it comes in kilter, but it also provides an insight into other acceptable ways of modifying primal and dual solutions.

First, consider the primal phase. Define for each arc (i, j) in G a function  $P_{ii}(x_{ii})$  that measures the infeasibility of a conserving flow x as follows:

$$P_{ij}(x_{ij}) = \max(0, \ell_{ij} - x_{ij}) + \max(0, x_{ij} - u_{ij}).$$

Note that  $P_{ij}(x_{ij}) = 0$  if and only if  $\ell_{ij} \le x_{ij} \le u_{ij}$ , and is positive otherwise. Construct a primal *penalty functionf*(x) defined for any conserving flow x as follows:

$$f(\mathbf{x}) = c\mathbf{x} + M \sum_{(i,j)} P_{ij}(x_{ij})$$
(11.12a)

where **M** is sufficiently large (for example,  $M > 2 \sum_{(i,j)} |c_{ij}| \max \{u_{ij} - \ell_{ij}, |u_{ij}|, \}$ 

 $|\ell_{ij}|$ , assuming that  $-\infty < \ell_{ij} \le u_{ij} < \infty$  and that the algorithm is initialized with  $x_{ij} = 0$  for all (i, j). Observe that the function  $f(\mathbf{x})$  composes the original objective function with a penalty term and is similar to the big-M objective function. For  $\mathbf{x}$  restricted to be flow-conserving, we have  $A\mathbf{x} = \mathbf{0}$  and so,  $\mathbf{w}A\mathbf{x} = 0$ . Subtracting  $\mathbf{w}A\mathbf{x} = 0$  from the expression in Equation (11.12a) and noting that  $(\mathbf{c} - \mathbf{w}A)$  has components  $(c_{ij} - z_{ij})$ , we can equivalently rewrite this function as

$$f(\mathbf{x}) = \sum_{(i,j)} (c_{ij} - z_{ij}) x_{ij} + M \sum_{(i,j)} P_{ij}(x_{ij})$$
(11.12b)

for any conserving flow **x**. Whenever we have a breakthrough in the primal phase, we modify the flow in a cycle in *G* such that no kilter number worsens, and the kilter number of at least one arc strictly reduces. In particular, no  $P_{ij}(x_{ij})$  term increases (why?). If any such term decreases (by an integer), then since *M* is large enough, so does the value of  $f(\cdot)$ . On the other hand, if no  $P_{ij}(x_{ij})$  term decreases in the cycle, then we must have  $\ell_{ij} \leq x_{ij} \leq u_{ij}$  for all arcs (i, j) in this cycle (why?). Thus, the penalty term in Equation (11.12) remains constant during the flow change. However, from Figure 11.4 and the foregoing fact, if any arc (i, j) in the cycle satisfies  $z_{ij} - c_{ij} < 0$ , then we must have  $\ell_{ij} < x_{ij} \leq u_{ij}$  and  $x_{ij}$  must be decreasing in the breakthrough. Similarly, if  $z_{ij} - c_{ij} > 0$  for any

arc (i, j) in the cycle, then we must have  $\ell_{ij} \leq x_{ij} < u_{ij}$  and  $x_{ij}$  must be increasing in the breakthrough. In either event, the first term in Equation (11.12b) strictly falls. Because we cannot have  $z_{ij} - c_{ij} = 0$  for all arcs (i, j) in the cycle in this case (why?), we again obtain a strict decrease in  $f(\cdot)$ . Therefore,  $f(\cdot)$  falls by an integer at every primal breakthrough.

Next, consider the dual phase. Note from Equations (11.4) and (11.5) that  $h_{ij} - v_{ij} - (z_{ij} - c_{ij}) = 0$  for all (i, j). Using the current primal flow x, we can equivalently rewrite the dual objective function as follows:

$$\sum_{(i,j)} x_{ij} (c_{ij} - z_{ij}) + \sum_{(i,j)} (\ell_{ij} - x_{ij}) v_{ij} + \sum_{(i,j)} (x_{ij} - u_{ij}) h_{j}.$$
 (11.13)

During the dual phase, assuming that  $\theta < \infty$ , we note that  $z_{ij} - c_{ij}$  increases by  $\theta$ for all  $(i, j) \in (X, \overline{X})$ , and decreases by  $\theta$  for all  $(i, j) \in (\overline{X}, X)$ . Hence, from Equation (11.9), the first term in Equation (11.13) remains constant (why?). Next, consider an arc  $(i, j) \in (X, \overline{X})$ . Referring to Equations (11.4) and (11.5) and Figure 11.8, suppose that  $\overline{c}_{ij} \equiv z_{ij} - c_{ij} < 0$ . Since  $\overline{c}_{ij}$  increases by  $\theta$ , we have that  $v_{ij}$  decreases by  $\theta$  and  $h_{ij}$  remains zero in case  $\ell_{ij} \leq x_{ij} \leq u_{ij}$ , and  $v_{ij}$ decreases by min  $\{\theta, |\overline{c}_{ij}|\}$  and  $h_{ij}$  increases by max  $\{0, \theta - |\overline{c}_{ij}|\}$  in case  $x_{ij} > 0$  $u_{ij}$ . Therefore, the corresponding term  $(\ell_{ij} - x_{ij})v_{ij} + (x_{ij} - u_{ij})h_{ij}$  in Equation (11.13) remains unchanged if and only if  $x_{ij} = \ell_{ij}$ , that is, arc (i, j) is in-kilter, and increases by a positive integer otherwise. Furthermore, if  $z_{ii} - c_{ii} \ge 0$ , then  $h_{ij}$  increases by  $\theta$ ,  $v_{ij}$  remains zero, and we have  $x_{ij} \ge u_{ij}$ . Consequently, the corresponding term in Equation (11.13) remains unchanged if and only if  $x_{ij}$  =  $u_{ij}$ , that is, arc (i, j) is in-kilter, and increases by a positive integer otherwise. Similarly, consider  $(i, j) \in (\overline{X}, X)$ . If  $\overline{c_{ij}} = z_{ij} - c_{ij} > 0$ , then  $h_{ij}$  falls by  $\theta$  and  $v_{ij}$ remains zero in case  $\ell_{ij} \leq x_{ij} \leq u_{ij}$ , and  $h_{ij}$  falls by min  $\{\theta, \overline{c}_{ij}\}$  and  $v_{ij}$  increases by max  $\{0, \theta - \overline{c}_{ij}\}$  in case  $x_{ij} < \ell_{ij}$ . On the other hand, if  $z_{ij} - c_{ij} \le 0$ , then  $v_{ij}$ increases by  $\theta$  and  $h_{ii}$  remains zero, while we have  $x_{ii} \leq \ell_{ii}$ . Again, the corresponding term in Equation (11.13) remains unchanged if and only if (i, j) is in kilter, and increases by a positive integer otherwise. Because the out-of-kilter arc (p, q) is either in  $(X, \overline{X})$  or  $(\overline{X}, X)$  in G, we obtain a strict increase (by an integer) in the dual objective value during any iteration of the dual phase.

Because the primal penalty function  $f(\cdot)$  in Equation (11.12) falls by an integer in a primal breakthrough, and the dual objective function (11.13) increases by an integer in every dual phase iteration, the difference given by the primal minus the dual function values (call it the *duality gap*) falls by an integer every iteration. Hence, if  $S_1 = \emptyset$  and  $S_2 = \emptyset$  is not realized, the duality gap

must become nonpositive finitely. In this event, if  $P_{ij}(x_{ij}) = 0$  for all (i, j), that is, we have feasibility, then the current solution  $(\mathbf{x}, \mathbf{w})$  is primal-dual optimal. On the other hand, if some  $P_{ij}(x_{ij})$  is positive, then since it is an integer, we have from Equation (11.12a) that the dual value is  $\geq \mathbf{cx} + M > \sum_{(i,j)} |c_{ij}| \max \{|u_{ij}|, |\ell_{ij}|\}$ . This exceeds any possible feasible value realizable in Problem (11.1). Hence, the dual is unbounded and the primal is infeasible, and so we may terminate.

For the illustrative example of Section 11.4, we compute M > 2(4 + 6 + 5 + 15 + 12) = 84, say, M = 85. For the starting solution  $(\bar{\mathbf{x}}, \bar{\mathbf{w}}) = (\mathbf{0}, \mathbf{0})$ , we have  $f(\mathbf{0}) = M(2 + 2) = 4M = 340$  and the dual objective value is 2 - 5 - 12 = -15 from Equations (11.12) and (11.13), respectively. After the first breakthrough, the primal penalty function value becomes 2(1) + 2(-1) + M(0) = 0. Note that feasibility is achieved and will be maintained by the algorithm henceforth (why?). After the first dual phase, the dual objective value becomes 1(2 - 5) = -3, which is an increase of 12 units from -15. After the second (consecutive) dual phase, the dual objective value also becomes zero. Thus, we achieve optimality.

Observe that by keeping track of the duality gap, we need not work with the same out-of-kilter arc until it comes in-kilter in order to guarantee finite convergence. Furthermore, any algorithmic scheme that ensures that the duality gap decreases from its previous lowest value (not necessarily monotonically) by an integer at finite intervals, is guaranteed to converge finitely.

## **11.7 RELAXATION ALGORITHMS**

We close our discussion in this chapter by providing some elements of another highly competitive class of primal-dual methods, known as *relaxation algorithms*, for solving minimal-cost network flow programming problems. (Actually, this technique can be extended to solve general linear programming problems as well.) The approach adopted by this algorithm is to maintain dual feasibility, along with complementary slackness with respect to a *pseudoflow*, where the latter satisfies the flow-bounding constraints but not necessarily the flow conservation equations. The method then strives to attain primal feasibility via suitable flow augmentations, and in the event of a specific type of primal nonbreakthrough following certain flow adjustments, it modifies the dual variables in order to obtain a dual ascent.

To elucidate somewhat further, consider a minimal-cost network flow problem that is cast in the following form:

Minimize 
$$\{cx : Ax = b, 0 \le x \le u\}$$
 (11.14)

where **A** is an  $m \times n$  node-arc incidence matrix of a connected digraph,  $\sum_{i=1}^{m} b_i = 0$ ,

and where  $0 < u_{ij} < \infty$ ,  $\forall (i, j)$ . Examining (7.16) and (7.17), we can write the Lagrangian dual to Problem (11.14) as follows:

Maximize  $\{\theta(\mathbf{w}): \mathbf{w} \text{ unrestricted}\}$  (11.15a)

where

$$\theta(\mathbf{w}) = \mathbf{w}\mathbf{b} + \min(\mathbf{w}\mathbf{A})\mathbf{x} : \mathbf{0} \le \mathbf{x} \le \mathbf{u}$$

$$= \mathbf{w}\mathbf{b} - \max(\mathbf{w}\mathbf{A} - \mathbf{c})\mathbf{x} : \mathbf{0} \le \mathbf{x} \le \mathbf{u}$$
(11.15b)

Note that if we define  $\overline{c}_{ij} \equiv z_{ij} - c_{ij} \equiv w_i - w_j - c_{ij}$ ,  $\forall (i, j)$ , as before, we can simplify the computation of  $\theta(\mathbf{w})$  in Equation (11.15b) as:

$$\theta(\mathbf{w}) = \mathbf{w}\mathbf{b} - \sum_{(i,j)} u_{ij} \max\{0, \overline{c}_{ij}\}.$$
 (11.15c)

Now, suppose that we have a current dual solution  $\overline{\mathbf{w}}$ . (To begin with, we can use  $\overline{\mathbf{w}} = \mathbf{0}$ , or estimate some advanced-start solution.) Let  $\overline{\mathbf{x}}$  evaluate  $\theta(\overline{\mathbf{w}})$  via Equation (11.15b). If this pseudoflow  $\overline{\mathbf{x}}$  is a "flow," i.e., it also satisfies  $A\overline{\mathbf{x}} = \mathbf{b}$ , then  $\overline{\mathbf{x}}$  is a primal feasible solution for which  $\theta(\overline{\mathbf{w}}) = \overline{\mathbf{w}}\mathbf{b} + (\mathbf{c} - \overline{\mathbf{w}}\mathbf{A})\overline{\mathbf{x}} = \mathbf{c}\overline{\mathbf{x}} + \overline{\mathbf{w}}(\mathbf{b} - \mathbf{A}\overline{\mathbf{x}}) = \mathbf{c}\overline{\mathbf{x}}$ . Hence, the dual and primal objective values match, and so,  $\overline{\mathbf{x}}$  and  $\overline{\mathbf{w}}$  are respectively optimal to the primal and dual problems. Otherwise, we compute the net *excess function*  $e(i) \equiv b_i - \mathbf{A}_i \mathbf{x}$  at each node i = 1, ..., m, where  $\mathbf{A}_i$  is the *i*th row of  $\mathbf{A}$ . Note that since  $\sum_{i=1}^m b_i = 0$  and  $\sum_{i=1}^m \mathbf{A}_i = \mathbf{0}$  (why?), we

have that  $\sum_{i=1}^{m} e(i) = 0$ . However, since  $A\vec{x} \neq b$  at this point, some nodes have a

net excess resident supply (e(i) > 0), and some other nodes have a net unsatisfied demand requirement (e(i) < 0). Observe also that in the solution of the subproblem (11.15b), if  $\overline{c}_{ij} > 0$ , then we must have  $\overline{x}_{ij} = u_{ij}$ , and if  $\overline{c}_{ij} < 0$ , then we must have  $\overline{x}_{ij} = 0$ . However, if  $\overline{c}_{ij} = 0$ , then we have the flexibility of selecting any value for  $\overline{x}_{ij} \in [0, u_{ij}]$ . The relaxation algorithm (so-called because of this Lagrangian relaxation framework employed) consequently attempts to begin with some node t having e(t) > 0, and examines if this excess net supply can be dissipated from node t along an incident arc (t, j) that has  $\overline{c}_{tj} = 0$ , or in the reverse direction along an incident arc (j, t) that has  $\overline{c}_{jt} = 0$ . If saturating these arcs (i.e., making the maximum permissible flow augmentations along these arcs) yet leaves an excess supply, then a single-node nonbreakthrough results. In this event, the dual variable value  $\overline{w}_t$  of this node can be increased to obtain a dual ascent, thereby indicating that  $\overline{\mathbf{w}}$  was indeed a non-optimal dual solution (see Exercise 11.35; in fact, it is the frequent occurrence and the efficiency of such single-node dual ascent steps that are largely responsible for the computational effectiveness of this method.) Naturally, if this dual ascent leads to an indication of unboundedness of the dual problem, then we can declare the primal problem to be infeasible and terminate the algorithm. Otherwise, in case all the excess e(t) can possibly be dissipated, the procedure dissipates this excess only in a fashion such that the receiving node *i* has e(i) < 0. In this manner, the resultant primal breakthrough improves the overall feasibility of the current primal solution  $\bar{\mathbf{x}}$  (while maintaining it optimal for Problem (11.15b)), without

worsening any excess function values (i.e., without driving any of these values further away from zero). If e(t) gets reduced to zero, then we select another node that has a positive excess (if it exists; else we have achieved optimality), and we repeat this process. On the other hand, if e(t) is still positive, then we begin growing a tree T comprised of nodes having nonnegative excess values and connecting arcs that have zero  $\overline{\mathbf{c}}$ -values and that have positive *residual capacities* (i.e., would permit a flow change leading away from node t). In this process, treating the nodes in T as a supernode of the type t in the foregoing single-node case, and treating the cut  $[T,\overline{T}]$  as the arcs incident at this supernode, we again seek a similar type of dual ascent, or a primal breakthrough, or else, grow the tree further. Therefore, while the dual solution is not yet optimal, because the excess function imbalances do not worsen and the

total imbalance  $\sum_{i=1}^{m} |e(i)|$  strictly falls finitely often while the dual solution

remains unchanged, we finitely obtain a dual ascent by at least a unit amount. Hence, either a dual ascent leads to dual unboundedness (thereby establishing primal infeasibility), or we attain dual optimality finitely. Thereafter, we must obtain a sequence of primal breakthroughs, resulting in a finite convergence to a pair of primal and dual optimal solutions. We refer the reader to the Notes and References section for further details on this algorithm. Also, see Exercise 11.43 for some related dual ascent concepts.

## **EXERCISES**

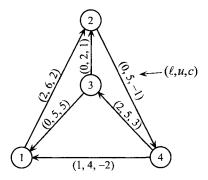
**[11.1]** Show by manipulating the constraint equations mathematically that any minimal–cost network flow problem of the type discussed in Chapter 9 can be transformed into the out–of–kilter form (11.1) with, in particular,  $0 \le \ell_{ii} \le u_{ii} \le \ell_{ii}$ 

 $\infty$ ,  $\forall (i, j)$ , by adding an additional node and at most *m* additional arcs. Explain how you would compute, and use in this context, upper bounds on the values that the variables can attain at extreme point solutions.

[11.2] Consider the minimal-cost network flow problem: Minimize  $\mathbf{cx}$  subject to  $\mathbf{Ax} = \mathbf{b}$ ,  $\ell \leq \mathbf{x} \leq \mathbf{u}$ , where  $\mathbf{A}$  is a node-arc incidence matrix. Define a *conserving flow* to be any  $\mathbf{x}$  satisfying  $\mathbf{Ax} = \mathbf{b}$  (the conservation equations). Show that without transforming the network to the out-of-kilter form, the out-of-kilter algorithm can be applied directly on the original network with a starting conserving flow to solve the problem.

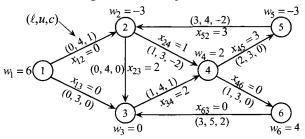
[11.3] Referring to Exercise 11.2, suppose further that we initialize the algorithm with a (possibly artificial) conserving flow that is also feasible to the bounds. Develop in detail the primal and dual phases of the algorithm. State the possible cases that may arise in this specialization. Also, show directly that the primal and dual objective values strictly improve during a (primal) breakthrough and during a dual phase, respectively.

[11.4] Solve the following problem by the out-of-kilter algorithm:

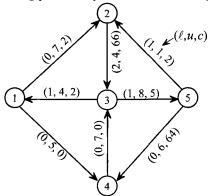


**[11.5]** Solve the problem of Exercise 11.4 after replacing  $(\ell_{31}, u_{31}, c_{31})$  for arc (3, 1) by (-1, 5, 5).

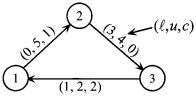
[11.6] Consider the following network flow problem:



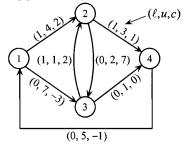
- a. Give the kilter state of each arc.
- b. Solve the problem by the out-of-kilter algorithm.
- [11.7] Solve the following problem by the out-of-kilter algorithm:



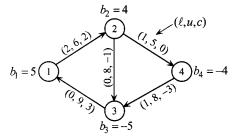
[11.8] Show how the out-of-kilter algorithm detects infeasibility in the following problem:



[11.9] Solve the following problem by the out–of–kilter algorithm:

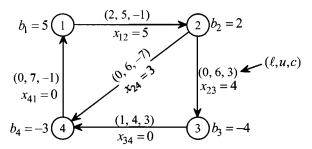


[11.10] Consider the following network flow problem:



- a. Solve the problem by the network simplex method of Chapter 9.
- b. Transform the problem into a circulation form and solve it by the out-of-kilter algorithm.

[11.11] Consider the following network flow problem having flows as indicated:



- a. Ignoring the fact that the  $b_i$ -values are not zero, apply the out-of-kilter algorithm directly to the foregoing network with the starting  $x_{ij}$ -values as given.
- b. Solve by the network simplex method of Chapter 9.
- c. Are the solutions of Parts (a) and (b) the same? Discuss!

**[11.12]** Show that after each dual phase we can replace each new  $w_i$  by  $w_i - w_k$ , where k is some arbitrary node, and the out-of-kilter algorithm remains unaffected. (In a computer implementation, we might do this to force one dual variable, such as  $w_k$ , to remain zero and keep all of the dual variables from getting too large.)

[11.13] How can alternative optimal solutions be detected in the out-of-kilter algorithm?

[11.14] Explain in detail the data and list structures you would use in order to efficiently implement the out–of–kilter algorithm. Compare your storage requirement with that for a primal (network) simplex implementation.

[11.15] In the primal phase of the out-of-kilter algorithm, suppose that we need to find a (directed) path from q to p (in G'), given an out-of-kilter arc (p, q). Consider the construction of the usual flow change tree T described in Sections 11.2 and 11.5. Recall that starting with  $T = \{q\}$ , each node that is included in T receives a label equal to the (positive) flow it can receive from q. Suppose that at each step we add to T that node, which among all candidates that can be connected to nodes already in T, can receive the largest flow change label. Show that if  $p \in T$ , then this procedure will have found the maximum flow change path from q to p in G'.

**[11.16]** Is there any difficulty with the out-of-kilter algorithm when  $\ell_{ij} = u_{ij}$  for some (i, j)? Carefully work through the development of the out-of-kilter algorithm for this case!

[11.17] Suppose that we have a feasible solution to Problem (11.1). Assuming that the selected arc remains out-of-kilter, is it possible for no new node to come into X after a dual variable change? Discuss!

**[11.18]** Suppose that we work only with the  $(z_{ij} - c_{ij})$ -values after the initial dual solution and never bother to change the  $w_i$ -values. Show how the  $w_i$ -values can be recovered anytime we want them. (*Hint*: The  $w_i$ -values are not unique. Set any one  $w_i = 0$ .)

[11.19] Interpret the dual of the out-of-kilter formulation of Problem (11.1) from a marginal-cost viewpoint.

[11.20] Show that the dual solution given in Section 11.1 is optimal for a fixed set of  $w_i$ -values.

[11.21] Demonstrate directly that the dual objective function value is unbounded as  $\theta \to \infty$  when  $S_1 = \emptyset$  and  $S_2 = \emptyset$  during the dual phase of the out-of-kilter algorithm.

[11.22] Considering the out-of-kilter problem, show that a feasible solution exists if and only if for every choice of X and  $\overline{X} = \sqrt{1-X}$  we have

$$\sum_{\substack{i \in X \\ j \in \overline{X}}} \ell_{ij} \le \sum_{\substack{i \in \overline{X} \\ j \in X}} u_{ij}$$

(*Hint*: Review the section on the case where  $\theta = \infty$ .)

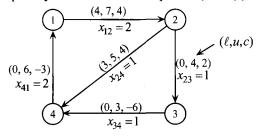
[11.23] Is there any problem with degeneracy in the out-of-kilter algorithm?

[11.24] If during the primal phase we permit some kilter numbers to increase as long as the sum of all the kilter numbers decreases, will the out–of–kilter algorithm work? How could this be made operational?

[11.25] Extend the out-of-kilter algorithm to handle rational values of  $c_{ij}$ ,  $\ell_{ij}$ , and  $u_{ii}$  directly.

**[11.26]** In the out-of-kilter algorithm, show that if no cycle exists in the subset of arcs in G with  $x_{ij} \neq \ell_{ij}$  and  $x_{ij} \neq u_{ij}$ , then the current solution corresponds to a basic solution of the associated linear program. Indicate how the out-of-kilter algorithm can be initiated with a basic solution if one is not readily available. Illustrate using the network given below with the indicated conserving flow. (*Hint*: Start with a conserving flow. If a cycle exists among arcs where  $x_{ij}$ )

 $\neq \ell_{ij}$  and  $x_{ij} \neq u_{ij}$ , consider modifying the flow around the cycle in a direction that improves the penalty function value in Equation (11.12).)



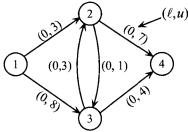
**[11.27]** Using the results of Exercise 11.26, if the out-of-kilter algorithm is initialized with a basic solution to the linear program, show how a basic solution can be maintained thereafter. (*Hint*: Let  $E = \{(i, j): x_{ij} \neq \ell_{ij} \text{ and } x_{ij} \neq u_{ij}\}$ .

Start with only appropriate arcs associated with E as members of G'. Whenever a circuit exists, change flows. Eliminate any residual cycles in E, as in Exercise 11.26. Otherwise, after developing X, add an appropriate arc to G' that is not a member of E and that enlarges X; then work with E as much as possible again. If no circuit still exists in G', add another arc that is not in E but does not enlarge X. Continue as often as necessary. If no such arc that does not belong to E exists that enlarges X, then pass to the dual phase. This is an example of *block pivoting*.)

[11.28] Suppose that we are given a network having m nodes and n arcs, all lower bounds equal to zero, positive upper bounds, and no costs involved. Show how the out-of-kilter algorithm can be used to find the maximum amount of

flow from node 1 to node *m*. (*Hint*: Consider adding an arc from node *m* to node 1 with  $\ell_{m1} = 0$ ,  $u_{m1} = \infty$ ,  $c_{m1} = -1$  with all other  $c_{ij}$ -values set at zero.)

**[11.29]** Find the maximum flow in the following network from node 1 to node 4 using the out–of–kilter algorithm. (*Hint*: Refer to Exercise 11.28.)



**[11.30]** Suppose that we are given a network having *m* nodes and *n* arcs with a cost  $c_{ij}$  for each arc. Assume that there are no negative total cost (directed) circuits. Show how the out-of-kilter algorithm can be used to find the shortest (least) cost path from node 1 to node *m* via the following construction. Add an arc from node *m* to node 1 having  $\ell_{m1} = u_{m1} = 1$  and  $c_{m1} = 0$ . Set the lower and upper bounds of all other arcs at 0 and 1, respectively. Can this scheme be used to find the shortest simple path from node 1 to node *m* in the presence of negative cost circuits? Explain.

[11.31] Let  $c_{ij}$  be the length associated with arc (i, j) in a given network having

no (directed) circuits. It is desired to find a path with the shortest distance and that with the maximum distance between any two given nodes. Formulate the two problems so that the out-of-kilter algorithm can be used. Make all possible simplifications in the application of the out-of-kilter algorithm for these two problems. What is the significance of assuming that the network has no circuits? (*Hint*: See Exercise 11.30.)

**[11.32]** An assembly consists of three parts A, B, and C. These parts go through the following operations in order: forging, drilling, grinding, painting, and assembling. The duration of these operations in days is summarized below:

	Duration of Operation				
Part	Forging	Drilling	Grinding	Painting	
A	1.2	0.8	1.0	0.7	
В	2.3	0.5	0.6	0.5	
С	3.2	1.0		0.6	

Upon painting, parts A and B are assembled in two days and then A, B, and C are assembled in one day. It is desired to find the least time required for the assembly (this problem is called the *critical path problem*).

- a. Formulate the problem as a network problem.
- b. Solve the problem by any method you wish.
- c. Solve the problem by the out-of-kilter algorithm.

- d. Solve the problem by the simplified procedure you obtained in Exercise 11.31.
- e. Because of the shortage of forging machines, suppose that at most two parts can go through forging at any particular time. What is the effect of this restriction on the total processing duration?

[11.33] Provide an interpretation of the primal network simplex algorithm for bounded variables in terms of an appropriately restricted execution of the primal and dual phases of the out-of-kilter algorithm. In particular, specify the flow change  $\Delta \ge 0$  along with the appropriate circuit in the "primal phase," the sets X,  $\overline{X}$ , and the value  $\theta$  for the "dual phase."

[11.34] For the problem in Equation (11.1), develop an expression for the rate in change in dual objective value as the value of the dual variables of nodes in some subset X of // are (marginally) increased. If this rate is positive, how would you determine the best possible value by which to increase the dual variables of nodes in X? How could you use this information algorithmically? (Also, see Exercise 11.43.)

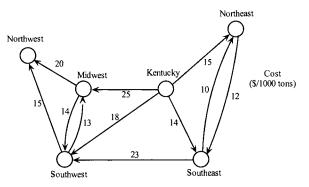
**[11.35]** Consider the event of the single-node nonbreakthrough described for the relaxation algorithm of Section 11.7. Derive an expression for the amount by which the corresponding dual variable value  $\overline{w}_t$  can be increased, and show that this results in an increase in the dual objective function value, where the dual is specified in Equation (11.15).

**[11.36]** Suppose that the air freight charge per ton between locations is given by the following table (except where no direct air freight service is available):

Location	1	2	3	4	5	6	7
1		13	28		47	35	18
2	13		12	25	32	—	22
3	28	12		28	50	28	10
4		25	28		18	20	35
5	47	32	50	18	—	26	37
6	36		28	20	26		22
7	18	22	10	35	37	22	—

A certain corporation must ship a certain perishable commodity from locations 1, 2, and 3 to locations 4, 5, 6, and 7. A total of 40, 70, and 50 tons of this commodity are to be sent from locations 1, 2, and 3, respectively. A total of 25, 50, 40, and 45 tons are to be sent to locations 4, 5, 6, and 7, respectively. Shipments can be sent through intermediate locations at a cost equal to the sum of the costs for each of the legs of the journey. The problem is to determine the shipping plan that minimizes the total freight cost. Formulate the problem and solve it by the out–of–kilter algorithm.

[11.37] Coal is being hauled out of Kentucky bound for locations in the Southeast, Southwest, Midwest, Northwest, and Northeast. The network of routes is given below.

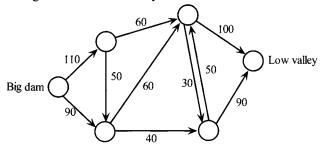


The demands are given by the following chart:

LOCATION	DEMAND (1000s OF TONS)
Southeast	5
Southwest	3
Northwest	10
Midwest	8
Northeast	20

Kentucky has a supply of 65,000 tons per week. In addition to the nonnegativity restrictions, there is an upper limit on the flow of 17,000 tons on each arc. Ignoring the return route for coal cars, use the out-of-kilter algorithm to find the least cost distribution system for coal.

**[11.38]** Water is to be transported through a network of pipelines from the big dam to the low valley for irrigation. A network is shown where arcs represent pipelines and the number on each arc represents the maximum permitted rate of water flow in kilo-tons per hour. It is desired to determine the maximum rate of flow from the big dam to the low valley.



- a. Formulate the problem so that it can be solved by the out-of-kilter algorithm.
- b. Solve the problem by the out-of-kilter algorithm.
- c. Through the use of a more powerful pumping system the maximum rate of flow on any arc can be increased by a maximum of 15 kilotons of water per hour. If the rate is to be increased on only one pipeline, which one would you recommend and why.)

**[11.39]** The "Plenty of Water Company" wishes to deliver water for irrigation to three oases: the sin oasis, the devil's oasis, and the pleasure oasis. The company has two stations A and B in the vicinity of these oases. Because of other commitments, at most 700 kilo-tons and 300 kilo-tons can be delivered by the two stations to the oases. Station A is connected with the sin oasis by a 13 kilometer pipeline system and with the devil's oasis by a 17 kilometer pipeline system. Similarly, Station B is connected with the pleasure oasis by a 21 kilometer pipeline system and with the devil's oasis by a 7 kilometer pipeline system. Furthermore, the pleasure oasis and the devil's oasis are connected by a road allowing the transportation of water by trucks. Suppose that the sin oasis, the devil's oasis, and the pleasure oasis require 250, 380, and 175 kilo-tons of water. Furthermore, suppose that the transportation cost from station A is \$0.06 per kilo-ton per kilometer. Finally, suppose that the transportation cost from station B is \$0.075 per kilo-ton per kilometer. Finally, suppose that the transportation cost from station B is \$0.075 per kilo-ton per kilometer. Finally, suppose that the transportation cost from station B is \$0.075 per kilo-ton per kilometer. Finally, suppose that the transportation cost from station B is \$0.075 per kilo-ton per kilometer. Finally, suppose that the transportation cost from station B is \$0.075 per kilo-ton per kilometer. Finally, suppose that the transportation cost from station B is \$0.075 per kilo-ton per kilometer. Finally, suppose that the transportation cost from station B is \$0.075 per kilo-ton per kilometer. Finally, suppose that the transportation cost from station B is \$0.075 per kilo-ton.

- a. Formulate the problem so that the out-of-kilter algorithm can be used.
- b. Solve the problem by the out–of–kilter algorithm.
- c. Suppose that a road is built joining the sin oasis and the devil's oasis with a shipping cost of \$0.15 per kilo-ton. Would this affect your previous optimal solution? If so, find a new optimal solution.

[11.40] A manufacturer must produce a certain product in sufficient quantity to meet contracted sales in the next four months. The production facilities available for this product are limited, but by different amounts in the respective months. The unit cost of production also varies according to the facilities and personnel available. The product can be produced in one month and then held for sale in a later month, but at an estimated storage cost of \$2 per unit per month. No storage cost is incurred for goods sold in the same month in which they are produced. There is currently no inventory of this product, and none is desired at the end of the four months. Pertinent data are given below.

Month	Contracted Sales	Maximum Production	Unit Cost of Production
1	20	40	15
2	30	50	17
3	50	30	16
4	40	50	19

Formulate the production problem as a network problem and solve it by the out-of-kilter algorithm.

[11.41] Show how a transportation problem and an assignment problem can be solved by the out-of-kilter algorithm.

[11.42] Consider a general linear program of the form: Minimize  $\mathbf{cx}$  subject to  $\mathbf{Ax} = \mathbf{b}$ ,  $\ell \le \mathbf{x} \le \mathbf{u}$ . Suppose that we begin with a solution  $\mathbf{x}$  that satisfies  $\mathbf{Ax} = \mathbf{b}$ . Develop primal and dual phases of a linear programming algorithm, based on the out-of-kilter algorithm, for solving this general linear program.

[11.43] Consider the network flow problem stated in Equation (11.14) and its dual problem given by Equations (11.15a) and (11.15c), and assume that an optimum exists. Let  $\bar{\mathbf{x}}$  be a primal feasible solution and let  $\bar{\mathbf{w}}$  be an integral *m*-vector.

(a) Show that  $\theta(\mathbf{w})$  in (11.15c) can be written as

$$\theta(\mathbf{w}) = \mathbf{c}\overline{\mathbf{x}} + \sum_{(i,j)} \sum_{ij} \overline{x}_{ij} (w_i - w_j - c_{ij}) - \sum_{(i,j)} u_{ij} \max\{0, w_i - w_j - c_{ij}\}.$$
(11.16)

(*Hint*: Rewrite wb as wb =  $(wA - c)\overline{x} + c\overline{x}$ .)

(b) Consider an out-of-kilter arc (p, q) in G' and suppose that the primal phase results in a nonbreakthrough, yielding the cut [X, X̄] with q ∈ X and p ∈ X̄, where X is the set of nodes in the tree T described in Section 11.2. Consider augmenting the dual variables w according to:

$$w_i = \overline{w}_i + \theta, \forall i \in X, \text{ and } w_i = \overline{w}_i, \forall i \in \overline{X}, \text{ where } \theta \ge 0.$$
 (11.17)

Let  $h(\theta)$  be the function of  $\theta$  obtained by substituting (11.17) into (11.16). Compute the *right-hand derivative* of  $h(\theta)$  with respect to  $\theta$  at the value  $\theta = 0$  (i.e., the rate of change of *h* with respect to an *increase* in  $\theta$  from the value  $\theta = 0$ ), and show that this is given as follows, where  $\overline{c}_{ij} \equiv \overline{w}_i - \overline{w}_i - c_{ij}$ ,  $\forall (i, j)$  in this equation:

$$\frac{\partial^{+}h(\theta)}{\partial\theta}\Big|_{\theta=0} = \left[ \sum_{\substack{(i,j)\in(X,\bar{X})\\ :\bar{c}_{ij}<0}} \overline{x}_{ij} - \sum_{\substack{(i,j)\in(X,\bar{X})\\ :\bar{c}_{ij}\geq0}} (u_{ij} - \overline{x}_{ij}) \right] + \left[ \sum_{\substack{(i,j)\in(X,X)\\ :\bar{c}_{ij}>0}} (11.18) \left[ \sum_{\substack{(i,j)\in(\bar{X},X)\\ :\bar{c}_{ij}>0}} (u_{ij} - \overline{x}_{ij}) - \sum_{\substack{(i,j)\in(\bar{X},X)\\ :\bar{c}_{ij}\leq0}} \overline{x}_{ij} \right] \right] \right]$$

- (c) Show that the second and fourth terms in (11.18) are zero. What is the interpretation of the first and third terms in (11.18) in terms of the kilter numbers of the arcs in the cut  $[X, \overline{X}]$ ? Hence show that the expression in (11.18) has a value of at least one, thereby yielding a dual ascent of at least one unit as  $\theta$  is increased. By how much can  $\theta$  be increased while maintaining the same rate of ascent as in (11.18)?
- (d) Discuss if it is possible to get a further ascent in the dual objective value h(θ) if θ is increased beyond the value determined in Part c. Accordingly, explain how you might solve the *line search problem* to maximize { h(θ) : θ ≥ 0} using the expression (11.18). Show that while this might worsen some kilter numbers, the out-of-kilter algorithm can still achieve finite convergence when the dual phase is implemented with such a linear search strategy. (*Hint:* Examine the effect on the duality gap.)

(e) If the cut [X, X̄] is not necessarily determined as a consequence of a nonbreakthrough in the primal phase, but is arbitrarily selected with both X and X̄ being nonempty, verify that (11.18) still holds true. Hence, discuss how you might perform *coordinate ascent steps* or *single-node ascent steps* (see Section 11.17) in the present context when either X or X̄ is a singleton. How would you incorporate such ascent steps within the overall framework of the out-of-kilter algorithm, and what is the potential advantage of employing such a strategy?

# NOTES AND REFERENCES

- 1. Fulkerson [1961a] developed the out-of-kilter algorithm for network flow problems. For a slightly different development of the out-of-kilter algorithm, see Ford and Fulkerson [1962], and for a specialization, see Kennington and Helgason [1980].
- 2. The presentation of the out-of-kilter algorithm in this chapter follows that of Clasen [1968], especially the division of states according to values of flows  $x_{ii}$  and reduced costs  $z_{ii} c_{ii}$ .
- 3. The spirit of the out-of-kilter algorithm can be extended to a procedure for general linear programs. This has been done by Jewell [1967]. The corresponding steps in the general case require the solution to linear programming subproblems instead of finding cycles or changing dual variables in a simple way.
- 4. Barr et al. [1974] provide a streamlined implementation scheme for the out-of-kilter algorithm along with computational results. Another implementation scheme is described in Singh [1986]. Computational experience and comparisons are also provided by Glover and Klingman [1978] and Hatch [1975].
- 5. Bertsekas and Tseng [1988b] describe a primal-dual network flow relaxation algorithm that operates two-three times faster on the NETGEN benchmark test problems compared with RNET, an effective primal simplex code developed at Rutger's University by Professor Grigoriadis and Professor Hsu. This algorithm is discussed briefly in Section 11.7. Its version RELAX-IV, and extension to solve generalized networks are respectively described in Bertsekas and Tseng [1988b, 1994]. The principal computational advantage comes from the quick dual ascent steps using cuts based on single nodes as opposed to determining steepest ascent cuts (see Exercises 11.34 and 11.43). All modern-day commercial software have specialized routines to solve network structured problems that are being continually refined (e.g., the popular software CPLEX has an efficient network simplex code, NETOPT). For extensions to handle convex-arc costs, see Bertsekas et al. [1987], and for the design of relaxation methods for general linear programs (see Tseng and Bertsekas [1987]). Also, for specializations of interior point methods to solve network flow problems and computational comparisons with simplex and relaxation methods, see Mehrotra and Wang [1996].

This page intentionally left blank

# TWELVE: MAXIMAL FLOW, SHORTEST PATH, MULTICOMMODITY FLOW, AND NETWORK SYNTHESIS PROBLEMS

Two special and important network flow problems are the maximal flow problem and the shortest path problem. Both of these problems can be solved by either the network simplex method of Chapter 9 or the out–of–kilter algorithm of Chapter 11. However, their frequent occurrence in practice and the specialized, more efficient procedures that can be developed for handling these two problems provide a strong case for considering them separately.

We also include in this chapter an introduction to the class of network flow problems called multicommodity network flows. In Chapters 9, 10, and 11 we have considered network flow problems in which it was not necessary to distinguish among the units flowing in the networks. There was essentially a single commodity or type of unit. There are network flow problems in which different types of units must be treated. In these instances, supplies and demands are by commodity type, and the distinction among the commodities must be maintained. We shall examine this multicommodity flow problem, consider the difficulty in dealing with it, and present a decomposition–based procedure for solving it.

Another topic that we introduce is *network synthesis*. The network flow problems considered thus far are *analysis* problems. A network is *given*, and some analysis is performed on it. On the other hand, the network synthesis problem requires one to *construct* an optimal network (in some defined sense) that satisfies certain specifications. Several of the tools developed in this book, including network analysis and decomposition methods, can be used to study such problems.

# **12.1 THE MAXIMAL FLOW PROBLEM**

We begin by presenting Ford and Fulkerson's *labeling method* for solving maximal flow problems. This method is simply a specialization of the out-of-kilter algorithm applied to the maximal flow problem. Specialized primal simplex implementations have been found to be significantly faster than this method (with a speed-up factor of 1.5-5) and require only one-third of the amount of storage. However, this method does provide useful insights, and as with the general out-of-kilter algorithm, improved primal-dual implementations can make it more competitive. In fact, at the end of this section, we briefly

discuss such a variant known as the preflow-push strategy, which is among the most efficient (theoretically as well as in practice) methods to solve the maximal flow problem.

To formally describe the maximal flow problem, consider a network having *m* nodes and *n* arcs through which a single commodity will flow. We associate with each arc (i, j) a lower bound on flow of  $\ell_{ij} = 0$  and an upper bound on flow of  $u_{ij}$ . We shall assume throughout the development that the  $u_{ij}$ -values (*arc capacities*) are finite integers. There are no costs involved in the maximal flow problem. In such a network, we wish to find the maximum amount of flow from node 1 to node *m*.

Let f represent the amount of flow in the network from node 1 to node m. Then the maximal flow problem may be mathematically formulated as follows:

Maximize 
$$f$$
  
subject to  $\sum_{j=1}^{m} x_{ij} - \sum_{k=1}^{m} x_{ki} = \begin{cases} f & \text{if } i = 1 \\ 0 & \text{if } i \neq 1 \text{ or } m \\ -f & \text{if } i = m \end{cases}$   
 $x_{ij} \le u_{ij}, \quad i, j = 1, ..., m$   
 $x_{ii} \ge 0, \quad i, j = 1, ..., m$ 

where the sums and inequalities are taken over existing arcs in the network. This is called the *node-arc formulation* for the maximal flow problem since the constraint matrix is a node-arc incidence matrix. (See Exercise 12.19 for another *arc-path formulation*.) Noting that f is a variable and denoting the node-arc incidence matrix by **A**, we can write the maximal flow problem in matrix form as:

Maximize 
$$f$$
  
subject to  $(\mathbf{e}_m - \mathbf{e}_1)f + \mathbf{A}\mathbf{x} = \mathbf{0}$   
 $\mathbf{x} \le \mathbf{u}$   
 $\mathbf{x} \ge \mathbf{0}$ .

Since the activity vector for f is  $(\mathbf{e}_m - \mathbf{e}_1)$ , the difference of two unit vectors, we may view f as a flow variable on an arc from node m to node 1. This provides the direct formulation of the maximal flow problem in (out-of-kilter) circulatory form (with zero right-hand-side values for the flow conservation equations). Recalling that the out-of-kilter problem dealt with minimization, we assign a cost coefficient of zero to every flow variable except  $x_{m1} \equiv f$ , which receives a cost coefficient of -1.

Arc (m, 1) is sometimes called the *return arc*. Figure 12.1 presents an example of the maximal flow problem and its equivalent out-of-kilter network flow problem. In Figure 12.1 the lower bound  $\ell_{m1} = \ell_{41} = 0$  is derived from the fact that all  $x_{ij} = 0$  and  $x_{m1} = 0$  is a feasible solution to the maximal flow problem. Thus, the maximal value of  $x_{m1}$  will never be less than zero.

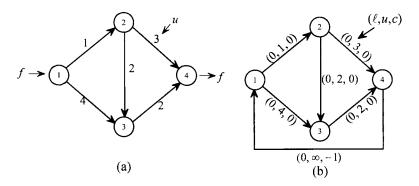


Figure 12.1. An example of a maximal flow problem: (a) Maximal flow problem. (b) Out-of-kilter equivalent problem.

Before continuing with the development of an algorithm to solve this maximal flow problem, we introduce the useful and important concept of cuts (this was briefly alluded to in Chapter 11).

#### Cut (Separating Node *m* from Node 1)

Let X be any set of nodes in the network such that X contains node 1 but not node m. Let  $\overline{X} = (A - A)$ . Then the set of arcs that have one endpoint (head or tail) in X and the other in  $\overline{X}$  is called a *cut* separating node m from node 1, and is denoted by  $[X, \overline{X}]$ . (For the sake of interest, we mention here that a *cut-set* for a connected network is a *minimal cut* in the sense that it is a cut that disconnects the network, but no proper subset of it has this same property.) The set  $(X, \overline{X}) \equiv \{(i, j) : i \in X, j \in \overline{X}\}$  is the set of *forward arcs of the cut* (separating node m from node 1), and the set  $(\overline{X}, X) \equiv \{(i, j) : i \in \overline{X}, j \in X\}$  is the set of *reverse arcs of the cut* (separating node m from node 1). For brevity, we shall refer to these as the *forward cut* and the *reverse cut*, respectively.

# **Capacity of a Cut**

Let  $[X, \overline{X}]$  be any cut in a network G, and let  $(X, \overline{X})$  and  $(\overline{X}, X)$  be the corresponding forward cut and reverse cut, respectively. Then

$$u[X,\overline{X}] \equiv \sum_{(i,j)\in(X,\overline{X})} u_{ij} - \sum_{(i,j)\in(\overline{X},X)} \ell_{ij}$$

is called the *capacity of the cut*. Note that in our context, we have  $\ell_{ij} = 0$  for all arcs (i, j), and so the associated *capacity of the forward cut* defined as  $u(X, \overline{X}) \equiv \sum_{(i,j)\in(X,\overline{X})} u_{ij}$  equals the capacity of the cut  $u[X, \overline{X}]$ . Hence, we may focus on identifying just the forward arcs  $(X, \overline{X})$  associated with the cut (see Exercise 12.7 for an extension). In Figure 12.1a there are several forward cuts separating node 4 from node 1 in *G*. They are:

$$\begin{array}{ll} X = \{l\}, & \bar{X} = \{2,3,4\} & (X,\bar{X}) = \{(1,2),(1,3)\}, & u(X,\bar{X}) = 5\\ X = \{1,2\}, & \bar{X} = \{3,4\} & (X,\bar{X}) = \{(1,3),(2,3),(2,4)\}, & u(X,\bar{X}) = 9\\ X = \{1,3\}, & \bar{X} = \{2,4\} & (X,\bar{X}) = \{(1,2),(3,4)\}, & u(X,\bar{X}) = 3\\ X = \{1,2,3\}, & \bar{X} = \{4\} & (X,\bar{X}) = \{(2,4),(3,4)\}, & u(X,\bar{X}) = 5\\ \end{array}$$

Let  $[X, \overline{X}]$  be any cut separating node *m* from node 1 in *G*. Summing the flow conservation equations of the maximal flow problem over nodes in *X*, the flow variables that have both ends in *X* cancel and we get

$$\sum_{\substack{i \in X \\ j \in \overline{X} \\ j \in \overline{X}}} x_{ij} - \sum_{\substack{i \in \overline{X} \\ j \in \overline{X}}} x_{ij} = f.$$
(12.1)

Using  $x_{ij} \ge \ell_{ij} \equiv 0$  and  $x_{ij} \le u_{ij}$ , we get

$$f \leq \sum_{(i,j)\in(X,\overline{X})} u_{ij} - \sum_{(i,j)\in(\overline{X},X)} \ell_{ij} = \sum_{(i,j)\in(X,\overline{X})} u_{ij}.$$
 (12.2)

This leads to the following.

# Lemma 12.1

The value f of any (feasible) flow is less than or equal to the capacity  $u[X, \overline{X}]$  of any cut (separating node m from node 1).

## The Dual of the Maximal Flow Problem

Consider the dual of the maximal flow problem:

where **w** is associated with the flow conservation equations and **h** is associated with the constraints  $\mathbf{x} \leq \mathbf{u}$ . Note that the first dual constraint is associated with the flow *f* whose column is  $\mathbf{e}_m - \mathbf{e}_1$ . A typical column  $\mathbf{a}_{ij}$  of the node-arc incidence matrix **A** has +1 in the *i*th position and -1 in the *j*th position, which leads to the dual constraints  $w_i - w_i + h_{ij} \geq 0$ .

Let  $[X, \overline{X}]$  be any cut and consider the foregoing dual problem. If we let

$$w_i = \begin{cases} 0 & \text{if } i \in X \\ 1 & \text{if } i \in \overline{X} \end{cases}$$
$$h_{ij} = \begin{cases} 1 & \text{if } (i,j) \in (X,\overline{X}) \\ 0 & \text{otherwise,} \end{cases}$$

then this particular choice of w and h provides a feasible solution to the dual problem (why?) whose dual objective is equal to the capacity of the cut.

Thus, Lemma 12.1 also follows from the duality theorem, which states that any feasible solution to a minimization problem has an objective value greater than or equal to that of the associated maximization problem. As the reader may suspect, we shall show that the capacity of a minimal cut (i.e., one having a minimal capacity) is equal to the value of the maximal flow. We shall prove this constructively. We ask the reader to prove this result in Exercise 12.8 using the earlier duality relationship.

# An Algorithm for the Maximal Flow Problem

From Lemma 12.1, if we are able to find a flow and a cut such that  $u[X, \overline{X}] = f$ , we will have the maximal flow (and the minimal cut). We shall do this constructively by simply specializing the out-of-kilter algorithm to this problem.

Suppose that we start with any feasible (integer) flow in G, say, each  $x_{ij}$  = 0. From G, we construct G' as follows:

- 1. If arc (i, j) is in G and  $x_{ij} < u_{ij}$ , then we place arc (i, j) in G' along with a permitted flow change value  $\Delta_{ij} = u_{ij} x_{ij}$ .
- 2. If arc (i, j) is in G and  $x_{ij} > 0$ , then we place arc (j, i) in G' with a permitted flow change value  $\Delta_{ii} = x_{ii}$ .

Now, in G', two possibilities exist:

#### Case 1

A path P exists, in G', from node 1 to node m.

#### Case 2

No path exists, in G', from node 1 to node m.

In Case 1, we may construct a new feasible flow having a greater objective value. Let  $\Delta$  be equal to the minimum permitted flow change on the path Pfrom node 1 to node *m* in *G'*, that is,  $\Delta = \min \{\Delta_{ij} : (i, j) \text{ is in the path}\}$ . Note that  $\Delta$  is a positive integer (why?). Consider the associated chain P'(undirected path) in *G*. Construct a new flow as follows. Add  $\Delta$  to flows on arcs of the associated chain in *G* that have the same direction as the path in *G'*, subtract  $\Delta$  from flows on arcs of the associated chain in *G* that are against the direction of the path in *G'*, and leave all other arc flows unchanged. The new flow is feasible (why?). The value of the new flow is  $f' = f + \Delta$  (why?).

Assuming that the capacities are finite, Case 1 can occur only a finite number of times before Case 2 occurs (why?). When Case 2 occurs, let X be the set of nodes in G' that can be reached along some path in G' from node 1. Let

 $\overline{X} = A^{-1} - X$  and note that node *m* belongs to  $\overline{X}$  (why?). Consider the cut  $[X, \overline{X}]$ , i.e., the arcs in *G* between *X* and  $\overline{X}$ . First, every arc (i, j) in *G* from *X* to  $\overline{X}$  must have  $x_{ij} = u_{ij}$ ; otherwise, there would be an arc (i, j) in *G'* and *j* would be a member of *X* (a contradiction). Second, every arc (i, j) in *G* from  $\overline{X}$  to *X* must have  $x_{ij} = 0$ ; otherwise, there would be an arc (j, i) in *G'* and *i* would be a member of *X* (a contradiction). Substituting in Equation (12.1), we get

$$\sum_{\substack{i \in X \\ i \in \overline{X}}} u_{ij} - 0 = f, \quad \text{or} \qquad u[X, \overline{X}] = u(X, \overline{X}) = f.$$

Thus, we must have the maximal flow at hand by noting Equation (12.2). Hence, we have constructively proved the following. (See Exercise 12.7 for a direct generalization when  $\ell_{ij} \neq 0.$ )

# Theorem 12.1 (Maximal Flow-Minimal Cut Theorem)

The value of the maximal flow in G is equal to the capacity of the minimal cut in G.

### Summary of the Maximal Flow Algorithm

The constructive proof of the maximal flow-minimal cut theorem leads to the following maximal flow algorithm.

# **INITIALIZATION STEP**

Select a set of feasible (integer) flows, say, each  $x_{ii} = 0$ .

# MAIN STEP

From G construct G' as follows:

- 1. All of the nodes in G are in G'.
- 2. If  $x_{ij} < u_{ij}$  in G, place (i, j) in G' with the permitted flow change on (i, j) of  $\Delta_{ij} = u_{ij} x_{ij}$ .
- 3. If  $x_{ij} > 0$  in G, place (j, i) in G' with the permitted flow change on (j, i) of  $\Delta_{ji} = x_{ij}$ .

Note that arc (i, j) in G will give rise to two arcs in G' if  $0 < x_{ij} < u_{ij}$ . Attempt to locate a path P in G' from node 1 to node m. If no such path exists, stop; an optimal solution is at hand. Otherwise, let  $\Delta$  be the minimum permitted flow change on P in G'. Add  $\Delta$  to the flows on arcs of the associated chain in G that have the same direction as the path in G', subtract  $\Delta$  from the flows on arcs of the associated chain in G that are against the direction of the path in G', and leave all other arc flows unchanged. Repeat the main step.

Locating a path in G' from node 1 to node *m* above is called a *breakthrough*, whereas finding no such path is called a *nonbreakthrough*.

#### An Example of the Maximal Flow Problem

Consider the network of Figure 12.1a. Figure 12.2 presents the complete solution to the maximal flow problem for this network.

## **Basic Solutions in the Maximal Flow Algorithm**

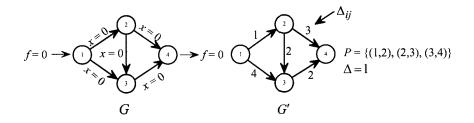
In Chapter 9, we characterized basic solutions to a network flow problem. Recall that a basic solution to a network flow problem consists of a set of nonbasic variables at one of their lower or upper bounds plus a set of variables that form a rooted spanning tree. Thus, we may conclude that if the set  $E = \{(i, j): 0 < x_{ij} < u_{ij}\}$  does not contain a cycle, then we have a basic feasible solution at each iteration of the maximal flow algorithm (why?).

To identify a basis after each flow change in the maximal flow algorithm, we take all of the variables in the set E plus an additional number of variables at one of their bounds to form a spanning tree. This set, together with the artificial variable (located at node m), forms a rooted spanning tree (the nonbasic variables are at one of their respective bounds). Note that since f, the flow in the network, is a variable, it must be taken onto the left-hand-side of the constraint system and becomes an arc from node m to node 1 (as discussed previously).

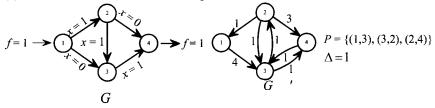
In Figure 12.3 we present bases corresponding to the solutions at each iteration of the example in Figure 12.2. Notice that the bases in Figures 12.3b and 12.3d are unique. Also, notice that in Figure 12.3c no basis is possible that corresponds to the maximal flow algorithm solution at that point. In Exercise 12.9 we suggest a procedure for finding paths in G' in such a way that we shall always have a basic solution available. Finally, notice that the bases presented in Figures 12.3a and b are not *adjacent*. To obtain the basis in Figure 12.3b we have replaced two basic variables in the basis of Figure 12.3a by two nonbasic variables. This is an example of *block pivoting* discussed in Chapter 3.

# A Labeling Algorithm for the Maximal Flow Problem

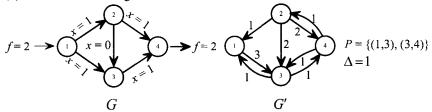
Either for hand or computer calculations, there are simple and convenient ways to maintain the information required to solve a maximal flow problem. As in the out-of-kilter method, we shall present a (tree construction) labeling algorithm that does not require the creation of the network G'. Suppose that we associate with each node j a label  $L(j) = (\pm i, \Delta_j)$  containing two pieces of information.



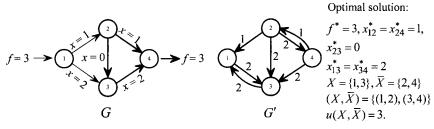
(a) Initialization and first breakthrough



(b) Second breakthrough



(c) Third breakthrough



(d) Nonbreakthrough

# Figure 12.2. The solution for the network of Figure 12.1a.

The second entry,  $\Delta_j$ , in L(j) indicates the amount of flow that can be sent to node j from node 1 through the current network with given flows, without violating the capacity constraints  $0 \le x_{ij} \le u_{ij}$ . The first entry,  $\pm i$ , in L(j) indicates the previous node in the chain along which flow can be changed. If the first entry in L(j) is  $\pm i$ , then flow will be added to arc (i, j); otherwise, if the first entry is -i, then flow will be subtracted from arc (j, i). The labeling algorithm becomes as follows:

# **INITIALIZATION STEP**

Set  $x_{ij} = 0$  for i, j = 1, ..., m.

#### MAIN STEP

- 1. Erase any labels and set  $L(1) = (-, \infty)$ .
- If node *i* has a label, node *j* has no label, and x_{ij} < u_{ij}, then set L(j) = (+i, Δ_j), where Δ_j = minimum{Δ_i, u_{ij} x_{ij}}. If node *i* has a label, node *j* has no label, and x_{ji} > 0, then set L(j) = (-i, Δ_j), where Δ_j = minimum{Δ_i, x_{ji}}. Repeat Step 2 until either node *m* is labeled or until no more nodes can be labeled. Proceed to Step 3.
- If node m is not labeled, stop; an optimal solution is at hand. Otherwise, if node m is labeled, then change flows in the network as follows. Set Δ = Δ_m. Begin at node m and consider the first entry of L(m). If the first entry is +k, then add Δ to x_{km}. If the first entry of L(m) is -k, then subtract Δ from x_{mk}. Backtrack to node k and repeat the process until node 1 is reached. Return to Step 1.

When the algorithm stops, let X be the set of labeled nodes and  $\overline{X} = (-X) - X$ . The set  $[X, \overline{X}]$  is a minimal (capacity) cut.

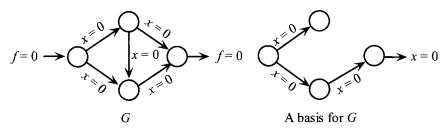
# An Example of the Labeling Algorithm

Suppose that we apply the labeling algorithm to the maximal flow problem of Figure 12.1a to produce the first two iterations of the maximal flow algorithm represented in Figure 12.2a and Figure 12.2b. We begin with each  $x_{ii} = 0$ .

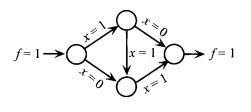
The sequence of labeling operations are as follows:

- 1.  $L(1) = (-, \infty)$ .
- 2. L(2) = (+1, 1).
- 3. L(3) = (+2, 1).
- 4. L(4) = (+3, 1).
- 5. Breakthrough:  $\Delta = 1$ .
- 6.  $L_1(4) = +3 \implies x_{34} = 0 + \Delta = 1$ .
- 7.  $L_1(3) = +2 \implies x_{23} = 0 + \Delta = 1$ .
- 8.  $L_1(2) = +1 \Longrightarrow x_{12} = 0 + \Delta = 1$ .
- 9. Erase all labels,  $L(1) = (-, \infty)$ .
- 10. L(3) = (+1, 4).
- 11. L(2) = (-3, 1).
- 12. L(4) = (+2, 1).
- 13. Breakthrough:  $\Delta = 1$ .

Chapter 12

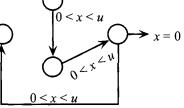


(a) Initialization and first breakthrough

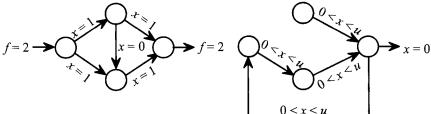


G

(b) Second breakthrough

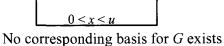


The unique basis for G



G

(c) Third breakthrough



⁷*74 = 3 x = 00 < x < uG The unique basis for G

(d) Nonbreakthrough

Figure 12.3. Comparison between solutions in the maximal flow algorithm and bases (when possible) for Figure 12.2.

14. 
$$L_1(4) = +2 \Rightarrow x_{24} = 0 + \Delta = 1$$
.  
15.  $L_1(2) = -3 \Rightarrow x_{23} = 1 - \Delta = 0$ .  
16.  $L_1(3) = +1 \Rightarrow x_{13} = 0 + \Delta = 1$ .

Having completed the change of flows, we erase all labels and continue. The foregoing sequence of labels is not unique. We selected it because it illustrated the method completely. (See Exercise 12.15 for an implementation variant.)

# Some Theoretical and Practical Expedients: Complexity Analysis, a Polynomial–Time Scaling Algorithm and a Preflow–Push Implementation

To begin the present discussion, let us first analyze the complexity of the foregoing type of augmenting path algorithm. Letting  $f^*$  denote the optimal maximal flow value and U denote the maximum arc capacity, we know now from the maximal flow-minimal cut theorem that

$$f^* \leq u(1, \ell - \{1\}) \leq (m-1)U$$

Because each breakthrough value  $\Delta$  is at least 1, the number of primal phases performed by the algorithm is therefore no more than (m-1)U. Noting that each such primal phase could at most scan all the arcs (*n* of them, say), the effort per iteration is of order O(n), leading to the order of complexity O(nmU) for the overall algorithm. Under binary encoding of data, this algorithm is therefore of exponential complexity in the size of the problem because  $U = 2^{\log_2 U}$ . However, it is a *pseudopolynomial algorithm*, i.e., it is of polynomial complexity in the size of the problem, provided we record the size of the data using a *stroke* or *unary encoding* scheme (i.e., one "stroke" per unit of the integral data values).

Actually, by using shortest augmenting paths (in terms of the number of arcs used to reach node m from node 1), one can show that the augmenting path lengths generated are monotone increasing (nondecreasing), and that within every n iterations, this path length strictly increases (see the Notes and References section). Noting that the maximum augmenting path length from node 1 to node m is bounded above by (m - 1), the number of flow augmentations is of order O(nm), leading to an overall complexity of  $O(n^2m)$ . This yields a *strongly polynomial algorithm* (i.e., of polynomial complexity in terms of just the number of nodes and arcs in the problem, and independent of the capacity data).

There is another insightful idea that can be used to convert the out-ofkilter maximal flow algorithm discussed in this chapter into a polynomial-time algorithm. This is a useful *scaling* concept that is actually widely applicable to more general minimal-cost network flow algorithms (see the Notes and References section). The main idea here is to explore restricted higher values of breakthroughs first before examining progressively smaller values, ultimately solving the problem when permitting any breakthrough of value  $\Delta \ge 1$ . More specifically, given a particular lower bound  $\Delta \ge 1$  on the permissible breakthrough values that will be examined, we perform a corresponding  $\Delta$ -scaling phase. This step is identical to the primal flow augmenting phase of the out-of-kilter algorithm discussed earlier, except that in the graph G' (or the flow augmenting tree constructed), we include only those arcs whose residual capacity (permitted flow change) is at least  $\Delta$ . Consequently, if at all a breakthrough is obtained, it must necessarily be of value at least  $\Delta$ . Furthermore, in the event of a nonbreakthrough, if  $[X, \overline{X}]$  denotes the minimal cut separating nodes 1 and m, the residual capacity on all the arcs in this cut (where this residual capacity equals  $u_{ij} - x_{ij}$  on the forward arcs and  $x_{ij}$  on the reverse arcs) must be strictly less than  $\Delta$  (why?). Hence, denoting  $f_{now}$  as the current value of the maximal flow objective function, the optimality gap  $f^* - f_{now}$  satisfies:

$$f^* - f_{now} < n\Delta.$$

With this fundamental concept, suppose now that we initialize the algorithm with  $\mathbf{x} = \mathbf{0}$  and  $f_{now} = 0$ , and we begin by considering  $\Delta = 2^q$ , where  $q = \lfloor \log_2(U) \rfloor$ , the rounded-down value of  $\log_2 U$ . Observe that this value of  $\Delta$  is the greatest power of 2 for which we can hope to achieve a breakthrough of this level because  $2^{q+1} > U$ , the maximum arc capacity in the network. Hence, assuming a connected network (so that  $n \ge m - 1$ ), and noting the foregoing inequalities, we presently have the following upper bound on the current optimality gap:

$$(f^* - f_{\text{now}}) = f^* \le (m-1)U \le nU < n2^{q+1} = 2n\Delta.$$

We now perform the main step as stated below:

#### MAIN STEP

Given  $\Delta$  with  $(f^* - f_{now}) < 2n\Delta$ , perform the  $\Delta$ -scaling phase as described above. (Note that the current optimality gap implies that the number of breakthroughs achieved in this phase, each of value at least  $\Delta$ , is less than 2n.) If  $\Delta =$ 1, then stop; the current solution is optimal because  $\Delta = 1$  permits all possible remnant breakthroughs. Otherwise, we know from before that in the event of a nonbreakthrough in the  $\Delta$ -scaling phase, the current updated value of the maximal flow  $f_{now}$  satisfies

$$(f^* - f_{\text{now}}) < n\Delta = 2n\left(\frac{\Delta}{2}\right).$$

Hence, putting  $\Delta_{\text{new}} = \Delta/2$ , we again have  $(f^* - f_{\text{now}}) < 2n\Delta_{\text{new}}$ , and so we repeat the main step with  $\Delta$  replaced by  $\Delta_{\text{new}}$ .

Observe that in this process, we will execute the main step using values of  $\Delta$  equal to  $2^q, 2^{q-1}, ..., 2^0$ , i.e., (q + 1) or  $O(\log_2 U)$  times. Because each  $\Delta$ scaling phase has fewer than 2n breakthroughs, the effort for each such phase is of complexity  $O(n^2)$  (why?), leading to a polynomial overall algorithmic complexity of  $O(n^2 \log_2 U)$ .

We conclude this discussion by mentioning that an even better theoretical complexity of order  $O(m^2n)$  (which is essentially of order  $O(n^2)$  for dense networks) can be achieved by adopting what is known as a preflow-push strategy. Besides yielding an improved theoretical complexity, this approach has been shown to significantly enhance the effectiveness of solving maximal flow problems in practice. Its basic idea is motivated by recognizing that the principal problem with standard flow augmenting path algorithms is that it is possible for such augmenting flows to repeatedly traverse long chains having relatively high residual capacities before hitting some bottleneck arcs at each step, which results in relatively small breakthrough values. Hence, the method suggests sending excess flows to intermediate nodes as possible, particularly over such high capacity long chains, even though not all of this flow will ultimately reach node m, where the excess flow to a node (other than the starting and terminus nodes 1 and m) is defined as the total inflow minus the total outflow. This is a preflow phase. Subsequently, in a push phase, this excess flow is either sent forward to node m as possible, or, when any remnant excess accumulations cannot be pushed forward, the excess flows are ultimately sent back to node 1. In this fashion, the augmenting flows typically tend to traverse the aforementioned types of long chains only twice: once in the forward preflow step, and once in the reverse direction during the push phase. We refer the reader to the Notes and References section for further details on this algorithm, as well as for an alternative scheme based on *pseudoflows* (where nodes can have excess or deficit flows), which yields an improved theoretical complexity bound of  $O(mn\log(m))$ .

# **12.2 THE SHORTEST PATH PROBLEM**

Suppose that we are given a network G having m nodes, n arcs, and a cost  $c_{ii}$ 

associated with each arc (i, j) in G. The shortest path problem is: Find the shortest (least costly) path from node 1 to node m in G. The cost of the path is the sum of the costs on the arcs in the path.

# A Mathematical Formulation of the Shortest Path Problem

We may think of the shortest path problem in a network flow context if we set up a network in which we wish to send a single unit of flow from node 1 to node *m* at minimal cost. Thus,  $b_1 = 1$ ,  $b_m = -1$ , and  $b_i = 0$  for  $i \neq 1$  or *m*. The corresponding mathematical formulation becomes:

Minimize 
$$\sum_{i=1}^{m} \sum_{j=1}^{m} c_{ij} x_{ij}$$
  
subject to 
$$\sum_{j=1}^{m} x_{ij} - \sum_{k=1}^{m} x_{ki} = \begin{cases} 1 & \text{if } i = 1 \\ 0 & \text{if } i \neq 1 \text{ or } m \\ -1 & \text{if } i = m \end{cases}$$
$$x_{ij} = 0 \text{ or } 1 \qquad i, j = 1, ..., m,$$

where the sums and the 0–1 requirements are taken over existing arcs in G. The constraints  $x_{ii} = 0$  or 1 indicate that each arc is either in the path or not.

Ignoring the 0–1 constraints, we again find the familiar flow conservation equations. From Chapter 9, we know that the node–arc incidence matrix associated with the flow conservation equations is totally unimodular. Consequently, if we replace the binary restrictions on  $x_{ij}$  by  $x_{ij} \ge 0$ , then if an optimal solution exists, the simplex method will automatically obtain an integer basic feasible solution where the value of each variable is either zero or one. Thus, we may

solve the integer program as the following linear program:

$$\begin{array}{ll} \text{Minimize} & \sum_{i=1}^{m} \sum_{j=1}^{m} c_{ij} x_{ij} \\ \text{subject to} & \sum_{j=1}^{m} x_{ij} - \sum_{k=1}^{m} x_{ki} = \begin{cases} 1 & \text{if } i = 1 \\ 0 & \text{if } i \neq 1 \text{ or } m \\ -1 & \text{if } i = m \\ x_{ij} \geq 0, & i, j = 1, ..., m. \end{cases} \end{array}$$

Because the shortest path problem is a minimal-cost network flow problem, we can solve it by one of the methods described in Chapters 9 and 11. However, we shall soon see that more efficient methods exist for this problem.

Consider the dual of the shortest path problem:

Maximize  $w_1 - w_m$ subject to  $w_i - w_j \le c_{ij}$  i, j = 1, ..., m $w_i$  unrestricted, i = 1, ..., m.

It will be more convenient to make the substitution  $w'_i \equiv -w_i$ . As we shall shortly see,  $w'_i - w'_1$  is the shortest distance from node 1 to node *i* at optimality. Hence, we can determine the shortest distance from node 1 to all nodes of the network.

#### A Shortest Path Procedure When All Costs Are Nonnegative

Consider the case when all  $c_{ij} \ge 0$ . In this case, a very simple and efficient procedure, known as *Dijkstra's algorithm*, exists for finding a shortest path (from node 1 to node *m*). This method also automatically yields shortest paths from node 1 to all of the other nodes as well.

# **INITIALIZATION STEP**

Set  $w'_1 = 0$  and let  $X = \{1\}$ .

# MAIN STEP

Let  $\overline{X} = \langle -X \rangle$  and consider the arcs in the set  $(X, \overline{X}) = \{(i, j) : i \in X, j \in \overline{X}\}$ . Let

$$w'_p + c_{pq} = \min_{(i,j) \in (X,\overline{X})} \{w'_i + c_{ij}\}.$$

Set  $w'_q = w'_p + c_{pq}$  and place node q in X. Repeat the main step exactly m - 1 times (including the first time) and then stop; an optimal solution is at hand. (Because of the fact that whenever the label of a node q is set at  $w'_q = w'_p + c_{pq}$  as above, then this turns out to be the distance of the shortest path from node 1 to node q as established next, we refer to such a procedure as a *labeling-setting algorithm*.)

#### Validation of the Algorithm

We now prove that the algorithm produces an optimal solution. Assume, inductively, that each  $w'_i$  for  $i \in X$  represents the cost of a shortest path from node 1 to node *i*. This is certainly true for i = 1 (why?). Consider the algorithm at some point when a new node *q* is about to be added to *X*. Suppose that

$$w'_{p} + c_{pq} = \min_{(i,j) \in (X,\bar{X})} \{w'_{i} + c_{ij}\}.$$
(12.3)

We shall show that a shortest path from node 1 to node q has length  $w'_q = w'_p + c_{pq}$  and can be constructed iteratively as the available shortest path from node 1 to node p plus the arc (p, q). Let P be any path from node 1 to node q. It suffices to show that the length of P is at least  $w'_q$ . Since node 1 is in X and node q is currently in  $\overline{X}$ , then P must contain an arc (i, j) where  $i \in X$  and  $j \in \overline{X}$  (here, i and j could be p and q, respectively). The length of the path P is thus equal to the sum of the following:

- 1. The length from node 1 to node *i*;
- 2. The length of arc (i, j), that is,  $c_{ii}$ ;
- 3. The length from j to q.

By the induction hypothesis, the length from node 1 to node *i* is greater than or equal to  $w'_i$ . Because the costs of all arcs are nonnegative by assumption, then the length in Part 3 is nonnegative. Therefore, the length of *P* is greater than or equal to  $w'_i + c_{ij}$ . In view of Equation (12.3), and since  $w'_q = w'_p + c_{pq}$ , it is clear

that the length of P is at least  $w'_q$ . This completes the induction argument and the algorithm is verified.

# An Example of the Shortest Path Problem with Nonnegative Costs

Consider the network of Figure 12.4. It is desired to find shortest paths from node 1 to all other nodes. Figure 12.5 presents the complete solution for this example. The darkened arcs are those used in the selection of the node to be added to X at each iteration. These arcs can be used to trace the shortest path found from node 1 to any given node i (how?). As the reader might suspect, it is no accident that the darkened arcs form a tree (in fact, an *arborescence*)! Indeed, each time a new node is added to the set X, it is connected to the nodes in X with an accompanying arc leading to this node from some node presently within X, which clearly does not create a cycle. (Notice how the predecessor labels of Chapter 9 can be used here with node 1 as the root node.) The tree thus generated is known as the *shortest path tree*, or the *shortest path arborescence*.

# Complexity of Dijkstra's Algorithm and a Primal Simplex Interpretation

As a rough complexity analysis of the foregoing algorithm, observe that the number of elementary computations in each of the (m - 1) iterations of the algorithm is bounded above by a polynomial of order  $O(m^2)$ . Thus, the algorithm has a complexity bound of  $O(m^3)$ . However, it is computationally beneficial to *update* the calculations of the path lengths to the nodes rather than recompute them from scratch at every iteration. That is, whenever a new node is added to X, its forward star may be scanned to possibly update any of the distance labels  $w'_i$  for the nodes in  $\overline{X}$ . The node having the smallest label  $w'_i$  can then be transferred to X, and the current distance calculations for the nodes in  $\overline{X}$  can be retained instead of being erased. (Because this smallest label node will have its label permanently set and never revised again, we still refer to this

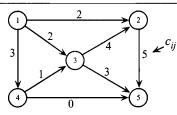
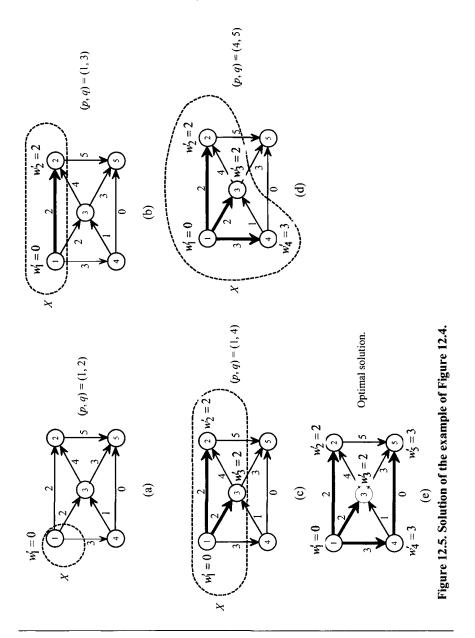


Figure 12.4. An example of the shortest path problem.



procedure as a *label-setting algorithm*.) In this manner, each iteration is of complexity O(m), and the algorithm is of complexity  $O(m^2)$ . Observe also by the foregoing inductive validation of the algorithm that at each (nonnull) step of the algorithm, the procedure determines a shortest path from node 1 to the selected minimal labeled node *i*. In fact, if at any iteration  $(\leq m - 1)$  of the algorithm, it turns out that the arc set  $(X, \overline{X})$  is empty, then the unlabeled nodes in  $\overline{X}$  are all obviously unreachable from node 1 and the nodes in X have their shortest paths from node 1 identified by the current shortest path tree. If all nodes are reachable from node 1, the algorithm will find the shortest paths from node 1 to all the nodes at the end of iteration (m-1).

It turns out that the foregoing algorithm is actually an implementation of the primal simplex method. To see this relationship, assume for convenience that all nodes are reachable from node 1. Consider a minimum-cost network flow problem in which a supply of (m-1) is placed at node 1 and each of the other nodes has a demand of one unit (i.e.,  $b_1 = (m-1)$  and  $b_i = -1$ ,  $\forall i = 2,...,m$ ). Suppose that we start with an all artificial basis, by designating node 1 as the root node, and constructing artificial arcs having big-M cost coefficients to directly connect node 1 with each of the nodes i = 2, ..., m. Then, it is easy to verify that the first simplex iteration using the rule of entering the variable having the most positive  $z_{ii} - c_{ii}$  value is identical to the first iteration of Dijkstra's algorithm. In fact, this is true for all the iterations. To see this, suppose that at some stage, we have a set of nodes still connected to node 1 via the artificial arcs, while the remaining nodes are connected to node 1 by (directed) paths in the current shortest path (sub)tree. Let X be a set that contains the latter nodes, and let  $\overline{X}$  contain the former nodes. Note that the dual variables  $w_i$  for nodes  $i \in \overline{X}$  are all -M, while the dual variables  $w_i$  for the nodes  $i \in X$  are equal to the negative of the total cost on the arcs in the respective paths connecting the nodes to node 1 in the current basis tree. Hence, we currently have  $w_i = -w'_i$ , as given by Dijkstra's algorithm. Note that the maximum  $(z_{ij} - w'_i)$ 

 $c_{ij}$ )-value is realized for an arc (i, j) having  $i \in X$  and  $j \in \overline{X}$  (why?). Therefore, the value

$$\max_{(i,j)} \{ z_{ij} - c_{ij} \} = \max \{ w_i - w_j - c_{ij} : i \in X, j \in \overline{X} \}$$
$$= -\min_{(i,j)} \{ -M + w'_i + c_{ij} : i \in X, j \in \overline{X} \}$$

is realized by the same arc (p, q) as in Dijkstra's algorithm (why?). When the arc (p, q) enters the basis, the only reverse arc in the resulting cycle is the artificial arc, which therefore leaves the basis. Moreover, the subtree of the resulting basis tree induced by the nodes in  $X \cup \{q\}$  is identical to the current shortest path tree constructed by Dijkstra's algorithm. Hence, this algorithm coincides with a primal simplex implementation and produces an optimal basis tree for the previously-mentioned network flow problem at termination. This is verified by the foregoing validation of Dijkstra's algorithm (why?).

#### A Shortest Path Procedure for Arbitrary Costs

The shortest path algorithm described earlier in this section does not generalize to the case when the costs are allowed to be negative. Figure 12.6 illustrates this where the previous algorithm would select node 3 to enter X with  $w'_3 = w'_1 + c_{13} = 2$  as the value of the shortest path from node 1 to node 3. However, it would be better to first travel to node 2, incurring a higher cost, and then go on to node 3 for a saving.

There still is a fast and efficient method for the shortest path problem with negative (or mixed-sign) costs. We shall assume, however, that the sum of the costs on arcs comprising any circuit in G is nonnegative. Without this assumption, a "traveler" would proceed directly to the circuit in G and traverse it an infinite number of times with the cost decreasing after each time around the circuit. Note that placing an upper bound of unity on the arcs does not help solve this problem! (See Exercise 12.30.) Indeed, the problem of finding a *shortest simple path* on networks having mixed-sign costs is NP-complete (see the computational complexity references of Chapter 8).

It is interesting to note a certain property at this point, which appears to be intuitively obvious, but is true only in the absence of negative cost circuits. Suppose that G has no negative cost circuit, and that a shortest simple path from node 1 to some node q is given by  $P_1 \equiv \{1,...,p,q\}$ , where node p is the predecessor of node q on this path. Let the length of the simple path  $P_2 \equiv$  $\{1,...,p\} = P_1 \setminus \{q\}$  be  $L_1$ . Then,  $L_1$  is the length of the shortest simple path from node 1 to node p. To see this, suppose that, on the contrary, there exists another shorter simple path  $P_3$  from node 1 to node p. If  $q \notin P_3$ , then we have a contradiction to  $P_1$  being a shortest simple path to node q, because this would mean that traveling from node 1 to node p as in  $P_3$  and then transitioning to node q would yield a shorter simple path than  $P_1$ . On the other hand, if  $q \in P_3$ , then suppose that  $P_3 = \{1,...,q,...,p\}$ , where the length of the segment from node 1 to node q in  $P_3$  equals  $L_2$ , and the length of the circuit comprised of the

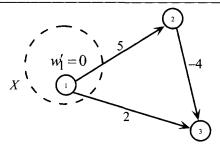


Figure 12.6. An example where the nonnegative cost algorithm will not work.

segment of  $P_3$  from node q to node p, and then back to node q via the arc (p, q), equals C. Hence, the length of  $P_3$  equals  $L_2 + C - c_{pq}$ , which we are asserting is lesser than  $L_1$ , i.e.,  $L_2 + C < L_1 + c_{pq}$ . Note that the left-hand-side of this inequality is the length of a nonsimple path from node 1 to node q, whereas the right-hand-side equals the length of the shortest simple path  $P_1$  from node 1 to node q, thereby portending the existence of a negative cost circuit. Indeed, since  $L_1 + c_{pq} \le L_2$  because  $L_2$  is the length of a particular simple path from node 1 to node q, we have from the previous strict inequality that  $L_2 + C < L_2$ , or that C <0, which contradicts our assumption that there does not exist any negative cost circuit. By induction, therefore, the shortest simple path from node 1 to any intermediate node in  $P_1$  is given by the corresponding segment of  $P_1$  from node 1 to that node.

As an example of the foregoing discussion, consider a graph  $G(\checkmark,\checkmark)$  with  $\checkmark = \{1, 2, 3\}, \checkmark = \{(1, 2), (1, 3), (2, 3), (3, 2)\}$ , and where  $c_{12} = 2$ ,  $c_{13} = 5$ ,  $c_{23} = 1$ , and  $c_{32} = -4$ . Then it is readily verified that the shortest simple path from node 1 to node 3 is given by  $\{1, 2, 3\}$ , which is of length  $c_{12} + c_{23} = 3$ , but the shortest simple path from node 1 to node 2 is *not*  $\{1, 2\}$  of length  $c_{12} = 2$ , but rather, it is given by  $\{1, 3, 2\}$  and is of length  $c_{13} + c_{32} = 1$ . Hence, there must exist a negative cost circuit in this graph; indeed, the loop formed by the arcs (2, 3) and (3, 2) is of length  $c_{23} + c_{32} = -3$ .

The algorithm for the present case works with the dual of the shortest path problem. Recall that the dual problem with the substitution  $w'_i = -w_i$  for i = 1,...,m is given by the following:

Maximize 
$$w'_m - w'_1$$
  
subject to  $w'_j - w'_i \le c_{ij}$   $i, j = 1,...,m$   
 $w'_i$  unrestricted,  $i = 1,...,m$ .

Because the objective and the constraints involve only differences in variables, we may set one variable to any value, say  $w'_1 = 0$  (why?).

In the algorithm for mixed-sign costs we shall begin with a choice of  $\mathbf{w}'$  that is "superoptimal" with respect to the dual objective, but which may violate one or more of the dual constraints. We shall show that by iteratively modifying  $\mathbf{w}'$  to satisfy the constraints, one at a time, we shall be able to terminate in a finite number of steps with an optimal solution.

Considering the set of nodes reachable from node 1 and assuming these nodes to be i = 2,..., m, and noting the dual constraints, the fundamental task is to determine a set of labels  $w'_i$  equal to the length of some path from node 1 to node *i* for i = 2,..., m such that

$$w'_{j} = \min_{i:(i,j) \text{ exists}} \{w'_{i} + c_{ij}\}$$
 for all  $j = 2,..., m.$  (12.4)

If  $w'_i$ , i = 2,..., m, are the respective lengths of the shortest (simple) paths from node 1 to nodes 2,..., m, then Equation (12.4) must be satisfied in the absence of negative cost circuits. To see this, consider a shortest simple path  $P_1 = \{1,...,p,$  $j\}$  from node 1 to node j, where node p is the predecessor of node j on this path. Hence, by our previous discussion, the segment  $\{1,...,p\}$  describes a shortest simple path to node p, which therefore yields  $w'_j = w'_p + c_{pj} \ge \min_{i:(i,j) \in xists}$  $\{w'_i + c_{ij}\} = w'_u + c_{uj}$ , say. If equality holds in the foregoing inequality, then

(12.4) is satisfied. Hence, suppose on the contrary that we have w' + c = c w'

$$w_u + c_{uj} < w_j.$$

Now, let  $P_2 \equiv \{1, ..., u\}$  be a shortest simple path from node 1 to node u, which is given to be of length  $w'_u$ . If  $j \notin P_2$ , then the foregoing strict inequality contradicts that  $w'_j$  is the length of a shortest simple path to node j (why?). On the other hand, if  $j \in P_2$ , i.e.,  $P_2 = \{1, ..., j, ..., u\}$ , then letting L denote the length of the segment  $\{1, ..., j\}$  in  $P_2$ , and letting C denote the length of the circuit comprised of the segment  $\{j, ..., u\}$  of  $P_2$  plus the length  $c_{uj}$  of arc (u, j), we have by the foregoing strict inequality and the fact that  $w'_j \leq L$  (why?):

$$L+C = w'_u + c_{uj} < w'_j \le L,$$

or that C < 0, i.e., there exists a negative cost circuit in G, a contradiction. Therefore, (12.4) holds true.

Conversely, if Equation (12.4) is satisfied, then the labels  $w'_i$ , i = 2,..., m, must be the lengths of the desired shortest simple paths. If this is not true for some node  $j \neq 1$ , say, then consider a shortest simplest path  $\{1,..., q, r,..., j\}$ from node 1 to node *j*. Note that for each node *k* in this path, the path from node 1 to node *k* in this path must be a shortest simple path to node *k* (why?). Hence, let node *r*, say, be the first node in this path for which the label  $w'_r$  exceeds the length of a shortest simple path from node 1 to node *r*. (Here, node *r* could be node *j* itself.) But from Equation (12.4), we know that  $w'_r \leq w'_q + c_{qr} =$  (the length of a shortest simple path to q) +  $c_{qr}$ , which equals the length of a shortest simple path from 1 to *r*, a contradiction. Hence, we have established the following key result.

#### Theorem 12.2

Let nodes i = 2,..., m be the nodes reachable from node 1 in a network having no negative cost (directed) circuit reachable from node 1. Suppose that  $w'_i$  is the length of some path from node 1 to node *i* for i = 2,..., m. Then  $w'_i$  is the length of a shortest path from node 1 to node *i* for i = 2,..., m if and only if Equation (12.4) holds true.

Consequently, our task is to ensure that Equation (12.4) is satisfied. The astute reader will have observed the relationship between Theorem 12.2 and the (Karush-Kuhn-Tucker) primal-dual feasibility and complementary slackness conditions for the shortest path problem. For the case of nonnegative arc costs, we were able to satisfy Equation (12.4) by a *label-setting procedure* in which the first time a node was selected, it received a label equal to the length of its shortest path from node 1. In view of the example in Figure 12.6, such labels may need to be *revised* in the presence of costs having mixed-signs. Hence, the following modification of Dijkstra's algorithm is known as a *label-correcting algorithm*.

An algorithm for finding the shortest path distances from node 1 to all the nodes proceeds as follows, assuming that G has no negative cost (directed) circuit. Recall that for a node p, the *forward star* of p is the set of nodes j such that (p, j) is an arc in the network. We also follow the convention that a node not reachable from node 1 has a shortest path distance of  $\infty$  and that  $\infty + c_{ij} = \infty$  for

 $-\infty < c_{ii} < \infty$ .

## INITIALIZATION STEP

Set  $w'_1 = 0$  and  $w'_i = \infty$  for  $i \neq 1$ . Let the scan eligible list  $SE = \{1\}$ .

#### MAIN STEP

If the scan eligible list  $SE = \emptyset$ , stop; the labels  $w'_i$  are the shortest path distances from node 1 to nodes i = 2,..., m. (The corresponding shortest paths are traceable via the predecessor labels or the "darkened" arcs.) Otherwise, *extract* (i.e., select *and* remove) a node  $p \in SE$  and scan the forward star of p. For all arcs (p, q)corresponding to this set for which  $w'_q > w'_p + c_{pq}$ , set  $w'_q = w'_p + c_{pq}$ , let p be the predecessor of node q, and replace SE by  $SE \cup \{q\}$ . (At the end of the step, the "darkened" edges correspond to the arcs connecting each node i that has  $w'_i$  $< \infty$  to its predecessor node.) Repeat the main step.

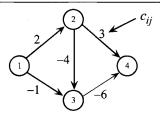


Figure 12.7. A shortest path example with negative costs.

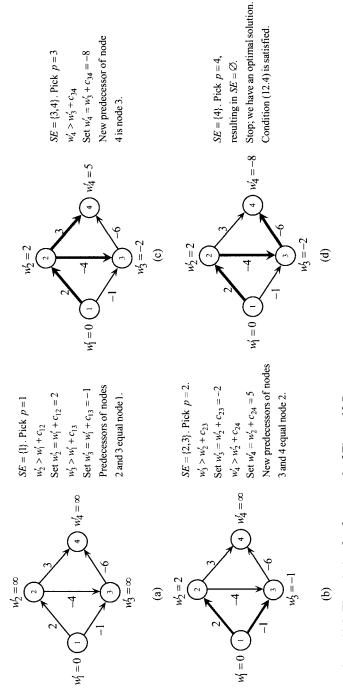


Figure 12.8. The solution for the network of Figure 12.7.

## An Example of the Shortest Path Algorithm for Arbitrary Costs

Consider the network of Figure 12.7 where we wish to find the shortest path from node 1 to all the nodes. In Figure 12.8 we present the complete solution of the example by the previous algorithm. There is no required order in which the nodes must be selected from SE at each stage for the algorithm to converge. However, as we shall see subsequently, the choice of selecting the next node from SE does affect both the theoretical and practical efficiency of the algorithm. When the algorithm stops, Figure 12.8d gives the shortest paths and their values  $w'_i$ , along with the shortest path tree or arborescence. Arcs (i, j) along the shortest path (i.e., belonging to the shortest path tree) have  $w'_j - w'_i = c_{ij}$ . For any arc (i, j) in the shortest path tree at any stage, where *i* is the predecessor of *j*, if we have the property  $w'_j = w'_i + c_{ij}$  holding true, we say that the corresponding labels are sharp with respect to this arc. Hence, the foregoing statement asserts that the w'-labels are sharp with respect to the shortest path tree arcs at termination of the algorithm. We shall provide more rigor and insights into this observation in the discussion that follows next.

#### Verification of the Algorithm for Arbitrary Costs

We shall first show that when  $w'_i < \infty$ , this value represents the cost of some path (not necessarily simple) from node 1 to node *i*. We note that in computing the cost of a (not necessarily simple) path, we must count the cost of an arc as many times as the arc appears in the path. Thus, for a nonsimple path  $P = \{(1, 3), (3, 4), (4, 5), (5, 3), (3, 4), (4, 6)\}$  the associated cost would be  $c_{13} + c_{34} + c_{45} + c_{53} + c_{34} + c_{46}$ . As we shall see, nonsimple paths play a part in the algorithm only when there is a negative cost circuit in *G*.

We shall demonstrate that  $w'_i$  (<  $\infty$ ) represents the cost of a path from node 1 to node *i* at every iteration of the procedure.

Now, since we start with  $w'_1 = 0$  and  $w'_i = \infty$  for  $i \neq 1$ , the result is true at the first iteration. This is so because  $w'_1 = 0$  represents the cost of the (empty) path, which contains no arcs, from node 1 to node 1.

Assume that the result is true at iteration t; that is, suppose that  $w'_i$  ( $< \infty$ ) represents the cost of some (not necessarily simple) path from node 1 to node *i*. Consider iteration t + 1. Suppose that for  $i \in SE$ , we find that  $w'_i + c_{ij} < w'_j$ , in which case, we set  $w'_j = w'_i + c_{ij}$ . By assumption, there exists a path  $P_i$  from node 1 to node *i* at iteration t having cost  $w'_i$ . Consider the path  $P_j = P_i \cup \{(i, j)\}$ . This path has a cost of  $w'_i + c_{ij} = w'_j$  and the result is true at iteration t + 1. Thus, if  $w'_k < \infty$ , then there exists a (not necessarily simple) path P from node 1 to node k along which  $\sum_{(i, j) \in P} c_{ij} = w'_k$ .

If there is no negative cost circuit in G, then the cost of any nonsimple path is greater than or equal to the cost of the corresponding simple path after

eliminating the circuits in this path (why?). Hence, in the absence of negative cost circuits,  $w'_i$  is bounded from below by the cost of a shortest simple path, and thus by a finite integer (why?). Finally, treating  $\infty$  as a large integer, since  $0 \le |SE| \le m - 1$ , and since the two-tuple  $\{\sum_i w'_i, |SE|\}$  lexicographically decreases by a positive integer at each iteration (why?), the shortest path algorithm will stop in a finite number of steps if G has no negative cost circuit. Moreover, at termination, if any  $w'_i = \infty$ , then it is readily verified that node *i* is unreachable from node 1, and vice versa.

Let us show that at termination, the labels  $w'_i$  are the corresponding shortest path distances. From Theorem 12.2, it is sufficient to show that Equation (12.4) holds true for the nodes reachable from node 1. Consider any node  $q \neq 1$ , and let node u be the predecessor of node q at termination. Then we must have  $w'_q = w'_u + c_{uq}$ , i.e., the w'-labels must be sharp for the arc (u, q). To see this, note that this is true when  $w'_q$  was finally set at its terminal (minimal) value with node u being its predecessor. If, on the contrary, the label  $w'_u$  was subsequently revised (and therefore lowered), then node u would have entered SE and, when selected for scanning, would have subsequently revised the label of node q to a lower value, which contradicts the final setting of the label of q. Hence, we have,

$$w'_q = w'_u + c_{uq} \ge \min_{i:(i,q) \text{ exists}} \{w'_i + c_{iq}\} \equiv w'_p + c_{pq}, \text{ say.}$$

If equality holds in the foregoing inequality, then (12.4) is satisfied for this (arbitrary) node q. Hence, on the contrary, suppose that  $w'_q > w'_p + c_{pq}$ . However, after  $w'_p < \infty$  was set for the final time in the algorithm and was later selected from *SE* for the final time, we should have relabeled node q since  $w'_q > w'_p + c_{pq}$ . Hence, we have a contradiction and therefore, the algorithm produces the required shortest paths.

In fact, at termination, the predecessor labels produce a shortest path tree (actually, an *arborescence*). To see this, note that we commence with an arborescence having node 1 as the root node being directly connected to each of the nodes 2,..., *m* via artificial big–*M* (virtually, infinite cost) arcs. Inductively, suppose that we have an arborescence at any given stage when we scan the forward star of some node  $p \in SE$ , and discover a node *q* in this set having  $w'_q > w'_p + c_{pq}$ , based on which, we revise the label  $w'_q$  to equal  $w'_p + c_{pq}$  and we set the predecessor of node *q* to node *p*. If node *q* already had node *p* as its predecessor, this would not alter the current arborescence (this step would only serve the purpose of making the labels *sharp* with respect to the arc (p, q)). Otherwise, suppose that we trace the chains (reverse paths) from nodes *p* and *q* to the root node 1, and let *k* be the first common node encountered on these chains. First, suppose that  $k \neq q$  (we might have k = p or k = 1). In this case, let  $u \neq p$  be the

previous predecessor of node q (which belongs to the non-null chain from q to k). When we change just the predecessor of node q from u to p, this is equivalent to adding the arc (p, q) to the current arborescence and removing the arc (u, q). The resulting graph is also an arborescence (why?). Observe that this is akin to performing a primal network simplex type tree update. However, it is insightful to note at this point that we are *not* executing a full dual update because we only revise the label of node q alone to the lower value, and do not simultaneously decrease by the same amount the labels of all the nodes in the subtree  $T_q$ 

containing q that is obtained by deleting arc (u, q) in the current tree, as we would in a network simplex iteration. Hence, although the node labels are sharp at termination for the arcs in the final tree, they are not necessarily sharp for all the arcs in intermediate trees. Hence, unlike as for Dijkstra's algorithm for the nonnegative cost case, the present scheme differs from a standard network simplex implementation.

On the other hand, suppose that q = k. In this case, the current arborescence contains a path  $P = \{1, ..., u, q, ..., p\}$  from node 1 to node p. By revising the predecessor label of q from u to p, i.e., by adding the arc (p, q) to the current arborescence and removing the arc (u, q), we would create a circuit comprised of the segment  $\{q, ..., p\}$  in the path P, plus the return arc (p, q). Let C be the length of this circuit. As one might guess, it must be the case that C < 0, i.e., we have a negative cost circuit in G, which would contradict our standing assumption. To verify this, let L be the length of the segment  $\{q, ..., p\}$  in the path P, so that  $C = L + c_{pq}$ . Note that if the w'-labels were sharp with respect to all the arcs in the path segment  $\{q, ..., p\}$  within P, we would have  $w'_p = w'_q + L$  (why?). However, as discussed above, we may not have this sharpness property holding true for all the arcs in the path segment  $\{q, ..., p\}$  of P. Hence, in general, we have  $w'_p \ge w'_q + L > w'_p + c_{pq} + L$ , or that  $C = L + c_{pq} < 0$ , a contradiction.

Assuming that all nodes are reachable from node 1 (via big-M artificial arcs, if necessary), the reader may now observe that the final resulting shortest path tree (arborescence) produced is primal feasible for the corresponding minimum cost network flow program that has  $b_1 = m-1$  and  $b_i = -1$ ,  $\forall i = 2,...,m$ . Moreover, the dual solution  $w_i = -w'_i$ , i = 1,...,m, is dual feasible and is complementary slack with respect to this solution. Hence, this tree yields an optimal basis.

We also have at hand a way to determine whether the network contains a negative cost circuit reachable from node 1. If no negative cost circuit exists, then  $c_0 = \sum_{c_{ij} < 0} c_{ij}$  is a lower bound on the w'-labels (why?). Thus, if any  $w'_i$  falls below  $c_0$  during the algorithm, a negative cost circuit must exist and we can then terminate the shortest path algorithm.

# **A Computational Complexity Remark**

Suppose that we are given a shortest path problem having nonnegative cost coefficients. We can use the foregoing procedure for this problem and select at each stage that node from the scan eligible list SE, which has the smallest label  $w'_p$ . Because  $c_{ij} \ge 0$ , all labels revised henceforth will be set at distances greater than or equal to  $w'_p$ . In particular, this means that node p itself will never have its label revised again, and so will never re-enter SE. Consequently, the algorithm can perform at most m iterations in this case. Noting that each iteration is of complexity O(m) because it involves scanning only the forward star of the selected node, the algorithm in this case is of complexity  $O(m^2)$ .

Observe that in such an implementation, we can maintain the scan eligible list SE as a *heap*, where the nodes  $p \in SE$  are ordered according to nondecreasing  $w'_p$  –

values. (These latter values are referred to as the key for maintaining the heap in this context, with the associated function  $key(p) \equiv w'_p$ .) Then, at each stage, we

extract (i.e., select and delete) the node from the top of the heap SE (which simply takes O(1) time). Also, whenever a new node is introduced into SE, it is inserted within this list such that we preserve the nondecreasing order of the corresponding key values. This so-called *insert operation* can be performed in  $O(\log(m))$  time. We refer to this enhanced implementation of Dijkstra's basic algorithm as the *Heap-Dijkstra procedure*. Note that, in particular, if we are simply interested in finding a shortest path from node 1 to some specific terminus node t, then the Heap-Dijkstra procedure can be terminated with an optimal solution value  $w'_t$  at the stage when node t is extracted from the heap SE (why?).

It is important to note that, for the arbitrary cost case, some caution needs to be exercised to ensure a polynomial-time algorithm. For example, a first-in-first-out scheme for selecting nodes from SE yields a polynomial-time algorithm, as shown in the following section, while a last-in-first-out scheme is known to admit an exponential computing effort.

# A Labeling Algorithm for the Shortest Path Problem

Either for hand or computer calculations there are simple and convenient ways to maintain the information required to solve a shortest path problem having arbitrary costs. Suppose that we associate with each node j a label  $L(j) = (i, w'_j)$ 

containing two pieces of information. The second entry,  $w'_j$ , in L(j) indicates the

cost (length) of the current "best" path from node 1 to node *j*. The first entry, *i*, in L(j) gives the predecessor node, that is, the node just prior to node *j* in the path. Let  $c_0 = \sum_{c_{ii} < 0} c_{ij}$ . The labeling algorithm is as follows:

# **INITIALIZATION STEP**

Set L(1) = (-, 0),  $L(i) = (-, \infty)$  for i = 2, ..., m, and  $SE = \{1\}$ .

# MAIN STEP

If  $SE = \emptyset$ , stop; the required shortest paths are available. The second label on the nodes gives the shortest path distances and the paths are traceable using the first (predecessor) labels. Otherwise, select  $p \in SE$ . For all arcs (p, q) with q in the forward star of p such that  $w'_q > w'_p + c_{pq}$ , set  $L(q) = \{p, w'_q = w'_p + c_{pq}\}$ , and replace SE by  $SE \cup \{q\}$ . If  $w'_q < c_0$ , stop; there is a negative cost circuit in G. Otherwise, remove p from SE and repeat the main step.

# An Example of the Labeling Algorithm

Suppose that we use the labeling algorithm to solve the shortest path problem of Figure 12.7. First,  $c_0 = -1 - 4 - 6 = -11$ .

The sequence of operations of the labeling algorithms are as follows:

1. 
$$L(1) = (-, 0), L(2) = (-, \infty), L(3) = (-, \infty), L(4) = (-, \infty), SE = \{1\}.$$
  
2.  $p = 1, L(2) = (1, 2), L(3) = (1, -1), SE = \{2, 3\}.$ 

- 3.  $p = 2, L(3) = (2, -2), L(4) = (2, 5), SE = \{3, 4\}.$
- 4.  $p = 3, L(4) = (3, -8), SE = \{4\}.$
- 5. p = 4,  $SE = \emptyset$ .

STOP; L(2) = (1, 2), L(3) = (2, -2), and L(4) = (3, -8). The shortest paths to nodes 2, 3, and 4 are of lengths 2, -2, and -8, respectively, and are respectively determined as  $\{(1, 2)\}$ ,  $\{(1, 2), (2, 3)\}$ , and  $\{(1, 2), (2, 3), (3, 4)\}$  by backtracking using the first labels in  $L(\cdot)$ .

# Identifying a Negative Cost Circuit With the Shortest Path Algorithm

We have already indicated that if  $w'_k < c_0$  at some point in the shortest path algorithm, then a negative cost circuit reachable from node 1 exists in G. To find such a negative cost circuit, begin at node k and apply the following procedure:

# **INITIALIZATION STEP**

Let p = k,  $C = \{k\}$ .

# MAIN STEP

Let  $L_1(p)$  be the first entry in L(p).

- 1. If  $L_1(p) > 0$ , let  $\ell = L_1(p)$ , and replace  $L_1(p)$  by  $-L_1(p)$ , and C by C  $\cup \{\ell\}$ . Set  $p = \ell$  and repeat the main step.
- 2. If  $L_1(p) < 0$ , then stop. A negative cost circuit has been found, and may be traced by starting at the last element in C and proceeding backwards through C until this element repeats.

Note that the original node k may not be part of the negative cost circuit.

# **12.3 POLYNOMIAL-TIME SHORTEST PATH ALGORITHMS FOR NETWORKS HAVING ARBITRARY COSTS**

We will now slightly modify the algorithm for determining shortest paths from node 1 to all the other nodes in a network having arbitrary cost coefficients in order to derive an efficient polynomial-time (label-correcting) algorithm. The particular algorithm we discuss is known as the *partitioned shortest path* (*PSP*) *algorithm*, because it effectively partitions the scan eligible list *SE* into two sets, namely, NOW and NEXT. As implied by the names of these sets, the nodes in the list NOW are scanned first. This scanning process postpones the consideration of any *new* scan eligible nodes into the list NEXT until NOW is exhausted. At this point, if NEXT is nonempty, its contents are transferred to NOW and the procedure repeats. This continues until  $SE \equiv NOW \cup NEXT$  is empty. Notice that the first-in-first-out (FIFO) scheme for selecting a node from *SE* is a particular case of this procedure, where nodes are selected from the top of NOW for scanning, and any new node added to NEXT is inserted at the bottom of this list. We shall have more to say about this strategy later. The algorithm is specified next.

# **Partitioned Shortest Path Algorithm**

# INITIALIZATION

Set  $w'_1 = 0$ ,  $w'_i = \infty$  for  $i \neq 1$ , NOW = {1}, NEXT =  $\emptyset$ , and the iteration counter k = 1. Let  $c_0$  be the sum of the negative costs in G.

# STEP 1

If NOW =  $\emptyset$ , proceed to Step 2. Otherwise, *extract* (select *and* delete) a node  $p \in NOW$ . For each arc (p, q) with q in the forward star of p such that  $w'_q > w'_p + c_{pq}$  set  $w'_q = w'_p + c_{pq}$  and let p be the predecessor of node q. If  $w'_q < c_0$  for any such node, stop; there exists a negative cost circuit in G. (This circuit can be traced as discussed above.) If node q is not currently scan eligible, that is, it is in neither NOW nor NEXT, add it to NEXT. Repeat Step 1.

# **STEP 2**

If NEXT =  $\emptyset$ , then stop; the labels  $w'_i$  give the shortest path distances. The shortest paths are traceable by backtracking using the predecessor labels. Otherwise, put NOW = NEXT and NEXT =  $\emptyset$  (perhaps by simply renaming the lists), increment k by one, and return to Step 1.

# Example of the PSP Algorithm

To illustrate, consider the example of Figure 12.7. As before, let  $L(\cdot, \cdot)$  be the predecessor and path length label as defined in the previous section. We begin at iteration k = 1 with NOW = {1}, NEXT =  $\emptyset$ , L(1) = (-, 0), and  $L(i) = (-, \infty)$  for  $i \neq 1$ . The operations proceed as follows:

1. 
$$k = 1$$
 with NOW = {1}, NEXT = Ø:  
 $p = 1, L(2)=(1, 2), L(3)=(1, -1), NOW = Ø, NEXT = {2, 3}.$   
2.  $k = 2$  with NOW = {2, 3}, NEXT = Ø:  
 $p = 2, L(3)=(2, -2), L(4)=(2, 5), NOW = {3}, NEXT = {4}.$   
 $p = 3, L(4)=(3, -8), NOW = Ø, NEXT = {4}.$   
3.  $k = 3$  with NOW = {4}, NEXT = Ø:  
 $p = 4, NOW = Ø, NEXT = Ø.$ 

The algorithm terminates with L(2) = (1, 2), L(3) = (2, -2), and L(4) = (3, -8). These labels give the shortest paths from node 1 to nodes 2, 3, and 4 as before.

#### **Complexity Analysis of the PSP Algorithm**

Assume that the graph G does not contain any negative cost circuit (reachable from node 1). First of all, note that the algorithm terminates finitely and produces the shortest paths from node 1 to all the other nodes that are reachable from it. This follows from the previous section by simply noting that  $SE = NOW \cup NEXT$  and that the algorithm only specifies a (partial) order in which the nodes in SE must be considered. However, it is this partitioning of SE that guarantees a polynomial-time algorithm. As we now verify, the algorithm performs at most (m - 1) iterations. Because each iteration scans no arc of the problem more than once, it is of complexity  $O(|\mathcal{A}|)$ , where  $|\mathcal{A}|$  is the number of arcs. Hence, the algorithm is of complexity  $O(m|\mathcal{A}|)$ .

The key property of the algorithm is as follows. Consider the current (shortest path) partial tree that exists at the beginning of Step 2 at each iteration k in the algorithm. Then the *level* of each node in NEXT in this tree is at least k, where the level of a node is the number of arcs in the chain from this node to node 1 in the tree. This is clearly true for k = 1. Inductively, assume that this is true for iteration k and consider iteration (k + 1). Note that at the beginning of iteration (k + 1), the list NOW coincides with the list NEXT at Step 2 of the previous iteration. Hence, by the induction hypothesis, each of the nodes in this iteration is either already in NOW or enters NEXT, but with its level in the tree being one more than the level of the node that revises its label. Hence, the levels of the nodes in NEXT at the end of Step 1 (or the beginning of Step 2) of iteration (k + 1) are at least (k + 1), thus establishing the required result.

Because of this key property, since a shortest path tree is constructed by the algorithm in the absence of negative cost circuits in G, the shortest paths from node 1 to the nodes that are in NEXT at the beginning of Step 2 of each iteration k involve at least k arcs. This follows since the shortest path to any node is verified or established in the iteration following the one in which it shows up in NEXT at Step 2 for the last time. This means that the algorithm cannot possibly perform more than (m - 1) iterations (why?). (Indeed, if a node has its label revised at iteration m (or higher), it must lie on a negative cost circuit, which can be traced as discussed previously.) In fact, some node in NEXT at Step 2 must have its shortest path already determined at each iteration. This follows because the current list NEXT becomes the list NOW for the next iteration, and since all nodes relabeled from this point onward must have a node in this list on the chain to node 1, we cannot possibly have all the nodes in this list repeating or else we would have a cycle.

For the foregoing example, at the end of iteration k = 1, node  $2 \in NEXT$  has its shortest path determined, and at the end of iteration k = 2, node  $4 \in NEXT$  has its shortest path determined. Node 3 shows up in NEXT for the last time at (the end of) iteration k = 1 and has its shortest path determined during iteration k = 2. The levels of nodes 2, 3, and 4 in the final shortest path tree are 1, 2, and 3, respectively.

As far as computational implementation strategies are concerned, note that we could maintain the list NEXT as a *heap*, where the nodes are arranged in nondecreasing order of the labels  $w'_i$  (which serve as the key for the heap). Hence, each time a new node q is introduced into NEXT (or the label of an existing node q is revised within NEXT), it is inserted (or re-inserted) into NEXT to preserve the nondecreasing order of the labels  $w'_i$ . Then, once NEXT is transferred to NOW at the end of any iteration, the nodes are subsequently extracted one at a time from NOW from the top of the list. However, in spite of its efficiency, this strategy turns out to be computationally expensive relative to a simple FIFO procedure because of the relative ease with which shortest path problems are solved using Algorithm PSP. On the other hand, a slight modification to the FIFO strategy yields an empirical advantage. In this strategy, letting  $w'_{j_{top}}$  be the label of the node that is currently at the top of the list

NEXT, whenever a new node q having the label  $w'_q$  is inserted into NEXT, then

this node q is added to the top of the list NEXT if  $w'_q \leq w'_{j_{top}}$ , and otherwise, it

is inserted to the bottom of this list. The following section discusses a somewhat more sophisticated variation of this concept of maintaining an approximate heap that turns out to be even more effective in practice.

# **Threshold Partitioned Shortest Path Algorithm**

A noteworthy computationally efficient variant of the PSP algorithm, particularly for nonnegative cost coefficients, has been designed to operate as follows. At the end of every iteration k, a suitable *threshold value t* is computed. Instead of transferring the entire list NEXT into NOW, only those nodes  $i \in NEXT$  are placed in NOW that have  $w'_i \leq t$ . The value t is tuned heuristically based on the network structure, but of course always satisfies  $t \geq \min \{w'_i: i \in NEXT\}$ . Additionally, at Step 1 of the PSP algorithm, whenever a node q has its label updated and q is not a member of NOW, it is checked whether or not the revised  $w'_q$  exceeds the current threshold value t. If  $w'_q > t$ , then node q is added to NEXT as before. Otherwise, node q is added to a separate list NOW' (unless it is already there) and it is removed from NEXT if it happens to be there. Then, when NOW becomes empty, the contents of NOW' are transferred to NOW and the process repeats by scanning the nodes in NOW as before, until both NOW and NOW' are empty. At this point, if we also have NEXT =  $\emptyset$ , then the method terminates. Otherwise, an appropriate revised threshold value t is computed, and all nodes i in NEXT that have their label values  $w'_i \leq t$  are transferred to NOW, while the remaining nodes are retained in the list NEXT. The algorithm then resumes processing the nodes in NOW as before.

Observe that when all costs are nonnegative, the nodes having the smallest  $w'_i$ -labels in the list NOW' or NEXT that are transferred into NOW have their shortest path distances already determined, and so will not show up in any subsequent set. Hence, there can be no more than (m - 1) total transfers from NOW' or NEXT into NOW. Because the effort involved between each such transfer is of complexity  $O(|\mathcal{N}|)$ , the algorithm is of complexity  $O(m|\mathcal{N}|)$ . Computationally, any new nodes added to NOW' or NEXT can either be appended to the bottom of these lists, or can be inserted into these lists as suggested for Algorithm PSP. Nodes are typically extracted from the top of the list NOW for scanning next, but it has also been suggested that nodes from NOW be selected in a last-in-first-out order. Empirically, the threshold partitioned shortest path algorithm has been found to be computationally superior on several types of networks, particularly, having nonnegative costs (see the Notes and References section).

## Some Extensions of Shortest Path Problems

We conclude this section by indicating several interesting variants of shortest path problems that have been analyzed in the literature. One such variant is the time-dependent shortest path problem, which frequently arises in transportation networks that are subject to traffic congestion. Here, the duration required to traverse any arc (the arc cost) can be time-dependent, i.e., in general, it can be a function of the time that this arc is entered via its from-node. One can conceptualize such networks in an expanded time-space representation in which each node *i* is replicated for all possible times *t* that it can be entered, and accordingly, it is represented by the two-tuple (i, t). An arc connects node  $(i, t_1)$  to a node  $(j, t_2)$  in this network whenever there exists an arc (i, j) in the original network for which the time to traverse this arc when entering node i at time  $t_1$ equals  $(t_2 - t_1)$ . The "cost" on this arc is therefore simply a constant equal to  $(t_2 - t_1)$ . By conceptualizing the problem over this time-space network either explicitly or implicitly, depending on the nature of the traversal time functions, the various algorithms discussed for the standard shortest path problem can be extended to such time-dependent problems. In particular, if the arc traversal times possess a first-in-first-out property, i.e., entering an arc at a relatively earlier time ensures exiting it also at a relatively earlier time, then this timedependent shortest path problem is solvable in polynomial time as for the standard case. Otherwise, in general, the problem is known to be NP-hard (see the Notes and References section for definitions and details). Further extensions of this problem have also been considered in which arcs additionally have particular labels (e.g., designating modes of transportation), and one is required to

determine a time-dependent shortest path for which the corresponding sequence of labels belongs to a set of acceptable strings of labels. For instance, in a multimodal network having various modes of transportation such as cars, buses, trains, and even walking or biking, a user might specify various admissible strings such as, e.g., walk  $\rightarrow$  train  $\rightarrow$  bus  $\rightarrow$  walk, from an origin to a destination. Here, each specified mode can be repeated several consecutive times via the arc labels in the prescribed shortest path solution. This is known as a *label*constrained (time-dependent) shortest path problem. Other extensions include problems where the traversal time on any arc (i, j) might also depend on the previous arc leading to node i (in order to represent, e.g., left turns versus straight crossings into arc (i, j) at traffic road intersections), or the traversal times might be random variables. The former class of problems are called approach-dependent shortest path problems (and can also be label-constrained and time-dependent), whereas the latter class of problems are known as stochastic shortest path problems, or as dynamic stochastic shortest path problems in the case when the actual traversal cost on an arc is (stochastically) realized when reaching the entering node of the particular arc. We refer the reader to the Notes and References section for further details and information regarding these problems.

# **12.4 MULTICOMMODITY FLOWS**

In all of the flow problems we have considered to this point, it has not been necessary to distinguish among the units flowing in the network. This class of network flow problems is called *single-commodity flow problems*. There is also a class of network flow problems called *multicommodity flow problems* in which it is necessary to distinguish among the flows in the network.

The most natural example of multicommodity flows occurs in rush hour traffic in any metropolitan city. If the area is divided into zones, then there are a number of people in zone *i* who must travel to work in zone *j*. There are also a number of people who must travel from zone *j* to work in zone *i*. The locations at which people originate inherit a corresponding supply (b > 0), and where they wish to go, we obtain a corresponding demand (b < 0). If we treat the problem as a single–commodity flow problem, a minimal–cost flow procedure (network simplex or out–of–kilter) would use the supply of people in a given zone to satisfy the demand in the same zone. This is an unacceptable solution. In this problem and ones like it, we must distinguish between the different types of flow and be careful to retain their identity and flow pattern throughout the optimization procedure. That is, we must essentially have a different flow vector and a set of conservation equations for each commodity.

As we shall see, multicommodity flow problems do not enjoy the same special properties as single-commodity flow problems. As an example, consider the network of Figure 12.9. Suppose that there are three commodities that flow through the network. The source for commodity 1 is node 1, and the sink for commodity 1 is node 3. That is, commodity 1 must originate only at node 1 and terminate only at node 3. Similarly, let the source and sink for commodity 2 be nodes 2 and 1, respectively. Finally, the source and sink for commodity 3 are nodes 3 and 2, respectively. With the restriction that the sum of all commodities

flowing on an arc should not exceed the arc capacity  $u_{ij} = 1$ , what is the maximal sum of commodity flows,  $f_1 + f_2 + f_3$ , possible in the network?

Finding the maximal flow for the three-commodity problem of Figure 12.9 is relatively simple since there is only one path that each commodity can take on its way from its source to its sink. The paths for commodities 1, 2, and 3, respectively, are

$$P_1 = \{(1, 2), (2, 3)\}$$

$$P_2 = \{(2, 3), (3, 1)\}$$

$$P_3 = \{(3, 1), (1, 2)\}.$$

If we place a single unit of flow on any one of the paths, then the other paths are completely blocked (that is, must have zero flow), and thus the total flow would be 1. However, there is a better solution available if we do not require integer flows. Suppose that we place 1/2 unit of flow of commodity 1 on  $P_1$ , 1/2 unit of flow of commodity 2 on  $P_2$ , and 1/2 unit of flow of commodity 3 on  $P_3$ . In this case, none of the arc capacities are violated and the total flow of all commodities is 3/2. From this we see that multicommodity flow problems do not necessarily provide integer flows.

Even though multicommodity flow problems do not have as "nice" a structure as single-commodity flow problems, they still are linear programs (if we ignore integrality of the variables). As we shall soon see, multicommodity flow problems do have a special structure that permits the application of decomposition techniques.

#### The Multicommodity Minimal-Cost Flow Problem

Suppose that we are given a network G having m nodes and n arcs in which there will flow t different commodities. Let  $\mathbf{u}_i$  represent the vector of upper limits on the flow for commodity i in the arcs of the network. Thus,  $u_{ipq}$  is the upper limit on flow of commodity i in arc (p, q). Also, let **u** represent the vector of upper limits on the sum of all commodities flowing in the arcs of the network.

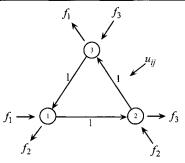


Figure 12.9. A three-commodity maximal flow problem.

Then,  $u_{pq}$  is the upper limit on the sum of all commodity flows in arc (p, q). Let  $\mathbf{c}_i$  represent the vector of arc costs in the network for commodity *i*. Thus,  $c_{ipq}$  is the unit cost of commodity *i* on arc (p, q). Finally, let  $\mathbf{b}_i$  represent the vector of supplies (or demands) of commodity *i* in the network. Therefore,  $b_{iq}$  is the supply (if  $b_{iq} > 0$ ) or demand (if  $b_{iq} < 0$ ) of commodity *i* at node *q*.

The linear programming formulation for the multicommodity minimal-cost flow problem is as follows:

Minimize 
$$\sum_{i=1}^{t} \mathbf{c}_{i} \mathbf{x}_{i}$$
  
subject to 
$$\sum_{i=1}^{t} \mathbf{x}_{i} \le \mathbf{u}$$
$$\mathbf{A}\mathbf{x}_{i} = \mathbf{b}_{i}, \quad i = 1, ..., t$$
$$\mathbf{0} \le \mathbf{x}_{i} \le \mathbf{u}_{i}, \quad i = 1, ..., t,$$

where  $\mathbf{x}_i$  is the vector of flows of commodity *i* in the network and **A** is the node-arc incidence matrix of the graph. The foregoing formulation is called the *node-arc formulation* for the multicommodity flow problem, since it uses the node-arc incidence matrix.

The multicommodity minimal-cost flow problem possesses the block diagonal structure discussed in Section 7.5. Therefore, we may apply the block diagonal decomposition technique to the foregoing problem. The multicommodity minimal-cost flow problem has (t + 1)n variables and n + mt constraints (including the slack variables for the coupling constraints and ignoring the nonnegativity and upper bound constraints  $0 \le x_i \le u_i$ ). Thus, even for moderate-sized problems, the constraint matrix will be large. For example, suppose that we have a problem having 100 nodes, 250 arcs, and 10 commodities. This problem will have 2750 variables and 1250 constraints.

Consider the application of the decomposition algorithm to the minimal-cost multicommodity flow problem. Let  $X_i = \{\mathbf{x}_i : \mathbf{A}\mathbf{x}_i = \mathbf{b}_i, \mathbf{0} \le \mathbf{x}_i \le \mathbf{u}_i\}$ . Assume that each component of  $\mathbf{u}_i$  is finite so that  $X_i$  is bounded (see Exercise 12.59 for a relaxation of this assumption). Then any  $\mathbf{x}_i$  can be expressed as a convex combination of the extreme points of  $X_i$  as follows:

$$\mathbf{x}_i = \sum_{j=1}^{k_i} \lambda_{ij} \mathbf{x}_{ij}$$

where

$$\begin{split} & \sum_{i=1}^{k_i} \lambda_{ij} = 1 \\ & \lambda_{ij} \geq 0, \quad j = 1, \dots, k_i, \end{split}$$

and  $\mathbf{x}_{i1}, \mathbf{x}_{i2}, ..., \mathbf{x}_{ik_i}$ , are the extreme points of  $X_i$ . Substituting for  $\mathbf{x}_i$  in the multicommodity minimal-cost flow problem and denoting the vector of slacks by  $\mathbf{s}$ , we get the following:

Minimize 
$$\sum_{i=1}^{t} \sum_{j=1}^{k_i} (\mathbf{c}_i \mathbf{x}_{ij}) \lambda_{ij}$$
  
subject to 
$$\sum_{i=1}^{t} \sum_{j=1}^{k_i} \mathbf{x}_i \lambda_{ij} + \mathbf{s} = \mathbf{u}$$
$$\sum_{j=1}^{k_i} \lambda_{ij} = \mathbf{1}, \quad i = 1, ..., t$$
$$\lambda_{ij} \ge 0, \quad j = 1, ..., k_i, i = 1, ..., t$$
$$\mathbf{s} \ge \mathbf{0}.$$

Suppose that we have a basic feasible solution to the multicommodity minimalcost flow problem in terms of the  $\lambda_{ij}$ -variables, and let (**w**, **a**) be the vector of dual variables corresponding to the basic feasible solution (**w** has *n* components and **a** has *t* components). Then dual feasibility is given by the following two conditions:

(i) 
$$w_{pq} \leq 0$$
 corresponding to each  $s_{pq}$ , and

(ii) 
$$\mathbf{w}\mathbf{x}_{ii} + \alpha_i - \mathbf{c}_i\mathbf{x}_{ii} \le 0$$
 corresponding to each  $\lambda_{ii}$ .

If any of these conditions is violated, the corresponding variable  $(s_{pq} \text{ or } \lambda_{ij})$  is a candidate to enter the master basis. Here,  $s_{pq}$  is a candidate to enter the basis if  $w_{pq} > 0$ . For a given commodity *i*, a nonbasic  $\lambda_{ij}$ -variable is enterable into the basis if the optimal objective value of the following subproblem is positive (why?):

Maximize 
$$(\mathbf{w} - \mathbf{c}_i)\mathbf{x}_i + \alpha_i$$
  
subject to  $\mathbf{A}\mathbf{x}_i = \mathbf{b}_i$   
 $\mathbf{0} \le \mathbf{x}_i \le \mathbf{u}_i$ .

But, since A is a node-arc incidence matrix, this is simply a single-commodity network flow problem. Thus, it may be solved by one of the efficient techniques for solving single-commodity network flow problems.

## Summary of the Decomposition Algorithm Applied to the Multicommodity Minimal-Cost Flow Problem

We now specialize the decomposition algorithm of Chapter 7 to the multicommodity minimal-cost flow problem.

## **INITIALIZATION STEP**

Begin with a basic feasible solution to the master problem. Store  $\mathbf{B}^{-1}$ ,  $\overline{\mathbf{b}} = \mathbf{B}^{-1}\begin{pmatrix}\mathbf{u}\\\mathbf{l}\end{pmatrix}$ , and  $(\mathbf{w}, \boldsymbol{\alpha}) = \hat{\mathbf{c}}_B \mathbf{B}^{-1}$ , where  $\hat{c}_{ij} = \mathbf{c}_i \mathbf{x}_{ij}$  for the  $\lambda_{ij}$ -variables. (The two-phase or the big-*M* method may be required.)

## MAIN STEP

Let (w,α) be the vector of dual variables corresponding to the current basic feasible solution to the master problem. If any w_{pq} > 0, then the corresponding variable s_{pq} is a candidate to enter the master basis. If w_{pq} ≤ 0 for each arc, consider the following *i*th subproblem:

Maximize 
$$(\mathbf{w} - \mathbf{c}_i)\mathbf{x}_i + \alpha_i$$
  
subject to  $\mathbf{A}\mathbf{x}_i = \mathbf{b}_i$   
 $\mathbf{0} \le \mathbf{x}_i \le \mathbf{u}_i$ .

This is a single-commodity flow problem. If the solution  $\mathbf{x}_{ik}$  to this problem has  $z_{ik} - c_{ik} = (\mathbf{w} - \mathbf{c}_i)\mathbf{x}_{ik} + \alpha_i > 0$ , then  $\lambda_{ik}$  is a candidate to enter the master basis.

2. If there is no candidate to enter the master basis, then stop; an optimal solution is at hand. Otherwise, select a candidate variable, update its column according to  $\mathbf{B}^{-1}\begin{pmatrix} \mathbf{e}_{pq} \\ \mathbf{0} \end{pmatrix}$  for  $s_{pq}$  and  $\mathbf{B}^{-1}\begin{pmatrix} \mathbf{x}_{ik} \\ \mathbf{e}_i \end{pmatrix}$  for  $\lambda_{ik}$ , and pivot. [Note that  $\mathbf{e}_{pq}$  is a unit vector with the 1 in the row associated with arc (p, q).] This updates the basis inverse, the dual variables, and the right-hand-side. Return to Step 1.

#### An Example of the Multicommodity Minimal-Cost Flow Algorithm

Consider the two-commodity minimal-cost flow problem whose data are given in Figure 12.10.

The constraint matrix and the right-hand-side are displayed in Figure 12.11 (the lower and upper bound constraints  $\mathbf{0} \le \mathbf{x}_1 \le \mathbf{u}_1$  and  $\mathbf{0} \le \mathbf{x}_2 \le \mathbf{u}_2$  are not displayed). Notice the structure of the coupling constraints and the special structured block diagonal constraints. Also, note that  $x_1$  and  $x_2$  represent the artificial variables for the two commodities.

# **INITIALIZATION**

To avoid the two-phase or the big-M methods, suppose that we begin with the following feasible solutions:

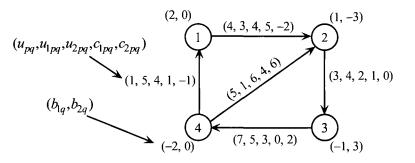


Figure 12.10. A two-commodity minimal-cost flow problem.

$\mathbf{x}_{11} = \begin{bmatrix} x_{112} \\ x_{123} \\ x_{134} \\ x_{141} \\ x_{142} \end{bmatrix}$	$ \begin{bmatrix} 2\\3\\2\\0\\0 \end{bmatrix} $	and	$\mathbf{x}_{21} = \begin{bmatrix} x_{212} \\ x_{223} \\ x_{234} \\ x_{241} \\ x_{242} \end{bmatrix} = \begin{bmatrix} 0 \\ 0 \\ 3 \\ 0 \\ 3 \end{bmatrix}.$
-------------------------------------------------------------------------------------------------------	-------------------------------------------------	-----	--------------------------------------------------------------------------------------------------------------------------------------------------------------

Note that the master basis (in the space of the slack and the  $\lambda_{ij}$ -variables consists of all the slacks,  $\lambda_{11}$ , and  $\lambda_{21}$ . The basis and its inverse are:

	<i>s</i> ₁₂	s ₂₃	s ₃₄	s ₄₁	s ₄₂	$\lambda_{11}$	$\lambda_{21}$
	[1	0	0	0	0	2	0 ]
	0	1	0	0	0	2 3	0 3
	0	0	1	0	0	2	3
<b>B</b> =	0	0	0	1	0	0	03
	0	0	0	0	1	0	
	0	0	0	0	0	1	0
	0	0	0	0	0	0	1
	F						7
	1	0	0	0	0	-2	0
	0	1	0	0	0	-3 -2	0
_1	0	0	1	0	0	-2	-3
$B^{-1} =$	0	0	0	1	0	0	0  .
	0	0	0	0	1	0	-3
	0	0	0	0	0	1	$\begin{bmatrix} 0 \\ -3 \\ 0 \\ -3 \\ 0 \\ 1 \end{bmatrix}$
	0	0	0	0	0	0	1

Here,  $\mathbf{c}_1 \mathbf{x}_{11} = 13$  and  $\mathbf{c}_2 \mathbf{x}_{21} = 24$ . Denoting  $\begin{bmatrix} \mathbf{u} \\ \mathbf{1} \end{bmatrix}$  by  $\hat{\mathbf{b}}$ , we have

$$(\mathbf{w}, \boldsymbol{\alpha}) = \hat{\mathbf{c}}_B \mathbf{B}^{-1} = (0, 0, 0, 0, 0, 13, 24) \mathbf{B}^{-1} = (0, 0, 0, 0, 0, 13, 24)$$

	RHS	0	4	ς	7	1	5	7	-	-	-2	0	ς	e	0
ES	⁵ 42	0	0	0	0	0	1	0	0	0	0	0	0	0	0
IABLI	⁵ 41	0	0	0	0	1	0	0	0	0	0	0	0	0	0
VAR	⁵ 34	0	0	0	1	0	0	0	0	0	0	0	0	0	0
SLACK VARIABLES	⁵ 23	0	0	1	0	0	0	0	0	0	0	0	0	0	0
S	<i>s</i> 12	0	1	0	0	0	0	0	0	0	0	0	0	0	0
	$x_2^{x}$	0	0	0	0	0	0	0	0	0	0	0	0	0	-
ИΤΥ	<i>x</i> 242	9–	0	0	0	0	1	0	0	0	0	0		0	-
COMMODITY	<i>X</i> 241		0	0	0	1	0	0	0	0	0	-	0	0	-
ND COMMO VARIABLES	<i>X</i> 234	-2	0	0	1	0	0	0	0	0	0	0	0	1	-
SECOND ( VAR	<i>X</i> 223	0	0	1	0	0	0	0	0	0	0	0	1	-	0
	<i>x</i> 212	2	-	0	0	0	0	0	0	0	0		-	0	0
	$x^{l}$	0	0	0	0	0	0	0	0	0	1	0	0	0	0
ITΥ	<i>x</i> 142	-4	0	0	0	0	1	0	-	0	1	0	0	0	0
MMOD	<i>x</i> ₁₄₁	-1	0	0	0	1	0	ī	0	0	1	0	0	0	0
ST COMMOE VARIABLES	$x_{134}$	0	0	0	1	0	0	0	0	1	-1	0	0	0	0
FIR!	<i>x</i> 123		0	1	0	0	0	0	1	-	0	0	0	0	0
	<i>X</i> 112	-5	1	0	0	0	0	1	-	0	0	0	0	0	0
				Compling	constraints			Node-arc	incidence	matrix for	Subproblem 1	Node-arc	incidence	matrix for	Subproblem 2

10.	
e 12.	
f Figur	
n of Fi	
obleı	
w pr	
rk flo	
etwo	
lity n	
00uu	
10 <b>0-</b> 0	
he tw	
for tl	
atrix	
int m	
ıstrai	
ie coi	
1. Th	
12.1	
igure	
Ŧ	

$$\mathbf{x}_{B} = \mathbf{B}^{-1}\hat{\mathbf{b}} = \mathbf{B}^{-1}\begin{bmatrix}\mathbf{u}\\1\\1\end{bmatrix} = \mathbf{B}^{-1}\begin{bmatrix}4\\3\\7\\1\\5\\1\\1\end{bmatrix} = \begin{bmatrix}2\\0\\2\\1\\2\\1\\1\end{bmatrix}$$

$$z = \hat{\mathbf{c}}_B \mathbf{B}^{-1} \hat{\mathbf{b}} = 37.$$

Setting up the revised simplex array:

$(\mathbf{w}, \boldsymbol{\alpha})$	$\hat{\mathbf{c}}_B \mathbf{B}^{-1} \hat{\mathbf{b}}$
$\mathbf{B}^{-1}$	$\mathbf{B}^{-1}\hat{\mathbf{b}}$

for the master problem, we get the following:

	w ₁₂	w23	w34	w ₄₁	w42	$\alpha_{l}$	$\alpha_2$	RHS
z	0	0	0	0	0	_ 13	24	37
s ₁₂	1	0	0	0	0	-2	0	2
s ₂₃	0	1	0	0	0	-3	0	0
s ₃₄	0	0	1	0	0	-2	-3	2
s ₄₁	0	0	0	1	0	0	0	1
s ₄₂	0	0	0	0	1	0	-3	2
$\lambda_{11}$	0	0	0	0	0	1	0	1
$\lambda_{12}$	0	0	0	0	0	0	1	1

#### **Iteration 1**

First, all  $w_{pq} \leq 0$ . Next, we check whether a candidate from either subproblem (or commodity) is eligible to enter the master basis.

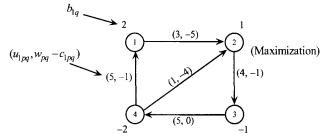
# **SUBPROBLEM 1**

$$\mathbf{w} - \mathbf{c}_1 = \mathbf{0} - \mathbf{c}_1 = (-5, -1, 0, -1, -4).$$

Subproblem 1 is the single-commodity flow problem defined in Figure 12.12. An optimal (maximal) solution is  $\mathbf{x}_{12} = (2,3,2,0,0)^t$  and the value of the Subproblem 1 objective is

$$z_{12} - c_{12} = (\mathbf{w} - \mathbf{c}_1)\mathbf{x}_{12} + \alpha_1 = -13 + 13 = 0.$$

Thus, there is no candidate from Subproblem 1.





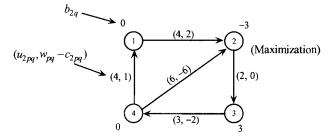


Figure 12.13. Subproblem 2 at the first iteration. SUBPROBLEM 2

$$\mathbf{w} - \mathbf{c}_2 = \mathbf{0} - \mathbf{c}_2 = (2, 0, -2, 1, -6)$$

Subproblem 2 is the single-commodity flow problem defined in Figure 12.13. An optimal (maximal) solution is  $\mathbf{x}_{22} = (3,0,3,3,0)^t$  and

$$z_{22} - c_{22} = (\mathbf{w} - \mathbf{c}_2)\mathbf{x}_{22} + \alpha_2 = 3 + 24 = 27.$$

Thus,  $\lambda_{22}$  is a candidate to enter the basis. The updated column for  $\lambda_{22}$  (exclusive of  $z_{22} - c_{22}$ ) is

$$\mathbf{B}^{-1} \begin{bmatrix} \mathbf{x}_{22} \\ 0 \\ 1 \end{bmatrix} = (3, 0, 0, 3, -3, 0, 1)^{t}$$

The pivoting process is as follows:

	w ₁₂	w ₂₃	w34	w ₄₁	w42	$\alpha_{l}$	$\alpha_2$	RHS	$\lambda_{22}$
Ζ	0	0	0	0	0	13	24	37	27
s ₁₂	1	0	0	0	0	2	0	2	3
s23	0	1	0	0	0	-3	0	0	0
s ₃₄	0	0	1	0	0	-2	-3	2	0
s ₄₁	0	0	0	1	0	0	0	1	(3)
s ₄₂	0	0	0	0	1	0	-3	2	-3
$\lambda_{11}$	0	0	0	0	0	1	0	1	0
$\lambda_{21}$	0	0	0	0	0	0	1	1	1

	w12	w ₂₃	w34	w41	w42	$\pmb{\alpha}_{l}$	$\alpha_2$	RHS
z	0	0	0	-9	0	13	24	28
s ₁₂	1	0	0	-1	0	-2	0	1
s ₂₃	0	1	0	0	0	-3	0	0
s ₃₄	0	0	1	0	0	-2	-3	2
$\lambda_{22}$	0	0	0	1/3	0	0	0	1/3
s ₄₂	0	0	0	1	1	0	-3	3
λ _{II}	0	0	0	0	0	1	0	1
$\lambda_{21}$	0	0	0	-1/3	0	0	1	2/3

#### **Iteration 2**

Again, all  $w_{pq} \leq 0$ , and so no  $s_{pq}$  is a candidate to enter the master basis.

#### **SUBPROBLEM 1**

$$(\mathbf{w} - \mathbf{c}_1) = (-5, -1, 0, -10, -4).$$

Subproblem 1 is the single–commodity flow problem defined in Figure 12.14. An optimal solution is  $\mathbf{x}_{13} = (2,3,2,0,0)^t$  with

$$z_{13} - c_{13} = (\mathbf{w} - \mathbf{c}_1)\mathbf{x}_{13} + \alpha_1 = -13 + 13 = 0.$$

Thus, there is no candidate from Subproblem 1.

# **SUBPROBLEM 2**

$$(\mathbf{w} - \mathbf{c}_2) = (2, 0, -2, -8, -6).$$

Subproblem 2 is the single–commodity flow problem defined in Figure 12.15. An optimal solution is  $\mathbf{x}_{23} = (3, 0, 3, 3, 0)^t$  with

$$z_{23} - c_{23} = (\mathbf{w} - \mathbf{c}_2)\mathbf{x}_{23} + \alpha_2 = -24 + 24 = 0.$$

Thus, there is no candidate from Subproblem 2.

Therefore, we already have an optimal solution as follows:

$$z^* = 28$$
  

$$\mathbf{x}_1^* = \lambda_{11}\mathbf{x}_{11} = (2,3,2,0,0)^t$$
  

$$\mathbf{x}_2^* = \lambda_{21}\mathbf{x}_{21} + \lambda_{22}\mathbf{x}_{22}$$
  

$$= (2/3)(0,0,3,0,3)^t + (1/3)(3,0,3,3,0)^t$$
  

$$= (1,0,3,1,2)^t.$$

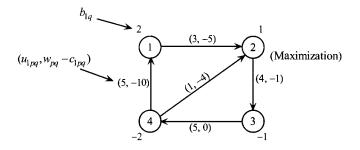


Figure 12.14. Subproblem 1 at the second iteration.

# 12.5 CHARACTERIZATION OF A BASIS FOR THE MULTICOMMODITY MINIMAL-COST FLOW PROBLEM

Suppose that we proceed to apply the simplex method directly to the multicommodity minimal-cost flow problem. We first note from Chapter 9 that the system  $Ax_i = b_i$  has rank m - 1 so that it is necessary to add an artificial variable for each commodity. Adding this artificial column vector, the overall constraint matrix is given by

<b>x</b> ₁	$\mathbf{x}_2$	•••	$\mathbf{x}_t$	X	
Ī	Ī	•••	Ī	Ι	} <i>n</i> rows
Ā	0	•••	0	0	} <i>m</i> rows
0	Ā	•••	0	0	} m rows
1:	÷	• • • •	÷	:	:
0	0	•••	Ā	0	} <i>m</i> rows

where  $\overline{\mathbf{A}} = [\mathbf{A}, \mathbf{e}_m]$  and  $\overline{\mathbf{I}} = [\mathbf{I}, \mathbf{0}]$ . Selecting a basis submatrix from this matrix, we get

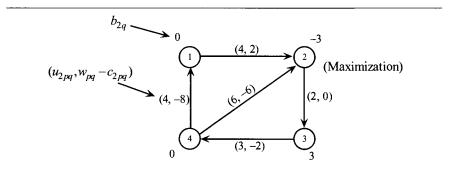


Figure 12.15. Subproblem 2 at the second iteration.

	<b>E</b> ₁	<b>E</b> ₂	•••	$\mathbf{E}_t$	E
	$\overline{\mathbf{A}}_1$	0	•••	0	0
$\hat{\mathbf{B}} =$	0	$\overline{\mathbf{A}}_2$	•••	0	0
	:	: -		÷	÷
	0	0	•••	$\bar{\mathbf{A}}_t$	0

where  $\mathbf{E}_i$  and  $\mathbf{E}$  are matrices formed by taking selected columns of  $\overline{\mathbf{I}}$  and  $\mathbf{I}$ , respectively. The row location of the 1 for a particular column of  $\mathbf{E}_i$  identifies the arc used in  $\overline{\mathbf{A}}_i$ .

Because  $\hat{\mathbf{B}}$  is a basis matrix, each  $\overline{\mathbf{A}}_i$  must contain a submatrix that spans  $\mathbb{R}^m$ . Therefore, each  $\overline{\mathbf{A}}_i$  contains an  $m \times m$  basis (why?). Let us partition  $\overline{\mathbf{A}}_i$  into  $[\mathbf{B}_i | \mathbf{D}_i]$  where  $\mathbf{B}_i$  is a basis matrix for  $\mathbf{A}\mathbf{x}_i = \mathbf{b}_i$ . Note that  $\mathbf{B}_i$  must contain the artificial column (why?). From Chapter 9, since  $\mathbf{B}_i$  is a basis for a set of single-commodity flow conservation constraints,  $\mathbf{B}_i$  must correspond to a *rooted spanning tree* in G with the artificial variable as the root. Similarly, let us partition  $\mathbf{E}_i$  into  $[\mathbf{E}'_i | \mathbf{E}''_i]$ . Substituting into  $\hat{\mathbf{B}}$  and rearranging the columns, we get

<b>B</b> =	E'1 B1 0 :	<b>E</b> [′] ₂ 0 <b>B</b> ₂ ⋮	  0 0 :	D ₁ 0	<b>E</b> [#] ₂ 0 <b>D</b> ₂ ⋮	  E" 0 0 :	0 0	•
	: 0	: 0	: B ₁	: 0	: 0	: D _t	: 0	

In other words, the basis matrix  $\hat{\mathbf{B}}$  has the following general structure:

$$\hat{\mathbf{B}} = \begin{bmatrix} \mathbf{E}' & \mathbf{E}'' & \mathbf{E} \\ \mathbf{B} & \mathbf{D} & \mathbf{0} \end{bmatrix}.$$

Denoting the right-hand-side  $\begin{bmatrix} \mathbf{u} \\ \mathbf{b} \end{bmatrix}$  by  $\hat{\mathbf{b}}$  (where **b** is a column vector consisting of  $\mathbf{b}_1, \mathbf{b}_2, ...,$  and  $\mathbf{b}_t$ ), the basic system  $\hat{\mathbf{B}}\mathbf{x}_B = \hat{\mathbf{b}}$  reduces to

$$\begin{bmatrix} \mathbf{E}' & \mathbf{E}'' & \mathbf{E} \\ \mathbf{B} & \mathbf{D} & \mathbf{0} \end{bmatrix} \begin{bmatrix} \mathbf{x}_F \\ \mathbf{x}_D \\ \mathbf{s}_B \end{bmatrix} = \begin{bmatrix} \mathbf{u} \\ \mathbf{b} \end{bmatrix}$$

where  $\mathbf{x}_B$  is decomposed into  $\begin{bmatrix} \mathbf{x}_F \\ \mathbf{x}_D \\ \mathbf{s}_B \end{bmatrix}$ . This system is not particularly easy to

solve. However, by utilizing the following change of variables, the structure in the system can be exploited, as we shall outline shortly:

$$\begin{bmatrix} \mathbf{x}_F \\ \mathbf{x}_D \\ \mathbf{s}_B \end{bmatrix} = \begin{bmatrix} \mathbf{I} & -\mathbf{B}^{-1}\mathbf{D} & \mathbf{0} \\ \mathbf{0} & \mathbf{I} & \mathbf{0} \\ \mathbf{0} & \mathbf{0} & \mathbf{I} \end{bmatrix} \begin{bmatrix} \mathbf{x}'_F \\ \mathbf{x}'_D \\ \mathbf{s}'_B \end{bmatrix}.$$
 (12.5)

This is a nonsingular transformation, and thus we have an equivalent system with which to work. On substituting for  $\mathbf{x}_B$  in  $\hat{\mathbf{B}}\mathbf{x}_B = \hat{\mathbf{b}}$ , we get

$$\begin{bmatrix} \mathbf{E}' & \mathbf{E}'' & \mathbf{E} \\ \mathbf{B} & \mathbf{D} & \mathbf{0} \end{bmatrix} \begin{bmatrix} \mathbf{I} & -\mathbf{B}^{-1}\mathbf{D} & \mathbf{0} \\ \mathbf{0} & \mathbf{I} & \mathbf{0} \\ \mathbf{0} & \mathbf{0} & \mathbf{I} \end{bmatrix} \begin{bmatrix} \mathbf{x}'_F \\ \mathbf{x}'_D \\ \mathbf{s}'_B \end{bmatrix} = \begin{bmatrix} \mathbf{u} \\ \mathbf{b} \end{bmatrix},$$
  
i.e., 
$$\begin{bmatrix} \mathbf{E}' & \mathbf{E}'' - \mathbf{E}'\mathbf{B}^{-1}\mathbf{D} & \mathbf{E} \\ \mathbf{B} & \mathbf{0} & \mathbf{0} \end{bmatrix} \begin{bmatrix} \mathbf{x}'_F \\ \mathbf{x}'_D \\ \mathbf{s}'_B \end{bmatrix} = \begin{bmatrix} \mathbf{u} \\ \mathbf{b} \end{bmatrix}.$$

Now, the second set of equations  $\mathbf{B}\mathbf{x}'_F = \mathbf{b}$  is easy to solve, since it corresponds to a set of rooted spanning trees, one for each commodity.

Consider the first set of equations in the transformed system after having solved for  $\mathbf{x}'_F$ :

$$[\mathbf{E}'' - \mathbf{E}'\mathbf{B}^{-1}\mathbf{D}, \mathbf{E}]\begin{bmatrix}\mathbf{x}'_D\\\mathbf{x}'_B\end{bmatrix} = \mathbf{u} - \mathbf{E}'\mathbf{x}'_F$$

The solution is

$$\begin{bmatrix} \mathbf{x}'_D \\ \mathbf{s}'_B \end{bmatrix} = [\mathbf{E}'' - \mathbf{E}'\mathbf{B}^{-1}\mathbf{D}, \mathbf{E}]^{-1}(\mathbf{u} - \mathbf{E}'\mathbf{x}'_F)$$

and requires the inversion of the matrix  $[\mathbf{E}'' - \mathbf{E}'\mathbf{B}^{-1}\mathbf{D}, \mathbf{E}]$ . While this matrix is not as easy to invert as **B**, it is easy to form and understand. First, **E** is a matrix of unit columns corresponding to the slack variables in the basis. Second, let us investigate the matrix  $\mathbf{E}'' - \mathbf{E}'\mathbf{B}^{-1}\mathbf{D}$ .

A typical column of  $\mathbf{E}'' - \mathbf{E}'\mathbf{B}^{-1}\mathbf{D}$  corresponding to commodity k is given by  $\mathbf{e}_{ij} - \mathbf{E}'_k \mathbf{B}_k^{-1} \mathbf{a}_{ij}$ , where  $\mathbf{e}_{ij}$  is a unit vector in  $\mathbb{R}^n$  having a 1 in the row corresponding to arc (i, j), and  $\mathbf{a}_{ij}$  is a vector in  $\mathbb{R}^m$  having a 1 in row i and a -1 in row j. From Chapter 9, recall that  $\mathbf{y}_{ij} = \mathbf{B}_k^{-1} \mathbf{a}_{ij}$  corresponds to a chain from node i to node j in the basis tree. Note that the coefficients of  $\mathbf{y}_{ij}$  actually reorient the chain into a path. Then,  $-\mathbf{B}_k^{-1} \mathbf{a}_{ij}$  corresponds to a chain from j to i in the rooted spanning tree for commodity k. Each coefficient in  $-\mathbf{B}_k^{-1}\mathbf{a}_{ij}$  corresponds to a basic variable in  $\mathbf{B}_k$ . Now,  $\mathbf{E}'_k$  is an  $n \times m$  matrix with its columns being unit vectors in  $\mathbb{R}^n$  that identify the basic variables in  $\mathbf{B}_k$ . Thus,  $-\mathbf{E}'_k \mathbf{B}_k^{-1} \mathbf{a}_{ij}$  simply expands the *m*-vector  $-\mathbf{B}_k^{-1}\mathbf{a}_{ij}$  to an *n*-vector by assigning zero coefficients corresponding to all nonbasic arcs of commodity k. Hence,  $-\mathbf{E}'_k \mathbf{B}_k^{-1} \mathbf{a}_{ij}$  is an *n*-vector corresponding to the chain from node *j* to node *i* in the rooted spanning tree for commodity k. Finally,  $\mathbf{e}_{ij} - \mathbf{E}'_k \mathbf{B}_k^{-1} \mathbf{a}_{ij}$  corresponds to the unique cycle formed when the arc (i, j) is added to the basis tree (and the basic arcs are properly oriented). Thus, knowing **B**, it is easy to form  $\mathbf{E}'' - \mathbf{E}'\mathbf{B}^{-1}\mathbf{D}$ .

The important conclusion is the following:

#### Theorem 12.3

A transformed basis matrix for the multicommodity minimal-cost flow problem corresponds to a rooted spanning tree for each commodity plus a set of cycles and slack arcs.

Once  $[\mathbf{E}'' - \mathbf{E}'\mathbf{B}^{-1}\mathbf{D}, \mathbf{E}]$  is formed as described earlier, we can solve for  $\mathbf{x}'_D$  and  $\mathbf{s}'_B$ . With the vector

$$\begin{bmatrix} \mathbf{x}'_F \\ \mathbf{x}'_D \\ \mathbf{s}'_B \end{bmatrix}$$

now known, we can solve for the basic variables  $\mathbf{x}_F$ ,  $\mathbf{x}_D$ , and  $\mathbf{s}_B$  from Equation (12.5). In Exercise 12.61 we ask the reader to develop a systematic procedure for computing the dual variables, updating the column of the entering variable, and the basis inverse. This coupled with the foregoing procedure for computing the basic variables, represents a direct application of the simplex method for solving multicommodity flow problems.

## An Example of a Basis Matrix for the Multicommodity Minimal-Cost Flow Problem

Consider the multicommodity minimal-cost flow problem of Figure 12.10 without the upper bound constraints on the individual commodities. Recall that the constraint matrix is shown in Figure 12.11.

Suppose that we select the basis submatrix (the reader is asked to verify that this is a basis submatrix) indicated in Figure 12.16.

Applying the transformation of Equation (12.5), we get the matrix

_	<i>x</i> ₁₁₂	<i>x</i> ₁₂₃	<i>x</i> ₁₃₄	<i>x</i> ₁₄₁	$x_{l}$	<i>x</i> ₂₁₂	<i>x</i> ₂₃₄	<i>x</i> ₂₄₁	<i>x</i> ₂₄₂	<i>x</i> ₂	s ₁₂	s ₃₄	s ₄₂
	1	0	0	0	0	1	0	0	0	0	1	0	0
	0	1	0	0	0	0	0	0	0	0	0	0	0
	0	0	1	0	0	0	1	0	0	0	0	1	0
	0	0	0	1	0	0	0	1	0	0	0	0	0
	0	0	0	0	0	0	0	0	1	0	0	0	1
	1	0	0	-1	0	0	0	0	0	0	0	0	0
	-1	1	0	0	0	0	0	0	0	0	0	0	0
	0	-1	1	0	0	0	0	0	0	0	0	0	0
	0	0	-1	1	1	0	0	0	0	0	0	0	0
ſ	0	0	0	0	0	1	0	-1	0	0	0	0	0
	0	0	0	0	0	-1	0	0	-1	0	0	0	0
	0	0	0	0	0	0	1	0	0	0	0	0	0
1	0	0	0	0	0	0	-1	1	1	1	0	0	0

#### Figure 12.16. A basis submatrix.

<b>E</b> ' ₁	$\mathbf{E}_2'$	$E_1'' - E_1'B_1^{-1}D_1$	$\frac{\mathbf{E}_{2}''-\mathbf{E}_{2}'\mathbf{B}_{2}^{-1}\mathbf{D}_{2}}{0}$	E	
<b>B</b> ₁	0	0	0	0	. (12.6)
0	$\mathbf{B}_2$	0	0	0	

Here, **B**₁ consists of  $x_{112}$ ,  $x_{123}$ ,  $x_{134}$ , and  $x_1$ , whereas **B**₂ consists of  $x_{234}$ ,  $x_{241}$ ,  $x_{242}$ , and  $x_2$ . These two rooted spanning trees are illustrated in Figure 12.17. In addition **D**₁ and **D**₂ are represented by  $x_{141}$  and  $x_{212}$  and correspond to the cycles of Figure 12.17.

Examining Figure 12.17, we see that

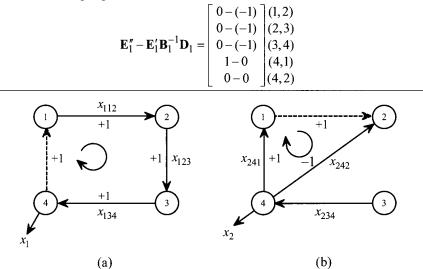


Figure 12.17. Graphical illustration of the basis matrix: (a) Commodity 1 sub-basis. (b) Commodity 2 sub-basis.

$x'_{112}$	$x'_{123}$	<i>x</i> ₁₃₄	$x'_1$	x' ₂₃₄	<i>x</i> ′ ₂₄₁	<i>x</i> ′242	$x'_2$	x' 141	x'_{212}	s ₁₂	s 34	<i>s</i> ₄₂
1	0	0	0	0	0	0	0	1	1	1	0	0
0	1	0	0	0	0	0	0	1	0	0	0	0
0	0	1	0	1	0	0	0	1	0	0	1	0
0	0	0	0	0	1	0	0	1	1	0	0	0
0	0	0	0	0	0	1	0	0	-1	0	0	1
1	0	0	0	0	0	0	0	0	0	0	0	0
-1	1	0	0	0	0	0	0	0	0	0	0	0
0	-1	1	0	0	0	0	0	0	0	0	0	0
0	0	-1	1	0	0	0	0	0	0	0	0	0
0	0	0	0	0	-1	0	0	0	0	0	0	0
0	0	0	0	0	0	-1	0	0	0	0	0	0
0	0	0	0	1	0	0	0	0	0	0	0	0
0	0	0	0	-1	1	1	1	0	0	0	0	0

Figure 12.18. The transformed basis submatrix.

$$\mathbf{E}_{2}'' - \mathbf{E}_{2}'\mathbf{B}_{2}^{-1}\mathbf{D}_{2} = \begin{bmatrix} 1-0\\ 0-0\\ 0-0\\ 0-(-1)\\ 0-(+1) \end{bmatrix} \begin{pmatrix} (1,2)\\ (2,3)\\ (3,4)\\ (4,1)\\ (4,2). \end{bmatrix}$$

Substituting this information into the transformed basis submatrix of matrix (12.6), we get the basis representation shown in Figure 12.18.

## **12.6 SYNTHESIS OF MULTITERMINAL FLOW NETWORKS**

The network flow problems considered thus far have been *network analysis* problems, in which a certain network is given and we are then required to determine some specified characteristic of this network. In contrast, the problem studied in this section is one of *network synthesis* or *network design*. Here, a certain required characteristic of the network is specified, and we have to synthesize or design a least cost network that satisfies the stated requirements.

More specifically, the particular problem analyzed here is as follows, and arises in the design of communication networks. Suppose that we are to construct some *undirected network* on a specified set of nodes 1,..., m. This network can be designed by constructing links between node pairs i and j in some arc set  $\mathcal{N}$ . This set may or may not be totally dense, but we assume that if

all the potential arcs in  $\sqrt{}$  are constructed, then the resulting network will be connected. In addition to selecting the arcs from  $\sqrt{}$ , we have the freedom of designing the capacities of these arcs. If arc (i, j) is constructed with capacity  $u_{ij}$ , then a corresponding cost of  $c_{ij} \ge 0$  per unit capacity will be incurred.

The constructed network must independently sustain a certain maximal flow requirement  $r_{ij} \ge 0$  between each pair of nodes or terminals *i* and *j* (hence, the name of this problem). Note that the requirements  $r_{ij}$  are specified between each pair of nodes *i* and *j*, and not only for  $(i, j) \in \mathcal{N}$ . The problem may be mathematically stated as follows, where  $f_{ij}$  denotes the maximum flow between node pair *i* and *j* and is, of course, a function of the constructed network.

Minimize 
$$\{\sum_{(i,j)\in \mathcal{N}} c_{ij}u_{ij} : f_{ij} \ge r_{ij} \text{ for each } i = 1,..., m-1, j = i+1,..., m, \}$$

and  $u_{ij} \ge 0$  for  $(i, j) \in \mathcal{N}$ .

Before proceeding to solve this problem, there are two manipulations that we need to perform. First, we do not need all the m(m-1)/2 structural constraints in this problem. Intuitively, it should be evident that if the maximal flow requirements are satisfied for certain key node pairs, then the other flow requirements ought to be also automatically satisfied. In fact, these key node pairs turn out to be associated with a certain tree  $T_r$  known as the *dominant* requirement tree. Only the particular node pairs associated with the (m-1) arcs in  $T_r$  need to have their flow requirement constraints explicitly represented. The second manipulation involves the representation of the constraints themselves. The quantities  $f_{ij}$  are functions of the variables  $u_{ij}$ . This translation must be made in order for us to be able to solve the problem mathematically. Note that this is readily done using the maximal flow-minimal cut theorem. Namely, for any node pair (i, j),  $f_{ij} \ge r_{ij}$  if and only if the capacity of each cut separating nodes i and j exceeds  $r_{ij}$  (why?). (Note that since the network is undirected, we deal with the cut here, and there is no forward or reverse cut in this context.) Let  $k = 1, ..., K_{ij}$  index the possible cuts separating nodes i and j. For each such  $k \in$  $K_{ii}$ , define a column vector  $\mathbf{a}_{iik}$  having  $|\mathcal{A}|$  components, one corresponding to each arc in  $\mathcal{A}$ , with the component corresponding to arc (p, q) being 1 if this arc belongs to the cut and zero otherwise. Then, for any node pair (i, j), we may replace  $f_{ij} \ge r_{ij}$  by the constraints

$$(\mathbf{a}_{ijk})^{T}\mathbf{u} \geq r_{ij}$$
 for  $k = 1, ..., K_{ij}$ ,

where **u** is the vector  $(u_{ij}, (i, j) \in \mathcal{N})$ . Before we consider the first manipulation, let us introduce an example problem.

#### An Example for the Synthesis Problem

Consider the potential network shown in Figure 12.19a, where m = 5,  $|. \mathcal{V}| = 6$  with the permissible arcs as shown, and the corresponding costs  $c_{ij}$  per unit capacity as indicated against the arcs. Additionally, the requirements  $r_{ij}$  are as follows:

$$r_{12} = 3$$
,  $r_{13} = 5$ ,  $r_{14} = 3$ ,  $r_{15} = 2$ ,  $r_{23} = 6$ ,  
 $r_{24} = 7$ ,  $r_{25} = 5$ ,  $r_{34} = 8$ ,  $r_{35} = 1$ ,  $r_{45} = 12$ .

#### Dominant Requirement Tree $T_r$

To define the dominant requirement tree  $T_r$ , construct a complete graph  $G_r$  on the node set 1,..., *m*, with the (undirected) arc between each node pair *i* and *j* having a weight equal to the requirement  $r_{ij}$ . Then,  $T_r$  is defined as the *maximum* spanning tree for  $G_r$ , that is, it is a spanning tree for  $G_r$  that has the *maximum* total weight.

The process of constructing  $T_r$  involves a simple one-pass procedure and may be done as follows. Suppose that the "weights"  $r_{ij}$  are sorted from largest to smallest in a list L. (A complete sort is not necessary.) Select arcs for inclusion in  $T_r$  by proceeding in the order of list L. Skip any arc that results in a cycle with respect to the arcs already selected. Stop when (m - 1) arcs have been selected. For the example problem, we would select and skip arcs as follows: select (4, 5), select (3, 4), select (2, 4), skip (2, 3) (why?), skip (2, 5), select (1, 3), and stop. The resulting tree  $T_r$  is shown in Figure 12.19b.

The fact that this "greedy" procedure produces a maximal spanning tree  $T_r$  may be verified as follows. Suppose that the tree  $T^*$  is some maximal spanning tree. We will show that the total weight of  $T^*$  and the constructed tree  $T_r$  are the same. Toward this end, proceed down the list L and find the *first* arc (p, q) that belongs to  $T_r$  but is not in  $T^*$ . Add (p, q) to  $T^*$  and examine the (unique) cycle formed by (p, q) and the chain C connecting p and q in  $T^*$ . Note that  $r_{ij} \ge r_{pq}$  for all  $(i, j) \in C$  since  $T^*$  is maximal. If any  $(i, j) \in C$  satisfies  $r_{ij} > r_{pq}$ , then  $(i, j) \in T_r$ . If not, then because (i, j) appears before (p, q) in L and it was not selected for inclusion in  $T_r$ , it must have formed a cycle with the arcs selected for  $T_r$  before (i, j). But all such arcs are also in  $T^*$  by the definition of (p, q). Hence, we have a contradiction (why?). But all the arcs in C cannot also be in  $T_r$  since  $(p, q) \in T_r$ . Hence, there exists an arc  $(s, t) \in C$ ,  $(s, t) \notin T_r$ , such

that  $r_{st} = r_{pq}$  (why?). Now, add (p, q) to  $T^*$  and remove (s, t) from  $T^*$ . The resulting tree  $T^*_{new}$  is still maximal. However, the number of arcs in  $T_r$  that are not in  $T^*_{new}$  is one less than the same number with respect to the previous tree  $T^*$ . Continuing in this fashion, we will ultimately obtain a maximal spanning tree  $T^*$  that coincides with  $T_r$ .

The claim with respect to  $T_r$  is that if we satisfy  $f_{ij} \ge r_{ij}$  for all  $(i, j) \in T_r$ , then we will automatically satisfy  $f_{ij} \ge r_{ij}$  for all i = 1, ..., m - 1, j = i + 1, ..., m. To see this, suppose that for a constructed network, we have satisfied  $f_{ij} \ge r_{ij}$  for all  $(i, j) \in T_r$ , and consider any  $(p, q) \notin T_r$ . Examine the chain C connecting nodes p and q in  $T_r$ . Then, we have  $r_{pq} \le \min \{r_{ij} : (i, j) \in C\}$  since  $T_r$  is maximal. But  $f_{ij} \ge r_{ij}$  for all  $(i, j) \in C$  since C is a chain in  $T_r$ . Hence,  $r_{pq} \le \min \{f_{ij}: (i, j) \in C\}$ . In the constructed network,  $f_{pq}$  equals the capacity  $u[X, \overline{X}]$  of some cut  $[X, \overline{X}]$  separating p and q. However,  $[X, \overline{X}]$  is also a cut for some node pair s and t with  $(s, t) \in C$  (why?). (The node s may be p or the node t may be q.) Consequently, using the maximal flow-minimal cut theorem, we have that

$$f_{pq} = u[X, \overline{X}] \ge f_{st} \ge \min\{f_{ij} : (i, j) \in C\} \ge r_{pq}.$$

This establishes the required result.

#### Column–Generation Algorithm for the Synthesis Problem

Using the foregoing two manipulations and denoting the vector of cost coefficients  $(c_{ij}, (i, j) \in \mathcal{N})$  as **c**, we can formulate the *multiterminal network design* problem as follows:

P: Minimize **cu** subject to  $(\mathbf{a}_{ijk})^t \mathbf{u} \ge r_{ij}$  for  $k = 1, ..., K_{ij}$ , for each  $(i, j) \in T_r$  $\mathbf{u} \ge \mathbf{0}$ .

Denoting by  $\mathbf{w} = (w_{ijk}, k = 1, ..., K_{ij}, (i, j) \in T_r)$  the dual variables associated with the structural constraints, we may write the dual to this problem as follows:

D: Maximize 
$$\sum_{\substack{(i,j)\in T_r}} \sum_{k=1}^{K_{ij}} r_{ij} w_{ijk}$$
  
subject to 
$$\sum_{\substack{(i,j)\in T_r}} \sum_{k=1}^{K_{ij}} (\mathbf{a}_{ijk}) w_{ijk} \le \mathbf{c}$$
(12.7)  
$$\mathbf{w} \ge \mathbf{0}.$$

Observe that similar to the Dantzig–Wolfe master problem of Chapter 7, this problem has several columns that are not all worthwhile enumerating explicitly. Hence, we adopt a column generation procedure in the context of a revised simplex algorithm. Because  $\mathbf{c} \ge \mathbf{0}$ , we commence with all slacks as basic in the starting basic feasible solution. Note that the corresponding complementary dual variables  $\overline{\mathbf{u}}$  associated with the constraints in Equation (12.7) are all zeros. At any stage, given a basic feasible solution to D with a simplex multiplier vector  $\overline{\mathbf{u}}$ , we need to price out the nonbasic variables. For the variable  $w_{ijk}$ , the reduced

cost " $c_{ijk} - z_{ijk}$ " is given by  $r_{ij} - (\mathbf{a}_{ijk})^t \mathbf{\overline{u}}$ . Because we are interested in finding the variable having the largest reduced cost, we examine the problem:

$$\underset{k=1,...,K_{ij}}{\operatorname{Maximize}} \left\{ r_{ij} - (\mathbf{a}_{ijk})^{t} \,\overline{\mathbf{u}} \right\} = r_{ij} - \underset{k=1,...,K_{ij}}{\operatorname{minimum}} \left( \mathbf{a}_{ijk} \right)^{t} \overline{\mathbf{u}}$$
(12.8)

for each  $(i, j) \in T_r$ . Observe that this problem essentially seeks the minimum capacity cut separating *i* and *j* with respect to the capacity vector  $\overline{\mathbf{u}}$  (why?). Hence, this is equivalent to solving the maximal flow problem between nodes *i* and *j* on the current network using capacities  $\overline{\mathbf{u}}$  and determining the corresponding quantity  $f_{ij}$ . If  $f_{ij} \ge r_{ij}$ , that is, if the associated minimal cut gives a nonpositive value in Equation (12.8) for all  $(i, j) \in T_r$ , then we are optimal. Otherwise, we may select the variable  $w_{ijk}$  that yields the most positive reduced cost in Equation (12.8) to enter the basis, pivot, and repeat.

#### Summary of the Column–Generation Algorithm

#### **INITIALIZATION**

Construct a revised-simplex tableau for Problem D associated with the starting basic feasible solution having all the slack variables **s**, say, as basic. Hence,  $\mathbf{B}^{-1} = \mathbf{I}$  is the basis inverse of size  $| \mathcal{N} | \times | \mathcal{N} |$ , the right-hand-side is **c**, and the dual variable vector  $\overline{\mathbf{u}}$  is zero.

# MAIN STEP

If any  $\overline{u}_{ij} < 0$ , then the corresponding slack  $s_{ij}$  is a candidate to enter the basis. Generate its updated simplex column and pivot it into the basis. Otherwise, if  $\overline{u}_{ij} \ge 0$  for all (i, j), examine the (constructed) network with capacity vector  $\overline{\mathbf{u}}$  and find the maximal flow  $f_{ij}$  between each pair of nodes  $(i, j) \in T_r$ . If  $f_{ij} \ge r_{ij}$  for all  $(i, j) \in T_r$ , then stop;  $\overline{\mathbf{u}}$  is an optimal set of capacities. Otherwise, select the most violated constraint, say for  $(p, q) \in T_r$ , and using the associated minimal cut k, generate the column  $\mathbf{a}_{pqk}$  for the variable  $w_{pqk}$ . From Equation (12.8), the value " $z_{pqk} - c_{pqk}$ " =  $f_{pq} - r_{pq} < 0$ . Update the column  $\mathbf{a}_{pqk}$  (by premultiplying with  $\mathbf{B}^{-1}$ ), and perform the usual simplex pivot. Repeat the main step.

Note that since this is a simplex based procedure, it is finitely convergent provided that some appropriate cycling prevention rule such as the lexicographic method is employed (see Chapter 5).

#### **Illustrative Example**

For the example of Figure 12.19, observe that the Problem D in Equation (12.7) is of the following form:

Maximize

$$\sum_{k} 5w_{13k} + \sum_{k} 7w_{24k} + \sum_{k} 8w_{34k} + \sum_{k} 12w_{45k}$$

subject to

$$\sum_{k} (\mathbf{a}_{13k}) w_{13k} + \sum_{k} (\mathbf{a}_{24k}) w_{24k} + \sum_{k} (\mathbf{a}_{34k}) w_{34k} + \sum_{k} (\mathbf{a}_{45k}) w_{45k} \le \begin{bmatrix} c_{12} \\ c_{13} \\ c_{23} \\ c_{24} \\ c_{35} \\ c_{45} \end{bmatrix} = \begin{bmatrix} 2 \\ 3 \\ 2 \\ 4 \\ 3 \\ 2 \end{bmatrix}$$

 $\mathbf{w} \geq \mathbf{0}$ .

#### **Iteration 1**

 $\mathbf{B}^{-1} = \mathbf{I}, \mathbf{\overline{u}} = \mathbf{0}, \mathbf{B}^{-1}\mathbf{c} = \mathbf{c}$ . The maximal flows  $f_{ij} = 0$  for all  $(i, j) \in T_r$ , and so the constraint  $f_{45} \ge 12$  is most violated. Arbitrarily select the minimal cut  $[X, \overline{X}]$  with  $X = \{4\}, \overline{X} = \{1, 2, 3, 5\}$ . The corresponding column  $\mathbf{a}_{45k} \equiv \mathbf{a}_{451}$  is  $(0, 0, 0, 1, 0, 1)^t$ , where the ones are in the positions corresponding to arcs (2, 4) and (4, 5). The pivot results in  $s_{45}$  leaving the basis. The updated revised simplex tableau is as follows:

		RHS	w ₄₅₁
ſ	0	0	-12
s ₁₂		2	0
S13		3	0
\$23	I	2	0
s ₂₄		4	1
\$35		3	<u>0</u>
s ₁₂ s ₁₃ s ₂₃ s ₂₄ s ₃₅ s ₄₅		2	

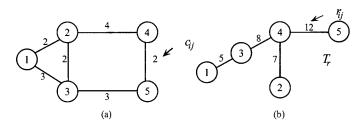


Figure 12.19. Potential network and  $T_r$  for the example problem: (a) Network. (b) Tree  $T_r$ .

							RHS	^w 341
	0	0	0	0	0	12	24	$-8$ $z_{341} - c_{341}$
<i>s</i> ₁₂	1	0	0	0	0	0	2	
<i>s</i> ₁₃	0	1	0	0	0	0	3	1
s ₂₃	0	0	1	0	0	0	2	$0   \mathbf{B}^{-1} \mathbf{a}_{341}$
w ₂₄	0	0	0	1	0	-1	2	
\$35	0	0	0	0	1	0	3	Ĭ
w451	0	0	0	0	0	1	2	

## **Iteration 2**

Now,  $\overline{u}_{45} = 12$ , and  $\overline{u}_{ij} = 0$ , otherwise. We find that  $f_{45} = 12$  and  $f_{ij} = 0$ , otherwise, for  $(i, j) \in T_r$ . Hence,  $f_{34} = 0 < 8$  is most violated. A minimal cut  $[X, \overline{X}]$  has  $X = \{2, 3\}$  and  $\overline{X} = \{1, 4, 5\}$ , for example. The corresponding column for  $w_{341}$  is  $\mathbf{a}_{341} = (1, 1, 0, 1, 1, 0)^t$  and its updated version is shown with the foregoing tableau. The simplex pivot results in  $s_{24}$  leaving the basis (using the lexicographic rule to break ties). This results in the following revised simplex tableau:

							RHS
	0	0	0	8	0	4	40
s ₁₂	1	0	0	-1	0	1	0
<i>s</i> ₁₃	0	1	0	-1	0	1	1
s ₂₃	0	0	1	0	0	0	2
w ₃₄₁	0	0	0	1	0	-1	2
\$35	0	0	0	-1	1	1	1
w451	0	0	0	0	0	1	2

Note that currently,  $\overline{u}_{24} = 8$ ,  $\overline{u}_{45} = 4$ , and  $\overline{u}_{ij} = 0$ , otherwise. This gives  $f_{13} = 0$ ,  $f_{24} = 8$ ,  $f_{34} = 0$ , and  $f_{45} = 4$  as the maximal flow values. Hence, the constraints  $f_{34} \ge 8$  and  $f_{45} \ge 12$  are both most violated. We can now continue

by generating the appropriate column of  $w_{342}$  or  $w_{452}$ . (Note that a sequential pivot of more than one improving column per iteration is also permissible.) We ask the reader to complete the solution of this example in Exercise 12.63.

# An Efficient Algorithm for a Special Case

We conclude this section by presenting a particularly elegant algorithm for the special case of the foregoing synthesis problem in which all possible links are permissible, that is,  $\mathcal{N} \equiv \{(i, j), i = 1, ..., m - 1, j = i + 1, ..., m\}$ , and also,  $c_{ij} \equiv 1$ 

for all  $(i, j) \in \mathcal{N}$  Hence, we are supposed to design a network having the *minimal total capacity* that will sustain the flow requirements. The procedure for this case is presented below, using the example of Figure 12.19 as an illustration.

# **STEP 1**

First, construct the dominant requirement tree  $T_r$ . This is illustrated in Figure 12.19b.

# **STEP 2**

Decompose  $T_r$  into a "sum" of *uniform requirement trees*. Namely, construct a tree  $T_{r1}$  that is identical to  $T_r$ , but with all arcs having the same weight as the smallest  $r_{ij}$  value for  $(i, j) \in T_r$ . Let this weight be  $\delta$ . Subtract  $\delta$  from all the  $r_{ij}$ -values for  $(i, j) \in T_r$  and drop the arcs in  $T_r$  whose weight has reduced to zero. This results in a forest of two or more trees. Repeat with each proper tree in the resulting forest, creating the uniform requirement trees  $T_{r1}, T_{r2}, ..., T_{rK}$  in the process.

For the tree  $T_r$  of Figure 12.19b, the uniform requirement trees are depicted in Figure 12.20a, where the (uniform) weights in each tree are shown against the arcs. Here, we obtain K = 4 uniform requirement trees.

# **STEP 3**

For each uniform requirement tree  $T_{ri}$ , i = 1,..., K, design a graph  $G_i$  that is an arbitrarily ordered undirected cycle on the nodes in  $T_{ri}$ , with each of the arcs in the cycle having a capacity  $u(G_i)$  equal to one-half the uniform requirement weight of  $T_{ri}$ . Then, an optimal network  $G^*$  is simply a superposition (sum) of the graphs  $G_i$ , i = 1,..., K.

For the example, Figure 12.20b shows the cycle graphs  $G_1, G_2, G_3$ , and  $G_4$ . Figure 12.20c gives their sum  $G^*$ .

In order to show that  $G^*$  is indeed optimal, define  $R_i = \max \{r_{ij}, j \neq i\}$  for i = 1, ..., m. Note that by the construction of  $T_r$ , we have (why?)

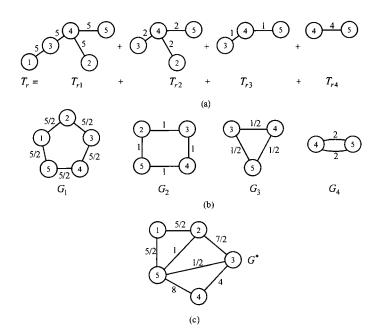


Figure 12.20. Synthesis example for a special case: (a) Decomposition of  $T_r$  into uniform requirement trees. (b) Cycle graphs  $G_i$  corresponding to  $T_{ri}$ , i = 1,..., K = 4. (c) Optimal graph  $G^*$ .

$$R_{i} = \max \{r_{ij}, j \neq i\} = \max _{j:(i,j) \in T_{r}} \{r_{ij}\}.$$
 (12.9)

Hence, for our example, from Figure 12.19b,  $R_1 = 5$ ,  $R_2 = 7$ ,  $R_3 = \max \{5, 8\} = 8$ ,  $R_4 = \max \{7, 8, 12\} = 12$ , and  $R_5 = 12$ .

Consider any graph G having arc capacities  $u_{ij}$  that is feasible to the synthesis problem. Clearly, by feasibility, the sum of the capacities of the arcs incident at each node *i* must be at least  $R_i$ . Hence, the total cost for G satisfies

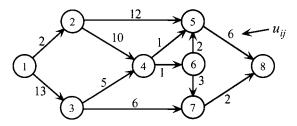
$$\mathbf{cu} = \frac{1}{2} \sum_{i=1}^{m} \sum_{j=1}^{m} u_{ij} \ge \frac{1}{2} \sum_{i=1}^{m} R_i.$$
(12.10)

Observe that the constructed graph  $G^*$  is feasible, since by the construction of the cycle graphs, we have  $f_{ij} \ge r_{ij}$  for all  $(i, j) \in T_r$ , (actually these hold as equalities), and so,  $f_{ij} \ge r_{ij}$  for all i = 1, ..., m - 1, j = i + 1, ..., m (why?). Moreover, the sum of the capacities of the arcs incident at any node p in  $G^*$ equals the sum of the uniform flows on the trees  $T_{ri}$  that contain node p. By the construction of the uniform requirement trees, the latter quantity equals the maximum value of  $r_{pj}$  over all j such that  $(p, j) \in T_r$ . From Equation (12.9), this is precisely  $R_p$ . Hence, following Equation (12.10), the total cost for  $G^*$  equals  $1/2\sum_{p=1}^m R_p$  which, from Equation (12.10), establishes the optimality of  $G^*$ .

Note that the flexibility in the algorithm admits several alternative optimal networks. Hence, it is pertinent to consider optimizing a secondary objective over all alternative optimal solutions to the present problem. Exercise 12.65 presents a procedure for determining an optimal (minimal total capacity) network that is flow dominant, that is, it admits a maximal flow between *any* node pair that is at least as great as the value obtainable via *any other optimal network*.

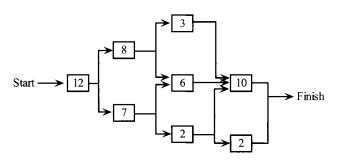
## EXERCISES

**[12.1]** Find the maximal flow from node 1 to node 8 in the following network. Identify the associated minimal cut.

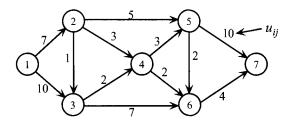


[12.2] Consider the production process shown below that indicates the various paths that a product can take on its way to assembly through a plant. The number in each box represents the upper limit on items per hour that can be processed at the station.

- a. What is the maximal number of parts per hour that the plant can handle?
- b. Which operations should you try to improve?



**[12.3]** Find the maximal flow from node 1 to node 7 in the following network. Identify the associated minimal cut.



[12.4] Discuss the economic meaning of the dual variables in the maximal flow problem. Interpret both the  $w_i$  – and the  $h_{ij}$  –variables.

[12.5] Two paths are said to be *arc disjoint* if they contain no common arcs. Prove that the maximal number of arc disjoint paths from node 1 to node m in a network is equal to the minimal number of arcs that must be deleted in order to separate node 1 from node m.

**[12.6]** In a command and control communications network a commander is located at one node and his subordinate at another node. Associated with each link in the network is an effort  $u_{ij}$  required to eliminate that link from the network.

- a. Present a mathematical model that could be used to find the minimal effort to block all communications from the commander to his sub-ordinate.
- b. Indicate how the problem can be solved by a special algorithm.

[12.7] Consider the maximal flow problem in which the variables are restricted as  $-\infty < \ell_{ij} \le x_{ij} \le u_{ij} < \infty$ . Write the dual to this problem. Based on this answer, define the capacity of a cut so that the maximal flow-minimal cut theorem holds in this case, assuming feasibility. (*Hint*: See Equation (12.2).)

**[12.8]** Show that any basic feasible solution to the dual of the maximal flow problem (with node 1 taken as the root node) corresponds to a certain cut with the dual objective value equal to the capacity of the cut. Use this along with Lemma 12.1 to establish the maximal flow-minimal cut theorem.

**[12.9]** Show that we have a basic feasible solution to the maximal flow problem if there exist no cycles in the set  $E = \{(i, j) : 0 < x_{ij} < u_{ij}\}$ . In this case, show how the basic variables and the simplex tableau can be obtained at any iteration of the maximal flow algorithm. Furthermore, show that the following procedure will maintain basic feasible solutions in the maximal flow algorithm.

- Step 1. At each iteration, begin with *E* as defined earlier.
- Step 2. Try to find a path from node 1 to node m in G' associated only with arcs in E.
- Step 3. If no path is available from Step 2, then add one arc in G' not associated with arcs in E to the set E if it permits the labeling of a new node. With this new arc in E, return to Step 2.

**[12.10]** What simplifications would result if the network simplex method (of Chapter 9) is used to solve the maximal flow problem? Give all details.

**[12.11]** Indicate how lower bounds on flows can be handled in the maximal flow algorithm. (*Hint*: Apply a Phase 1 procedure as follows. From G construct G' by: (1) All nodes in G are in G'. (2) In addition G' contains two new nodes m + 1 and m + 2. (3) All arcs in G are in G'. (4)  $\ell'_{ij} = 0$ ,  $u'_{ij} = u_{ij} - \ell_{ij}$ . (5) If  $\ell_{ij} > 0$ , then place arc (i, m + 2) in G' with  $u'_{i,m+2} = \ell_{ij}$  and  $\ell'_{i,m+2} = 0$ ; place arc (m + 1, j) in G' with  $u'_{m+1,j} = \ell_{ij}$  and  $\ell'_{m+1,j} = 0$ . (6) Solve for the maximal flow from node m + 1 to node m + 2 in G'. (7) If at optimality all arcs out of node m + 1 are saturated (that is,  $x'_{ij} = u'_{ij}$ ), then a feasible flow exists in G and  $x_{ij} = x'_{ij} + \ell_{ij}$ ; otherwise, no feasible solution exists.)

[12.12] Develop a dual simplex method for the maximal flow problem.

[12.13] Consider the following procedure for reducing the size of a network while finding the maximal flow from node 1 to node *m*. (Assume  $\ell_{ij} = 0$  and

 $u_{ij} > 0$  for all (i, j).)

- Step 1. Remove all arcs entering node 1 (the source) and leaving node *m* (the sink).
- Step 2. Discard any node that has no arcs incident to it.
- Step 3. Discard any node, except node 1, that only has arcs leaving it. Also discard these arcs.
- Step 4. Discard any node, except node m, that only has arcs entering it. Also discard these arcs.

Repeat Steps 2, 3, and 4 until no change results. If node 1 or m is discarded, stop; the maximum flow is zero. Otherwise, use the maximum flow algorithm.

- a. Show that the maximal flow in the resulting network is the same as in the original network.
- b. Is it true that there is a path from node 1 to every node in the resulting network (assuming that node 1 has not been discarded)? If not, then what additional operation is required to ensure this?

[12.14] How can node capacities be handled in the maximal flow algorithm?

[12.15] Suggest a scheme for selecting which node to label next in the "labeling algorithm" for the maximal flow problem so that at each iteration a maximal flow augmenting path is determined. Comment on the relative computational advantage of using such a scheme.

**[12.16]** Exhibit in detail how the labeling algorithm for the maximal flow problem is equivalent to an application of the out-of-kilter algorithm, in which several primal phases are performed and the first dual phase adjusts the dual multipliers and terminates. Is this always the case when using the out-of-kilter algorithm for any general problem with only one initial out-of-kilter arc?

[12.17] Consider the problem of finding the minimum number of lines to cover all zeros in the assignment algorithm (refer to Section 10.7). Show that the maximal flow algorithm can be used to accomplish this task. (*Hint*: Given the reduced assignment matrix, construct a maximal flow network G as follows. Let nodes 1,..., n represent the n rows of the assignment matrix and nodes n + 1,...,2n represent the n columns of the assignment matrix. If the *ij*th entry in the reduced matrix is zero, draw an arc from node *i* to node n + j with  $u_{i,n+j} = \infty$ . Add two additional nodes 2n + 1 and 2n + 2. Add an arc (2n + 1, i) with  $u_{2n+1,i}$ = 1 for i = 1,..., n and an arc (n + i, 2n + 2) with  $u_{n+i,2n+2} = 1$  for i = 1,..., n. Solve for the maximal flow from node 2n + 1 to node 2n + 2 in G. The value of the maximal flow is equal to the minimum number of lines to cover all zeros in the reduced matrix. To find which lines to use, consider the sets X and  $\overline{X}$  when the maximal flow algorithm stops. If (2n + 1, i) is in  $(X, \overline{X})$ , draw a line through row *i*. If (n + i, 2n + 2) is in  $(X, \overline{X})$  draw a line through column *i*. It still must be shown that this procedure works.)

**[12.18]** Apply the procedure of the previous problem to find the minimum number of lines to cover all zeros in the following reduced assignment matrix.

	1	2	3	4
1	2	0	3	0
2	0	5	0	2
3	1	3	2	0
4	2	0	4	1

**[12.19]** In this chapter we have provided the node-arc formulation for the maximal flow problem. Consider an *arc-path formulation* as follows. Let j = 1, ..., t be an enumeration of all the paths from node 1 to node *m* in the network. Number the arcs from 1 to *n* and let

$$p_{ij} = \begin{cases} 1 & \text{if arc } i \text{ is in path } j \\ 0 & \text{otherwise.} \end{cases}$$

The arc-path formulation for the maximal flow problem is given as follows:

Maximize 
$$\sum_{j=1}^{t} x_j$$
  
subject to 
$$\sum_{j=1}^{t} p_{ij} x_j \le u_i, \quad i = 1, ..., n$$
  
$$x_j \ge 0, \qquad j = 1, ..., t,$$

where  $x_i$  represents the flow on path *j*.

- a. Give the complete arc-path formulation for the maximal flow problem of Figure 12.1.
- b. Solve the linear program of Part (a).

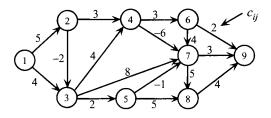
**[12.20]** Consider the arc-path formulation for the maximal flow problem as given in Exercise 12.19. Suppose that we do not enumerate any paths to begin with but, decide to apply the revised simplex method with all slack variables in the starting basic feasible solution. At any iteration of the revised simlex method let  $\mathbf{w}$  be the dual vector.

- a. What is the simplex entry criterion for (i) a slack variable and (ii) a path variable?
- b. Show that there is an easy method to test the simplex entry criterion for path variables using the shortest path algorithm.
- c. If you always first enter slacks until no more slacks are eligible to enter, show that you may use the shortest path algorithm for nonnegative costs to test the entry criterion for path variables.
- d. Describe the complete steps of the revised simplex method thus obtained.
- e. Apply the revised simplex method developed in this exercise to the maximal flow problem in Figure 12.1.
- [12.21] a. Give the dual of the arc-path formulation for the maximal flow problem as stated in Exercise 12.19.
  - b. If we add the restriction that the dual variables must be 0 or 1, what interpretation can you give the dual problem?
  - c. Interpret the dual solution obtained in Part (e) of Exercise 12.20.

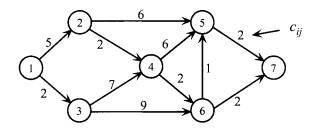
**[12.22]** Referring to Exercise 12.19, is the constraint matrix for the arc-path formulation of a maximal flow problem always unimodular? Prove or give a counterexample.

[12.23] Modify the maximal flow algorithm to handle undirected arcs.

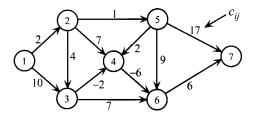
**[12.24]** Find the shortest path from node 1 to every other node in the following network. Identify the shortest path tree obtained.



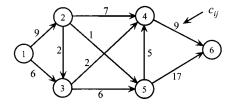
**[12.25]** Find the shortest path from node 1 to all nodes for the following network using Dijkstra's algorithm as well as using the PSP algorithm. Identify the shortest path tree obtained.



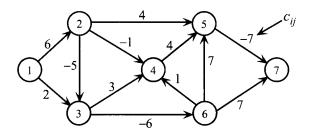
**[12.26]** Modify the shortest path algorithm for problems having mixed-sign costs to find the shortest path from every node to node *m*. Illustrate by finding a shortest path from every node to node 7 in the following network:



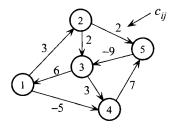
**[12.27]** Find the shortest path from every node to node 6 in the following network. Identify the shortest path tree obtained. (*Hint*: Apply the shortest path algorithm with nonnegative costs in reverse.)



**[12.28]** Find the shortest path from node 1 to all the nodes in the following network. Use the algorithms of both Sections 12.2 and 12.3. Identify the shortest path tree obtained.



- [12.29] a. Apply the shortest path procedure to find the shortest path from node 1 to node 5 in the following network.
  - b. What is the difficulty in Part (a)?
  - c. Solve the problem by the network simplex method of Chapter 9. Compare with the result in Part (a).



**[12.30]** Suppose that you are to find the shortest simple path from node 1 to node *m* in a network that may contain negative cost circuits. Furthermore, suppose that you have obtained an optimal solution to the minimum cost flow problem on this network after designating  $b_1 = 1$ ,  $b_m = -1$ , and  $b_i = 0$  otherwise, and setting bounds  $0 \le x_{ij} \le 1$  on all the arcs (i, j) in the problem. How would

you identify the simple path from 1 to m that has a flow of one unit in this solution? Why is this not necessarily the shortest simple path from 1 to m? Provide a mathematical formulation of the problem of determining a shortest simple path.

[12.31] Consider the problem of determining the shortest path from node 1 to node m in a directed network having no negative cost circuit. How can you formulate and solve this as an assignment problem? (*Hint*: Think of a path in terms of assigning to each node the next node to visit. This ensures that any feasible assignment solution generates a path from 1 to m.)

- [12.32] a. Show how the shortest path algorithm can be used to find the longest path from node 1 to node *m* in a network.
  - b. When finding the longest path, what assumption must be made to solve this problem in polynomial-time?
  - c. Use the results of Part (a) to devise direct algorithms for the longest path problem under the assumption of Part (b).

**[12.33]** In any project there are usually a set of activities that constitute the relationships specifying which activities must be completed before a given activity can start. *Project management* is concerned with the scheduling and control of activities in such a way that the project can be completed as soon as possible after its start. The *critical path* is a sequence of activities that limits the early completion time of the project. (It is generally activities on the critical path that project managers watch closely.)

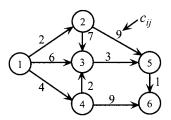
Consider the following activities with indicated completion times and precedence relationships:

	COMPLETION	
ACTIVITY	TIME (DAYS)	PREDECESSORS
A	4	—
В	7	—
С	2	D, E
D	7	A, B
Е	9	B, F
F	7	А
G	4	B, C, F

Find the critical path for this project and the associated project time.

(*Hint*: Draw an arc with its own beginning and ending nodes for each activity with the arc cost equal to the completion time of the activity. If activity Q must precede activity R, then draw an arc from the ending node of activity Q to the beginning node of activity R with zero cost on the arc. Provide a starting node to precede all activities and a finishing node to succeed all activities. In the network thus obtained, the longest path (why not shortest path?) will be the critical path.)

[12.34] Find both the shortest path and the longest path from node 1 to node 6 in the following network:



**[12.35]** For the label–correcting shortest path algorithm of Sections 12.2 and 12.3, does every label–correction step correspond precisely with some primal simplex iteration? If not, what additional modification is required to the shortest path algorithm to make this correspondence precise?

**[12.36]** Show that at optimality of the shortest path problem,  $w_i - w_m$  represents a lower bound on the cost of the shortest path from node *i* to node *m* for each *i*.

- [12.37] a. How can the shortest path algorithm be used to obtain a starting (not necessarily feasible) solution when the out-of-kilter algorithm is applied to a minimal-cost network flow problem with nonzero right-hand-side values?
  - b. Is there any advantage to doing this?

**[12.38]** Because Dijkstra's shortest path algorithm for nonnegative costs is extremely efficient, it would be highly desirable to be able to convert a network having some negative cost arcs to an equivalent network with nonnegative costs.

Consider the following procedure for accomplishing this in a network G having m nodes.

# **INITIALIZATION STEP**

Let t = 1 (*t* is the iteration counter).

# MAIN STEP

- 1. Let i = 1.
- 2. Let  $\overline{c_i} = \min_j c_{ij}$ . If  $\overline{c_i} < 0$ , replace  $c_{ij}$  by  $c_{ij} \overline{c_i}$  for all j and replace  $c_{ki}$  by  $c_{ki} + \overline{c_i}$  for all k.

3. If i < m replace i by i + 1 and return to Step 2. Otherwise, proceed to Step 4.

4. If all  $c_{ij} \ge 0$ , stop; the equivalent network is obtained. Otherwise, if t < m + 1, replace t by t + 1 and return to Step 1; if t = m + 1, stop; there is a negative circuit in G.

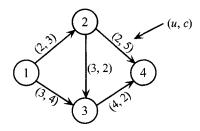
Upon completing this procedure, if all  $c_{ij} \ge 0$  we may apply Dijkstra's shortest path algorithm to the equivalent network. (Note that although the proper path will be found, its length must be adjusted.)

- a. Show that the method works.
- b. Apply the method to the networks in Exercises 12.28 and 12.29.
- c. Show that if  $c_{ij} < 0$  at iteration m + 1, then there is a negative cost circuit in G that includes node j. Is it possible to develop a labeling procedure to find such a negative cost circuit?
- d. What is the complexity of this procedure? Comment on its relative advantage.

**[12.39]** In the shortest path algorithm for problems having mixed-sign costs, show that at optimality there always exists a path from node 1 to any node k along which  $w'_j = w'_i + c_{ij}$  provided that  $w'_k < \infty$ . Also, show that if  $w'_k = \infty$ , then no path exists from node 1 to node k.

[12.40] Consider a network having upper bounds and costs (all lower bounds are zero). Suppose that we wish to find, among all maximal flows from node 1 to node m, the maximum flow that minimizes the total cost. This is sometimes called the minimal-cost-maximal flow problem.

- a. Give a linear programming formulation for the minimal-cost-maximal flow problem from node 1 to node *m* in a network.
- b. Show how the out-of-kilter method can be used to solve this problem.
- c. Apply Parts (a) and (b) to the following network to obtain the minimalcost-maximal flow from node 1 to node 4:



**[12.41]** Consider the following procedure, from Busacker and Gowen, for finding the minimal-cost-maximal flow from node 1 to node *m* in a network having nonnegative costs and all  $\ell'_{ij} = 0$ .

#### **INITIALIZATION STEP**

Let all  $x_{ii} = 0$ .

## SHORTEST PATH STEP

From G construct G' as follows. All nodes in G are in G'. If  $x_{ij} < u_{ij}$  in G, place (i, j) in G' with  $\Delta_{ij} = u_{ij} - x_{ij}$  and  $c'_{ij} = c_{ij}$ . If  $x_{ij} > 0$  in G, place (j, i) in G' with  $\Delta_{ji} = x_{ij}$  and  $c'_{ji} = -c_{ij}$ . Find a shortest path from node 1 to node m in G'. If no path exists, stop; an optimal solution is at hand. Otherwise, pass to the flow change step.

### FLOW CHANGE STEP

Let  $\Delta = \min\{\Delta_{ij} : (i, j) \text{ is in the shortest path}\}$ . Adjust flows along the associated chain in G by  $\Delta$ , increasing flows on arcs that have the same orientation as that of the path and decreasing flows on arcs that are against the orientation of the path. Pass to the shortest path step.

- a. Apply the algorithm to the example network of the previous problem.
- b. Prove that the algorithm converges to an optimal solution in a finite number of steps. It is necessary to show that (i) negative circuits never occur in G'; (ii) after a finite number of flow changes, no path from node 1 to node *m* will exist, and (iii) on termination, an optimal solution is obtained. (*Hint*: Consider the flow in the network as a parameter and show that after each flow change we have the minimal-cost solution for that amount of flow.)
- c. What difficulties would occur when we admit negative costs?

[12.42] Consider the following algorithm, from Klein, for finding the minimalcost-maximal flow from node 1 to node m in a network having mixed-sign costs and all  $\ell_{ii} = 0$ .

### INITIALIZATION STEP

Find the maximal flow from node 1 to node m in G.

## NEGATIVE CIRCUIT STEP

From G construct G' as follows. All nodes in G are in G'. If  $x_{ij} < u_{ij}$  in G, place (i, j) in G' with  $\Delta_{ij} = u_{ij} - x_{ij}$  and  $c'_{ij} = c_{ij}$ . If  $x_{ij} > 0$  in G, then place (j, i) in G' with  $\Delta_{ji} = x_{ij}$  and  $c'_{ji} = -c_{ij}$ . Use the shortest path algorithm or the method of Exercise 12.38 to find a negative circuit in G'. If no negative circuit exists, stop; an optimal solution is at hand. Otherwise, pass to the flow change step.

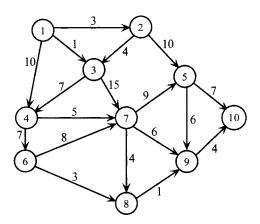
### FLOW CHANGE STEP

Let  $\Delta = \min \{\Delta_{ij}: (i, j) \text{ is in the negative cost circuit}\}$ . Adjust flows along the associated cycle in *G* by  $\Delta$ , increasing flows on arcs that have the same orientation as that of the circuit and decreasing flows on arcs that are against the orientation of the circuit. Pass to the negative circuit step.

- a. Apply the algorithm to the network of Exercise 12.40.
- b. Prove that the algorithm converges to an optimal solution in a finite number of steps.

**[12.43]** Bob, Ed, and Stu are in a car pool. They each live at points 1, 2, and 7, respectively, in the following network. They agree to meet at point 10 every morning at a certain time and proceed from there to their work in a single car. The numbers on the arcs represent the travel times in minutes.

- a. What is the fastest route for each man to the meeting point?
- b. How early (counting back from the meeting time) should each man leave? Would anyone be agreeable to give another a ride to point 10?



**[12.44]** A single machine is needed to perform a specified function for the next four years, after which the function and machine will no longer be needed. The purchase price of a machine varies over the next four years according to the following table:

		ONE YEAR	TWO YEARS	THREE YEARS
YEAR	NOW	FROM NOW	FROM NOW	FROM NOW
Purchase price	\$26,000	\$35,000	\$39,000	\$48,000

The salvage value of a machine depends only on its length of service and is given by the following table:

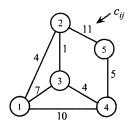
LENGTH OF SERVICE	1 YEAR	2 YEARS	3 YEARS	4 YEARS
salvage value	\$17,000	\$7,000	\$3,000	\$1,000

The annual operating cost varies with length of service, as follows:

LENGTH OF SERVICE	NEW	1 YEAR	2 YEARS	3 YEARS
Annual operating cost	\$3,000	\$5,000	\$9,000	\$18,000

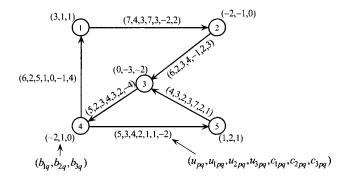
Construct a network in which a shortest path will yield an optimal policy of purchasing, operating, and salvaging machines over the next four years if management wishes to minimize the total cost.

- [12.45] a. Modify the shortest path algorithm for nonnegative costs to handle an undirected network.
  - b. Apply the procedure of Part (a) to find the shortest path from node 1 to node 5 in the following network:



**[12.46]** Can the shortest path algorithm for problems having mixed-sign costs be modified to handle undirected arcs?

**[12.47]** Apply the decomposition algorithm to the following three commodity minimal–cost flow problem:



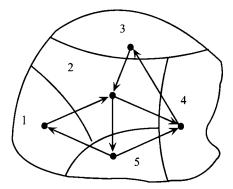
**[12.48]** Consider a metropolitan city with the area divided into four zones and a highway network connecting the zones. Let the following matrix, called the *origin-destination matrix*, specify the travel requirements from each (row) zone to every other (column) zone:

	1	2	3	4	5
1	0	10	7	8	5
2	2	0	3	4	4
3	6	2	0	1	5
4	2	4	7	0	5
5	1	1	3	4	0

Travel times and arc (upper) capacities are given as follows:

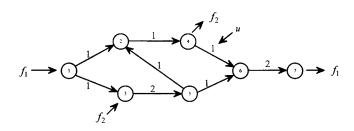
ARC	(1, 2)	(2, 4)	(2, 5)	(3, 2)	(4, 3)	(5, 1)	(5, 4)
Travel time (min)	20	40	20	22	12	17	13
Capacity	45	39	37	47	36	25	12

Find a minimal time traffic assignment in the network.



[12.49] Resolve the multicommodity minimal-cost flow problem of Figure 12.10 with  $u_{234} = 4$  instead of 3. Is it reasonable to expect this solution in practice?

- [12.50] a. Give a linear programming formulation for the two-commodity maximal flow problem shown below (with no individual commodity upper bounds).
  - b. Find the two commodity maximal flow in the network.



**[12.51]** How can lower bounds be handled in the multicommodity minimal-cost flow problem?

**[12.52]** Given an optimal solution obtained from the decomposition procedure for the minimal-cost multicommodity flow problem, indicate how the dual variables for the individual commodity constraints  $(A\mathbf{x}_i = \mathbf{b}_i \text{ and } \mathbf{x}_i \le \mathbf{u}_i)$  can be recovered. Apply the procedure to the example problem in Section 12.4.

[12.53] Discuss the economic meaning of the dual variables for the various constraints in the multicommodity minimal-cost flow problem (namely,  $\sum_i \mathbf{x}_i \leq$ 

 $\mathbf{u}, \mathbf{A}\mathbf{x}_i = \mathbf{b}_i, \text{ and } \mathbf{x}_i \leq \mathbf{u}_i$ ).

**[12.54]** Consider the multicommodity maximal flow problem without the individual capacity constraints  $\mathbf{x}_i \leq \mathbf{u}_i$  for i = 1,...,t. A disconnecting set is a generalization of a cut for the single-commodity flow problem. A multicommodity disconnecting set is a set of arcs that "disconnects" (cuts all paths between) the source and sink for every commodity. A multicommodity minimal disconnecting set is one for which the sum of (common) arc capacities is minimal.

- a. Give a mathematical formulation for the minimal disconnecting set problem. (*Hint*: Take the dual of the arc-path formulation for the maximal flow problem (see Exercise 12.19) and require the dual variables to be zero or 1. Give an interpretation of this dual problem.)
- b. Show that the capacity of the multicommodity minimal disconnecting set is greater than or equal to the value of the multicommodity maximal flow. (*Hint*: Apply duality theorems to the formulation in Part (a).)
- c. Give a minimal disconnecting set for the network of Figure 12.9 and to the network of Exercise 12.50.
- d. Compare the capacity of the minimal disconnecting set and the value of the maximal flow for both problems of Part (c).

**[12.55]** Show that a multicommodity minimal disconnecting set (see Exercise 12.54) is the union of single-commodity forward cuts. Is a multicommodity minimal disconnecting set necessarily the union of single-commodity *minimal forward cuts*?

**[12.56]** Discuss the difficulties, if any, in developing an algorithm for the multicommodity minimal-cost flow problem that begins with the minimal-cost flow for each commodity and proceeds to adjust these flows to satisfy the common upper bounds.

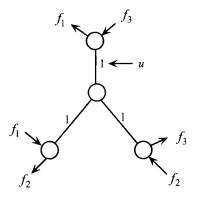
[12.57] Give a node-arc formulation for the multicommodity maximal flow problem. Develop a decomposition procedure for this formulation and discuss the nature of the *i*th subproblem when  $\mathbf{x}_i \leq \mathbf{u}_i$  is present and when it is absent.

**[12.58]** Develop an arc-path formulation for the multicommodity maximal flow problem without the presence of the constraints  $\mathbf{x}_i \leq \mathbf{u}_i$  for i = 1,..., t. Develop a decomposition procedure for this formulation. (*Hint*: Consider the formulation given in Exercise 12.19.)

[12.59] Modify the decomposition algorithm for the minimal-cost multicommodity flow problem when the set  $X_i = \{\mathbf{x}_i : \mathbf{A}\mathbf{x}_i = \mathbf{b}_i, \mathbf{0} \le \mathbf{x}_i \le \mathbf{u}_i\}$  is not bounded.

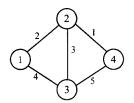
(This is only possible when for some *i* at least one component of  $\mathbf{u}_i$  is  $\infty$ ; that is, there is no upper bound on some arc.)

**[12.60]** How can undirected arcs be handled in the multicommodity maximal flow problem? Illustrate on the following three–commodity network:



**[12.61]** In the multicommodity minimal-cost flow problem suppose that we have the capability of inverting the matrix  $[\mathbf{E}'' - \mathbf{E}'\mathbf{B}^{-1}\mathbf{D}, \mathbf{E}]$ . Show how the original primal and dual variables can be obtained. Use this information to develop a simplex procedure for solving the multicommodity flow problem directly on the graph. Give all details and illustrate by the problem of Figure 12.10.

**[12.62]** Consider the problem of synthesizing a network having the following structure, where the costs per unit capacity are given on the arcs:



- a. Determine a set of optimal capacities for these arcs in order to be able to sustain the following flow requirements:  $r_{12} = 6$ ,  $r_{13} = 3$ ,  $r_{14} = 2$ ,  $r_{23} = 4$ ,  $r_{24} = 2$ , and  $r_{34} = 7$ .
- b. Repeat, assuming that arc (1, 4) can also be constructed and that  $c_{ij} = 1$  for all (i, j).

[12.63] Determine an optimal solution to the network synthesis example in Section 12.6.

**[12.64]** Let F be a symmetric nonnegative matrix of size  $m \times m$  with elements  $f_{ij}$ , where  $f_{ii} = \infty$  for i = 1,...,m. Then F is said to be max flow realizable if there exists some undirected graph on m nodes for which  $f_{ij}$  is the maximal

flow between nodes *i* and *j*. Show that *F* is max flow realizable if and only if  $f_{ij} \ge \min\{f_{ik}, f_{kj}\}$  for all *i*, *j*, *k*. Furthermore, show that if *F* is realizable, then it is realizable by a tree graph. What does this say about the maximum number of distinct maximal flow values between pairs of nodes in any undirected graph? (*Hint*: Section 12.6 proves that this condition is necessary. To prove that it is sufficient, construct a maximal spanning tree for a complete graph with each arc (i, j) having a weight  $f_{ij}$ .)

[12.65] Consider the problem of synthesizing a complete undirected graph having a minimum total capacity that satisfies given flow requirements  $r_{ij}$  between node pairs *i* and *j*. Let  $G^*$  be an optimal graph, and let  $f_{ij}^*$  be the maximal flow between node pairs *i* and *j* in  $G^*$ . Now, let  $R_i = \text{maximum } \{r_{ij}, j \neq i\}$  be as defined in Equation (12.9), and compute  $r_{ij}^* = \text{minimum } \{R_i, R_j\}$  for all node pairs *i* and *j*. Denote by  $G^{**}$  an optimal graph obtained by assuming that the requirements are  $r_{ij}^*$  in lieu of  $r_{ij}$  for all (*i*, *j*), and let  $f_{ij}^{**}$  be the maximal flow between node pairs *i* and *j* in  $G^{**}$ . Show that  $G^{**}$  is also optimal for the problem with requirements  $r_{ij}$ , and that  $f_{ij}^{**} \geq f_{ij}^*$  for all node pairs *i* and *j*. Interpret the significance of  $G^{**}$ . Construct  $G^{**}$  for the example of Section 12.6 and for the example of Exercise 12.62. (*Hint*: First show that (a)  $f_{ij}^* \leq \min \{R_i, R_j\}$ for all (*i*, *j*), and (b)  $R_i^* = \max \{r_{ij}, j \neq i\} = R_i$  for all *i*. Use these properties to establish the required results.)

#### NOTES AND REFERENCES

1. Ford and Fulkerson [1956] were the first to develop the maximal flow algorithm for networks. Dantzig and Fulkerson [1956] provided a proof of the maximal flow-minimal cut theorem. Glover et al. [1984a, b] studied specialized primal simplex algorithms for the maximal flow problem, and have shown them to be significantly (1.5-5 times) faster than the presented labeling techniques, while requiring one-third the amount of storage. They have also shown that this specialized scheme is roughly 1.8 times faster than a version of a general primal simplex code RNET, even when it is tuned for maximal flow problems. For determining the maximal flows between all pairs of nodes in an undirected graph via an equivalent tree network, see Gomory and Hu [1961]. For a general detailed discussion on scaling algorithms see Ahuja et al. [1993]. Also, the strongly polynomial-time method of complexity  $O(n^2m)$  based on shortest path flow augmentations is due to Edmonds and Karp [1972]. By far, the most effective algorithms for solving maximal flow problems are the preflow-push methods (see Shiloach and Vishkin [1982] and Ahuja et

al. [1993]. Wherease preflow algorithms permit flow imbalances only of the type where the *excess* given by the inflow minus the outflow is nonnegative, a more recent algorithm due to Hochbaum [2008] is based on *pseudoflows* where nodes can have excess or deficit (negative excess) flows. This algorithm, which is of complexity  $O(mn\log(m))$ , first determines a minimal cut through an equivalent blocking-cut problem, and then recovers the maximal flow (with additional complexity  $O(n \log(m))$ ).

2. The first algorithms for shortest path problems were developed by Bellman [1958], Dijkstra [1959], Dantzig [1960], Whiting and Hiller [1960], and Floyd [1962]. A good comparison of these procedures appears in Dreyfus [1969]. More efficient methods have been developed by Glover et al. [1985a, b]. Computer implementations of these algorithms are described by Klingman and Schneider [1986]. A comprehensive computational study appears in Glover et al. [1984a, b] and Hung and Divoky [1988], where it is shown that threshold based partitioned shortest path algorithms dominate other procedures. (Also, see Bertsekas [1993].) A good exposition on the complexity behavior of some shortest path implementations is given by Shier and Witzgall [1981]. Sherali [1991] presents relationships between the partitioned shortest path algorithm and a dynamic programming routine. Also, see Fredman and Tarjan [1984] for improved implementations using Fibonacci heaps. (Additional discussion on heap implementations appears in Ahuja et al. [1993].) For the use of decomposition techniques in solving large-scale shortest path problems on special networks, see Hu [1968], Shier [1973], and Jarvis and Tufekci [1981]. For a more detailed exposition on the relationship between shortest path algorithms and the simplex method, see Akgul [1986b], Dial et al. [1979], and Zadeh [1979]. The procedure of Exercise 12.38 was developed by Bazaraa and Langley [1974], and is based on ideas presented by Nemhauser [1972]. For generalizations of label setting and label correcting algorithms for bicriteria shortest path problems, see the survey paper by Skriver [2000]; characterizing Pareto optimal (non-dominated) solutions for to bicriteria/multi-criteria shortest path problems see Muller-Hannemann and Weihe [2006]; for time-dependent shortest path problems see Cook and Halsey [1966], Dreyfus [1969], Halpern [1977], Orda and Rom [1990], and Sherali et al. [1998]; for label-constrained and approachdependent variants of this problem see Barrett et al. [2001] and Sherali et al. [2003, 2006]; for stochastic shortest path problems see Orda et al. [1993], Polychronopoulos and Tsitsiklis [1996], and Hutson and Shier [2009]: for complexity and algorithmic analyses of robust shortest paths under uncertainty, see Montemanni et al. [2004], Yu and Yang [1998], and Zielinski [2004]; and for dynamic and dynamic stochastic shortest path problems, see Psaraftis and Tsitsiklis [1993] and Cheung [1998a, b], respectively. Pallottino and Scutella [2003] discuss sensitivity analysis issues under changing arc costs for shortest path problems. Zhang and Yixun [2003] describe the reverse shortest path problem of finding a least cost decrement in link costs in order to achieve a specified target objective value. Also, Sherali and Hill [2009] discuss a time-restricted reverse shortest path problem of determining a reverse shortest path under time-restricted arc availabilities and given a specified lower bound on the start-time. (Such problems arise in air traffic management.)

- 3. Ford and Fulkerson [1958b] first proposed a column generation procedure for the multicommodity maximal flow problem. This was the forerunner to the Dantzig-Wolfe decomposition procedure for general linear programs. Hartmand and Lasdon [1972] proposed a procedure based on the simplex method for solving multicommodity flow problems. For the various exercises on multicommodity maximal flow problems, see Robacker [1956], Ford and Fulkerson [1958b], Bellmore et al. [1970], Grigoriadis and White [1972a, b], Hartman and Lasdon [1972], and Jarvis and Keith [1974]. A good discussion and survey on multicommodity flow problems appears in Kennington and Helgason [1980], and Jones et al. [1993]. Lustig and Li [1992] provide excellent implementation concepts.
- 4. The network synthesis problem described in Section 12.6 is from Gomory and Hu [1962]. Also, see Ford and Fulkerson [1962].

## BIBLIOGRAPHY

- Abadie, J., On the Decomposition Principle, ORC Report 63-20, Operations Research Center, University of California, Berkeley, CA, August 1963.
- Abadie, J., and A. C. Williams, "Dual and Parametric Methods in Decomposition," in R. Graves and P. Wolfe (eds.), *Recent Advances in Mathematical Programming*, McGraw-Hill Book Co., NY, 1963.
- Adler, I., M. G. C. Resende, and G. Veiga, "An Implementation of Karmarkar's Algorithm for Linear Programming," Operations Research Center, Report 86-8, University of California at Berkeley, May 1986.
- Advani, S., "A Linear Programming Approach to Air-Cleaner Design," Operations Research, 22(2), pp. 295-297, March-April, 1974.
- Aggarwal, S. P., "A Simplex Technique for a Particular Convex Programming Problem," Canadian Operational Research Society Journal, 4(2), pp. 82-88, July 1966.
- Ahuja, R. K., T. L. Magnanti, and J. B. Orlin, *Network Flows: Theory, Algorithms, and Applications*, Prentice-Hall, Englewood Cliffs, NJ, 1993.
- Ahuja, R. K., J. B. Orlin, P. Sharma, and P. T. Sokkalingham, "A Network Simplex Algorithms with O(n) Consecutive Degenerate Pivots," Operations Research Letters, 30(3), pp. 141-148, 2002.
- Akgul, M., "Topics in Relaxation and Ellipsoidal Methods," Ph.D. Dissertation, Department of Combinatorics and Optimization, University of Waterloo, Waterloo, Ontario, Canada, 1981.
- Akgul, M., "A Note on Shadow Prices in Linear Programming," *Journal of the Operational Research Society*, **35**(5) pp. 425-431, 1984.
- Akgul, M., "An Algorithmic Proof of the Polyhedral Decomposition Theorem," Naval Research Logistics Quarterly, 35, pp. 463-472, 1988.
- Akgul, M., "A Genuinely Polynomial Primal Simplex Algorithm for the Assignment Problem," Department of Computer Science and Operations Research, North Carolina State University, Raleigh, NC, 1986a.
- Akgul, M., "Shortest Paths and the Simplex Method," Working Paper, Department of Computer Science, North Carolina State University, Raleigh, NC, 1986b.
- Albers, D. J., and C. Reid, "An Interview with George B. Dantzig: The Father of Linear Programming," *The College Mathematics Journal*, 17(4), pp. 292-314, September 1986.
- Ali, A., R. Helgason, J. Kennington, and H. Lall, "Primal-Simplex Network Codes: State-of-the-Art Implementation Technology," *Networks*, 8, pp. 315-339, 1978.
- Ali, A., R. Helgason, J. Kennington, and H. Lall, "Computational Comparison Among Three Multicommodity Network Flow Algorithms," *Operations Research*, 28(4), pp. 995-1000, 1980.
- Amaldi, E., M. E. Pfetsch, and L. E. Trotter, Jr., "On the Maximum Feasible Subsystem Problems, IISs and IIS – Hypgraphics," *Mathematical Programming (Series A)*, 95(3), pp. 533-554, 2003.

- Anstreicher, K. M., "Analysis of a Modified Karmarkar Algorithm for Linear Programming," Working Paper Series B#84, Yale School of Organization and Management, Box IA, New Haven, CT, 1985.
- Anstreicher, K. M., "A Strengthened Acceptance Criterion for Approximate Projection in Karmarkar's Algorithm," Operations Research Letters, 5(4), pp. 211-214, 1986a.
- Anstreicher, K. M., "A Monotonic Projective Algorithm for Fractional Linear Programming," *Algorithmica*, 1, pp. 483-498, 1986b.
- Anstreicher, K. M., "A Combined 'Phase I Phase 11' Projective Algorithm for Linear Programming (To appear in *Mathematical Programming*), Technical Report, Yale School of Organization and Management, New Haven, CT, 1986c.
- Anstreicher, K. M., "Interior Point Methods in Theory and Practice," *Mathematical Programming*, Series B, **76**(1-2), pp. 1-263, 1997.
- Arinal, J. C., "Two Algorithms for Hitchcock Problem," Revue Française de Recherche Qpéationnelle (France), 33, pp. 359-374, 1964.
- Aronofsky, J. S., and A. C. Williams, "The Use of Linear Programming and Mathematical Models in Underground Oil Production," *Management Science*, 8(4), pp. 394-407, July 1962.
- Aronson, J., R. Barr, R. Helgason, J. Kennington, A Loh, and H. Zaki, "The Projective Transformation Algorithm by Karmarkar: A Computational Experiment with Assignment Problems," Technical Report 85-OR-3, Department of Operations Research, Southern Methodist University, and Department of Industrial Engineering, University of Houston, Houston, 1985.
- Arrow, K. J., L. Hurwicz, and H. Uzawa (eds.), Studies in Linear and Nonlinear Programming, Stanford University Press, Stanford, CA, 1958.
- Asher, D. T., "A Linear Programming Model for the Allocation of R and D Efforts," *IEEE Transactions on Engineering Management*, *EM-9* (4), pp. 154-157, December 1962.
- Asic, M., V. V. Kovacevic-Vujcic, and M. D. Radosavljevic-Nikolic, "Asymptotic Behavior and Numerical Stability of Karmarkar's Method for Linear Programming," University of Belgrade, Belgrade, Yugoslavia, 1986.
- Aspvall, B., and R. E. Stone, "Khachiyan's Linear Programming Algorithm," Journal of Algorithms, 1, pp. 1-13, 1980.
- Assad, A. A., "Multicommodity Network Flows: A Survey," *Networks*, **8**(1), pp. 37-92, 1978.
- Aucamp, D. C., and D. I. Steinberg, "The Computation of Shadow Prices in Linear Programming," *Journal of the Operational Research Society*, 33, pp. 557-565, 1982.
- Au, T., and T. E. Stelson, Introduction to Systems Engineering, Deterministic Models, Addison-Wesley, Reading, Mass., 1969.
- Avis, D., and V. Chvatal, "Notes on Bland's Pivoting Rule," *Mathematical Programming Study*, **8**, pp. 24-34, 1978.

- Avis, D., B. Kaluzny and D. Titley-Peloquin, "Visualizing and Constructing Cycles in the Simplex Method," *Operations Research*, 56(2), pp. 512-518, 2008.
- Azpeitia, A. G., and D. J. Dickinson, "A Decision Rule in the Simplex Method that Avoids Cycling," *Numerische Mathematik*, **6**, pp. 329-331, 1964.
- Balas, E., "Solution of Large Scale Transportation Problems Through Aggregation," *Operations Research*, 13, pp. 82-93, 1965.
- Balas, E., "The Dual Method for the Generalized Transportation Problem," Management Science, 12, pp. 555-568, 1966a.
- Balas, E., "An Infeasibility Pricing Decomposition Method for Linear Programs," *Operations Research*, 14, pp. 847-873, 1966b.
- Balas, E., and P. L. Ivanescu, "On the Generalized Transportation Problem," Management Science, 11, pp. 188-203, 1964.
- Balas, E., and M. W. Padberg, "On the Set Covering Problem," Management Sciences Research Report #197, Carnegie Mellon University, 1970.
- Balinski, M. L., "Integer Programming: Methods, Uses, Computation," Management Science, 12(3), pp. 253-313, November 1965.
- Balinski, M. L., "An Algorithm for Finding all Vertices of Convex Polyhedral Sets," *SIAM Journal on Applied Mathematics IX*, pp. 72-88, 1961.
- Balinski, M. L., "The Hirsch Conjecture for Dual Transportation Polyhedra," Mathematics of Operations Research, 1984.
- Balinski, M. L., "Signature Methods for the Assignment Problem," Operations Research, 33(3), pp. 527-536, 1985.
- Balinski, M. L., "A Competitive (Dual) Simplex Method for the Assignment Problem," *Mathematical Programming*, 34(2), pp. 125-141, 1986.
- Balinski, M. L., and R. E. Gomory, "A Mutual Primal-Dual Simplex Method," in R. L. Graves and P. Wolfe (eds.), *Recent Advances in Mathematical Programming*, pp. 17-26, McGraw-Hill Book Co., NY, 1963.
- Balinski, M. L., and R. E. Gomory, "A Primal Method for the Assignment and Transportation Problems," *Management Science*, **10**(3), pp. 578-593, April 1964.
- Balinski, M. L., and A. Russakoff, "On the Assignment Polytope," SIAM Review, 16(4), pp. 516-525, 1974.
- Barnes, E. R., "A Variation on Karmarkar's Algorithm for Solving Linear Programming Problems," *Mathematical Program-ming*, 36, pp. 123-134, 1986.
- Barnes, E. R., "A Polynomial Time Version of the Affine Scaling Algorithm," Presented at the Joint National ORSA/TIMS Meeting, St. Louis, October 1987.
- Barnes, J. W., and R. M. Crisp, "Linear Programming: A Survey of General Purpose Algorithms," *AIIE Transactions*, 8(1), pp. 212-221, September 1975.
- Barnett, S., "Stability of the Solution to a Linear Programming Problem," *Networks*, **13**(3), pp. 219-228, September 1962.
- Barnett, S., "A Simple Class of Parametric Linear Programming Problems," Operations Research, 16(6), pp. 1160-1165, November-December 1968.

- Barnhart, C., E. L. Johnson, G. L. Nemhauser, M. W. P. Savelsbergh, and P. H. Vance, "Branch-and-Price: Column Generation for Solving Huge Integer Programs," *Operations Research*, 46(3), pp. 316-329, 1998.
- Barr, R. S., F. Glover, and D. Klingman, "An Improved Version of the Out-of-Kilter Method and a Comparative Study of Computer Codes," *Mathematical Programming*, 7(1), pp. 60-86, 1974.
- Barr, R. S., F. Glover, and D. Klingman, "The Alternating Basis Algorithm for Assignment Problems," *Mathematical Programming*, 13(1), pp. 1-13, 1977.
- Barr, R. S., F. Glover, and D. Klingman, "The Generalized Alternating Path Algorithm for Transportation Problems," *European Journal of Operational Research*, 2, pp. 137-144, 1978.
- Barr, R. S., F. Glover, and D. Klingman, "Enhancements of Spanning Tree Labelling Procedures for Network Optimization," *INFOR*, 17(1), pp. 16-34, 1979.
- Barrett, C., R. Jacob, and M. V. Marathe, "Formal Language Constrained Path Problems," *SIAM Journal on Computing*, **30**(3), pp. 809-837, 2001.
- Bartels, R. H., and G. H. Golub, "The Simplex Method of Linear Programming Using LU-Decomposition," *Communications of the ACM*, 12, pp. 266-268 and 275-278, 1969.
- Battersby, A., Network Analysis for Planning and Scheduling, St. Martin's Press, NY, 1964.
- Bazaraa, M. S., and R. W. Langley, "A Dual Shortest Path Algorithm," SIAM Applied Mathematics, 26(3), pp. 496-501, May 1974.
- Bazaraa, M. S., and J. J. Goode, "A Survey of Various Tactics for Generating Lagrangian Multipliers in the Context of Lagrangian Duality," *European Journal of Operational Research*, 3, 322-338, 1979.
- Bazaraa, M. S., and H. D. Sherali, "A Versatile Scheme for Ranking the Extreme Points of an Assignment Polytope," Naval Research Logistics Quarterly, 28(4), pp. 545-558, 1981.
- Bazaraa, M. S., and H. D. Sherali, "A Property of Degenerate Pivots for Linear Assignment Networks," *Networks*, **12**(4), pp. 469-474, 1982.
- Bazaraa, M. S., H. D. Sherali, and C. M. Shetty, *Nonlinear Programming: Theory and Algorithms*, John Wiley & Sons, Inc., third edition, 2006.
- Bazaraa, M. S., and C. M. Shetty, *Foundations of Optimization*, Springer Verlag, NY, 1976.
- Beale, E. M. L., "Cycling in the Dual Simplex Algorithm," Naval Research Logistics Quarterly, 2(4), pp. 269-276, December 1955.
- Beale, E. M. L., "An Algorithm for Solving the Transportation Problem When the Shipping Cost Over Each Route is Convex," Naval Research Logistics Quarterly, 6(1), pp. 43-56, March 1959.
- Bell, E. J., "Primal-Dual Decomposition Programming," U.S.G.R.& D.R. Order AD-625 365 from CFSTI, Operations Research Center, University of California, Berkeley, CA, August 1965.
- Bellman, R., "On a Routing Problem," *Quarterly Applied Mathematics*, 16(1), pp. 87-90, April 1958.

- Bellmore, M., H. J. Greenberg, and J. J. Jarvis, "Multicommodity Disconnecting Sets," *Management Science*, 16, pp. B427-B433, 1970.
- Bellmore, M., and R. Vemuganti, "On Multicommodity Maximal Dynamic Flows," *Operations Research*, **21**, pp. 10-21, 1973.
- Ben Daya, M., and C. M. Shetty, "Polynomial Barrier Function Algorithms for Linear Programming," School of Industrial and Systems Engineering, Georgia Institute of Technology, Atlanta, GA, 1988.
- Benders, J. F., "Partitioning Procedures for Solving Mixed Variables Programming Problems," *Numerische Methamatik*, 4, pp. 238-252, 1962.
- Benichoi, M., J. M. Gauthier, G. Hentges, and G. Ribiere, "The Efficient Solution of Large-Scale Linear Programming Problems -- Some Algorithmic Techniques and Computational Results," *Mathematical Programming*, 13, pp. 280-322, December 1977.
- Ben-Israel, A., and A. Charnes, "An Explicit Solution of a Special Class of Linear Programming Problems," *Operations Research*, 16(6), pp. 1160-1175, November-December 1968.
- Ben-Israel, A., and P. D. Robers, "A Decomposition Method for Interval Linear Programming," *Management Science*, 16(5), pp. 374-387, January 1970.
- Bennett, J. M., and D. R. Green, "An Approach to Some Structured Linear Programming Problems," *Operations Research*, 17(4), pp. 749-750, July-August 1969.
- Berge, C., and A. Ghouila-Houri, *Programming, Games and Transportation Networks*, John Wiley & Sons, NY, 1965.
- Bertsekas, D. P., "A New Algorithm for the Assignment Problem," *Mathematical Programming*, **21**, pp. 152-171, 1981.
- Bertsekas, D. P., "A Unified Framework for Primal-Dual Methods in Minimum Cost Network Flow Problems," *Mathematical Programming*, **32**, pp. 125-145, 1985.
- Bertsekas, D. P., "A Distributed Asynchronous Relaxation Algorithm for the Assignment Problem," *Proceedings of the 24th IEEE Conference on Decision and Control*, Ft. Lauderdale, FL, pp. 1703-1704, December 1985.
- Bertsekas, D. P., "Distributed Relaxation Methods for Linear Network Flow Problems," *Proceedings of the 25th IEEE Conference on Decision and Control*, Athens, Greece, pp. 2101-2106, 1986.
- Bertsekas, D. P., "The Auction Algorithm: A Distributed Relaxation Method for the Assignment Problem," Report LIDS-P-1653, March 1987.
- Bertsekas, D. P., Linear Network Optimization: Algorithms and Codes, MIT Press, Boston, MA, 1991.
- Bertsekas, D. P., "A Simple and Fast Label Correcting Algorithm for Shortest Paths," *Networks*, 23, pp. 703-709, 1993.
- Bertsekas, D. P., Network Optimization: Continuous and Discrete Models, Athena Scientific, 1998.
- Bertsekas, D. P., and J. Eckstein, "Distributed Asychronous Relaxation Methods for Linear Network Flow Problems," Report LIDS-P-1606, Proceedings of IFAC '87, Munich, Germany, Pergamon Press, Oxford, England, July 1987.

- Bertsekas, D. P., and D. El Baz, "Distributed Asynchronous Relaxation Methods for Convex Network Flow Problems," LIDS Report P-1417, SIAM Journal on Control and Optimization, 25, pp. 74-85, 1987.
- Bertsekas, D. P., P. Hosein, and P. Tseng, "Relaxation Methods for Network Flow Problems with Convex Arc Costs," *SIAM Journal on Control and Optimization*, **25**, pp. 1219-1243, 1987.
- Bertsekas, D. P., and P. Tseng, "The RELAX Codes for Linear Minimum Cost Network Flow Problems," in FORTRAN Codes for Network Optimization, Annals of Operations Research (ed. B. Simeone), 13(1), pp. 125-190, 1988a (LIDS Report P-1469, MIT, 1986).
- Bertsekas, D. P., and P. Tseng, "Relaxation Methods for Minimum Cost Ordinary and Generalized Network Flow Problems," Operations Research, 36(1), pp. 93-114, 1988b.
- Bertsekas, D. P. and P. Tseng, "RELAX-IV: A Faster Version of the RELAX Code for Solving Minimum Cost Flow Problems," Technical Report, Department of Computer Science, MIT, Boston, MA, November 1994.
- Best, M. J., and K. Ritter, *Linear Programming Active Set Analysis and Computer Programs*, Prentice-Hall, Inc., Englewood Cliffs, New Jersey, 1985.
- Bialy, H., "An Elementary Method for Treating the Case of Degeneracy in Linear Programming," Unternehmensforschung (Germany), 10(2), pp. 118-123, 1966.
- Birge, J. R., "A Dantzig-Wolfe Decomposition Variant Equivalent to Basis Factorization," *Mathematical Programming Study 24*, ed. R. W. Cottle, pp. 43-64, 1985.
- Birge, J. R., and L. Qi, "Solving Stochastic Linear Programs Via a Variant of Karmarkar's Algorithm," Technical Report 85-12, University of Michigan, College of Engineering, Ann Arbor, Michigan, 1985.
- Bitran, G. R., and A. G. Novaes, "Linear Programming with a Fractional Objective Function," *Operations Research*, **21**(1), pp. 22-29, January-February 1973.
- Bixby, R. E., and W. H. Cunningham, "Converting Linear Programs to Network Problems," *Mathematics of Operations Research*, 5(3), pp. 321-357, 1980.
- Blair, C. E., "The Iterative Step in the Linear Programming Algorithm of N. Karmarkar," *Algorithmica*, 1(4), pp. 537-539, 1986.
- Bland, R. G., "New Finite Pivoting Rules for the Simplex Method," Mathematics of Operations Research, 2, pp. 103-107, May 1977.
- Bland, R. G., D. Goldfarb, and M. J. Todd, "The Ellipsoid Method: A Survey," Operations Research, 29(6), pp. 1039-1091, November/December 1981.
- Blum, L., "Towards an Asymptotic Analysis of Karmarkar's Algorithm," Mills College, Oakland, CA, and the Department of Mathematics, University of California, Berkeley, 1985.
- Boldyreff, A. W., "Determination of the Maximal Steady State Flow of Traffic Through a Railroad Network," *Operations Research*, **3**(4), pp. 443-465, November 1955.

- Borgwardt, K. H., "Some Distribution Independent Results About the Asymptotic Order of the Average Number of Pivot Steps in the Simplex Method," *Mathematics of Operations Research*, 7(3), pp. 441-462, August 1982a.
- Borgwardt, K. H., "The Average Number of Pivot Steps Required by the Simplex Method is Polynomial," Zeitschrift fur Operations Research, 26, pp. 157-177, 1982b.
- Borgwardt, K. H., "A Probabilistic Analysis of the Simplex Method," Habilitation Thesis, Kaiserslautern, October 1984.
- Borgwardt, K. H., *The Simplex Method: A Probabilistic Analysis*, Algorithms and Combinatorics 1, Springer-Verlag, 268 p., 1987.
- Boulding, K. E., and W. A. Spivey, *Linear Programming and the Theory of the Firm*, The Macmillan Company, NY, 1960.
- Bouška, J., and M. Cerný, "Decomposition Methods in Linear Programming," *Ekonomicko-matematicky Obzor* (Czechoslovakia), 1(4), pp. 337-369, 1965.
- Bowman, E. H., "Production Scheduling by the Transportation Method of Linear Programming," *Operations Research*, 4(1), pp. 100-103, 1956.
- Bowman, E. H., "Assembly-Line Balancing by Linear Programming," Operations Research, 8, pp. 385-389, 1960.
- Boyer, D. D., A Modified Simplex Algorithm for Solving the Multicommodity Maximum Flow Problem, Technical Memorandum TM-14930, The George Washington University, Washington, D.C., 1968.
- Bradley, G. H., "Survey of Deterministic Networks," *AIIE Transactions*, 7(3), pp. 222-234, September 1975.
- Bradley, G. H., G. G. Brown, and G. W. Graves, "Design and Implementation of Large-Scale Primal Transshipment Algorithms," *Management Science*, 24(1), pp. 1-34, 1977.
- Bramucci, F., "The Inversion Algorithm in Linear Programming," Metra (France), 6(2), pp. 357-381, June 1967.
- Briggs, F. E. A., "A Dual Labeling Method for the Hitchcock Problem," Operations Research, 10(4), pp. 507-517, July-August 1962.
- Brosius, L., "Comment on a Paper by M. C. Cheng," *Mathematical Programming*, **21**, pp. 229-232, 1981.
- Brown, G. G. and R. E. Rosenthal, "Optimization Tradecraft: Hard-Won Insights from Real-World Decision Support," *Interfaces*, 38(5), pp. 356-366, 2008.
- Brown, G. W., and T. C. Koopmans, "Computational Suggestions for Maximizing a Linear Function Subject to Linear Inequalities," in T. C. Koopmans (ed.), Activity Analysis of Production and Allocation, John Wiley & Sons, NY, pp. 377-380, 1951.
- Burdet, C. A., "Generating all the Faces of a Polyhedron," SIAM Journal on Applied Mathematics XXVI, pp. 479-489, 1974.
- Burkard, R. E., H. W. Hamacher, and J. Tind, "On General Decomposition Schemes in Mathematical Programming," *Mathematical Programming*, 24, pp. 238-252, 1985.

- Burrell, B. P., and M. J. Todd, "The Ellipsoid Method Generates Dual Variables," *Mathematics of Operations Research*, **10**, pp. 688-700, 1985.
- Busacker, R. G., and P. J. Gowen, A Procedure for Determining a Family of Minimal-Cost Network Flow Patterns, ORO Technical Report 15, Operations Research Office, Johns Hopkins University, 1961.
- Busacker, R. G., and T. L. Saaty, *Finite Graphs and Networks: An Introduction with Applications*, McGraw-Hill Book Co., NY, 1965.
- Cabot, A. V., R. L. Francis, and M. A. Stary, "A Network Flow Solution to a Rectilinear Distance Facility Location Problem," *AIIE Transactions*, 2(2), pp. 132-141, June 1970.
- Cahn, A. S., "The Warehouse Problem," Bulletin of American Mathematical Society, 54, p. 1073, 1948.
- Calman, R. F., *Linear Programming and Cash Management, CASH ALPHA*, The M.I.T. Press, Cambridge, Mass., 1968.
- Carnion, P., "Characterization of Totally Unimodular Matrices," Proceedings of American Mathematical Society, 16, pp. 1068-1073, 1965.
- Camm, J. D., P. M. Dearing, and S. K. Tadisina, "The Calhoun Textile Mill Case: An Exercise on the Significance of Linear Programming Model Formulation," *IIE Transactions*, 19(1), pp. 23-28, March 1987.
- Caratheodory, C., "Uber den Variabilitatsbereich der Koeffizienten von Potenzreihen, die Gegebene Werte Nicht Annehmen," *Mathematische Annalen*, **64**, pp. 95-115, 1007.
- Carpenito, G., and L. Toth, "Algorithm 548 -- Solution of the Assignment Problem," ACM Transactions on Mathematical Software, 6(1), 1980.
- Carpenter, T. J., I. J. Lustig, M. M. Mulvey, and D. F. Shanno, "Higher Order Predictor-Corrector Interior Point Methods with Application to Quadratic Objectives," *SIAM Journal on Optimization*, 3, pp. 696-725, 1993.
- Catchpole, A. R., "The Application of Linear Programming to Integrated Supply Problems in the Oil Industry," *Networks*, **13**(2), pp. 161-169, June 1962.
- Cavalier, T. M., and A. L. Soyster, "Some Computational Experience and a Modification of the Karmarkar Algorithm," Presented at the 12th International Symposium on Mathematical Programming, Massachusetts Institute of Technology, Cambridge, Massachusetts, August 1985.
- Cederbaum, I., "Matrices All of Whose Elements and Subdeterminants are 1, -1, or 0," Journal of Mathematics and Physics, **36**, pp. 351-361, 1958.
- Chadda, S. S., "A Decomposition Principle for Fractional Programming," Opsearch, 4(3), pp. 123-132, 1967.
- Chandrascharan, R., "Total Unimodularity of Matrices," SIAM Journal of Applied Mathematics, 17, pp. 1032-1034, 1969.
- Chandru, V., and B. S. Kochar, "Exploiting Special Structures Using a Variant of Karmarkar's Algorithm," Research Memorandum 86-10, School of Industrial Engineering, Purdue University, West Lafayette, Indiana 47907, 1986.
- Chandru, V., and B. S. Kochar. "A Class of Algorithms for Linear Programming," Research Memorandum 85-14, School of Industrial Engineering, Purdue University, West Lafayette, Indiana 47907, 1985 (revised June 1986).

- Chandy, K. M., and T. Lo, "The Capacitated Minimum Spanning Tree," Networks, 3(2), pp. 173-181, 1973.
- Chang, S. Y., and K. G. Murty, "The Steepest Descent Gravitational Method for Linear Programming," Technical Report #87-14, Department of Industrial and Operations Engineering, The University of Michigan, Ann Arbor, Michigan 48109-2117, 1987.
- Charnes, A., "Optimality and Degeneracy in Linear Programming," *Econometrica*, **20**(2), pp. 160-170, 1952.
- Charnes, A., and W. W. Cooper, "The Stepping Stone Method of Explaining Linear Programming Calculations in Transportation Problems," *Management Science*, 1(1), pp. 49-69, 1954.
- Charnes, A., and W. W. Cooper, *Management Models and Industrial* Applications of Linear Programming, John Wiley & Sons, NY, 1961.
- Charnes, A., and W. W. Cooper, "Programming with Linear Fractional Functionals," *Naval Research Logistics Quarterly*, 9, pp. 181-186, 1962.
- Charnes, A., and W. W. Cooper, "On Some Works of Kantorovich, Koopmans, and Others," *Management Science*, **8**(3), pp. 246-263, April 1962.
- Charnes, A., W. W. Cooper, and A. Henderson, An Introduction to Linear Programming, John Wiley & Sons, NY, 1953.
- Charnes, A., W. W. Cooper, and R. Mellon, "Blending Aviation Gasoline: A Study in Programming Interdependent Activities in an Integrated Oil Company," *Econometrica*, **20**(2), pp. 135-159, 1952.
- Charnes, A., W. W. Cooper, and G. L. Thompson, "Some Properties of Redundant Constraints and Extraneous Variables in Direct and Dual Linear Programming Problems," *Operations Research*, 10, pp. 711-723, 1962.
- Charnes, A., and K. O. Kortanek, "An Opposite Sign Algorithm for Purification to an Extreme Point Solution," Office of Naval Research, Memorandum No. 84, Northwestern University, Evanston, 1963.
- Charnes, A., K. O. Kortanek, and W. Raike, "Extreme Point Solutions in Mathematical Programming: An Opposite Sign Algorithm, Systems Research Memorandum No. 129, Northwestern University, Evanston, 1965.
- Charnes, A., and C. E. Lemke, A Modified Simplex Method for Control of Round-off Error in Linear Programming, Carnegie Institute of Technology, Pittsburgh, PA, 1952.
- Charnes, A., and C. E. Lemke, "Minimization of Nonlinear Separable Convex Functionals," *Naval Research Logistics Quarterly*, 1(4), pp. 301-312, December 1954.
- Charnes, A., and C. E. Lemke, Computational Theory of Linear Programming, 1: The Bounded Variables Problem, ONR Research Memorandum 10, Graduate School of Industrial Administration, Carnegie Institute of Technology, Pittsburgh, Pennsylvania, January 1954.
- Charnes, A., and W. M. Raike, "One Pass Algorithms for Some Generalized Network Problems," *Operations Research*, 14, pp. 914-924, 1966.
- Charnes, A., T. Song, and M. Wolfe, "An Explicit Solution Sequence and Convergence of Karmarkar's Algorithm," Research Report CCS 501,

College of Business Administration 5.202, The University of Texas at Austin, Austin, Texas 78712-1177, 1984.

- Cheng, M. C., "New Criteria for the Simplex Algorithm," *Mathematical Programming*, **19**, pp. 230-236, 1980.
- Cheung, R. K., "Iterative Methods for Dynamic Stochastic Shortest Path Problems," Department of Industrial Engineering and Engineering Management, Hong Kong University of Science and Technology, Clear Water Bay, Kowloon, Hong Kong, 1998.
- Cheung, R. K. "Iterative Methods for Dynamic Shortest Path Problems," *Naval Research Logistics*, Vol. 45, pp. 769-789, 1998.
- Chester, L. B., Analysis of the Effect of Variance on Linear Programming Problems. U.S.G.R.& D.R. Order AD-611 273 from Clearinghouse, Air Force Institute of Technology, Wright-Patterson AFB, Washington, D.C., August 1964.
- Chien, R. T., "Synthesis of a Communication Net," *IBM Journal of Research and Development*, 4(3), pp. 311-320, 1960.
- Chinneck, J. W., "An Effective Polynomial-time Heuristic for the Minimum-Cardinality IIS Set-Covering Problem," Annals of Mathematics and Artificial Intelligence, **17**(1), pp. 127-144, 1996.
- Chisman, J. A., "Using Linear Programming to Determine Time Standards," Journal of Industrial Engineering, 17(4), pp. 189-191, April 1966.
- Chiu, S. S., and Y. Ye, "Recovering the Shadow Price in Projection Methods of Linear Programming," Engineering-Economics Systems Department, Stanford University, Stanford, CA 94305, 1985.
- Chiu, S. S., and Y. Ye, "Simplex Method and Karmarkar's Algorithm: A Unifying Structure," Engineering-Economic Systems Department, Stanford University, Stanford, CA 94305, 1985.
- Christofides, N., Graph Theory: An Algorithmic Approach, Academic Press, NY, 1975.
- Chung, A., Linear Programming, Charles E. Merrill Books, Columbus, Ohio, 1963.
- Chvatal, V., *Linear Programming*, W. H. Freeman and Company, NY/San Francisco, 1983.
- Clark, C. E., "The Optimum Allocation of Resources Among the Activities of a Network," *Journal of Industrial Engineering*, **12**(1), pp. 11-17, January-February 1961.
- Clasen, R. J., The Numerical Solution of Network Problems Using Out-of-Kilter Algorithm, RAND Report RM-5456 PR, March 1968.
- Clements, R. A., "Linear Programming for Multiple Feed Formulation," *NZOR* (New Zealand), **2**(2), pp. 100-107, July 1974.
- Cline, R. E., "Representations for the Generalized Inverse of Matrices Partitioned as A = [U, V]," in R. Graves and P. Wolfe (eds.), *Recent Advances in Mathematical Programming*, pp. 37-38, McGraw-Hill Book Co., NY, 1963.
- Cobham, A., "The Intrinsic Computational Difficulty of Functions," Proceedings of the 1964 International Congress for Logic, Methodology,

and Philosophy of Science, Y. Bar-Hille, (ed.), North-Holland, Amsterdam, pp. 24-30, 1965.

- Commoner, F. G., "A Sufficient Condition for a Matrix to be Totally Unimodular," *Networks*, **3**, pp. 351-365, 1973.
- Cook, S. A., "The Complexity of Theorem-Proving Proceedures," Proceedings of the Third Annual ACM Symposium on Theory of Computing, Association for Computing Machinery, NY, pp. 151-158, 1971.
- Cook, K. L., and E. Halsey, "The Shortest Route Through a Network with Time-Dependent Intermodal Transit Times," *Journal of Mathematical Analysis and Application*, 14, pp. 493-498, 1966.
- Cooper, L., and J. Kennington, "Non-Extreme Point Solution Strategies for Linear Programs," Naval Research Logistics Quarterly, 26(3), pp. 447-461, 1979.
- Courtillot, M., "On Varying All the Parameters in a Linear Programming Problem and Sequential Solution of a Linear Programming Problem," *Operations Research*, **10**(4), pp. 471-475, 1962.
- Craven, B. D., "A Generalization of the Transportation Method of Linear Programming," *Networks*, 14(2), pp. 157-166, June 1963.
- Crowder, H., and J. M. Hattingh, "Partially Normalized Pivot Selection," *Mathematical Programming Study*, Number 4, pp. 12-25, December 1975.
- Crowder, H., E. L. Johnson, and M. Padberg, "Solving Large-Scale Zero-One Linear Programming Problems," Operations Research, 31(5), pp. 803-834, 1983.
- Cunningham, W. H., "A Network Simplex Method," *Mathematical Programming*, **11**(2), pp. 105-116, 1976.
- Cunningham, W. H., "Theoretical Properties of the Network Simplex Method," Mathematics of Operations Research, 4(2), pp. 196-208, 1979.
- Cunningham, W. H., "A Class of Linear Programs Convertible to Network Problems," *Operations Research*, **31**(2), pp. 387-390, 1983.
- Curtis, F. H., "Linear Programming the Management of a Forest Property," Journal of Forestry, 61(9), pp. 611-616, September 1962.
- Dantzig, G. B., Programming in a Linear Structure, Comptroller, United States Air Force, Washington, D.C., February 1948.
- Dantzig, G. B., "Programming of Interdependent Activities, 11, Mathematical Model," in T. C. Koopmans; (ed.), Activity Analysis of Production and Allocation, John Wiley & Sons, NY, 1951, also published in Econometrica, 17(3-4), pp. 200-211, July-October 1949.
- Dantzig, G. B., "Maximization of a Linear Function of Variables Subject to Linear Inequalities," in T. C. Koopmans (ed.), Activity Analysis of Production and Allocation, John Wiley & Sons, NY, pp. 339-347, 1951a.
- Dantzig, G. B., "A Proof of the Equivalence of the Programming Problem and the Game Problem," in T. C. Koopmans (ed.), *Activity Analysis of Production and Allocation*, John Wiley & Sons, NY, pp. 359-373, 1951b.
- Dantzig, G. B., "Application of the Simplex Method to a Transportation Problem," in T. C. Koopmans (ed.), *Activity of Production and Allocation*, John Wiley & Sons, NY, pp. 359-373, 1951c.

- Dantzig, G. B., Computational Algorithm of the Revised Simplex Method, RAND Report RM-1266, The Rand Corporation, Santa Monica, CA, 1953.
- Dantzig, G. B., Notes on Linear Programming, Part VII. The Dual Simplex Algorithm, RAND Report RM-1270, The Rand Corporation, Santa Monica, CA, July 1954.
- Dantzig, G. B., Notes on Linear Programming, Part XI, Composite Simplex-Dual Simplex Algorithm-1, Research Memorandum RM-1274, The Rand Corporation, Santa Monica, CA, April 1954.
- Dantzig, G. B., Notes on Linear Programming: Parts VIII, IX, X Upper Bounds, Secondary Constraints, and Block Triangularity in Linear Programming, Research Memorandum RM-1367, The Rand Corporation, Santa Monica, CA, October 1954, also published in *Econometrica*, 23(2), pp. 174-183, April 1955.
- Dantzig, G. B., "Discrete Variable Extremum Problems," *Operations Research*, **5**(2), pp. 266-277, April 1957.
- Dantzig, G. B., On the Significance of Solving Linear Programming Problems with Some Integer Variables, RAND Report P-1486, The Rand Corporation, Santa Monica, CA, September 1958.
- Dantzig, G. B., On the Shortest Route Through a Network, RAND Report P-1345, The Rand Corporation, Santa Monica, CA, April 1958. Also, *Management Science*, 6(2), pp. 187-190, 1960.
- Dantzig, G. B., *Linear Programming and Extensions*, Princeton University Press, Princeton, NJ, 1963a.
- Dantzig, G. B., "Compact Basis Triangularization for the Simplex Method," in R. Graves and P. Wolfe (eds.), *Recent Advances in Mathematical Programming*, pp. 125-132, McGraw-Hill Book Co., NY, 1963b.
- Dantzig, G. B., Optimization in Operations Research: Some Examples, U.S.G.R.& D.R. Order AD-618 748, Operations Research Center, University of California, Berkeley, CA, April 1965.
- Dantzig, G. B., All Shortest Routes in a Graph, Technical Report 66-3, Operations Research House, Stanford University, Stanford, CA, November 1966.
- Dantzig, G. B., "Reminiscences About the Origins of Linear Programming," Operations Research Letters, 1(2), pp. 43-48, April 1982.
- Dantzig, G. B., W. D. Blanttner, and M. R. Rao, All Shortest Routes from a Fixed Origin in a Graph, Technical Report 66-2, Operations Research House, Stanford University, Stanford, CA, November 1966.
- Dantzig, G. B., L. R. Ford, and D. R. Fulkerson, "A Primal-Dual Algorithm for Linear Programs," in H. W. Kuhn and A. W. Tucker (eds.), *Linear Inequalities and Related Systems*, Annals of Mathematics Study No. 38, Princeton University Press, Princeton, NJ, pp. 171-181, 1956.
- Dantzig, G. B., and D. R. Fulkerson, "Minimizing the Number of Tankers to Meet a Fixed Schedule," Naval Research Logistics Quarterly, 1(3), pp. 217-222, September 1954.
- Dantzig, G. B., and D. R. Fulkerson, "Computation of Maximal Flows in Networks," Naval Research Logistics Quarterly, 2(4), 1955.

- Dantzig, G. B., and D. R. Fulkerson, "On the Max-Flow Min-Cut Theorem of Networks," in H. W. Kuhn and A. W. Tucker (eds.), *Linear Inequalities* and Related Systems, Annals of Mathematics Study No. 38, Princeton University Press, Princeton, NJ, pp. 215-221, 1956.
- Dantzig, G. B., D. R. Fulkerson, and S. M. Johnson, "Solution of a Large-Scale Traveling-Salesman Problem," *Operations Research*, 2(4), pp. 393-410, November 1954.
- Dantzig, G. B., D. R. Fulkerson, and S. M. Johnson, On a Linear Programming Combinatorial Approach to the Traveling Salesman Problem, RAND Report P-1281, The Rand Corporation, Santa Monica, CA, April 1958.
- Dantzig, G. B., R. Harvey, and R. McKnight, Updating the Product Form of the Inverse for the Revised Simplex Method, ORC Report 64-33, Operations Research Center, University of California, Berkeley, CA, December 1964.
- Dantzig, G. B., and D. L. Johnson, "Maximum Payloads Per Unit Time Delivered Through an Air Network," Operations Research, 12(2), March-April 1964.
- Dantzig, G. B., S. Johnson, and W. White, A Linear Programming Approach to the Chemical Equilibrium Problem, RAND Report P-1060, The Rand Corporation, Santa Monica, CA, April 1958.
- Dantzig, G. B., and A. Orden, Notes on Linear Programming: Part II Duality Theorems, Research Memorandum RM-1265, The Rand Corporation, Santa Monica, CA, October 1953.
- Dantzig, G. B., A. Orden, and P. Wolfe, "The Generalized Simplex Method for Minimizing a Linear Form Under Linear Inequality Restraints," *Pacific Journal of Mathematics*, 5(2), pp. 183-195, June 1955.
- Dantzig, G. B., and W. Orchard-Hays, Notes on Linear Programming: Part V Alternate Algorithm for the Revised Simplex Method Using Product Form for the Inverse, Research Memorandum RM-1268, The RAND Corporation, Santa Monica, CA, November 1953.
- Dantzig, G. B., and W. Orchard-Hays, "The Product Form for the Inverse in the Simplex Method," *Mathematical Tables and Aids to Computation*, 8(46), pp. 64-67, 1954.
- Dantzig, G. B., and R. M. Van Slyke, Generalized Upper Bounded Techniques for Linear Programming 1, 11, ORC reports 64-17 (1964), 64-18 (1965), Operations Research Center, University of California, Berkeley, CA.
- Dantzig, G. B. and P. Wolfe, "Decomposition Principle for Linear Programs," *Operations Research*, **8**(1), pp. 101-111, January-February 1960.
- Dantzig, G. B., and P. Wolfe, "The Decomposition Algorithm for Linear Programs," *Econometrica*, **29**(4), pp. 767-778, October, 1961.
- Dantzig, G. B., and P. Wolfe, Linear Programming in a Markov Chain. Notes on Linear Programming and Extensions. Part 59, Research Memorandum RM2957-PR, The Rand Corporation, Santa Monica, CA, April 1962.
- de Ghellinck, G., and J.-P. Vial, "A Polynomial Newton Methods for Linear Programming," *Algorithmica*, 1(4), pp. 425-454, 1986.

- de Ghellinck, G., and J. Vial, "An Extension of Karmarkar's Algorithm for Solving a System of Linear Homogeneous Equations on the Simplex," *Mathematical Programming*, 39(1), pp. 79-92, 1987.
- Denardo, E. V., "On Linear Programming in a Markov Decision Problem," Management Science, 16(5), pp. 281-288, January 1970.
- Dennis, J. B., *Mathematical Programming and Electrical Networks*, John Wiley & Sons, NY, 1959.
- Dennis, J. E., A. M. Morshedi, and K. Turner, "A Variable-Metric Variant of the Karmarkar Algorithm for Linear Programming," *Mathematical Programming*, 39(1), pp. 1-30, 1987.
- Dent, J. B., and H. Casey, *Linear Programming and Animal Nutrition*, J. B. Lippincott Co., Philadelphia, PA, 1968.
- Desaulniers, G., J. Desrosiers, and M. M. Solomon, "Accelerating Strategies in Column Generation Methods for Vehicle Routing and Crew Scheduling Problems," In C. C. Ribeiro and P. Hansen, Eds., *Essays and Surveys in Metaheuristics*, pp. 309-324, Boston, Kluwer, 2001.
- Desrosiers, J. and M. E. Lubbecke, "A Primer in Column Generation," in Column Generation, G. Desaulniers, J. Desrosiers, and M. M. Solomon, Eds., pp. 1-32, Springer, New York, NY, 2005.
- Dial, R., F. Glover, D. Karney, and D. Klingman, "A Computational Analysis of Alternative Algorithms and Labeling Techniques for Finding Shortest Path Trees," *Networks*, 9, pp. 215-248, 1979.
- Dickson, J. C., and F. P. Frederick, "A Decision Rule for Improved Efficiency in Solving Linear Programming Problems with the Simplex Algorithm," *Communications of the ACM*, 3, pp. 509-512, 1960.
- Dijkstra, E. W., "A Note on Two Problems in Connection with Graphs," Numerical Mathematics, 1, pp. 269-271, 1959.
- Dikin, I. I., "Iterative Solution of Problems of Linear and Quadratic Programming," *Soviet Mathematics Doklady*, **8**, pp. 674-675, 1967.
- Dikin, I. I., "On the Speed of an Iterative Process," Upraulyaemye Sistemi, 12, pp. 54-60, 1974.
- Doig, A. G., "The Minimum Number of Basic Feasible Solutions to a Transportation Problem," *Journal of the Operational Research Society*, 14(4), pp. 387-391, 1963.
- Doig, A. G., and A. H. Land, "An Automatic Method of Solving Discrete Programming Problems," *Econometrica*, **28**, pp. 497-520, 1960.
- Dongarra, J. J., C. B. Moler, J. R. Bunch, and G. W. Stewart, "LINPACK User's Guide," SIAM, Philadelphia, PA, 1979.
- Dorfman, R., Application of Linear Programming to the Theory of the Firm, University of California Press, Berkeley, CA, 1951.
- Dorfman, R., P. A. Samuelson, and R. M. Solow, *Linear Programming and Economic Analyses*, McGraw-Hill Book Co., NY, 1958.
- Dreyfus, S. E., "An Appraisal of Some Shortest Path Algorithms," *Operations Research*, 17(3), pp. 395-412, 1969.
- du Merle, O., D. Villeneuve, J. Desrosiers, and P. Hansen, "Stabilized Column Generation," *Discrete Mathematics*, **194**, pp. 229-237, 1999.

- Duffin, R. J., "Infinite Programs," in H. W. Kuhn and A. W. Tucker (eds.), Linear Inequalities and Related Systems, Annals of Mathematics Study No. 38, pp. 157-170, Princeton University Press, Princeton, NJ, 1956.
- Duffin, R. J., The Extremal Length of a Network, Office of Technical Services, Document No. AD-253 665, 1961.
- Duffin, R. J., "Dual Programs and Minimum Costs," Journal of the Society for Industrial and Applied Mathematics, 10, pp. 119-123, 1962.
- Duffin, R. J., "Convex Analysis Treated by Linear Programming," *Mathematical Programming* (Netherlands), 4(2), pp. 125-143, April 1973.
- Dunagan, J. and S. Vempala, "A Simple Polynomial-Time Rescaling Algorithm for Solving Linear Programs," *Mathematical Programming*, Series A, 114, pp. 101-114, 2008.
- Dyer, M. E., and L. G. Proll, "An Algorithm for Determining all Extreme Points of a Convex Polytope," *Mathematical Programming*, **12**, pp. 81-96, 1977.
- Eckhardt, U., "Theorems on the Dimension of Convex Sets," *Linear Algebra* and its Applications, 12, pp. 63-76, 1975.
- Edmonds, J., "Paths, Trees, and Flowers," *Canadian Journal of Mathematics*, pp. 449-467, 1965.
- Edmonds, J., and R. M. Karp, "Theoretical Improvements in Algorithmic Efficiency for Network Flow Problems," *Journal of the ACM*, **19**(2), pp. 248-264, April 1972.
- Egerváry, E., "On Combinatorial Properties of Matrices (1931)," translated by H. W. Kuhn, Paper No. 4, George Washington University Logistics Research Project, 1954.
- Eggleston, H. G., Convexity, Cambridge University Press, NY, 1958.
- Eisemann, K., "The Primal-Dual Method for Bounded Variables," *Operations Research*, **12**(1), pp. 110-121, January-February 1964.
- Elam, J., F. Glover, and D. Klingman, "A Strongly Convergent Primal-Simplex Algorithm for Generalized Networks," *Mathematics of Operations Research*, 4(1), pp. 39-59, 1979.
- Elmaghraby, S. E., "Sensitivity Analysis of Multiterminal Flow Networks," *Operations Research*, **12**(5), pp. 680-688, September-October 1964.
- Elmaghraby, S. E., "The Theory of Networks and Management Science. Part I," Management Science, 17(1), pp. 1-34, September 1970.
- Elmaghraby, S. E., "The Theory of Networks and Management Science. Part II," *Management Science*, **17**(2), pp. B54-1171, October 1970.
- Engquist, M., "A Successive Shortest Path Algorithm for the Assignment Problem," *INFOR*, **20**(4), pp. 370-384, 1982.
- Eriksson, J. R., "An Iterative Primal-Dual Algorithm for Linear Programming," Report LITH-MAT-R-1985-10, Institute of Technology, Linkoping University, S-581 83 Linkoping, Sweden, 1985.
- Evans, J. R., "A Combinatorial Equivalence Between a Class of Multicommodity Flow Problems and the Capacitated Transportation Problem," *Mathematical Programming*, 10(3), pp. 401-404, 1976.
- Even, S., Graph Algorithms, Computer Science Press, Maryland, 1979.

- Everett, H., "Generalized Lagrange Multiplier Method for Solving Problems of Optimum Allocation of Resources," *Operations Research*, 11, pp. 399-417, 1963.
- Falk, J. E., "Lagrange Multipliers and Nonlinear Programming," Journal of Mathematical Analysis and Applications, 19, pp. 141-159, 1967.
- Farbey, B. A., A. H. Lard, and J. D. Murchland, "The Cascade Algorithm for Finding All Shortest Distances in a Directed Graph," *Management Science*, 14(1), pp. 19-28, September 1967.
- Farkas, J., " Uber die Theorie der einfachen Ungleichungen," Journal Flir die Reine und Angewandte Mathematik, **124**, pp. 1-27, 1901.
- Fathi, Y., and C. Tovey, "Affirmative Action Algorithms," *Mathematical Programming*, 34, pp. 292-301, 1986.
- Ferguson, A. R., and G. B. Dantzig, Notes on Linear Programming: Part XVI The Problem of Routing Aircraft – a Mathematical Solution, Research Memorandum, RM-1369, also RAND Paper P-561, 1954, also Aeronautical Engineering Review, 14(4), pp. 51-55, April 1955.
- Ferguson, A. R., and G. B. Dantzig, "The Allocation of Aircraft to Routes An Example of Linear Programming Under Uncertain Demand," *Management Science*, 3(1), pp. 45-73, October 1956.
- Fisher, F. P., "Speed Up the Solution to Linear Programming Problems," Journal of Industrial Engineering, 12(6), pp. 412-416, November-December 1961.
- Fletcher, R., and M. J. D. Powell, "On the Modification of LDLT Factorizations," *Mathematics of Computation*, pp. 1067-1087, 1974.
- Flood, M. M., "On the Hitchcock Distribution Problem," Pacific Journal of Mathematics, 3(2), 1953.
- Flood, M. M., "Application of Transportation Theory to Scheduling a Military Tanker Fleet," *Operations Research*, **2**(2), pp. 150-162, 1954.
- Flood, M. M., "An Alternative Proof of a Theorem of Konig as an Algorithm for the Hitchcock Distribution Problem," in R. Bellman and M. Hall (eds.), *Proceedings of Symposia in Applied Mathematics, American Mathematical Society*, Providence, RI, pp. 299-307, 1960.
- Flood, M. M., "A Transportation Algorithm and Code," Naval Research Logistics Quarterly, 8(3), pp. 257-276, September 1961.
- Florian, M., and P. Robert, "A Direct Search Method to Locate Negative Cycles in a Graph," *Management Science*, **17**(5), pp. 307-310, January 1971.
- Floyd, R. W., "Algorithm 97: Shortest Path," Communications of the ACM, 5(6), p. 345, 1962.
- Ford, L. R., and D. R. Fulkerson, "Maximal Flow Through a Network," *Canadian Journal of Mathematics*, **8**(3), pp. 399-404, 1956.
- Ford, L. R., and D. R. Fulkerson, "A Simple Algorithm for Finding Maximal Network Flows and an Application to the Hitchcock Problem," *Canadian Journal of Mathematics*, 9(2), pp. 210-218, 1957.
- Ford, L. R., and D. R. Fulkerson, "Solving the Transportation Problem," Management Science, 3(1), pp. 24-32, 1956.

- Ford, L. R., and D. R. Fulkerson, "A Primal-Dual Algorithm for the Capacitated. Hitchcock Problem," Naval Research Logistics Quarterly, 4(1), pp. 47-54, 1957.
- Ford, L. R., and D. R. Fulkerson, "Constructing Maximal Dynamic Flows from Static Flows," *Operations Research*, 6(3), pp. 419-433, 1958a.
- Ford, L. R., and D. R. Fulkerson, "Suggested Computation of Maximal Multi-Commodity Network Flows," *Management Science*, 5(1), pp. 97-101, October 1958b.
- Ford, L. R., and D. R. Fulkerson, *Flows in Networks*, Princeton University Press, Princeton, NJ, 1962.
- Forrest, J. J. H., and J. Tomlin, "Implementing Interior Point Linear Programming Methods in the Optimization Subroutine Library," *Mathematical Programming Systems* RJ 7400 (69202), IBM, 1990.
- Forrest, J. J. H., and J. A. Tomlin, "Updating Triangular Factors of the Basis to Maintain Sparsity in the Product Form Simplex Method," *Mathematical Programming*, 2, pp. 263-278, 1972.
- Fox, B., "Finding Minimal Cost-Time Ratio Circuits," Operations Research, 17(3), pp. 546-551, May-June 1969.
- Frank, H., and I. T. Frisch, Communication, Transmission, and Transportation Networks, Addison-Wesley, Reading, Mass., 1971.
- Francis, R. L., and J. A. White, *Facility Layout and Location*, Prentice-Hall, Englewood Cliffs, NJ, 1974.
- Frazer, R. J., *Applied Linear Programming*, Prentice-Hall, Englewood Cliffs, NJ, 1968.
- Fredman, M. L., and R. E. Tarjan, "Fibonacci Heaps and their Uses in Improved Network Optimization Algorithms," *Proceedings of the 25th IEEE Symposium on the Foundations of Computer Science*, pp. 338-346, 1984.
- Frendewey, J., and F. Glover, "Improved Algorithmic and Computational Procedures for Large Scale Embedded Network Linear Programming Problems," ORSA/TIMS Meeting, Houston, TX, October 1981.
- Freund, R. M., "Postoptimal Analysis of a Linear Program under Simultaneous Changes in Matrix Coefficients," *Mathematical Programming Study 24*, ed. R. W. Cottle, pp. 1-13, 1985.
- Freund, R. M. and S. Mizuno, "Interior Point Methods: Current Status and Future Directions," *OPTIMA*, 51, pp. 1-9, October 1996.
- Frisch, K. R., "The Logarithmic Potential Method of Convex Programming," Memorandum of May 13, 1955, University Institute of Economics, Oslo, 1955.
- Frisch, R., "The Multiplex Method for Linear Programming," Memorandum of Social Economic Institute, University of Oslo, Oslo, Norway, 1955.
- Fulkerson, D. R., "A Network Flow Feasibility Theorem and Combinatorial Applications," *Canadian Journal of Mathematics*, **11**(3), pp. 440-451, 1959.
- Fulkerson, D. R., "Increasing the Capacity of a Network, the Parametric Budget Problem," *Management Science*, **5**(4), pp. 472-483, July 1959.
- Fulkerson, D. R., "On the Equivalence of the Capacity-Constrained Transshipment Problem and the Hitchcock Problem," Research

Memorandum RM2480, The Rand Corporation, Santa Monica, CA, 1960.

- Fulkerson, D. R., "An Out-of-Kilter Method for Minimal Cost Flow Problems," Journal of the Society for Industrial and Applied Mathematics, 9(1), pp. 18-27, 1961a.
- Fulkerson, D. R., "A Network Flow Computation for Project Cost Curves," Management Science, 7(2), pp. 167-178. January 1961b.
- Fulkerson, D. R., "Flow Networks and Combinatorial Operations Research," *The American Mathematical Monthly*, 73(2), pp. 115-138, February 1966.
- Fulkerson, D. R., "Networks, Frames, and Blocking Systems," *Mathematics of the Decision Sciences, Part* 1, Lectures in Applied Mathematics, 11 (eds. G. B. Dantzig and A. F. Veinott), American Mathematical Society, pp. 304-334,1968.
- Fulkerson, D. R., and G. B. Dantzig, "Computations of Maximal Flows in Networks," Naval Research Logistic Quarterly, 2(4), pp. 277-283, December 1955.
- Gacs, P., and L. Lovasz, "Khacian's Algorithm for Linear Programming," *Mathematical Programming Study 14*, North-Holland, Amsterdam, The Netherlands, pp. 61-68, January 1981.
- Gal, T., "Shadow Prices and Sensitivity Analysis Under Degeneracy," OR Spektrum, 8, pp. 59-71, 1986.
- Gale, D., "Neighboring Vertices on a Convex Polyhedron," in H. W. Kuhn and A. W. Tucker (eds.), Linear Inequalities and Related Systems, Annals of Mathematics Study No. 38, Princeton University Press, Princeton, NJ, pp. 255-263, 1956.
- Gale, D., "A Theorem on Flows in Networks," Pacific Journal of Mathematics, 7, pp. 1073-1082, 1957.
- Gale, D., Transient Flows in Networks, Research Memorandum RM-2158, The Rand Corporation, Santa Monica, CA, 1958.
- Gale, D., The Theory of Linear Economic Models, McGraw-Hill Book Co., NY, 1960.
- Gale, D., On the Number of Faces of a Convex Polytope, Technical Report No. 1, Department of Mathematics, Brown University, 1962.
- Gale, D., H. W. Kuhn, and A. W. Tucker, "Linear Programming and the Theory of Games," Chapter 19 of T. C. Koopmans (ed.), Activity Analysis of Production and Allocation, Cowles Commission Monograph 13, John Wiley & Sons, NY, 1951.
- Garey, M. R., and D. S. Johnson, *Computers and Intractability: A Guide to the Theory of NP-Completeness*, Freeman, San Francisco, 1979.
- Garfinkel, R. S., and G. L. Nemhauser, *Integer Programming*, John Wiley & Sons, NY, 1972.
- Garvin, W. W., Introduction to Linear Programming, McGraw-Hill Book Co., NY, 1960.
- Garvin, W. W., H. W. Crandall, J. B. John, and R. A. Spellman, "Application of Linear Programming in the Oil Industry," *Management Science*, 3(4), pp. 407-430, July 1957.

- Gass, S. I., "A First Feasible Solution to the Linear Programming Problem," in H. Antosiewicz (ed.), *Proceedings of the Second Symposium in Linear Programming*, Vols. 1 and 2, DCS/Comptroller, Headquarters, U.S. Air Force, Washington, D.C., pp. 495-508, January, 1955.
- Gass, S. I., *Linear Programming: Methods and Applications*, 4th ed., McGraw-Hill, NY, 1975.
- Gass, S. I., The Dualplex Method for Large-scale Linear Programs, ORC Report 66-15, Operations Research Center, University of California, Berkeley, CA, June 1966.
- Gass, S. I., and T. Saaty, "The Computational Algorithm for the Parametric Objective Function," *Naval Research Logistics Quarterly*, **2**(1-2), pp. 39-45, 1955.
- Gass, S. I., and T. L. Saaty, "Parametric Objective Function. Part II: Generalization," *Operations Research*, 3(4), pp. 395-401, 1955.
- Gassner, Betty J., "Cycling in the Transportation Problem," Naval Research Logistics Quarterly, 11(1), pp. 43-58, March 1964.
- Gay, D. M., "Electronic Mail Distribution of Linear Programming Test Problems," COAL Newsletter, 13, pp. 10-12, 1985.
- Gay, D. M., "A Variant of Karmarkar's Linear Programming Algorithms for Problems in Standard Form," *Mathematical Programming*, **37**, pp. 81-90, 1987.
- Geary, R. C., and M. C. McCarthy, *Elements of Linear Programming, with Economic Applications*, Charles Griffin & Co., London, 1964.
- Geoffrion, A. M., "Primal Resource-Directive Approaches for Optimizing Nonlinear Decomposable Systems," Operations Research, 18(3), pp. 375-403, May-June 1970.
- Geoffrion, A. M., "Duality in Nonlinear Programming: A Simplified Applications-Oriented Development," *SIAM Review*, **13**, pp. 1-37, 1971.
- Geoffrion, A. M., "Generalized Benders Decomposition," Journal of Optimization Theory and Applications, 10, pp. 237-260, 1972.
- Geoffrion, A. M., "Lagrangean Relaxation for Integer Programming," Mathematical Programming Study, Number 2, pp. 82-114, 1974.
- Geoffrion, A. M., "The Purpose of Mathematical Programming is Insight, Not Numbers," *Interfaces*, 7(1), pp. 81-92, 1976.
- Geoffrion, A. M., "An Introduction to Structural Modeling," *Management Science*, **33**(5), pp. 547-588, 1987.
- George, J. A., and M. T. Heath, "Solution of Sparse Linear Least Squares Problems Using Givens Rotations," *Linear Algebra and Its Applications*, 34, pp. 69-83, 1980.
- Gibbs, D., F. Glover, D. Klingman, and M. Mead, "A Comparison of Pivot Selection Rules for Primal Simplex Based Network Codes," *Operations Research Letters*, **2**(5), pp. 199-202, 1983.
- Gill, P. E., G. H. Golub, W. Murray, and M. A. Saunders, "Methods for Modifying Matrix Factorizations," *Mathematics of Computation*, 28, pp. 505-535, 1974.
- Gill, P. E., and W. Murray, "A Numerical Investigation of Ellipsoid Algorithms for Large-Scale Linear Programming," Technical Report SOL 80-27,

Systems Optimization Laboratory, Stanford University, Stanford, CA, October 1980.

- Gill, P. E., W. Murray, M. A. Saunders, J. A. Tomlin, and M. H. Wright, "On Projected Newton Barrier Methods for Linear Programming and an Equivalence to Karmarkar's Projective Method," *Mathematical Programming*, 36, pp. 183-209, 1986.
- Gill, P. E., W. Murray, M. A. Saunders, and M. H. Wright, "A Note on Nonlinear Approaches to Linear Programming," Technical Report SOL 86-7, Department of Operations Research, Stanford University, Stanford, CA 94305, 1986.
- Gill, P. E., W. Murray, M. A. Saunders, and M. H. Wright, "Practical Anti-Cycling Procedure for Linear and Nonlinear Programming," Technical Report SOL 88-4, Systems Optimization Laboratory, Department of Operations Research, Stanford University, Stanford, CA 94305, July 1988.
- Gilmore, P. C., and R. E. Gomory, "A Linear Programming Approach to the Cutting Stock Problem-Part 1," *Operations Research*, 9, pp. 849-859, 1961.
- Gilmore, P. C., and R. E. Gomory, "A Linear Programming Approach to the Cutting Stock Problem – Part 2," *Operations Research*, **11**(6), pp. 863-887, 1963.
- Glassey, C. R., "Nested Decomposition and Multi-Stage Linear Programs," Management Science, 20(3), pp. 282-292, November 1973.
- Glickman, T., and H. D. Sherali, "Large-Scale Network Distribution of Pooled Empty Freight Cars Over Time, With Limited Substitution and Equitable Benefits," *Transportation Research, B (Methodology)*, **19**(2), pp. 85-94, 1985.
- Glicksman, M. A., *Linear Programming and Theory of Games*, John Wiley & Sons, NY, 1963.
- Glover, F., "A New Foundation for a Simplified Primal Integer Programming Algorithm," *Operations Research*, **16**(4), pp. 727-740, July-August, 1968.
- Glover, F., R. Glover, and D. Klingman, "Threshold Assignment Algorithm," Mathematical Programming Study 26, pp. 12-37, 1986.
- Glover, F., D. Karney, and D. Klingman, "The Augmented Predecessor Index Method for Locating Stepping-Stone Paths and Assigning Dual Prices in Distributions Problems," *Transportation Science*, 6, pp. 171-180, 1972.
- Glover, F., D. Karney, and D. Klingman, "Implementation and Computational Comparisons of Primal, Dual and Primal-Dual Computer Codes for Minimum Cost Network Flow Problems," *Networks*, 4(3), pp. 191-212, 1974a.
- Glover, F., D. Karney, D. Klingman, and A. Napier, "A Computational Study on Start Procedures, Basis Change Criteria, and Solution Algorithms for Transportation Problems," *Management Science*, **20**(5), pp. 793-813, 1974b.

- Glover, F., D. Karney, D. Klingman, and R. Russell, "Solving Singly Constrained Transshipment Problems," *Transportation Science*, **12**(4), pp. 277-297, 1978.
- Glover, F., and D. Klingman, "Comments on Note by Hatch on Network Algorithms," *Operations Research*, **29**(2), pp. 370-373, 1978.
- Glover, F., and D. Klingman, "The Simplex SON Algorithm for LP/Embedded Network Problems," *Mathematical Programming Study*, 15, pp. 148-176, 1981.
- Glover, F., and D. Klingman, "Recent Developments in Computer Implementation Technology for Network Flow Algorithms," *INFOR*, 20(4), pp. 433-452, 1982.
- Glover, F., and D. Klingman, "Basic Dual Feasible Solutions for a Class of Generalized Networks," *Operations Research*, **20**, pp. 126-136, 1972.
- Glover, F., D. Klingman, and R. S. Barr, "An Improved Version of the Out-of-Kilter Method and a Comparative Study of Computer Codes," Report CS-102, Center for Cybernetic Studies, University of Texas, Austin, TX, 1972.
- Glover, F., D. Klingman, M. Mead, and J. Mote, "A Note on Specialized Versus Unspecialized Methods for Maximum-Flow Problems," *Naval Research Logistics Quarterly*, **31**, pp. 63-65, 1984b.
- Glover, F., D. Klingman, J. Mote, and D. Whitman, "A Primal Simplex Variant for the Maximum-Flow Problem," *Naval Research Logistics Quarterly*, 31, pp. 41-61, 1984a.
- Glover, F., D. Klingman, and N. Phillips, "A New Polynomially Bounded Shortest Path Algorithm," *Operations Research*, **33**(1), pp. 65-73, 1985a.
- Glover, F., D. D. Klingman, N. V. Phillips, and R. F. Schneider, "New Polynomial Shortest Path Algorithms and Their Computational Attributes," *Management Science*, **31**(9), pp. 1106-1128, 1985b.
- Glover, F., D. Klingman, and J. Stutz, "Augmented Threaded Index Method for Network Optimization," *INFOR*, **12**(3), pp. 293-298, 1974.
- Glover, F., D. Klingman, and J. Stutz, "Extensions of the Augmented Predecessor Index Method to Generalized Network Problems," *Transportation Science*, 7(4), pp. 377-384, 1974.
- Golden, B. L., and T. L. Magnanti, "Deterministic Network Optimization: A Bibliography," *Networks*, 7(2), pp. 149-183, 1977.
- Goldfarb, D., "Efficient Dual Simplex Algorithms for the Assignment Problem," *Mathematical Programming*, **33**, pp. 187-203, 1985.
- Goldfarb, D., J. Hao, and S. Kai, "Anti-stalling Pivot Rules for the Network Simplex Algorithms," *Networks*, 20, pp. 79-91, 1990.
- Goldfarb, D., and Y. Lin, "Combinatorial Interior Point Methods for Generalized Network Flow Problems," *Mathematical Programming* (Series A), 93(2), pp. 227-246, 2002.
- Goldfarb, D., and S. Mehrotra, "A Relaxed Version of Karmarkar's Method," *Mathematical Programming*, **40**(3), pp. 289-316, 1988.
- Goldfarb, D., and J. K. Reid, "A Practicable Steepest-Edge Simplex Algorithm," *Mathematical Programming*, **12**, pp. 361-371, 1977.

- Goldfarb, D., and W. Y. Sit, "Worst Case Behavior of Steepest Edge Simplex Method," *Discrete Applied Mathematics*, 1, pp. 277-285, 1979.
- Goldman, A. J., "Resolution and Separation Theorems for Polyhedral Convex Sets," in H. W. Kuhn and A. W. Tucker (eds.), *Linear Inequalities and Related Systems*, Annals of Mathematics Study No. 38, Princeton University Press, Princeton, NJ, pp. 41-51, 1956.
- Goldman, A. J., and D. Kleinman, "Examples Relating to the Simplex Method," Operations Research, 12(1), pp. 159-161, 1964.
- Goldman, A. J., and A. W. Tucker, "Theory of Linear Programming," in H. W. Kuhn and A. W. Tucker (eds.), *Linear Inequalities and Related Systems*, *Annals of Mathematics Study*, Number **38**, Princeton University Press, Princeton, NJ, pp. 53-98, 1956.
- Goldman, A. J., and A. W. Tucker, "Polyhedral Convex Cones," in H. W. Kuhn and A. W. Tucker (eds.), *Linear Inequalities and Related Systems, Annals* of Mathematics Study, Number 38, Princeton University Press, Princeton, NJ, pp. 19-39, 1956.
- Golomski, W. A., "Linear Programming in Food Blending," Annual Convention Transactions, 17th Annual Convention, American Society for Quality Control, pp. 147-152, 1963.
- Golub, G. H., and C. F. Van Loan, *Matrix Computations*, Johns Hopkins University Press, 1983.
- Gomory, R. E., An Algorithm for the Mixed Integer Problem, Research Memorandum RM-2597, The Rand Corporation, Santa Monica, CA, 1960.
- Gomory, R. E., "An Algorithm for Integer Solutions to Linear Programs," in R.
  L. Graves and P. Wolfe (eds.), *Recent Advances in Mathematical Programming*, McGraw-Hill Book Co., NY, pp. 269-302, 1963a.
- Gomory, R. E., "All-Integer Integer Programming Algorithm," in J. F. Muth and G. L. Thompson (eds.), *Industrial Scheduling*, Prentice-Hall, Englewood Cliffs, NJ, pp. 193-206,1963b.
- Gomory, R. E., and W. J. Baumol, "Integer Programming and Pricing," *Econometrica*, 28(3), pp. 521-550, 1960.
- Gomory, R. E., and T. C. Hu, "Multi-Terminal Network Flows," *SIAM*, **9**(4), pp. 551-570, 1961.
- Gomory, R. E., and T. C. Hu, "An Application of Generalized Linear Programming to Network Flows," *SIAM*, **10**(2), pp. 260-283, 1962.
- Gomory, R. E., and T. C. Hu, "Synthesis of a Communication Network," *SIAM* **12**(2), pp. 348-369, June 1964.
- Goncalves, A. S., "Basic Feasible Solutions and the Dantzig-Wolfe Decomposition Algorithm," *Operations Research Quarterly*, **19**(4), pp. 465-469, December 1968.
- Gonzaga, C. C., "A Conical Projection Algorithm for Linear Programming," Memo No. UCB/ERL M85/61, Electronics Research Laboratory, College of Engineering, University of California, Berkeley, CA 94720, 1985.
- Gonzaga, C., "An Algorithm for Solving Linear Programming Problems in  $O(n^3L)$  Operations," Memo No. UCB/ERL M87/10, Electronics

Research Laboratory, College of Engineering, University of California, Berkeley, CA 94720,1987a.

- Gonzaga, C. C., "Search Directions for Interior Linear Programming Methods," Memo #UCB/ERL M87/44, Electronics Research Laboratory, College of Engineering, University of California, Berkeley, CA 94720, 1987b.
- Gonzaga, C. D., "Polynomial Affine Algorithms for Linear Programming," Department of Systems Engineering and Computer Science, COPPE-Federal University of Rio de Janeiro, Caixa Postal 6811, 21941 Rio de Janeiro, RJ, Brazil, ES-139/88, 1988.
- Gorham, W., "An Application of a Network Flow Model to Personnel Planning," *IEEE Transactions on Engineering Management*, **10**(3), pp. 121-123, September 1963.
- Gould, F. J., "Proximate Linear Programming: A Variable Extreme Point Method," *Mathematical Programming*, 3(3), pp. 326-338, December 1972.
- Granot, F., and D. Klingman, "Editorial: Some Recent Advances in the Theory, Computation, and Applications of Network Flow Models," *INFOR*, 20(4), pp. 285-286, 1982.
- Graves, R. L., and P. Wolfe (eds.), *Recent Advances in Mathematical Programming*, McGraw-Hill Book Co., NY, 1963.
- Greenberg, H., "Modification of the Primal-Dual Algorithm for Degenerate Problems," *Operations Research*, **16**(6), pp. 1227-1230, November-December 1968.
- Greenberg, H. J., "A Functional Description of ANALYZE: A Computer-Assisted Analysis System for Linear Programming Models," ACM Transactions on Mathematical Software, 9(1), pp. 18-56, 1983.
- Greenberg, H. J., "An Analysis of Degeneracy," Naval Research Logistics Quarterly, 33, pp. 635-656, 1986.
- Greenberg, H. J., "Consistency, Redundancy, and Implied Equalities in Linear Systems," Annals of Mathematics and Artificial Intelligence, 17, pp. 37-83, 1996.
- Greenberg, H. J., and F. H. Murphy, "Approaches to Diagnosing Infeasible Linear Program," ORSA Journal on Computing, 3, pp. 253-261, 1991.
- Grigoriadis, M. D., "A Dual Generalized Upper Bounding Technique," Management Science, 17(5), pp. 269-284, January 1971.
- Grigoriadis, M. D., and W. W. White, "A Partitioning Algorithm for the Multicommodity Network Flow Problem," *Mathematical Programming*, 3(1), pp. 157-177, 1972a.
- Grigoriadis, M. D., and W. W. White, "Computational Experience with a Multicommodity Network Flow Algorithm," in R. Cottle and J. Krarup (eds.), Optimization Methods for Resource Allocation, English University Press, 1972b.
- Grinold, R. C., "A Multicommodity Max-Flow Algorithm," *Operations Research*, **16**, pp. 1234-1238, 1968.
- Grinold, R. C., "A Note on Multicommodity Max-Flow Algorithm," *Operations Research*, **17**, p. 755, 1969.

- Grinold, R. C., "Calculating Maximal Flows in a Network with Positive Gains," working paper WP CP-337, Center for Research in Management Science, University of California, Berkeley, CA, 1971.
- Grinold, R. C., "Steepest Ascent for Large Scale Linear Programs," SIAM Review, 14, pp. 447-464, 1972.
- Gross, O., "The Bottleneck Assignment Problem," Paper P-1630, The Rand Corporation, Santa Monica, CA, March 1959.
- Gross, O., "A Linear Program of Prager's. Notes on Linear Programming and Extensions," Part 60, Research Memorandum RM-2993-PR, The Rand Corporation, Santa Monica, CA, April 1962.
- Grotschel, M., L. Lovasz, and A. Schrijver, "The Ellipsoid Method and its Consequences in Combinatorial Optimization," *Combinatorica*, pp. 169-197, 1981.
- Grotschel, M., L. Lovasz, and A. Schrijver, *The Ellipsoid Method and Combinatorial Optimization*, Springer, Berlin, 1986.
- Grunbaum, B., Convex Polytopes, John Wiley & Sons, New York, NY, 1967.
- Guignard, M., "Lagrangean Relaxation," In M. Resende and P. Pardalos, Eds., Handbook of Applied Optimization, Oxford University Press, 2004.
- Gunther, P., "Use of Linear Programming in Capital Budgeting," Operations Research, 3(2), pp. 219-224, May 1955.
- Gutnik, L. A., "On the Problem of Cycling in Linear Programming," Dokl. A. SSR (USSR), 170(1), pp. 53-56, 1966.
- Hadley, G., Linear Algebra, Addison-Wesley, Reading, MA, 1961.
- Hadley, G., Linear Programming, Addison-Wesley, Reading, MA, 1962.
- Hadley, G., and M. A. Simonnard, "A Simplified Two-Phase Technique for the Simplex Method," Naval Research Logistics Quarterly, 6(3), pp. 221-226, 1959.
- Hagelschuer, P. B., Theory of Linear Decomposition, Springer-Verlag, NY, 1971.
- Haimovich, M., "The Simplex Method is Very Good! On the Expected Number of Pivot Steps and Related Properties of Random Linear Programs," Columbia University Press, New York, NY, 1983.
- Hakimi, S. L., "On Simultaneous Flows in a Communication Network," Document No. AD-267 090, Office of Technical Services, 1961.
- Haley, K. B., "The Existence of a Solution to the Multi-Index Problem" Operational Research Quarterly, 16(4), pp. 471-474, December, 1965.
- Halmos, P. R., and H. E. Vaughan, "The Marriage Problem," American Journal of Mathematics, 72(1), pp. 214-215, January 1950.
- Halpern, H. J., "Shortest Route with Time Dependent Length of Edges and Limited Delay Possibilities in Nodes," Zeitschrift fur Operations Research, 21, pp. 117-124, 1977.
- Harris, M. Y., "A Mutual Primal-Dual Linear Programming Algorithm," Naval Research Logistics Quarterly, 17(2), pp. 199-206, June 1970.
- Harris, P M. J., "Pivot Selection Methods of the Devex LP Code," Mathematical Programming Study, 4, pp. 30-57, 1975. (Also, see Mathematical Programming, 5, pp. 1-28, 1973.)

- Hartman, J. K., and L. S. Lasdon, "A Generalized Upper Bounding Algorithm for Multicommodity Network Flow Problems," *Networks*, 1, pp. 333-354, 1972.
- Hatch, R. S., "Benchmarks Comparing Transportation Codes Based on Primal Simplex and Primal-Dual Algorithms," *Operations Research*, 23(6), pp. 1167-1171, 1975.
- Haverly, C. A., "Results of a New Series of Case Runs Using the Karmarkar Algorithm," Haverly Systems, Inc., Denville, NJ, 1985a.
- Haverly, C. A., "Number of Simplex Iterations for Four Model Structures," Haverly Systems, Inc., Denville, NJ, 1985b.
- Haverly, C. A., "Studies on Behavior of the Karmarkar Method," Haverly Systems, Inc., Denville, NJ, 1985c.
- Heady, E. O., and W. Candler, *Linear Programming Methods*, Iowa State College Press, Ames, IA, 1958.
- Heath, M., "Some Extensions of an Algorithm for Sparse Linear Least Squares Problems," *SIAM Journal on Scientific and Statistical Computing*, **3**, pp. 233-237, 1982.
- Held, M., P. Wolfe, and H. D. Crowder, "Validation of Subgradient Optimization," *Mathematical Programming*, **6**, pp. 62-68, 1974.
- Helgason, R. V., J. L. Kennington, and H. A. Zaki, "A Parallelization of the Simplex Method," Department of Operations Research, Southern Methodist University, Dallas, TX, 1987.
- Heller, I., "Constraint Matrices of Transportation-Type Problems," Naval Research Logistics Quarterly, 4, pp. 73-78, 1957.
- Heller, I., "On Linear Programs Equivalent to the Transportation Problem," SIAM, 12(1), pp. 31-42, March 1964.
- Heller, I., and C. B. Tompkins, "An Extension of a Theorem of Dantzig's," in H. W. Kuhn and A. W. Tucker (eds.), *Linear Inequalities and Related Systems*, Annals of Mathematics Study No. 38, Princeton University Press, Princeton, NJ, pp. 247-254, 1956.
- Hertog, D. den, Interior Point Approach to Linear, Quadratic and Convex Programming Algorithms and Complexity, Kluwer Academic Publishers, Dordrecht, The Netherlands, 1994.
- Higle, J. L. and S. W. Wallace, "Sensitivity Analysis and Uncertainty in Linear Programming," *Interfaces*, **33**(4), pp. 53-66, 2003.
- Hillier, F. S., and G. J. Lieberman, *Introduction to Operations Research*, 4th ed., Holden-Day, Inc., San Francisco, CA, 1986.
- Himmelblau, D., A Decomposition of Large Scale Problems, North-Holland, Amsterdam, 1973.
- Hitchcock, F. L., "Distribution of a Product from Several Sources to Numerous Localities," *Journal of Mathematical Physics*, **20**, pp. 224-230, 1941.
- Ho, J. K., and E. Loute, "An Advanced Implementation of the Dantzig-Wolfe Decomposition Algorithm for Linear Programming," *Mathematical Programming*, 20, pp. 303-326, 1981.
- Ho, J. K., and E. Loute, "Computational Experience with Advanced Implementation of Decomposition Algorithms for Linear Programming," *Mathematical Programming*, 27(3), pp. 283-290, 1983.

- Hochbaum, D. S., "The Pseudoflow Algorithm: A New Algorithm for the Maximum-Flow Problem," Operations Research, 56(4), pp. 992-1009, 2008.
- Hoffman, A. J., "How to Solve a Linear Program," in H. Antosiewicz (ed.), Proceedings of the Second Symposium in Linear Programming, Vols. 1 and 2, DCS/Comptroller, Headquarters U.S. Air Force, Washington, DC, pp. 397-424, January, 1955.
- Hoffman, A. J., "Cycling in the Simplex Algorithm," Report No. 2974, National Bureau of Standards, Washington, DC, 1953.
- Hoffman, A. J., and J. B. Kruskal, "Integral Boundary Points of Convex Polyhedra," in H. W. Kuhn and A. W. Tucker (eds.), *Linear Inequalities* and Related Systems, Annals of Mathematics Study, Number 38, Princeton University Press, Princeton, NJ, pp. 233-246, 1956.
- Hoffman, A., N. Mannos, D. Sokolowsky, and N. Wiegmann, "Computational Experience in Solving Linear Programs," *Journal of the Society for Industrial and Applied Mathematics*, 1 (1), pp. 17-33, 1953.
- Hu, J-F. and P-Q. Pan, "An Efficient Approach to Updating Simplex Multipliers in the Simplex Algorithm," *Mathematical Programming*, Series A, 114, pp. 235-248, 2008.
- Hu, T. C., "The Maximum Capacity Route Problem," Operations Research, 9(6), pp. 898-900, November-December 1961.
- Hu, T. C., "Multi-Commodity Network Flows," *Operations Research*, **11**(3), pp. 344-360, May-June 1963.
- Hu, T. C., "On the Feasibility of Multicommodity Flows in a Network," Operations Research, 12, pp. 359-360, 1964.
- Hu, T. C., "Multi-Terminal Shortest Paths," U.S.G.R.& D.R. Order AD-618 757 from Clearinghouse, Operations Research Center, University of California, Berkeley, CA, April 1965.
- Hu, T. C., "Minimum Convex Cost Flows," Naval Research Logistics Quarterly, 13(1), pp. 1-9, March 1966.
- Hu, T. C., "Revised Matrix Algorithms for Shortest Paths in a Network," SIAM, 15(1), pp. 207-218, January 1967.
- Hu, T. C., "Laplace Equation and Network Flows," *Operations Research*, **15**(2), pp. 348-356, April 1967.
- Hu, T. C., "Decomposition Algorithm for Shortest Paths in a Network," Operations Research, 16(1), pp. 91-102, January-February 1968.
- Hu, T. C., Integer Programming and Network Flows, Addison-Wesley, Reading, MA, 1969.
- Hung, M. S., "A Polynomial Simplex Method for the Assignment Problem," Operations Research, **31**, pp. 595-600, 1983.
- Hung, A S., and J. J. Divoky, "A Computational Study of Efficient Shortest Path Algorithms," *Computers and Operations Research*, **15**(6), pp. 567-576, 1988.
- Hung, M. S., and W. O. Rom, "Solving the Assignment Problem by Relaxation," *Operations Research*, **28**(4), pp. 969-982, 1980.

- Hutson, K. R. and D. R. Shier, "Extended Dominance and a Stochastic Shortest Path Problem," *Computers and Operations Research*, **36**(2), pp. 584-596, 2009.
- Hwang, C. L., and A. S. Masud, Multiple Objective Decision Making Methods and Applications: A State of the Art Survey, Springer, NY, 1979.
- Iri, M., "A New Method of Solving Transportation Network Problems," Journal of the Operations Research Society of Japan, 3(1-2), pp. 27-87, October 1960.
- Iri, M., "An Extension of the Maximum-Flow Minimum-Cut Theorem to Multicommodity Networks," *Journal of the Operations Research Society* of Japan, 5(4), pp. 697-703, 1967.
- Iri, M., and H. Imai, "A Multiplicative Barrier Function Method for Linear Programming," *Algorithmica*, 1(4), pp. 455-482, 1986.
- Jacobs, W. W., "The Caterer Problem," Naval Research Logistics Quarterly, 1(2), pp. 154-165, 1954.
- Jarvis, J. J., "On the Equivalence Between the Node-Arc and Arc-Chain Formulations for the Multicommodity Maximal Flow Problem," *Naval Research Logistics Quarterly*, **16**, pp. 515-529, 1969.
- Jarvis, J. J., and A. M. Jezior, "Maximal Flow with Gains Through a Special Network," *Operations Research*, **20**, pp. 678-688, 1972.
- Jarvis, J. J., and P. D. Keith, "Multicommodity Flows with Upper and Lower Bounds," School of Industrial and Systems Engineering, Georgia Institute of Technology, Atlanta, GA, 1974.
- Jarvis, J. J., and J. B. Tindall, "Minimum Disconnecting Sets in Directed Multi-Commodity Networks," Naval Research Logistics Quarterly, 19, pp. 681-690, 1972.
- Jarvis, J. J., and S. Tufekci, "A Decomposition Algorithm for Locating a Shortest Path Between Two Nodes in a Network," *Networks*, **12**, pp. 161-172, 1981.
- Jensen, P. A., and J. W. Barnes, Network Flow Programming, Wiley, NY, 1980.
- Jeroslow, R. G., "The Simplex Algorithm with the Pivot Rule of Maximizing Criterion Improvement," *Discrete Mathematics*, 4, pp. 367-378, 1973.
- Jewell, W. S., "Optimal Flow through Networks," Interim Technical Report No. 8, M.I.T. Project, Fundamental Investigations in Methods of Operations Research, 1958.
- Jewell, W. S., "Optimal Flow through Networks with Gains," Operations Research, 10(4), 1962.
- Jewell, W. S., "A Primal-Dual Multicommodity Flow Algorithm," ORC Report 66-24, University of California, Berkeley, CA, 1966.
- Jewell, W. S., "Multi-Commodity Network Solutions," Research Report ORC 66-23, Mathematical Science Division, Operations Research Center, University of California, Berkeley, CA, September 1966.
- Jewell, W. S., "A Complex, Complementary Slackness, Out-of-Kilter Algorithm for Linear Programming," ORC 67-6, University of California, Berkeley, CA, 1967.
- John, F., "Extremum Problems with Inequalities as Subsidiary Conditions," in *Studies and Essays*, Wiley Interscience, NY, pp. 187-204, 1948.

- Johnson, E. L., "Programming in Networks and Graphs," Research Report ORC 65-1, University of California, Berkeley, CA, 1965.
- Johnson, E. L., "Networks and Basic Solutions," Operations Research, 14, pp. 619-623, 1966.
- Johnson, E. L., M. M. Kostreva, and U. H. Suhl, "Solving 0-1 Integer Programming Problems Arising from Large-Scale Planning Models," *Operations Research*, 33(4), pp. 803-819, 1985.
- Jones, K. L., Lustig, I. J., Farvolden, J. M., and Powell W.B., "Multicommodity Network Flows: Impact of Formulation on Decomposition," *Mathematical Programming*, 62, 95-117, 1993.
- Jones, W. G., and C. M. Rope, "Linear Programming Applied to Production Planning," *Networks*, **15**(4), December 1964.
- Jonker, R., and T. Volgenant, "Improving the Hungarian Assignment Algorithm," *Operations Research Letters*, **5**(4), pp. 171-175, 1986.
- Kahle, R. V., "Application of Linear Programming for Industrial Planning," Proceedings of the American Institute of Industrial Engineers, 1962.
- Kalaba, R. E., and M. L. Juncosa, "Optimal Design and Utilization of Communication Networks," *Management Science*, **3**(1), pp. 33-44, 1956.
- Kantorovich, L., "Mathematical Methods in the Organization and Planning of Production," Publication House of the Leningrad State University, 1939. Translated in *Management Science*, 6, pp. 366-422, 1958.
- Kantorovich, L., "On the Translocation of Masses," Compt. Rend. Academy of Sciences, U.R.S.S., 37, pp. 199-201, 1942. Translated in Management Science, 5(1), pp. 1-4, 1958.
- Kantorovich, L. V., and M. K. Gavurin, "The Application of Mathematical Methods to Problems of Freight Flow Analysis," Akademii Nauk SSSR, Moscow-Leningrad, pp. 110-138, 1949.
- Kapur, J. N., "Linear Programming in Textile Industry," *Journal of National Productivity Council* (India), 4(2), pp. 296-302, April-June 1963.
- Karlin, S., Mathematical Methods and Theory in Games, Programming and Economics, 1-2, Addison-Wesley, Reading, MA, 1959.
- Karmarkar, N., "A New Polynomial-Time Algorithm for Linear Programming," Combinatorica, 4, pp. 373-395, 1984a.
- Karmarkar, N., "Some Comments on the Significance of the New Polynomial Time Algorithm for Linear Programming," AT&T Bell Laboratories, Murray Hill, NJ, 1984b.
- Karmarkar, N., "Recent Developments in New Approaches to Linear Programming," Presented at the SIAM Conference on Optimization, Houston, May 1987.
- Karp, R. M., "Reducibility Among Combinatorial Problems," in R. E. Miller and J. W. Thatcher (Eds.), *Complexity of Computer Computations*, pp. 85-103, Plenum, NY, 1972.
- Karush, W., "Minima of Functions of Several Variables with Inequalities as Side Constraints," M.S. Thesis, Department of Mathematics, University of Chicago, 1939.
- Karush, W., "Duality and Network Flow," Report TM-1042-201-00, System Development Corporation, Document No. AD-402 643, March 1963.

- Kelley, J. E., "Parametric Programming and the Primal-Dual Algorithm," Operations Research, 7(3), pp. 327-334, 1959.
- Kelley, J. E., "The Cutting Plane Method for Solving Convex Programs," SIAM, 8(4), pp. 703-712, December 1960.
- Kelley, J. E., "Critical-Path Planning and Scheduling, Mathematical Basis," Operations Research, 9(2), pp. 296-320, May 1961.
- Kennington, J. L., "Multicommodity Network Flows: A Survey," Technical Report CP74015, Department of Computer Science and Operations Research, Southern Methodist University, 1974.
- Kennington, J. F., and R. V. Helgason, *Algorithms for Network Programming*, Wiley-Interscience, NY, 1980.
- Khachian, L. G., "A Polynomial Algorithm in Linear Programming," Soviet Mathematics Doklady, 20, pp. 191-194, 1979.
- Khachian, L. G., "Polynomial Algorithms in Linear Programming," USSR Computational Mathematics and Mathematical Physics, 20, pp. 53-72, 1980.
- Khachian, L. G., "Polynomial Algorithms in Linear Programming," Zhurnal Vichislitel'noi Matematiki i Matematicheskoi Fiziki (in Russian), 20(1), pp. 51-68, 1980. See also Gacs, P., and L. Lovasz, "Khachian's Algorithm for Linear Programming," Mathematical Programming Study, Number 14, North-Holland, Amsterdam, The Netherlands, pp. 61-68, 1981.
- Klee, V. L., "A String Algorithm for Shortest Paths in a Directed Network," Operations Research, 12(3), pp. 428-432, May-June 1964.
- Klee, V., "A Class of Linear Programming Problems Requiring a Large Number of Iterations," *Numerische Mathematik*, 7, pp. 313-321, 1965a.
- Klee, V., "Paths on Polyhedra I," Journal of the Society of Industrial and Applied Mathematics, 13, pp. 946-956, 1965b.
- Klee, V., and G. J. Minty, "How Good is the Simplex Algorithm?" in O. Shisha (Ed.), *Inequalities III*, Academic, NY, pp. 159-175, 1972.
- Klee, V., and D. W. Walkup, "The *d*-Step Conjecture for Polyhedra of Dimension  $d \le 6$ ," Acta Mathematica, 117, pp. 53-78, 1967.
- Klein, M., "A Primal Method for Minimal Cost Flows," *Management Science*, 14(3), pp. 205-220, November 1967.
- Kleitman, D. J., "An Algorithm for Certain Multi-Commodity Flow Problems," *Networks*, 1, 75-90, 1971.
- Klingman, D., "Finding Equivalent Network Formulations for Constrained Network Problems," *Management Science*, **23**(7), pp. 737-744, 1977.
- Klingman, D., A. Napier, and J. Stutz, "NETGEN: A Program for Generating Large Scale Capacitated Assignment, Transportation, and Minimum Cost Flow Network Problems," *Management Science*, **20**(5), pp. 814-821, 1974.
- Klingman, D., and R. Russell, "Solving Constrained Transportation Problems," Operations Research, 23, pp. 91-106, 1975.
- Klingman, D. D., and R. F. Schneider, "Microcomputer-Based Algorithms for Large Scale Shortest Path Problems," *Discrete Applied Mathematics*, 13, pp. 183-206, 1986.

- Knolmayer, G., "Computational Experiments in the Formulation of Linear Product-Mix and Non-Convex Production-Investment Models," *Computers and Operations Research*, 9(3), pp. 207-219, 1982.
- Kobayashi, T., "On Maximal Flow Problem in a Transportation Network with a Bundle," *Journal of the Operations Research Society of Japan*, **10**(3-4), pp. 69-75, June 1968.
- Koch, J. V., "A Linear Programming Model of Resource Allocation in a University," *Decision Sciences*, 4(4), pp. 494-504, October 1973.
- Koenigsberg, E., "Some Industrial Applications of Linear Programming," Operations Research Quarterly, 12(2), pp. 105-114, June 1961.
- Kojima, M., "Determining Basic Variables of Optimal Solutions in Karmarkar's New LP Algorithm," *Algorithmica*, 1(4), pp. 499-516, 1986.
- Kojima, M., N. Megiddo, and S. Mizuno, "A Primal-Dual Infeasible-Interior-Point Algorithm for Linear Programming," *Mathematical Programming*, 61, pp. 263-280, 1993.
- Kondor, Y., "Linear Programming of Income Tax Rates," Israel Journal of Technology (Israel), 6(5), pp. 341-354, November-December 1968.
- Koopmans, T. C., "Optimum Utilization of the Transportation System," Econometrica, 17(3-4), pp. 136-146, 1949.
- Koopmans, T. C. (ed.), Activity Analysis of Production and Allocation, Cowles Commission Monograph 13, John Wiley & Sons, NY, 1951.
- Koopmans, T. C., and S. Reiter, "A Model of Transportation," in T. C. Koopmans (ed.), Activity Analysis of Production and Allocation, John Wiley & Sons, NY, pp. 222-259, 1951.
- Kortanek, K. O., and Z. Jishan, "New Purification Algorithms for Linear Programming," Naval Research Logistics Quarterly, 35, pp. 571-583, 1988.
- Kortanek, K. O., and M. Shi, "Convergence Results and Numerical Experiments on a Linear Programming Hybrid Algorithm," *European Journal of Operational Research*, 32(1), pp. 47-61, 1987.
- Kortanek, K. O., and H. M. Strojwas, "An Application of the Charnes-Kortanek-Raike Purification Algorithm to Extreme Points and Extreme Directions," Department of Mathematics, Carnegie-Mellon University, Pittsburgh, PA, 1984.
- Kotiah, T. C. T., and D. I. Steinberg, "On the Possibility of Cycling with the Simplex Method," *Operations Research*, **26**(2), pp. 374-376, 1978.
- Kozlov, A. and L. W. Black, "Berkeley Obtains New Results with the Karmarkar Algorithm," Progress Report in *SIAM News*, **3**(19), pp. 3 and 20, 1986.
- Kruskal, J. B., "On the Shortest Spanning Subtree of a Graph and the Traveling Salesman Problem," *Proceedings of the American Mathematical Society*, 7, pp. 48-50, 1956.
- Kuhn, H. W., "The Hungarian Method for the Assignment Problem," Naval Research Logistics Quarterly, 2(1-2), pp. 83-97, March-June 1955.
- Kuhn, H. W., and R. E. Quandt, "An Experimental Study of the Simplex Method," *Proceedings of the Symposia in Applied Mathematics*, Vol. XV, pp. 107-124, American Mathematical Society, 1962.

- Kuhn, H. W., and A. W. Tucker, "Nonlinear Programming," in J. Neyman (ed.). Proceedings of the Second Berkeley Symposium on Mathematical Statistics and Probability, University of California Press, Berkeley, CA, pp. 481-492, 1950.
- Kuhn, H. W. and A. W. Tucker (eds.), Linear Inequalities and Related Systems, Annals of Mathematics Study, Number 38, Princeton University Press, Princeton, NJ, 1956.
- Kunzi, H. P., and K. Kleibohm, "The Triplex Method," Unternehmensforschung (Germany), **12**(3), pp. 145 -154, 1968.
- Kunzi, H. P., and W. Krelle, Nonlinear Programming, Blaisdell, Waltham, Mass., 1966.
- Lagernan, J. J., "A Method for Solving the Transportation Problem," Naval Research Logistics Quarterly, 14(1), pp. 89-99, March 1967.
- Land, A. H., and A. G. Doig, "An Automatic Method for Solving Discrete Programming Problems," *Econometrica*, **28**, pp. 497-520, 1960.
- Land, A. H., and S. W. Stairs, "The Extension of the Cascade Algorithm to Large Graphs," *Management Science*, **14**(1), pp. 29-33, September 1967.
- Langley, R. W., "Continuous and Integer Generalized Flow Problems," Ph.D. Dissertation, Georgia Institute of Technology, Atlanta, GA, 1973.
- Langley, R. W., and J. L. Kennington, "The Transportation Problem: A Primal Approach," 43rd ORSA National Meeting, May 1973.
- Larionov, B. A., "Abridgement of the Number of Operations in the Solution of the Transportation Problem of Linear Programming," *Trudy Tashkentskogo Instituta Inzhenernogozheleznodorognogo Transporta* (USSR), 29, pp. 211-214, 1964.
- Lasdon, L. S., "Duality and Decomposition in Mathematical Programming," *IEEE Transactions on Systems Science and Cybernetics*, 4(2), pp. 86-100, 1968.
- Lasdon, L. S., Optimization Theory for Large Systems, Macmillan, NY, 1970.
- Lavallee, R. S., "The Application of Linear Programming to the Problem of Scheduling Traffic Signals," *Operations Research*, 3(4), pp. 562, Item D5 (Abstract), 1955.
- Lawler, E. G., Combinatorial Optimization: Networks and Matroids, Holt, Rinehart and Winston, NY, 1976.
- Lawler, E. G., "Is Karmarkar's Algorithm for Real?," Presented at the EURO VII Congress on Operations Research, Bologna, Italy, 1985.
- Lee, J., "Hoffman's Circle Untangled," SIAM Review, 39(1), pp. 98-105, 1997.
- Lee, S. M., Goal Programming for Decision Analysis, Auerbach, Philadelphia, PA, 1972.
- Lemke, C. E., "The Dual Method of Solving the Linear Programming Problem," Naval Research Logistics Quarterly, 1(1), pp. 36-47, 1954.
- Lemke, C. E., "The Constrained Gradient Method of Linear Programming," SIAM, 9(1), pp. 1-17, March 1961.
- Lemke, C. E., and T. J. Powers, "A Dual Decomposition Principle," Document No. AD-269 699, 1961.
- Leontief, W. W., *The Structure of the American Economy, 1919-1939*, Oxford University Press, NY, 1951.

- Liebling, T. M., "On the Number of Iterations of the Simplex Method," Operations Research Verfahren (Germany), 17, pp. 248-264, 1973.
- Liebling, T. M., "On the Number of Iterations of the Simplex Method," *Methods* of Operations Research, XVII, V Oberwolfach-Tagung uber Operations Research, **13**(19), pp. 248-264, August 1977.
- Llewellyn, R. W., Linear Programming, Holt, Rinehart and Winston, NY, 1964.
- Lombaers, H. J. M., *Project Planning by Network Analysis*, North-Holland Publishing Co., Amsterdam, 1969.
- Lourie, J. R., "Topology and Computation of the Generalized Transportation Problem," *Management Science*, **11**(1), September 1964.
- Lovasz, L., "A New Linear Programming Algorithm -- Better or Worse than the Simplex Method?" *The Mathematical Intelligencer 2*, **3**, pp. 141-146, 1980.
- Lübbecke, M. E. and J. Desrosiers, "Selected Topics in Column Generation," Operations Research, 53(6), pp. 1007-1023, 2005.
- Luenberger, D. G., Introduction to Linear and Non-Linear Programming, Second Edition, Addison-Wesley, Reading, MA, 1984.
- Lustig, I. J., "A Practical Approach to Karmarkar's Algorithm," Technical Report Sol 85-5, Department of Operations Research, Stanford University, Stanford, CA, 1985.
- Lustig, I. J., and G. Li, "An Implementation of a Parallel Primal-Dual Interior Point Method for Multicommodity Flow Problems," *Computational Optimization and its Applications*, 1(2), pp. 141-161, 1992.
- Lustig, I. J., R. Marsten, and D. F. Shanno, "Computational Experience with a Globally Convergent Primal-Dual Predictor-Corrector Algorithm for Linear Programming," *Mathematical Programming*, 66, pp. 123-135, 1992a.
- Lustig, I. J., R. E. Marsten, and D. F. Shanno, "On Implementing Mehrotra's Predictor-Corrector Interior-Point Method for Linear Programming, *SIAM Journal on Optimization*, 2, pp. 435-449, 1992b.
- Lustig, I. J., R. Marsten, and D. F. Shanno, "Interior Point Methods for Linear Programming: Computational State of the Art," ORSA Journal on Computing 6(1), pp. 1-14, 1994a.
- Lustig, I. J., R. Marsten, and D. F. Shanno, "The Last Word on Interior Point Methods for Linear Programming – For Now, Rejoinder," ORSA Journal on Computing 6(1), pp. 35, 1994b.
- Maier, S. F., Maximal Flows Using Spanning Trees, Report 71-14, Operations Research House, Stanford University, Stanford, CA, 1971.
- Malek-Zavarei, M., and J. K. Aggarwal, "Optimal Flow in Networks with Gains and Costs," *Networks*, 1(4), pp. 355-365, 1972.
- Mandl, C., Applied Network Optimization, Academic Press, NY, 1979.
- Mangasarian, O. L., Non-Linear Programming, McGraw-Hill Book Co., NY, 1969.
- Manne, A. S., "Notes on Parametric Linear Programming," RAND Report P-468, The Rand Corporation, Santa Monica, CA, 1953.
- Manne, A. S., Scheduling of Petroleum Refinery Operations, Harvard Economic Studies, Number 48, Harvard University Press, Cambridge, MA, 1956.

- Markowitz, H. M., "The Elimination Form of the Inverse and its Application to Linear Programming," *Management Science*, **3**(3), pp. 255-269, 1957.
- Markowitz, H. M., and A. S. Manne, "On the Solution of Discrete Programming Problems," *Econometrica*, **25**(1), p. 19, January 1957.
- Maros, I. G., "A General Phase-I Method in Linear Programming," European Journal of Operational Research, 23(1), 64-77, 1986.

Marshall, C. W., Applied Graph Theory, Wiley-Interscience, NY, 1971.

- Marshall, K. T., and J. W. Suurballe, "A Note on Cycling in the Simplex Method," Naval Research Logistics Quarterly, 16, pp. 121-137, 1969.
- Marsten, R. E., "The Use of the Boxstep Method in Discrete Optimization," Mathematical Programming Study, Number 3, pp. 127-144, 1975.
- Marsten, R. E., W. W. Hogan, and J. W. Blankenship, "The Boxstep Method for Large-scale Optimization," *Operations Research*, 23, pp. 389-405, 1975.
- Martin, R. K., Large Scale Linear and Integer Optimization: A Unified Approach, Kluwer Academic Publishers, Boston, MA, 1999.
- Masse, P., and R. Gibrat, "Applications of Linear Programming to Investments in the Electric Power Industry," *Management Science*, **3**(1), pp. 149-166, January 1957.
- Mattheiss, T. H., "An Algorithm for Determining Irrelevant Constraints and all Vertices in Systems of Linear Inequalities," *Operations Research*, 1(1), pp. 247-260, 1973.
- Mattheiss, T. H., and D. S. Rubin, "A Survey and Comparison of Methods for Finding all Vertices of Convex Polyhedral Sets," *Mathematics of Operations Research*, 5(2), pp. 167-185, May 1980.
- Mattheiss, T. H., and B. K. Schmidt, "Computational Results on an Algorithm for Finding all Vertices of a Polytope," *Mathematical Programming*, 18, pp. 308-329, 1980.
- Maurras, J. F., "Optimization of the Flow Through Networks with Gains," *Mathematical Programming*, **3**, pp. 135-144, 1972.
- Maurras, J. F., K. Truemper, and M. Akgul, "Polynomial Algorithms for a Class of Linear Programs," *Mathematical Programming*, 21, pp. 121-136, 1981.
- Mayeda, W., and M. E. Van Valkenburg, "Set of Cut Sets and Optimum Flow," U.S.G.R.& D.R. Order AD-625 200 from CFSTI, Coordinated Science Laboratory, Illinois University, Urbana, IL, November 1965.
- McBride, R. D., "Efficient Solution of Generalized Network Problems," Finance and Business Economics Department, School of Business Administration, University of Southern California, April 1981.
- McGinnis, L. F., "Implementation and Testing of a Primal-Dual Algorithm for the Assignment Problem," Operations Research, 31(2), pp. 277-291, 1983.
- McIntosh, P. T., "Initial Solutions to Sets of Related Transportation Problems," *Networks*, **14**(1), pp. 65-69, March 1963.
- McKeown, P. G., "A Vertex Ranking Procedure for Solving the Linear Fixed Charge Problem," *Operations Research*, **23**(6), pp. 1183-1191, 1975.
- McMullen, P., "The Maximum Number of Faces of a Convex Polytope," Mathematika, 17, pp. 179-184, 1970.

- McShane, K. A., C. L. Monma, and D. Shanno, "An Implementation of a Primal-Dual Interior Point Method for Linear Programming," School of Operations Research and Industrial Engineering, Cornell University, Ithaca, NY 14853, 1988.
- Megiddo, N., "Is Binary Encoding Appropriate for the Problem-Language Relationship," *Theoretical Computer Science*, **19**, pp. 1-5, 1982.
- Megiddo, N., "Toward a Genuinely Polynomial Algorithm for Linear Programming," SIAM Journal of Computing, 12, pp. 347-353, 1983.
- Megiddo, N., "A Variation on Karmarkar's Algorithm," Preliminary Report, IBM Research Laboratory, San Jose, CA 95193, 1985.
- Megiddo, N., "Introduction: New Approaches to Linear Programming," Algorithmica, 1(4), pp. 387-394, 1986a.
- Megiddo, N., "Pathways to the Optimal Set in Linear Programming," Research Report RJ 5295, IBM Almaden Research Center, San Jose, CA, 1986b.
- Megiddo, N., and M. Shub, "Boundary Behavior of Interior Point Algorithms in Linear Programming," Presented at the Joint National TIMS/ORSA Meeting, New Orleans, LA, May 1987.
- Mehrotra, S., "A Self Correcting Version of Karmarkar's Algorithm," Department of Industrial Engineering and Operations Research, Columbia University, New York, NY, 1986.
- Mehrotra, S., "On Finding a Vertex Solution Using Interior Point Methods," Linear Algebra and its Applications, 152, pp. 233-253, 1991.
- Mehrotra, S., "On the Implementation of a Primal-Dual Interior Point Method," *SIAM Journal on Optimization*, **2**, pp. 575-601, 1992.
- Mehrotra, S., "Quadratic Convergence in a Primal-Dual Method," *Mathematics* of Operations Research, 18, pp. 741-751, 1993.
- Mehrotra, S. and J. S. Wang, "Conjugate Gradient Based Implementations of Interior Point Methods for Network Flow Problems," Chapter 11 in AMS Summer Conference Proceedings, SIAM, L. Adams and J. L. Nazareth, eds., pp. 124-142, 1996.
- Metzger, R. W., and R. Schwarzbeck, "A Linear Programming Application to Cupola Charging," *Journal of Industrial Engineering*, **12**(2), pp. 87-93, March-April 1961.
- Mifflin, R., "On the Convergence of the Logarithmic Barrier Function Method," Numerical Methods of Nonlinear Optimization, Academic Press, NY, pp. 367-369, 1972.
- Miller, R. E., "Alternative Optima, Degeneracy and Imputed Values in Linear Programs," *Journal of Regional Science*, **5**(1), pp. 21-39, 1963.
- Mills, G., "A Decomposition Algorithm for the Shortest-Route Problem," Operations Research, 14(2), pp. 279-291, March-April 1966.
- Minieka, E., "Optimal Flow in a Network with Gains," *INFOR*, **10**, pp. 171-178, 1972a.
- Minieka, E., "Parametric Network Flows," *Operations Research*, **20**(6), pp. 1162-1170, November-December 1972b.
- Minieka, E., Optimization Algorithms for Networks and Graphs, Marcel Dekker, NY, 1978.
- Minkowski, H., Geometry der Zahlen, Teubner, Leipzig, 2nd ed., 1910.

- Minoux, M., *Mathematical Programming: Theory and Algorithms*, John Wiley & Sons, Inc., New York, NY, 1986.
- Minty, G. J., "On an Algorithm for Solving Some Network-Programming Problems," *Operations Research*, **10**(3), pp. 403-405, May-June 1962.
- Mitra, G., M. Tamiz, J. Yadegar, and K. Darby-Dowman, "Experimental Investigation of an Interior Search Algorithm for Linear Programming," Mathematical Programming Symposium, Boston, 1985.
- Monma, C. L., "Recent Breakthroughs in Linear Programming Methods," Bell Communications Research, Morristown, NJ, 1987.
- Monma, C., and A. J. Morton, "Computational Experience with a Dual Affine Variant of Karmarkar's Method for Linear Programming," Bell Communications Research, Morristown, NJ, 1987.
- Monteiro, R. D. C., and I. Adler, "Interior Path-Following Primal-Dual Algorithms – Part 1: Linear Programming," *Mathematical Programming*, 44, pp. 27-42, 1989a.
- Monteiro, R. D. C., and I. Adler, "Interior Path-Following Primal-Dual Algorithms – Part II: Convex Quadratic Programming," *Mathematical Programming*, 44, pp. 43-66, 1989b.
- Monteiro, R. D. C., I. Adler, and M. G. C. Resende, "A Polynomial-Time Primal-Dual Affine Scaling Algorithm for Linear and Convex Quadratic Programming and its Power Series Extension," *Mathematics of Operations Research*, 15(2), pp. 191-214, 1990.
- Montemanni, R., L. M. Gambardella, and A. V. Donati, "A Branch and Bound Algorithm for the Robust Shortest Path Problem with Interval Data," *Operations Research Letters*, **32**(3), pp. 225-232, 2004.
- Moore, E. F., "The Shortest Path Through a Maze," Proceedings of the International Symposium on the Theory of Switching, Part II, April 2-5, 1957, The Annals of the Computation Laboratory of Harvard University, Vol. 30, pp. 285-292, Harvard University Press, 1959.
- Motzkin, T. S., "Beiträge zur Theorie der Linearen Ungleichungen," Ph.D. Dissertation, University of Zurich, 1936.
- Motzkin, T. S., "The Multi-index Transportation Problem," Bulletin of American Mathematical Society, 58(4), p. 494, 1952.
- Motzkin, T. S., "The Assignment Problem," Proceedings of the 6th Symposium in Applied Mathematics, McGraw-Hill Book Co., NY, pp. 109-125, 1956.
- Motzkin, T. S., and I. G. Schoenberg, "The Relaxation Method for Linear Inequalities," *Canadian Journal of Mathematics*, **6**, pp. 393-404, 1954.
- Mueller, R. K., and L. Cooper, "A Comparison of the Primal Simplex and Primal-dual Algorithms in Linear Programming," *Communications of the ACM*, **18**(11), pp. 682-686, November 1965.
- Mueller-Merbach, H., "An Approximation Method for Finding Good Initial Solutions for Transportation Problems," *Elektronische Datenverarbeitung* (Germany), 4(6), pp. 255-261, November-December 1962.
- Mueller-Merbach, H., "Several Approximation Methods for Solving the Transportation Problem," IBM-Form 78 106, IBM-Fachbibliothek (Germany), November 1963.

- Mueller-Merbach, H., "The Method of Direct Decomposition in Linear Programming," *Ablauf- und Planungsforschung* (Germany), **6**(2), pp. 306-322, April-June 1965.
- Mueller-Merbach, H., "An Improved Starting Algorithm for the Ford-Fulkerson Approach to the Transportation Problem," *Management Science*, **13**(1), pp. 97-104, September 1966.
- Meuller-Merbach, H., "Optimal Acceleration of Projects by Parametric Linear Programming," *Elektronische Datenverarbeitung* (Germany), **9**(1), pp. 33-39, January 1967.
- Muller-Hannemann, M. and K. Weihe, "On the Cardinality of the Pareto Set in Bicriteria Shortest Path Problems," *Annals of Operations Research*, **147**, pp. 269-286, 2006.
- Mulvey, J. M., "Pivot Strategies for Primal-Simplex Network Codes," *Journal* of the Association for Computing Machinery, **25**, pp. 266-270, 1978.
- Munkres, J., "Algorithms for the Assignment and Transportation Problems," *SIAM*, **5**(1), pp. 32-38, March 1957.
- Murchland, J. D., "A New Method for Finding All Elementary Paths in a Complete Directed Graph," Report LSE-TNT-22, Transport Network Theory Unit, London School of Economics, London, England, October 1965.
- Murchland, J. D., "The Once-Through Method of Finding All Shortest Distances in a Graph from a Single Origin," Report LBS-TNT-56, Transport Network Theory Unit, London School of Economics, London, England, August 1967.
- Murphy, F. H., and E. A. Stohr, "An Intelligent System for Formulating Linear Programs," *Decision Support Systems*, 2(1), pp. 39-47, 1986.
- Murtagh, B. A., Advanced Linear Programming, McGraw-Hill, NY, 1981.
- Murtagh, B. A., and M. A. Saunders, "MINOS-5.0 Users Guide," Report SOL 83-20, Department of Operations Research, Stanford University, CA, 1983.
- Murty, K. G., "Solving the Fixed Charge Problem by Ranking the Extreme Points," *Operations Research*, **16**, pp. 268-279, 1968.
- Murty, K. G., *Linear and Combinatorial Programming*, John Wiley & Sons, Inc., NY, 1976.
- Murty, K. G., "Resolution of Degeneracy in the Bounded Variable Primal Simplex Algorithm," Technical Report 78-1, Department of Industrial Engineering and Operations Research, University of Michigan, Ann Arbor, Michigan, 1978.
- Murty, K. G., Linear Programming, John Wiley & Sons, Inc. NY, 1983.
- Murty, K. G., "Faces of a Polyhedron," *Mathematical Programming Study*, pp. 1-13,1985.
- Murty, K. G., "The Gravitational Method for Linear Programming," *Opsearch*, **23**, pp. 206-214, 1986.
- Murty, K. G. and Y. Fathi, "A Feasible Direction Method for Linear Programming," Operations Research Letters, 3(3), 121-127, 1984.
- Naniwada, M., "Multicommodity Flows in a Communication Network," *Electronics Communications of Japan*, **52**, pp. 34-40, 1969.

- Nazareth, J. L., "Homotopy Techniques in Linear Programming," *Algorithmica*, 1(4), pp. 529-536, 1986.
- Nemhauser, G. L., "A Generalized Permanent Labeling Setting Algorithm for the Shortest Path Between Specified Nodes," *Journal of Mathematical Analysis and Applications*, 38, pp. 328-334, 1972.
- Nemhauser, G. L., and L. A. Wolsey, *Integer and Combinatorial Optimization*, second edition, John Wiley & Sons, Inc., New York, NY, 1998.
- Nesterov, Y., and A. Nemirovskii, Interior-Point Polynomial Algorithms in Convex Programming, SIAM, Philadelphia, PA, 1993.
- Nicholson, T. A. J., "Finding the Shortest Route Between Two Points in a Network," *The Computer Journal*, **9**(3), pp. 275-280, November 1966.
- Nickels, W., W. Rodder, L. Xu, and H.-J. Zimmermann, "Intelligent Gradient Search in Linear Programming," *European Journal of Operational Research*, 22, pp. 293-303, 1985.
- Oguz, O., "Generalized Column Generation for Linear Programming," Management Science, 48(3), pp. 444-452, 2002.
- Ohtsuka, M., "Generalization of the Duality Theorem in the Theory of Linear Programming," *Journal of Science of the Hiroshima University*, Ser. A-I (Japan), **30**(1), pp. 31-39, July 1966.
- Ohtsuka, M., "Generalized Capacity and Duality Theorems in Linear Programming," *Journal of Science of the Hiroshima University*, Ser. A-I (Japan), **30**(1), pp. 45-56, July 1966.
- Onaga, K., "Optimum Flows in General Communications Networks," Journal of the Franklin Institute, 283, pp. 308-327, 1967.
- Onaga, K., "A Multicommodity Flow Theorem," *Electronics Communications* of Japan, 53, pp. 16-22, 1970.
- Orchard-Hays, W., "A Composite Simplex Algorithm-II," Research Memorandum RM-1275, The Rand Corporation, Santa Monica, CA, May 1954a.
- Orchard-Hays, W., "Background, Development and Extensions of the Revised Simplex Method," Research Memorandum RM-1433, The Rand Corporation, Santa Monica, CA, 1954b.
- Orchard-Hays, W., "Elimination and the Simplex Method," Report, CEIR, Inc., Bethesda, MD, 1961.
- Orda, A., and R. Rom, "Shortest-Path and Minimum-Delay Algorithms in Networks with Time-Dependent Edge-Lengths," *Journal of the Association for Computing Machinery*, **37**, pp. 607-625, 1990.
- Orda, A., R. Rom, and M. Sidi, "Minimum Delay Routing in Stochastic Networks," *IEEE/ACM Transactions on Networking*, 1, pp. 187-198, 1993.
- Orden, A., "A Procedure for Handling Degeneracy in the Transportation Problem," Mimeograph, DCS/Comptroller, Headquarters U.S. Air Force, Washington, DC, 1951.
- Orden, A., "The Transshipment Problem," *Management Science*, **2**(3), pp. 276-285, 1956.
- Orden, A., "A Step Toward Probabilistic Analysis of Simplex Method Convergence," *Mathematical Programming*, **19**(1), pp. 3-13, July 1980.

- Orlin, J. B., "A Polynomial-Time Parametric Simplex Algorithm for the Minimum Cost Network Flow Problem," Sloan W. P. #1484-83, MIT, Cambridge, MA, 1983.
- Orlin, J. B., "Genuinely Polynomial Simplex and Non-Simplex Algorithms for the Minimum Cost Flow Problem," Sloan W. P. #1615-84, MIT, Cambridge, MA, 1984.
- Orlin, J. B., "On the Simplex Algorithm for Network and Generalized Networks," *Mathematical Programming*, 24, pp. 166-178, 1985.
- Orlin, J. B., "A Polynomial Time Primal Network Simplex Algorithm for Minimum Cost Flows," *Mathematical Programming*, Series B, 78(2), pp. 109-129, 1997.
- Osborne, M. R., "Dual Barrier Functions with Superfast Rates of Convergence for the Linear Programming Problem," Report, Department of Statistics, Research School of Social Sciences, Australian National University, 1986.
- Padberg, M., "Solution of a Nonlinear Programming Problem Arising in the Projective Method," New York University, NY 10003, 1985.
- Padberg, M., "A Different Convergence Proof of the Projective Method for Linear Programming," Operations Research Letters, 4, pp. 253-257, 1986.
- Paige, C. C., and M. A. Saunders, "An Algorithm for Sparse Linear Equations and Sparse Least-Squares," ACM Transactions on Mathematical Software, 8, pp. 43-71, 1982.
- Pallottino, S., and M. G. Scutella, "A New Algorithm for Reoptimizing Shortest Paths when Arc Costs Change," *Operations Research Letters*, **31**(3), pp. 149-160, 2003.
- Papadimitriou, C. H., and K. Steiglitz, Combinatorial Optimization, Algorithms and Complexity, Prentice-Hall, Englewood Cliffs, NJ, 1982.
- Paparrizos, K., N. Samaras, and G. Stephanides, "A New Efficient Primal Dual Simplex Algorithm," Computers and Operations Research, 30(9), pp. 1383-1400, 2003.
- Paranjape, S. R., "The Simplex Method: Two Basic Variables Replacement," Management Science, 12(1), pp. 135-141, September 1965.
- Parker, M., and J. Ryan, "Finding the Minimum Weight IIS Cover of an Infeasible System of Linear Inequalities," Annals of Mathematics and Artificial Intelligence, 17, pp. 107-126, 1996.
- Patty, B. W., "The Networks with Side Constraints Problem," Working Paper 87-04, University of Southern California, Department of ISE, 1987.
- Perold, A. F., "A Degeneracy Exploiting LU-Factorization for the Simplex Method," *Mathematical Programming*, 19(3), pp. 239-254, November 1980.
- Phillips, D. T., and P. A. Jensen, "The Out-of-Kilter Algorithm," Industrial Engineering, 6, pp. 36-44, 1974.
- Phillips, D. T., A. Ravindran, and J. Solberg, *Operations Research: Principles* and Practice, John Wiley & Sons, Inc., NY, 1976.
- Picard, J.-C. and M. Queyranne, "Selected Applications of Minimum Cuts in Networks" *INFOR*, **20**(4), pp. 394-422, 1982.

- Pickel, P. F., "Approximate Projections for the Karmarkar Algorithm," Manuscript, Polytechnique Institute of NY, Farmingdale, NY, 1985.
- Pierskalla, W. P., "The Multidimensional Assignment Problem," Operations Research, 16, pp. 422-431, 1968.
- Pollack, M., and G. Wallace, "Methods for Determining Optimal Traffic Routes in Large Communication Networks," U.S.G.R.R. Document Number AD-434 856, Stanford Research Institute, Menlo Park, CA, June 1962.
- Polyak, B. T., and N. V. Tretiyakov, "Concerning an Iterative Method for Linear Programming and its Economic Interpretation," *Economics and Mathematical Methods*, 8, (in Russian), pp. 740-751, 1972.
- Polychronopoulos, G. H., and J. N. Tsitsiklis, "Stochastic Shortest Path Problems with Recourse," *Networks*, **27**, pp. 133-143, 1996.
- Potts, R. B., and R. M. Oliver, *Flows in Transportation Networks*, Academic Press, NY, 1972.
- Prager, W., "On the Caterer Problem," Management Science, 3(1), pp. 15-23, October 1956.
- Prager, W., "A Generalization of Hitchcock's Transportation Problem," Journal of Mathematical Physics (M.I.T.), 36(2), pp. 99-106, July 1957.
- Psaraftis, H. N., and J. N. Tsitsiklis, "Dynamic Shortest Paths in Acyclic Networks with Markovian Arc Costs," *Operations Research*, 41, pp. 91-101, 1993.
- Pshchenichnii, B. M., "The Connection Between Graph Theory and the Transportation Problem," *Dopovidi Akademii Nauk URSR* (USSR), 4, pp. 427-430, 1963.
- Quandt, R. E., and H. W. Kuhn, "On Upper Bounds for the Number of Iterations in Solving Linear Programs," *Operations Research*, **12**(1), pp. 161-165, 1964.
- Ravi, N., and R. E. Wendell, "The Tolerance Approach to Sensitivity Analysis of Matrix Coefficients in Linear Programming: General Perturbations," *Journal of the Operational Research Society*, 36(10), pp. 943-950, 1985.
- Ravindran, A., and T. W. Hill, "A Comment on the Use of Simplex Method for Absolute Value Problems," *Management Science*, 19(5), pp. 581-582, January 1973,
- Reban, K. R., "Total Unimodularity and the Transportation Problem: A Generalization," *Linear Algebra and Its Applications*, **8**, pp. 11-24, 1974.
- Redlack, A. and C. C. Huang, "The Assignment Problem: A New Look at an Old Problem," TIMS/ORSA Joint National Meeting, WA 11.3, New Orleans, May 4-6, 1987.
- Reid, J. K., "A Sparsity-Exploiting Variant of the Bartels-Golub Decomposition for Linear Programming Bases," *Mathematical Programming*, 24, pp. 55-69, 1982.
- Renegar, J., "A Polynomial-Time Algorithm Based on Newton's Method for Linear Programming," *Mathematical Programming*, **40**, pp. 59-93, 1988.
- Riesco, A., and M. E. Thomas, "A Heuristic Solution Procedure for Linear Programming Problems with Special Structure," *AIIE Transactions*, 1(2), pp. 157-163, June 1969.

- Riley, V., and S. I. Gass, *Linear Programming and Associated Techniques: A Comprehensive Bibliography on Linear, Nonlinear and Dynamic Programming*, Johns Hopkins Press, Baltimore, MD, 1958.
- Rinaldi, G., "A Projective Method for Linear Programming with Box-Type Constraints," *Algorithmica*, 1(4), pp. 517-528, 1986.
- Ritter, K., "A Decomposition Method for Linear Programming Problems with Coupling Constraints and Variables," MRC Report No. 739, Mathematics Research Center, U.S. Army, University of Wisconsin, Madison, WI, April 1967.
- Robacker, J. T., "Concerning Multicommodity Networks," Research Memorandum RM-1799, The Rand Corporation, Santa Monica, CA, 1956.
- Robinson, S. M., "A Characterization of Stability in Linear Programming," Operations Research, 23(3), pp. 435-447, May/June 1977.
- Rockafeller, R. T., Convex Analysis, Princeton University Press, Princeton, NJ, 1970.
- Rockafellar, R. T., *Network Flows and Monotropic Optimization*, John Wiley & Sons, NY, NY, 1984.
- Rohde, F. V., "Bibliography on Linear Programming," Operations Research, 5(1), pp. 45-62, 1957.
- Roos, C., "On Karmarkar's Projective Method for Linear Programming," Report 85-23, Department of Mathematics and Informatics, Delft University of Technology, 2600 AL Delft, 1985a.
- Roos, C., "A Pivoting Rule for the Simplex Method Which is Related to Karmarkar's Potential Function," Department of Mathematics and Informatics, Delft University of Technology, P.O. Box 356, 2600 AJ Delft, The Netherlands, 1985b.
- Rosen, J. B., "The Gradient Projection Method for Nonlinear Programming: Part I Linear Constraints," *SIAM*, **8**(1), pp. 181-217, 1960.
- Rosen, J. B., "The Gradient Projection Method for Nonlinear Programming: Part II," *SIAM*, **9**(4), pp. 514-532, 1961.
- Rosen, J. B., "Primal Partition Programming for Block Diagonal Matrices," Numerical Mathematics, 6, 250-260, 1964.
- Rothchild, B., and A. Whinston, "On Two-Commodity Network Flows," *Operations Research*, 14(3), pp. 377-388, May-June 1966a.
- Rothchild, B., and A. Whinston, "Feasibility of Two-Commodity Network Flows," *Operations Research*, **14**, p. 1121-1129, 1966b.
- Rothchild, B., and A. Whinston, "Maximal Two-Way Flows," SIAM, 15(5), pp. 1228-1238, September 1967.
- Rothfarb, B., N. P. Shein, and I. T. Frisch, "Common Terminal Multicommodity Flow," *Operations Research*, **16**, pp. 202-205, January-February 1968.
- Rothfarb, B., and I. T. Frisch, "On the Three-Commodity Flow Problem," SIAM, 17, pp. 46-58, 1969.
- Roy, B., "Extremum Paths," Gestion (France), 5, pp. 322-335, May 1966.
- Russel, A. H., "Cash Flows in Networks," *Management Science*, **16**(5), pp. 357-373, January 1970.

- Rutenberg, D. P., "Generalized Networks," Generalized Upper Bounding and Decomposition of the Convex Simplex Method," *Management Science*, 16(5), pp. 388-401, January 1970.
- Saaty, T. L., "The Number of Vertices of a Polyhedron," American Mathematical Monthly, 62(4), pp. 326-331, 1955.
- Saaty, T. L., "Coefficient Perturbation of a Constrained Extremum," *Operations Research*, 7(3), pp. 294-302, May-June 1959.
- Saaty, T. L., "A Conjecture Concerning the Smallest Bound on the Iterations in Linear Programs," *Operations Research*, **11**, pp. 151-153, 1963.
- Saaty, T. L., and S. I. Gass. "The Parametric Objective Function, Part I," Operations Research, 2(3), pp. 316-319, 1954.
- Saigal, R., "Multicommodity Flows in Directed Networks," ORC Report 67-38, University of California, Berkeley, CA, 1967.
- Saigal, R., "A Constrained Shortest Route Problem," Operations Research, **16**(1), pp. 205-209, January-February 1968.
- Saigal, R., "On the Modularity of a Matrix," Linear Algebra and Its Applications, 5, pp. 39-48, 1972.
- Saigal, R., Linear Programming: A Modern Integrated Analysis, Kluwer Academic Publishers, Boston, MA, 1995.
- Sakarovitch, M., "The Multi-Commodity Maximum Flow Problem," ORC Report 66-25, University of California, Berkeley, CA, 1966.
- Sakarovitch, M., and R. Saigal, "An Extension of Generalized Upper Bounding Techniques for Structured Linear Programs," SIAM, 15(4), pp. 906-914, July 1967.
- Saunders, M. A., "The Complexity of LU Updating in the Simplex Method," *The Complexity of Computational Problem Solving*, R. S. Anderssen and R. P. Brent, eds., Queensland: Queensland University Press, pp. 214-230, 1976a.
- Saunders, M. A., "A Fast, Stable Implementation of the Simplex Method Using the Bartels-Golub Updating," in J. R. Bunch and D. J. Rose (eds.), Sparse Matrix Computations, Academic Press, New York, NY, pp. 213-226, 1976b.
- Sandor, P. E., "Some Problems of Ranging in Linear Programming," Journal of the Canadian Operational Research Society, **2**(1), pp. 26-31, June 1964.
- Schrage, L., "Implicit Representation of Variable Upper Bounds in Linear Programming," *Mathematical Programming Study*, 4, pp. 118-132, 1975.
- Schrage, L., "Implicit Representation of Generalized Variable Upper Bounds in Linear Programming," *Mathematical Programming*, 14(1), pp. 11-20, 1978.
- Schrijver, A., "The New Linear Programming Method of Karmarkar," CWI Newsletter, 8, Centre for Mathematics and Computer Science, P.O. Box 4079, 1009 AB Amsterdam, The Netherlands, 1985.
- Schrijver, A., *Theory of Linear and Integer Programming*, Wiley-Interscience, John Wiley and Sons, Inc., 1986.
- Scoins, H. I., "The Compact Representation of a Rooted Tree and the Transportation Problem," Presented at the International Symposium on Mathematical Programming, London, 1964.

- Seiffart, E., "An Algorithm for Solution of a Parametric Distribution Problem," *Ekonomicko-matematicky Obzor* (Czechoslovakia), **2**(3), pp. 263-283, August 1966.
- Sengupta, J. K., and T. K. Kumar, "An Application of Sensitivity Analysis to a Linear Programming Problem," Unternehmensforschung (Germany), 9(1), pp. 18-36, 1965.
- Seshu, S., and M. Reed, *Linear Graphs and Electrical Networks*, Addison-Wesley, Reading, MA, 1961.
- Sethi, A. P., and G. L. Thompson, "The Pivot and Probe Algorithm for Solving a Linear Program," *Mathematical Programming*, **29**(2), pp. 219-233, 1984.
- Shanno, D. F., "A Reduced Gradient Variant of Karmarkar's Algorithm," Working Paper 85-10, Graduate School of Administration, University of California, Davis, CA 95616, 1985.
- Shanno, D. F., "Computing Karmarkar Projections Quickly," *Mathematical Programming*, 4(1), pp. 61-72, 1988.
- Shanno, D. F., and R. E. Marsten, "On Implementing Karmarkar's Method," Working Paper 85-1, Graduate School of Administration, University of California at Davis, CA, 1985.
- Shanno, D. F. and R. L. Weil, "Linear Programming With Absolute Value Functionals," *Management Science*, **16**(5), p. 408, January 1970.
- Shapley, L. S., "On Network Flow Functions," Research Memorandum RM-2338, The Rand Corporation, Santa Monica, CA, 1959.
- Shapiro, J. F., "A Note on the Primal-Dual and Out-of-Kilter Algorithms for Network Optimization Problems," *Networks*, 7(1), pp. 81-88, 1977.
- Sherali, H. D., "Equivalent Weights for Lexicographic Multiple Objective Programs: Characterizations and Computations," *European Journal of Operational Research*, 11(4), pp. 367-379, 1982.
- Sherali, H. D., "An Insightful Marginal Cost Analysis for an Electric Utility Capacity Planning Problem," *IIE Transactions*, **17**(4), pp. 378-387, 1985.
- Sherali, H. D., "Algorithmic Insights and a Convergence Analysis for a Karmarkar-type Algorithm for Linear Programs," Naval Research Logistics Quarterly, 34, pp. 399-416, 1987.
- Sherali, H. D., "A Constructive Proof of the Representation Theorem for Polyhedral Sets Based on Fundamental Definitions," *American Journal* of Mathematial and Management Sciences, 7(3/4), pp. 253-270, 1987.
- Sherali, H. D., "Bounds on Penalties for Dummy Arcs in Transportation Networks," *European Journal of Operational Research*, **36**(3), pp. 353-359, 1988.
- Sherali, H. D. On the Equivalence Between Some Shortest Path Algorithms, *Operations Research Letters*, **10**(2), pp. 61-65, 1991.
- Sherali, H. D., and C. G. Baines, "Advanced Basis or Block Pivoting Methods for Network Structured Linear Programs," *Aligarh Journal of Statistics*, 3(1), pp. 17-35, 1984.
- Sherali, H. D., and S. E. Dickey, "A Extreme Point Ranking Algorithm for the Extreme Point Mathematical Programming Problem," Computers and Operations Research, 13(4), pp. 465-475, 1986.

- Sherali, H. D., and P. J. Driscoll, "The Hungarian Algorithm Revisited," Manuscript, Department of Industrial and Systems Engineering, Virginia Polytechnic Institute and State University, Blacksburg, VA, 2003.
- Sherali H. D., and J. M. Hill, "Generating Reverse Time-Restricted Shortest Paths with Application to Air Traffic Management," *Transportation Research*, to appear, 2009.
- Sherali, H. D., A. G. Hobeika, and S. Kangwalklai, "Time-dependent Labelconstrained Shortest Path Problems with Applications," *Transportation Science*, 37(3), pp. 278-293, 2003.
- Sherali, H. D., C. Jeenanunta, C., and A. G. Hobeika, "The Approach-Dependent, Time-dependent, Label-constrained Shortest Path Problem," *Networks*, 48(2), pp. 57-67, 2006.
- Sherali, H. D., K. Ozbay, and S. Subramanian, "The Time-dependent Shortest Pair of Disjoint Paths Problem: Complexity, Models, and Algorithms," *Networks*, 31(4), pp. 259-272, 1998.
- Sherali, H. D., and R. Puri, "Models for a Coal Blending and Distribution Problem," OMEGA - The International Journal of Management Science, 21(2), pp. 235-243, 1993.
- Sherali, H. D., and Q. J. Saifee, "Strategic and Tactical Models and Algorithms for the Coal Industry Under the 1990 Clean Air Act," *Network Optimization Problems: Algorithms, Applications and Complexity*, Series on Applied Mathematics, eds. D.-Z. Du and P. M. Pardalos, World Scientific Publishing Company, 2, pp. 233-262, 1993.
- Sherali, H. D., and C. M. Shetty, "A Primal Simplex Based Solution Procedure for the Retilinear Distance Multifacility Location Problem," *Networks*, 29(4), pp. 373-381, 1978.
- Sherali, H. D., and B. O. Skarpness, and B. Kim, "An Assumption-Free Convergence Analysis for a Perturbation of the Scaling Algorithm for Linear Programs, with Application to the L₁, Estimation Problem," Naval Research Logistics Quarterly, 35, pp. 473-492, 1988.
- Sherali, H. D., and A. L. Soyster, "Preemptive and Nonpreemptive Multi-Objective Programs: Relationships and Counter Examples," *Journal of Optimization Theory and Applications*, 39(2), pp. 173-186, 1983a.
- Sherali, H. D., and A. L. Soyster, "Analysis of Network Structured Models for Electric Utility Capacity Planning and Marginal Cost Pricing Problems," *Energy Models and Studies: Studies in Management Science and Systems Series*, pp. 113-134, edited by Benjamin Lev, North-Holland Publishing Company, 1983b.
- Sherali, H. D. A. L. Soyster, and C. G. Baines, "Non-Adjacent Extreme Point Methods for Solving Linear Programs," Naval Research Logistics Quarterly, 30(1), pp. 145-162, 1983.
- Sherali, H. D., A. L. Soyster, F. H. Murphy, and S. Sen, "Linear Programming Based Analysis of Marginal Cost Pricing in Electric Utility Capacity Expansion," *European Journal of Operational Research*, 11, pp. 349-360, 1982.

- Sherali, H. D., A. L. Soyster, F. H. Murphy, and S. Sen, "Intertemporal Allocation of Capital Costs in Electric Utility Capacity Expansion Planning Under Uncertainty," *Management Science*, **30**(1), pp. 1-19, 1984.
- Shetty, C. M., "A Solution to the Transportation Problem with Nonlinear Costs," Operations Research, 7(5), pp. 571-580, September-October 1959a.
- Shetty, C. M., "Solving Linear Programming Problems with Variable Parameters," *Journal of Industrial Engineering*, **10**(6), pp. 433-438, 1959b.
- Shetty, C. M., "On Analyses of the Solution to a Linear Programming Problem," Networks, 12(2), pp. 89-104, June 1961.
- Shier, D. R., "A Decomposition Algorithm for Optimality Problems in Tree Structured Networks," *Discrete Mathematics*, **6**, pp. 175-189, 1973.
- Shier, D., and C. Witzgall, "Properties of Labeling Methods for Determining Shortest Path Trees," *Journal of Research National Bureau of Standards*, 86, pp. 317-330, 1981.
- Shiloach, Y., and U. Vishkin, "An  $O(n^2 \log n)$  Parallel Max-flow Algorithm," *Journal of Algorithms*, **3**, pp. 128-146, 1982.
- Shor, N. Z., "Utilization of the Operation of Space Dilation in the Minimization of Convex Functions," *Kibernetika*, 6(1), pp. 6-12, 1970a, (English translation in *Cybernetics*, 6(1), pp. 7-15, 1970a).
- Shor, N. Z., "Convergence Rate of the Gradient Descent Method with Dilatation of the Space," *Kibernetika*, 2, pp. 80-85, 1970b. (English translation in *Cybernetics*, 6, pp. 102-108, 1970b.)
- Shor, N. Z., "Cut-off Method with Space Extension in Convex Programming Problems," *Kibernetika*, 1, pp. 94-95, 1977. (English translation in *Cybernetics*, 13, pp. 94-96, 1977.)
- Shor, N. Z., "Generalized Gradient Methods of Nondifferentiable Optimization Employing Space Dilation Operators," In Bachem, A., M. Grotschel, and B. Korte, *Mathematical Programming: The State of the Art*, pp. 501-529, Springer-Verlag, Bonn, 1983.
- Shor, N. Z., and V. 1. Gershovich, "Family of Algorithms for Solving Convex Programming Problems," *Kibernetika*, 15(4), pp. 62-67, 1979. (English translation in *Cybernetics*, 15(4), pp. 502-507, 1979.)
- Simonnard, M. A., "Transportation-Type Problems," Interim Technical Report No. 11, Massachusetts Institute of Technology, Cambridge, Mass., 1959.
- Simonnard, M. A., "Structure des Bases dans les Problèmes de Transport," *Rev. Fr. Rech. Op.*, **12**,1959.
- Simonnard, M. A., *Linear Programming*, Prentice-Hall, Englewood Cliffs, NJ, 1966.
- Simonnard, M. A., and G. F. Hadley, "Maximum Number of Iterations in the Transportation Problem," Naval Research Logistics Quarterly, 6(2), pp. 125-129, 1959.
- Singh, S., "Improved Methods for Storing and Updating Information in the Outof-Kilter Algorithm," Journal of the Association for Computing Machinery, 33(3), pp. 551-567, 1986.

- Skriver, A. J. V., "A Classification of Bicriterion Shortest Path (BSP) Algorithms," Asia-Pacific Journal of Operations Research, 17, pp. 199-212, 2000.
- Sleator, D. D. and R. E. Tarjan, "A Data Structure for Dynamic Trees," *Journal* of Computer System Science, 24, pp. 362-391, 1983.
- Sleator, D. D. and R. E. Tarjan, "Self-Adjusting Binary Search Trees," Journal of the ACM, 32, pp. 652-686, 1985.
- Smale, S., "On the Average Speed of the Simplex Method of Linear Programming," *Mathematical Programming*, 27(3), pp. 241-262, 1983a.
- Smale, S., "The Problem of the Average Speed of the Simplex Method," Mathematical Programming, *The State of the Art-Bonn 1982*, (eds.) A. Bachem, M. Grotschel, and B. Korte, Springer, Berlin, pp. 530-539, 1983b.
- Smith, C. W., "Maximal Flow at Minimal Cost Through a Special Network with Gains," Thesis, School of Industrial and Systems Engineering, Georgia Institute of Technology, Atlanta, GA, 1971.
- Smith, D. M., and W. Orchard-Hays, "Computational Efficiency in Product Form LP Codes," in R. Graves and P. Wolfe (eds.), *Recent Advances in Mathematical Programming*, pp. 211-218, McGraw-Hill Book Co., NY, 1963.
- Sokkalingham, P. T., R. K. Ahuja, and J. B. Orlin, "New Polynomial-Time Cycle-Canceling Algorithms for Minimum Cost Flows," *Networks*, 36, pp. 53-63, 2000.
- Sommerville, D. M. Y., An Introduction to the Geometry of n-Dimensions, Dover, NY, 1958.
- Soyster, A. L. and H. D. Sherali, "On the Influence of Market Structure in Modeling the U.S. Copper Industry," *OMEGA – The International Journal of Management Science*, **9**(4), pp. 381-388, 1981.
- Spivey, W. A., Linear Programming, Macmillan, NY, 1963.
- Srinivasan, V., and G. L. Thompson, "Accelerated Algorithms for Labeling and Relabeling of Trees with Applications to Distribution Problems," *Journal* of the ACM, **19**, pp. 712-726, 1972.
- Srinivasan, V., and G. L. Thompson, "Benefit-Cost Analysis of Coding Techniques for the Primal Transportation Algorithm," *Journal of the* Association for Computing Machinery, 20, pp. 194-213, 1973a.
- Staffurth, C. (ed.), *Project Cost Control Using Networks*, The Operational Research Society and the Institute of Cost and Works Accountants, London, 1969.
- Stevens, B. H., "Linear Programming and Location Rent," Journal of Regional Science, 3(2), pp. 15-26, 1961.
- Stoinova-Penkrova, N., "The Simplex Method without Fractions," *Trudove Vissh Ikonomicheshi Institute Sofia* (Bulgaria), 1, pp. 357-370, 1964.
- Stokes, R. W., "A Geometric Theory of Solution of Linear Inequalities," Transactions of the American Mathematical Society, 33, pp. 782-805, 1931.
- Strang, G., "Karmarkar's Algorithm in a Nutshell," SIAM News, 18, p. 13, 1985.

- Stroup, J. W., "Allocation of Launch Vehicles to Space Missions: A Fixed-Cost Transportation Problem," *Operations Research*, 15(6), pp. 1157-1163, November-December 1967.
- Strum, J. E., Introduction to Linear Programming, Holden Day, San Francisco, 1972.
- Swanson, L. W., *Linear Programming, Basic Theory and Application*, McGraw-Hill Publishing Company, New York, NY, 1980.
- Swart, E. R., "A Modified Version of the Karmarkar Algorithm," Department of Mathematics and Statistics, University of Guelph, Guelph, Ontario, Canada, 1985.
- Swarup, K., "Duality for Transportation Problem in Fractional Programming," CCERO (Belgium), 10(1), pp. 46-54, March 1968.
- Symonds, G. H., Linear Programming. The Solution of Refinery Problems, Esso Standard Oil Company, NY, 1955.
- Takahashi, I., "Tree Algorithm for Solving Resource Allocation Problems," Operations Research Society of Japan, 8, pp. 172-191, 1966.
- Tamir, A., "On Totally Unimodular Matrices," Networks, 6, pp. 373-382, 1976.
- Tan, S. T., "Contributions to the Decomposition of Linear Programs," Unternehmensforschung (Germany), 10(3-4), pp. 168-189, 247-268, 1966.
- Tang, D. T., "Bipath Networks and Multicommodity Flows," *IEEE Transactions*, **11**, pp. 468-474,1964.
- Tapia, R. A., Y. Zhang, and Y. Ye, "On the Convergence of the Iteration Sequence in Primal-Dual Interior-Point Methods, *Mathematical Programming*, 68, pp. 141-154, 1995.
- Tardos, E., "A Strongly Polynomial Minimum Cost Circulation Algorithm," Combinatorica, 5, pp. 247-255, 1985.
- Tardos, E., "A Strongly Polynomial Algorithm to Solve Combinatorial Linear Programs," *Operations Research*, **34**(2), pp. 250-256, 1986.
- Terlaky, T., Interior Point Methods of Mathematical Programming, Kluwer Academic Publishers, Boston, MA, 1998.
- Thompson, G. L., F. M. Tonge, and S. Zionts, "Techniques for Removing Nonbinding Constraints and Extraneous Variables from Linear Programming Problems," *Management Science*, **12**(7), pp. 588-608, March 1966.
- Thrall, R. M., "The Mutual Primal-Dual Simplex Algorithm," Report No. 6426-27, University of Michigan Engineering Summer Conferences on Operations Research, Summer 1964.
- Todd, M. J., "The Monotonic Bounded Hirsch Conjecture is False for Dimension at Least 4," *Mathematics of Operations Research*, 5(4), pp. 599-601, November 1980.
- Todd, M. J., "Large-Scale Linear Programming: Geometry, Working Bases and Factorizations," *Mathematical Programming*, **26**, pp. 1-20, 1983.
- Todd, M. J., "Exploiting Special Structure in Karmarkar's Linear Programming Algorithm," *Mathematical Programming*, **41**(1), pp. 97-114, 1988.
- Todd, M. J., "Recent Developments and New Directions in Linear Programming," in *Mathematical Programming*: Recent Developments

and Applications, M. Iri and K. Tanabe, eds., KTK Science Publications, Tokyo, Japan, pp. 109-157, 1989.

- Todd, M. J., and B. P. Burrell, "An Extension of Karmarkar's Algorithm for Linear Programming Using Dual Variables," *Algorithmica*, 1(4), pp. 409-424, 1986.
- Tomizawa, N., "On Some Techniques Useful for Solution of Transportation Network Problems," *Networks*, 1, pp. 173-194,1971.
- Tomlin, J. A., "Minimum-Cost Multi-Commodity Network Flows," Operations Research, 14(1), pp. 45-51, February 1966.
- Tomlin, J. A., "On Scaling Linear Programming Problems," *Mathematical Programming Study*, Number 4, pp. 146-166, December 1975.
- Tomlin, J. A., "An Experimental Approach to Karmarkar's Projective Method for Linear Programming," Ketron, Inc., Mountain View, CA 94040, 1985.
- Tompkins, C. B., "Projection Methods in Calculation," in H. A. Antosiewicz (ed.), Proceedings of the Second Symposium in Linear Programming, 2, pp. 425-448, National Bureau of Standards, 1955.
- Tompkins, C. B., "Some Methods of Computational Attack on Programming Problems Other Than the Simplex Method," *Naval Research Logistics Quarterly*, 4(1), pp. 95-96, March 1957.
- Torng, H. C., "Optimization of Discrete Control Systems Through Linear Programming," *Journal of the Franklin Institute*, 278, (1), pp. 28-44, July 1964.
- Traub, J., and H. Wozniakowski, H., "Complexity of Linear Programming," Operations Research Letters, 1, pp. 59-62, 1982.
- Truemper, K., "An Efficient Scaling Procedure for Gain Networks," *Networks*, **6**(2), pp. 151-160, 1976.
- Truemper, K., "Unimodular Matrices of Flow Problems with Additional Constraints," *Networks*, 7(4), pp. 343-358, 1977.
- Treumper, K., "Algebraic Characterizations of Unimodular Matrices," SIAM Journal of Applied Mathematics, 35, pp. 328-332, 1978.
- Tseng, P., and D. P. Bertsekas, "Relaxation Methods for Linear Programs," Mathematics of Operations Research, 12, pp. 569-596, 1987.
- Tucker, A. W., "Linear Programming and Theory of Games," *Econometrica*, **18**(2), p. 189, April 1950.
- Tucker, A. W., "Linear Inequalities and Convex Polyhedral Sets," in H. A. Antosiewicz (ed.), *Proceedings of the 2nd Symposium in Linear Programming*, 2, National Bureau of Standards, pp. 569-602, 1955.
- Tucker, A. W., "Linear and Nonlinear Programming," *Operations Research*, 5(2), pp. 244-257, April 1957.
- Tucker, A. W., "Dual Systems of Homogeneous Linear Relations," in H. W. Kuhn and A. W. Tucker (eds.), *Linear Inequalities and Related Systems, Annals of Mathematics*, Number 38, Princeton University, Princeton, NJ, pp. 3-18, 1960a.
- Tucker, A. W., "Solving a Matrix Game by Linear Programming," *IBM Journal* of Research and Development, **4**(5), pp. 507-517, November 1960b.

- Tucker, A. W., "On Directed Graphs and Integer Programs," Technical Report, IBM Mathematical Research Project, Princeton University, Princeton, NJ, 1960c.
- Tucker, A. W., "Combinatorial Theory Underlying Linear Programs," in R. Graves and P. Wolfe (eds.), *Recent Advances in Mathematical Programming*, McGraw-Hill Book Co., NY, 1963.
- Tufekci, S., "Decomposition Algorithms for Finding the Shortest Path Between a Source Node and a Sink Node of a Network," *Naval Research Logistics Quarterly*, **30**(3), pp. 387-396, 1983.
- Tyndall, W. F., "An Extended Duality Theorem for Continuous Linear Programming Problems," SIAM, 15(5), pp. 1294-1298, September 1967.
- Vaidya, P., "An Algorithm for LP Which Requires  $O[((M + N)N + (M N)^{**}(1.5))NL]$  Operations," Presented at the Joint National ORSA/TIMS Meeting, St. Louis, MO, October 1987.
- Vajda, S., The Theory of Games and Linear Programming, John Wiley & Sons, New York, NY, 1956.
- Vajda, S., *Readings in Linear Programming*, John Wiley & Sons, New York, NY, 1958.
- Vajda, S., Mathematical Programming, Addison-Wesley, Reading, Mass., 1961.
- Van de Panne, C., *Linear Programming and Related Techniques*, North-Holland/American Elsevier, NY, 1971.
- Van de Panne, C., and A. Whinston, "The Simplex and Dual Method for Quadratic Programming," Operations Research Quarterly, 15(4), pp. 355-388, December 1964.
- Van de Panne, C., and A. Whinston, "An Alternative Interpretation of the Primal-Dual Method and Some Related Parametric Methods," U.S.G.R.& D.R. Order AD-624 499, University of Virginia, Charlottesville, VA, August 1965.
- Vanderbeck, F., "On Dantzig-Wolfe Decomposition in Integer Programming and Ways to Perform Branching in a Branch-and-Price Algorithm," *Operations Research*, **48**(1), pp. 111-128, 2000.
- Vanderbei, R. J., *Linear Programming: Foundations and Extensions*, Kluwer Academic Publishers, Boston, MA, 1996.
- Vanderbei, R. J., M. S. Meketon, and B. A. Freedman, "A Modification of Karmarkar's Linear Programming Algorithm," *Algorithmica*, 1(4), pp. 395-408, 1986.
- Veinott, A. F., and H. M. Wagner, "Optimum Capacity Scheduling, I and II," Operations Research, 10, pp. 518-546, 1962.
- Verkhovskii, B. S., "The Existence of a Solution of a Multi-Index Linear Programming Problem," *Doklady Akademii Nauk SSSR* (USSR), 158(4), pp. 763-766, 1964.
- Von Neumann, J., "Uber ein Okonomisches Gleichungssystem und eine Verallgemeinerung des Brouwerschen Fixpunktsatzes," Ergebnisse eines Mathematischen Kolloquiums, 8, pp. 73-83, 1937.
- Von Neumann, J., "On a Maximization Problem," Manuscript, Institute for Advanced Studies, Princeton, NJ, 1947.

- Von Neumann, J., "A Certain Zero-Sum Two-Person Game Equivalent to the Optimal Assignment Problem" in H. W. Kuhn and A. W. Tucker (eds.), *Contributions to the Theory of Games*, 2, Annals of Mathematics Study No. 28, Princeton University Press, Princeton, NJ, pp. 12-15, 1953.
- Von Neumann, J., and O. Morgenstern, *Theory of Games and Economic Behavior*, Princeton University Press, Princeton, NJ, 1944.
- Votaw, D. F., and A. Orden, "Personal Assignment Problem," in A. Orden and L. Goldstein (eds.), Symposium on Linear Inequalities and Programming, 10, Planning Research Division, Director of Management Analysis Service, Comptroller, U.S. Air Force, Washington, DC, pp. 155-163, 1952.
- Wagner, H. M., "A Linear Programming Solution to Dynamic Leontief Type Models," Research Memorandum RM-1343, The Rand Corporation, Santa Monica, CA, 1954.
- Wagner, H. M., "A Two-Phase Method for the Simplex Tableau," Operations Research, 4(4), pp. 443-447, 1956.
- Wagner, H. M., "A Comparison of the Original and Revised Simplex Methods," Operations Research, 5(3), pp. 361-369, 1957a.
- Wagner, H. M., "A Supplementary Bibliography on Linear Programming," Operations Research, 5(4), pp. 555-563, 1957b.
- Wagner, H. M., "On the Distribution of Solutions in Linear Programming Problems," Journal of the American Statistical Association, 53, pp. 161-163, 1958a.
- Wagner, H. M., "The Dual Simplex Algorithm for Bounded Variables," Naval Research Logistics Quarterly, 5(3), pp. 257-261, September 1958b.
- Wagner, H. M., "On the Capacitated Hitchcock Problem," Technical Report No. 54, Stanford University, Stanford, CA, 1958c.
- Wagner, H. M., "Linear Programming Techniques for Regression Analysis," Journal of the American Statistical Association, 54(285), pp. 206-212, March 1959.
- Walker, W. E., "A Method for Obtaining the Optimal Dual Solution to a Linear Program Using the Dantzig-Wolfe Decomposition," Operations Research, 17(2), pp. 368-370, March-April 1969.
- Walkup, D. W., "The Hirsch Conjecture Fails for Triangulated 27-Spheres," Mathematics of Operations Research, 3, pp. 224-230, 1978.
- Waugh, F. V., "The Minimum Cost Dairy Feed," Journal of Farm Economics, 33(3), pp. 299-310, August 1951.
- Wendell, R. E., "A Preview of the Tolerance Approach to Sensitivity Analysis in Linear Programming," *Discrete Mathematics*, **38**, pp. 121-124, 1982.
- Wendell, R. E., "Using Bounds on the Data in Linear Programming: The Tolerance Approach to Sensitivity Analysis," *Mathematical Programming*, 29, pp. 304-322, 1984.
- Wendell, R. E., "The Tolerance Approach to Sensitivity Analysis in Linear Programming," *Management Science*, **31**, pp. 564-578, 1985a.
- Wendell, R. E., "Goal Programming Sensitivity Analysis: The Tolerance Approach," *Decision Making with Multiple Objectives*, Springer-Verlag, NY, pp. 300-307, 1985b.

- White, D. J., "A Linear Programming Analogue, a Duality Theorem, and a Dynamic Algorithm," *Management Science*, **21**(1), pp. 47-59, September 1974.
- White, W. C., M. B. Shapiro, and A. W. Pratt, "Linear Programming Applied to Ultraviolet Absorption Spectroscopy," *Communications of the ACM*, 6(2), pp. 66-67, February 1963.
- Whiting, P., and J. Hillier, "A Method for Finding the Shortest Routing Through a Road Network," *Networks*, **11**, pp. 37-40, 1960.
- Wilhelm, W. E., "A Technical Review of Column Generation in Integer Programming," *Optimization and Engineering*, **2**, pp. 159-200, 2001.
- Williams, A. C., "A Treatment of Transportation Problems by Decomposition," *SIAM*, 10(1), pp. 35-48, January-March 1962.
- Williams, A. C., "Marginal Values in Linear Programming," SIAM, 11(1), pp. 82-94, March 1963.
- Williams, A. C., "Complementary Theorems for Linear Programming," SIAM Review, 12(1), pp. 135-137, January 1970.
- Williamson, J., "Determinants Whose Elements are 0 and 1," American Mathematical Monthly, 53, pp. 427-434, 1946.
- Wittrock, R. J., "Dual Nested Decomposition of Staircase Linear Programs," *Mathematical Programming Study*, Number 24, ed. R. W. Cottle, pp. 65-86, 1985.
- Wolfe, P., "An Extended Composite Algorithm for Linear Programming," Paper P-2373, The Rand Corporation, Santa Monica, CA, 1961.
- Wolfe, P., "A Technique for Resolving Degeneracy in Linear Programming," Journal of SIAM, 11, pp. 205-211, 1963.
- Wolfe, P., "The Composite Simplex Algorithm," SIAM Review, 7(1), pp. 42-54, 1965a.
- Wolfe, P., "The Product Form of the Simplex Method," U.S.G.R.& D.R. Order AD-612 381, The Rand Corporation, Santa Monica, CA, 1965b.
- Wolfe, P., and L. Cutler, "Experiments in Linear Programming," Recent Advances in Mathematical Programming, R. L. Graves and P. Wolfe (Eds.), McGraw-Hill, NY, pp. 177-200, 1963.
- Wolfe, P., and G. B. Dantzig, "Linear Programming in a Markov Chain," *Operations Research*, **10**, pp. 702-710, 1962.
- Wollmer, R., "Removing Arcs from a Network," *Operations Research*, **12**(6), pp. 934-940, November-December 1964.
- Wollmer, R., "Maximizing Flow Through a Network with Node and Arc Capacities," *Transportation Science*, **2**(3), pp. 213-232, August 1968.
- Wollmer, R., "The Dantzig-Wolfe Decomposition Principle and Minimum Cost Multicommodity Network Flows," Paper P-4191, The Rand Corporation, Santa Monica, CA, 1969.
- Wollmer, R., "Multicommodity Networks with Resource Constraints: The General Multicommodity Flow Problem," Report TM393-50, Jet Propulsion Laboratory, CA Institute of Technology, Pasadena, CA, 1971.
- Woolsey, R. E. D., *The Woolsey Papers*, ed. R. L. Hewitt, Lionheart Publishing, Marietta, GA, 2003.

- Woolsey, R. E. D., and H. S. Swanson, *Operations Research for Immediate Application: A Quick and Dirty Manual*, Harper and Row, NY, 1975.
- Yadin, D. B., and A. S. Nemirovskii, "Informational Complexity and Efficient Methods for the Solution of Convex Extremal Problems," *Ekonomika i Mathematicheskie Metody*, **12**, pp. 357-369, 1976. (English translation in *Matekon*, **13**(3), pp. 25-45, 1977.)
- Yaminitsky, B., and L. A. Levin, "An Old Linear Programming Algorithm Runs in Polynomial Time," in *Proceedings 23rd Annual Symposium on Foundations of Computer Science*, IEEE Computer Society, Long Beach, CA, pp. 327-328, 1982.
- Yaspan, A., "On Finding a Maximal Assignment," *Operations Research*, 14(4), pp. 646-651, July-August 1966.
- Ye, Y., "Barrier Projection and Sliding Current Objective Method for Linear Programming," Presented at 12th Mathematical Programming Symposium, Boston, Engineering Economic Systems Department, Stanford University, Stanford, CA 94305, 1985a.
- Ye, Y., "Cutting-Objective and Scaling Methods A Polynomial Algorithm for Linear Programming," Engineering-Economic Systems Department, Stanford University, Stanford, CA 94305, August 1985b.
- Ye, Y., "Recovering Optimal Basis in Karmarkar's Polynomial Algorithm for Linear Programming," Department of Engineering-Economic Systems, Stanford University, Stanford, CA, 1987.
- Ye, Y., "Karmarkar's Algorithm and the Ellipsoid Method," Operations Research Letters, 6, pp. 177-182, 1987.
- Ye, Y., O. Güler, R. A. Tapia, and Y. Zhang, "A Quadratically Convergent  $O(\sqrt{nl})$ —Iteration Algorithm for Linear Programming," *Mathematical Programming*, **59**, pp. 151-162, 1993.
- Ye, Y. and M. Kojima, "Recovering Optimal Dual Solutions in Karmarkar's Polynomial Algorithm for Linear Programming," *Mathematical Programming*, 39(3), pp. 305-318, 1987.
- Ye, Y., and M. J. Todd, "Containing and Shrinking Ellipsoids in the Path-Following Algorithm," Department of Engineering-Economic Systems, Stanford University, Stanford, CA, 1987.
- Yoshida, M., "Some Examples Related to the Duality Theorem in Linear Programming," *Journal of Science of the Hiroshima University*, Series A-I (Japan), **30**(1), pp. 41-43, July 1966.
- Young, R. D., "A Primal (All-Integer) Integer Programming Algorithm," Journal of Research — National Bureau of Standards: B, Mathematics and Mathematical Physics, **69**(3), pp. 213-250, July-September 1965.
- Young, R. D., "A Simplified Primal (All Integer) Integer Programming Algorithm," Operations Research, 16(4), pp. 750-782, July-August 1968.
- Yu, G. and J. Yang, "On the Robust Shortest Path Problem," Computers and Operations Research, 25(6), pp. 457-468, 1998.
- Yudin, D. B., and A. B. Nemirovski, "Informational Complexity and Efficient Methods for the Solution of Convex Extremal Problems," *Ekonomika i Matematicheskie Metody*, **12**, pp. 357-369, 1976 (in Russian; English Translatioon in: *Maketon* **13**(3), pp. 25-45, 1977).

- Zadeh, N., "A Bad Network Problem for the Simplex Method and Other Minimum Cost Flow Algorithms," *Mathematical Programming*, 5, pp. 255-266, 1973.
- Zadeh, N., "Near-Equivalence of Network Flow Algorithms," Technical Report No. 26, Department of Operations Research, Stanford University, Stanford, CA, 1979.
- Zangwill, W. I., "The Convex Simplex Method," *Management Science*, **14**(3), pp. 221-238, November 1967.
- Zangwill, W. I., "Minimum Convex Cost Flows in Certain Networks," Management Science, 14(7), pp. 429-450, March 1968.
- Zangwill, W. I., *Nonlinear Programming: A Unified Approach*, Prentice-Hall, Englewood Cliffs, NJ, 1969.
- Zeleny, M., Linear Multiobjective Programming, Springer, NY, 1974.
- Zhang, S., "On Anti-cycling Pivoting Rules for the Simplex Method," Operations Research Letters, 10(4), pp. 189-192, 1991.
- Zhang, Y., and R. A. Tapia, "A Superlinearly Convergent Polynomial Primal-Dual Interior-Point Algorithm for Linear Programming," SIAM Journal on Optimization, 3, pp. 118-133, 1993.
- Zhang, Y., R. A. Tapia, and J. E. Dennis, "On the Superlinear and Quadratic Convergence of Primal-Dual Interior Point Linear Programming Algorithms," *SIAM Journal on Optimization*, **2**, pp. 304-324, 1992.
- Zhang, J., and L. Yixun, "Computation of the Reverse Shortest Path Problem," Journal of Global Optimization, 25(3), pp. 243-261, 2003.
- Zhang, Y., and D. Zhang, "On Polynomiality of the Mehrotra-Type Predictor-Corrector Interior-Point Algorithms," *Mathematical Programming*, 68, pp. 303-318, 1995.
- Zielinski, P., "The Computational Complexity of the Relative Robust Shortest Path Problem with Interval Data," *European Journal of Operational Research*, **158**(3), pp. 570-576, 2004.
- Zionts, S., "The Criss-Cross Method for Solving Linear Programming Problems," *Management Science*, **15**(7), pp. 426-445, March 1969.
- Zionts, S., Linear and Integer Programming, Prentice-Hall, Englewood Cliffs, NJ, 1974.
- Zipkin, P., "Bounds for Aggregating Nodes in Network Problems," *Mathematical Programming*, **19**, pp. 155-177, 1980.
- Zipkin, P., and K. Raimer, "An Improved Disaggregation Method for Transportation Problems," *Mathematical Programming*, 26(2), pp. 238-242, 1983.
- Zornig, P., Systematic Construction of Examples for Cycling in the Simplex Method," *Computers and Operations Research*, **33**(8), pp. 2247-2262, 2006.
- Zornig, P., "A Note on Cycling LP Examples with Permutation Structure," Computers and Operations Research, 35, pp. 994-1002, 2008.
- Zoutendijk, G., Methods of Feasible Directions, Elsevier, NY, 1960.

# INDEX

Active constraint, binding, tight, 71 Active nodes, 547 Activity level, 2 Adding: new activity, 301 new constraint, 302 Addition: Matrices, 52 Vectors, 46 Additivity assumption, 3 Adjacent: bases, 106, 222, 613 extreme directions, 255 extreme points, 73, 254 nodes, 455 Adjoint matrix, 60 Affine: combination, 48 subspace, 48 transformation, 404 scaling algorithm, 444, 429, 430, 451 Affine scaling methods, 429, 430, 431, 444, 445, 451 Affirmative action rule, 181, 198, 491 Aggregation method, 389, 563 Aircraft assignment problem, 331 Air quality problem, 37 Algebra of simplex method, 108 Algebraically redundant, 162 Algorithm: affine scaling, 429, 430, 431, 444, 445, 451 assignment: alternating basis, 544, 564 Kuhn's Hungarian, 535, 541, 564 successive shortest path, 546, 564 Benders, 371, 372, 388 bounded simplex, 220, 230, 478 bounded variables affine scaling, 446 Busacker-Gowen, 672 column generation, 339, 343 criss-cross, 333 cutting plane, 305, 372 Dantzig-Wolfe, 340, 680 decomposition, 340, 642 Dijkstra, 620

dual simplex, 499 Fourier-Motzkin, 144 generalized network simplex, 494, 512 good, 449 heap Dijkstra, 633 interior point methods, 429 Karmarkar, 402, 409 Khachian, 401, 437, 450 Klein, 672 labeling, 482, 589, 613, 633 Lagrangian relaxation, 371, 373 maximal flow, 611, 678 multicommodity flows, 639 negative circuit, 632, 634 network simplex, 453, 474 network synthesis, 607, 654, 680 out-of-kilter, 570, 573, 586, 605 partitioned shortest path, 635 path-following, 431 predictor-corrector, 435 primal-dual path following, 431 primal-dual simplex, 285 projective, 402, 450 revised simplex, 202 self-dual, 333 shortest path, 546, 564, 620, 625, 639,679 simplex, 91, 120, 466, 522 threshold partitioned shortest path, 637 transportation, 522 Alternative optimal solutions, 20, 92, 115 Algebra of the simplex method, 108 Algebraically redundant, 162 Alternating path basis algorithm, 544, 564 Analysis: big-M method, 165, 172 convex, 45 parametric, 312 postoptimality (sensitivity), 295 two-phase method, 154 Angular structure, 361, 362 Antecedent nodes, 483 Anticycling rules, 186 Applications of linear programming: aircraft assignment problem, 331 air quality problem, 37

assignment problem, 535 capital budgeting, 11 copper market, 510 coal blending and distribution, 15, 36 cutting stock, 10, 191, 384 discrete control problem, 386 distribution problem, 37 equilibrium problems, 38, 324 facility location problem, 30 feed-mix, 8, 29 game theory problems, 41, 324 housing renewal planning problem, 34 investment problem, 29, 31, 34 maximal flow problem, 607 menu planning problem, 30 minimal-cost maximal flow problem, 672 minimal-cost network flow problem, 453 multicommodity flow problem, 639 personnel training problem, 30 production scheduling, 9, 31, 33 production inventory, 37 production-transportationinventory problem, 505 project management problem, 669 project selection problem, 34 rocket launching problem, 35 scheduling problems, 9, 31, 32, 33, 36 tanker scheduling, 13 tourism problem, 332 traffic assignment problem, 37, 675 transportation problem, 11, 32, 513 two-stage stochastic problem with recourse, 39 warehouse location problem, 388 Approach-dependent shortest path problem, 639, 679 Arborescence, 456, 622, 631 Arc: capacities, 608 definition, 453 in-kilter/out-of-kilter, 561 label eligible, 569 one-arcs, 545 zero-arcs, 539 Arc disjoint paths, 664 Arc-path formulation, 608, 666 Artificial intelligence modeling approach, 42 Artificial technique:

single constraint, 293 single variable, 173 Artificial variable, 153, 198, 522 Assignment problem: alternating basis, 544, 564 covering, 540, 560, 666 definition, 535 dual problem, 537 finite convergence, 543, 550 independent cells, 540, 560, 666 (Kuhn's) Hungarian algorithm modifying dual variables, 540 partial solution, 540 polytope, 537, 561, 564 problem, 535 reduced matrix, 538 successive shortest path, 546 Assumptions in linear programming, 3 Augmented matrix, 56, 61 Augmented threaded index, See also Data structures, 482 Average–case complexity, 449 Back substitution, 56 Balanced transportation problem, 514 Barrier function, 444 Barrier problem, 431 Basic feasible partition, 222 Basic feasible solution: bounded variables, 222 definition, 62, 94, 95 degenerate, 95, 98, 222 existence, 101 improving, 111, 223 initial, 129, 151, 293, 475, 489, 522 nondegenerate, 95, 222 number of, 97, 224 optimal, 21, 104, 225 relationship to extreme points, 99 Basic dual solution, 282 Basic solution, 62, 95 Basic variables, 95, 222 Basis: adjacent, 106 alternating path, 544, 564 assignment problem, 561 compact, 221 complementary dual, 282 crash, 173 definition, 49, 61, 95 entry criterion, 106, 111, 121, 178, 180, 225, 493 exit criterion, 112, 121, 178, 180, 479, 527

generalized network, 494, 512 Karmarkar's algorithm, 424 matrix, 61, 95 maximal flow problem, 613 multicommodity flow problem, 649 network flow problem, 461, 504 number of, 97, 224 optimal, 21, 104, 225 relationship to trees in networks, 461, 463, 518 transportation, 518 triangularity of in networks, 463, 518 working, 221 Basis equivalent chain, 465, 469 Benders' partitioning procedure, 371, 372, 388 Bidirectional search, 452 Big–*M* method: analysis, 167 comparison with two-phase method, 168 description, 165, 172 Binary encoding, 394 Binding constraints, active, tight, 71 Bipartite graph, 514, 536 Bland's cycling prevention rule, 180, 184, 198, 230 Block diagonal constraint matrix, 361, 362 Blocking hyperplane, constraint, 106 Blocking variable, 106, 112 Block pivoting, 134, 599, 613 Bounded set, 20, 75 Bounded variable, 220, 478 Bounded variables affine scaling algorithms, 446 Boxstep method, 374, 390, 392 Branch-and-price, 392 Breakthrough, 576, 586, 594 BTRAN. 209 Bumps, 219 Busacker-Gowen algorithm, 672 Canonical form: of duality, 259 of linear program, 5, 71, 104 of simplex tableau, 126 Capacitated network, 454 Capacitated transportation problem, 559 Capacity: arc, 478, 608 cut, 609

disconnecting set, 676 forward cut, 609 Capital budgeting problem, 11 Caratheodory theorem, 77 Central path, 432 Chain: basis equivalent, 465, 469 in graph, 456 in transportation tableau, 517 Change: in basis, 50, 109 of constraint coefficients, 298 of cost vector, 296 of right-hand-side, 297 Chord, 70 Circuit, 456, 634 Circulatory network flow problem, 568 Circulation, 568 Class P of problems, 396 Closed chain, 456 Closed interval, 29 Closed path, 456 Closed system, 439 Cofactor, 59 Column generation scheme, 339, 343, 372, 657, 658, 680 Column generation, stabilized, 344, 374, 391, 392 Column pivoting, 250 Column rank, 61 Column simplex method, 250 Column vector, 45 Combination: convex, 64 linear, 48 Communication network, 654 Compact basis, 221 Compact form, 214 Comparison: of simplex and revised simplex, 205 Complementarity theorem, 327 Complementary basic dual solution, 282 pair of variables, 269 slackness conditions, 239, 268, 538, 569 slackness theorems, 268, 336 Complete graph, 456, 514 Complexity: average-case, 449 computational, definition, 81, 394 genuinely (strongly) polynomial, 396, 450, 617

of Karmarkar's algorithm, 418 of Khachian's algorithm, 437 order, 394 polynomial, 394 of PSP algorithm, 636 of shortest path problem, 617, 622, 633 of simplex method, 397 strongly (genuinely) polynomial, 396, 450, 617 Complicating constraints, 339 Complicating variables, 371 Computational complexity, 394, 397, 418 Component of graph, 456 Concave function, 70 Cone: convex, 68, 237 generated by vectors, 69 polyhedral, 71 recession, 74 Connected graph: strongly, 456 weakly, 456 Conserving flow, 567, 595 Constraint: active, binding, tight, 71 artificial, 293 complicating, 339 coupling, 386 definition, 2 functional, 2 matrix, 2 nonnegativity, 2 Construction of basic feasible solutions, 94 Consumption column, 301 Control variable, 9 Convergence: assignment algorithms, 543, 552 bounded variable simplex method, 229 dual simplex method, 285 interior point methods, 429 Karmarkar's algorithm, 418 Khachian's algorithm, 439 maximal flow algorithm, 611 out-of-kilter algorithm, 585, 591 primal-dual method, 292 shortest path algorithms, 622, 630, 633 simplex method, 122, 181

Convex:

analysis, 45

arc costs, 605 combination, 64 cone. 68 function, 64, 70 set, 64 Convexity constraint, 362 Coordinate ascent, 605 Coordinate vector, 46 Corner point, 72 Corners of cycle in transportation tableau, 517, 520 Corrector step, 435 Cost coefficient, 1 Court scheduling problem, 36 Covering in assignment problem, 540, 560, 666 CPLEX, 511, 605 Cramer's Rule, 60 Criss-cross algorithm, 333 Criterion function, 1 Critical path problem, 600, 669 Cut, 305, 372, 609 Cut-set, 609 Cutting plane algorithms, 305, 372 Cutting stock problem, 10, 191, 384 Cycle: in graph, 456, 575, 634 in transportation tableau, 517, 520 Cycle method for computing  $z_{ii} - c_{ii}$ , 525, 564 Cycling: example, 175 geometry, 177, 199, 337 in networks, 482, 509 phenomenon, 106, 229 practical prevention rule, 180, 198 prevention rules, 178 validation of prevention rules, 182 Dantzig's Rule, 121 Dantzig-Wolfe decomposition method, 340, 642, 680 Data structures, for network flows: antecedents, 483 augmented threaded index, 482 down, 482 DUAL vector, 485 final of node, 484 grafting, 486 FLOW vector, 485 immediate successor, 483 last successor, 484 list structures, 482 level, 482

lower tree, 488 next, 483 **ORIENT** vector, 484 postorder traversal, 483 predecessor, 482 preorder distances, 483 preorder traversal, 483 reverse thread, 483 subtree rooted at node, 482 successors, 482 thread, 482 upper tree, 488 Decision problem, 396, 436 Decision variables, 2 Decomposition algorithm: algorithm/principle, 339 block diagonal structure, 361 economic interpretation, 369 getting started, 353 lower bound on objective function, 345, 364 multicommodity network flow problem, 641 nested, 384, 385 network synthesis problem, 607, 654,680 unbounded subproblem region, 354 Defining: hyperplane, 72 variable, 104 Degeneracy: in assignment problem, 537 in basic feasible solutions, 72, 95, 98, 221, 222, 229 in networks, 488 order, 72 relationship to cycling, 175 to shadow prices, 273 in transportation problems, 523, 528.531 Degenerate iteration/pivot, 106, 229, 230Degree of node: definition, 457 in-degree, 457 out-degree, 457 Degrees of freedom, 104 Density, 206 Dependent: constraints, 61 variables, 95, 221 vectors, 49

Destination in transportation problems, 513 Determinant of matrix, 59 Deterministic assumption, 3 Digraph, 453, 455 Dijkstra's algorithm, 620 Dimension: of basis, 50 of Euclidean space, 48 full, 73 of matrix, 51 of set (region), 73 of vector, 45 Directed: arc, 453 cycle, 456 network, 453 Direction: associated with unbounded solution, 118 of convex set, 66 distinct, 68 extreme, 68, 71 of polyhedral set, 66 of ray, 66, 118 recession, 66, 71 Disconnecting an arc, 457 Disconnecting set, 676 Discrete control problem, 386 Discrete optimization, 4 Distribution problem, 38 Divisibility assumption, 3 Dominant requirement tree, 655, 656 Dot product, 47 Dual: affine scaling, 431 angular structure, 384 canonical form, 259 complementary basis, 282 feasibility and primal optimality, 239.243 formulation, 259 mixed forms, 262 of assignment problem, 537 of circulatory network-flow problems, 569 of dual, 261 of maximal flow problem, 610 of out-of-kilter formulation, 569 phase, 577, 587 problem, 239 relationship with primal problem, 264 simplex method, 279

standard form, 260 variables, 239, 260, 269 Duality: Fundamental theorem, 267 and Karush-Kuhn-Tucker conditions, 265 and Lagrangian multipliers, 239, 243, 371 economic interpretation, 270 gap, 324, 592 involutory property, 262 origin, 265 strong, 266 supervisor's principle, 268 theorems, 267, 268 weak, 264 Dual feasibility, 239, 278 Dual simplex method: bounded variables, 333 development, 277, 499 finite convergence, 285 getting started, 293 summary, 279, 281 Dual variable method, 525 Dynamic shortest path problems, 679 Dynamic stochastic shortest path problems, 639, 679 Dynamic trees, 512 Economic interpretation: of decomposition, 369 of duality, 270 Edge of polyhedron, 73 of graph, 454 Efficient solutions, 8 Elementary matrix, 207 Elementary matrix operations, 54 Elimination form of the inverse, 256 Empty feasible region, 22 Encoding: binary, 394 stroke, 396, 617 End node of a tree, 457, 518 Entry criterion, 106, 111, 121, 178, 180, 225, 493 Epigraph, 87 Equal flow constraint, 511 Equality constrained polyhedron, 82 Equilibrium, 39 Equivalent weights, 199 Eta vector, 208 Euclidean norm, 47 Euclidean space, 48

Excess flow, 679 Excess function, 594 Exit criterion, 112, 121, 178, 180, 479, 527 Extreme direction, 68, 71, 74 Extreme point: adjacent, 73, 254 definition, 64, 71, 72 optimality at, 91, 114 relationship to basic feasible solutions, 99 representation theorem, 75, 76 Extract a node/arc, 628, 633, 635 Extreme ray, 68, 71, 74 Face: improper, 73 proper, 71, 73 Facility location, 30 Factorization: interior point methods, 450 LU, 212 QR, 443 Fair market price, 271, 273 Farkas' Lemma, 234, 235 Feasible: flow, 567 region/space, 2 solution, 2 system, 23 Feed mix problem, 8, 29 Fibonacci heaps, 679 Final node, 484 Finite convergence, see Convergence Finite optimal solution, 91, 114 First-in-first-out, 635, 638 Flow: in arc, 454 augmentation, 548, 568 conservation equations, 454 excess. 679 maximal, 607 minimal-cost, 454 multicommodity, 639 with gains, 510, 512 Forest graph, 457 Forward arcs of a cut, 609 Forward cut, 609 Forward-star, 455, 628 Fourier-Motzkin elimination method, 144 Fractional part, 304 From-node, 455 **FTRAN**, 209

#### Index

Full dimensional, 73 Full rank matrix, 61 Functional constraint, 2 Fundamental theorem of duality, 267 Game theory, 42, 324 Gaussian reduction, 56, 63, 214 Gaussian reduction matrix, 214 Gaussian triangularization, 212 Gauss-Jordan reduction, 56, 62, 212 Generalized linear programming problem, 385 Generalized networks, 512, 494 Generalized transportation problem, 558 Generalized upper bounding, 257 General solution of linear equations, 62 Genuinely (strongly) polynomial, 396, 450, 617 Geometric interpretation: Farkas' lemma, 236 Karush-Kuhn-Tucker conditions, 237 Geometric redundancy, 71, 190 Geometric solution of linear programs, 18, 104 Geometry of cycling, 177, 199, 337 Gomory's dual fractional cut, 305 Gradient, 29, 65 Grafting, 486 Graph: bipartite, 514, 536 complete, 456, 514 component, 456 connected, strongly, weakly, 456 definition, 455 digraph, 455 forest, 457 mixed, 455 proper, 455 tree, 456 undirected, 455 Half line, 69 Half-space, 65, 66 Heap Dijkstra procedure, 633 Heap implementation, 633, 637, 679 Hidden networks, 512 Hirsch conjecture, 449, 564 Hitchcock (transportation) problem, 42, 514 Homogeneous system, 74, 267 Housing renewal planning problem, 34

Hungarian (Kuhn's) method, 535, 541, 564 Hyperplane: definition, 65 normal (gradient) to, 65 Hypograph, 87 Identity matrix, 52 Immediate successor, 483 Improving basic feasible solutions, 111, 223 Inputed values, 273 Inactive constraint, 71 Incident, 454 Inconsistent system, 21, 22, 190 Incremental cost, 271 In-degree of node, 457 Independent cells in assignment problem, 540, 560, 666 Independent variables, 95, 221 Independent vectors, 48 Induced by node set, 456 Infeasible, 21 Initial basic feasible solution, 129, 151, 293, 475, 489, 522 In-kilter, 570 Inner optimization problem, 371 Inner product, 47 Input length of problem, 394 Input-output management, 259 Insert operations, 633 Instance of problem, 394 Integer part of coefficient, 304 Integer programming problem, 304, 536 Integer property: in assignment problems, 536 in network flow problems, 463 in transportation problems, 517 Integer variable, 304 Interior point methods, 429, 605 Intermediate node, 454 Interval: closed, 29 open, 29 of uncertainty, 397 Inverse matrix: calculation. 56 condition for existence, 56 definition, 56 from simplex tableau, 132 product form, 140, 207 Investment problem, 29, 31, 34 Involutory property, 262 Irreducible infeasible system, 43

Irrelevant constraint, 71 Iteration, 106, 109, 473 Karmarkar's (projective) algorithm: complexity analysis, 418 convergence, 418 description, 402 determining an optimal basis, 424 form of linear program, 414 potential function, 420 sliding objective method, 424 Karush-Kuhn-Tucker conditions: for equality constraints, 241 geometric interpretation, 237 for inequality constraints, 237 optimality conditions, 265 perturbed, 432 proof, 237 relationship to: duality, 265 simplex method, 242 Key for heaps, 633 Khachian's algorithm, 401, 437, 450 Kilter: number, 571 state, 571, 572 Kirchhoff equations, 454 Klee-Minty polytope, 398, 399 Klein's algorithm, 672 Knapsack problem, 138, 246 Kuhn's Hungarian algorithm, 537 Label-correcting algorithm, 628 Label eligible arc, 576 Labeling algorithm: maximal flow, 613 network simplex, 482 out-of-kilter, 589 shortest path, 633 Label-constrained shortest path problem, 679 Labeling method, 607 Label-setting algorithm, 621, 624, 628 Lagrangian dual problem, 335, 374 Lagrangian multipliers, 239, 243, 371 Lagrangian relaxation, 371, 373 Lagrangian subproblem, 374 Last successor, 484 Leading node, 474

Leading node, 474 Leaf node, 457 Least-recently-considered rule, 181, 491 Least squares problem, 407 Leaving variable, 106 Left-hand shadow price, 275 Legitimate variables, 153 Length of a stage, 181 Leontief input-output model, 42 Level index, 482 Lexicographically nonnegative vector, 182Lexicographic ordering, 198 Lexicographically positive vector, 182 Lexicographic cycling prevention rule, 178,285 Linear: dependence, 49 independence, 48 subspace, 48 Linear combination, 48 Linear equations: basic solution, 62 Gaussian reduction, 56, 63 general solution, 62 number of solutions, 62 redundant, dependent, 61 Linear fractional program, 404 Linear inequalities, 2, 4 Linear programming problem: assumptions in, 3 canonical form, 5, 6 examples, 7 formulation, 7 generalized, 385 geometry, 18 standard form, 5, 6 Linear subspace, 48 Linear transformation, 404, 652 Line belonging to set, 90 Line search problem, 604 Line segment, 64 Link (arc), 453 List structures, see Data structures Longest path problem, 669 Low-order polynomial bound, 395 Lower bounds: on objective function, 345, 364 on variables, 220, 478, 655 Lower tree, 488 Lower triangular matrix, 53 LU decomposition/factorization, 212 Machine location problem, 29 Machine scheduling problem, 31, 33 Manhattan distance, 30 Manipulation of linear program, 4

Marginal cost, 471

Master array, 342

### Index

Master Problem, 339, 340, 355, 362, 371 Matching, 536 Mathematical model, 7 Matrix: addition, 52 adjoint, 60 augmented, 56 definition, 51 determinant, 59 diagonal, 58 elementary, 207 Gaussian reduction, 56, 63, 214 generator, 220 identity, 52 inverse, 56, 63 multiplication, 46, 52 multiplication by a scalar, 52 nonsingular, 56 operations, 52 partitioned, 53 permutation, 214 pivot, 214 positive definite, 438 postmultiplying, 208 premultiplying, 208 rank, 61 singular, 56 skew-symmetric, 53, 325 symmetric, 53 transpose, 53 triangular, 53 upper Hessenberg, 218 of vectors, 46 zero, 52 Matrix minimum method, 558 Maximal flow problem: algorithm, 611, 612, 678 basic solutions, 613 connected subgraphs, 456 cuts, 609 dual problem, 610 formulation, 607 max flow-min cut theorem, 612, 678 multicommodity, 639, 676 scaling algorithm, 617 Maximal flow realizable network, 677 Maximum spanning tree, 656 Menu planning problem, 30 Minimal-cost flow problem: algorithm, 474, 478 basic characterization, 461, 504 formulation, 453

initial solution 475 lower-upper bounds on arc flows, 478 simplex tableau, 481 Minimal-cost-maximal flow problem, 672 Minimal capacity, 661, 676 Minimal cut, 609 Minimal forward cut, 676 Minimum ratio test, 121, 280 Minimum weighted matching problem, 536 Modeling, 7 Modeling languages, 257 Multicommodity: basis characterization, 649 decomposition algorithm, 641 maximal flow problem, 640, 680 minimal-cost flow problem, 639, 640,642 minimal disconnecting set, 676 transportation problem, 381 Multi-criteria shortest path problem. 679 Multiobjective program, 195 Multiterminal network, 657 Negative cost circuit, 632, 634 Nested decomposition method, 384, 385 NETGEN, 511, 605 NETOPT, 511, 605 Network analysis, 654 Network design, 654 Network, see Graph circulatory, 568 connected, 456 directed, 453 generalized 494, 512 hidden, 512 Network flow problem, 453, 567, 608, 620 Network flow with gains problem, 494, 512, 558 Network simplex algorithm: computing: basic solutions, 466 dual variables, 469 determination: entering variable, 469 exit variable, 472 initial basic feasible solution, 475 labeling algorithm for, 482 list structures for, 482

lower-upper bounds, 478 pivoting, 472 tableau associated with, 481 Network synthesis problem, 607, 654, 680 New activity, 301 NEXT list, 635 Next node, 483 Nodal balance, 454 Node: adjacent, 455 capacitated, 501 definition, 453 end, 457 from-, 455 intermediate, 454 leading, 474 leaf, 457 potential, 470 rank (degree), 457 root, 461 to-, 455 transshipment, 454 Node-arc formulation: maximal flow problem, 608 multicommodity minimal-cost flow problem, 641 Node-arc incidence matrix, 459 Nonadjacent extreme point methods, 149 Nonbasic matrix, 61, 95 variables, 95 variable-space, 104 Nonbinding constraint, 71 Nonbreakthrough, 577, 586, 594 Nonconvex, 64 Nondegeneracy, 95, 222, 557 Nondegenerate basic feasible solution, 95, 222 Nondegenerate iteration/pivot, 107 Nonnegativity constraints, 2 Nonsimple path, 456 Nonsingular matrix, 56 Normal to hyperplane, 48, 65 Norm of vector, 47 Northwest corner rule, 522 Notation, 27 NOW list, 635 NP-complete, 616 Null space, 407 Number of basic feasible solutions, 97, 224

Objective contour, 19 **Objective function:** definition, 1 parametric, 312 Phase I, 154 Phase II, 155 piecewise-linear and concave, 315 piecewise-linear and convex, 318, 503 unbounded optimal value, 21, 27, 117, 265, 267, 280, 288 value, 2 One-arc. 545 Open halfspace, 237 Open interval, 29 Open set, 87 Optimal (basic feasible) solution, 21, 104, 225 Optimal control problem, 9 Optimal extreme point, 91, 114 Optimality conditions/criterion, 18, 21, 25, 114, 237, 242, 280, 288 Optimal location problem, 29 Optimal rounding procedures, 409, 410, 439 Optimal solution set, 20 Optimality gap, 618 Optimization vs. decision problems, 396, 436 Oracle, 295 Origin, 46 Origin-destination matrix, 675 Origin in transportation problems, 513 Orthogonal, 48 Out-degree of node, 457 Outer linearization, 374 Out-of-kilter algorithm: algorithm, 573, 586, 605 arc, 570 dual of, 569 dual variable change, 577 finite convergence, 585, 591 flow change, 574 formulation, 567 kilter number and states, 571, 572 Packed form, 206, 257 Parallel computations, 256 Parametric analysis of cost vector, 312 of right-hand-side vector, 313 shadow prices, 318 Pareto-optimal solution, 8, 679 Partial pricing, 206, 220, 256

Partition: basic feasible, 222 strongly feasible basis, 182, 229, 488, 491, 564 Partition matrix, 53 Partitioned shortest path algorithm, 635 Partitioning method, 371 Path-following algorithms, 451 Path in graph: closed, 456 definition, 455 nonsimple, 456 simple, 456 Payoff matrix, 324 Penalty function, 591 Perceptron-like algorithm, 452 Perfect competition equilibrium, 38, 324 Performance guarantee, 393 Permutation matrix, 214 Permutation structure, 178, 198 Perpendicular, 48 Persistency, 7 Personnel training problem, 30 Perturbation: of cost vector, 312 of right-hand-side vector, 315 Perturbation method, 196, 328, 557 Perturbed KKT conditions, 432 Phase I method, 198 Phase I problem, 155 Phase II problem, 155 Piecewise-linear objective function, 315, 318, 503 Pivot: block, 134, 599, 613 column, 250 definition, 106, 127 element, 127 matrix, 214 Plaver: column, 324 row, 324 Pointing toward root, 488 Polyhedral: cone, 70, 71 set, 70 Polyhedron, 70 Polynomial complexity: definition, 394 genuine (strong), 396, 450, 617 issues, 39 Polynomially bounded, 394 Polynomial-time:

algorithm, 81, 394, 396, 546 primal simplex, 512 rounding scheme, 409, 410, 442, 451 scaling algorithm, 617 Polytope, 70, 75 Positive definite matrix, 438 Post-optimality analysis, 296 Postorder traversal, 483 Potential function, 418, 420 Predecessor index, 482 Predictor-corrector algorithm, 435 Preemptive priority: approach, 195 equivalent weights, 195 Preflow-push strategy, 617, 619, 678 Preorder distance, 483 Preorder traversal, 483 Price (fair), 272 Price-directive decomposition, 339, 373, 392 Price-quantity equilibrium, 39 Pricing, 121, 206 Primal: breakthrough, 594 feasibility, 239 problem, 2, 259 simplex method, 108, 121, 220 Primal-dual method: case of unbounded dual, 288 development, 286 dual of restricted primal problem, 287 Hungarian algorithm, 535, 541, 564 modifying dual solution, 287 out-of-kilter method, 567 path-following methods, 450 restricted primal problem, 286 summary, 288 tableau format, 290 Primal-dual relationships, 264 Product form of inverse, 140, 207 Production-inventory problem, 37 Production scheduling problem, 9, 31, 33 Production-transportation-inventory problem, 505 Programming problem: generalized linear, 385 large scale, 339 linear, l Projective: algorithm, 450 transformation, 404

Project management, 669 Project selection problem, 34 Proportionality assumption, 3 Pseudoflow, 593, 619, 679 Pseudo-polynomial, 396, 617 Pseudorooted spanning forest, 496 Purification scheme, 408, 410, 451

#### QR factorization, 443

Rank: of matrix, 61 of network flow matrix, 459 of node, 457 of transportation matrix, 517 Ranking extreme points, 196, 199 Ray, 66, 118 Recession: cone, 74 direction, 66, 74 Rectilinear distance, 30 Reduced assignment matrix, 538 Reduced cost coefficients, 104 Reduced matrix, 538 Redundant: algebraically, 162 constraints, 61, 71, 73 geometrically, 71, 190 Regression equation, 207, 256 Regularizing, 414 Relationships: primal vs. dual objective values, 264 primal vs. dual problems, 60, 265, 266 RELAX, 511 RELAX-IV, 605 Relaxation: algorithms, 593, 605 Lagrangian, 371, 373 strategy, 372, 418 Relaxed master program, 372 RELAXT, 511 Replacing vector in the basis, 50 Representation of nonbasic vector, 132, 465, 520 Representation of polyhedral sets, 75 Representation theorem: bounded sets, 75 unbounded sets, 76 Requirement space, 22, 23, 25 Rerooting, 487 Residual capacities, 595, 618 Resolution theorem, 77

Resource-directive decomposition, 373, 392 Restricted primal problem, 286 Restriction strategy, 405, 418 Restrictions, see Constraint Return arc, 608 Reverse arcs of a cut, 609 Reverse cut, 609 Reverse shortest path problems, 679 Reverse-star, 455 Reverse thread index, 483 Revised simplex method: comparison with simplex method, 205 summary, 201 tableau, 202 Right-hand derivative, 604 Right-hand shadow price, 275 Right-hand-side column, 126 Right-hand-side vector, 2, 126 RNET, 511, 605, 678 Robust shortest path problems, 679 Rocket launching problem, 35 Root arc (root), 461 Root node, 456, 461 Rooted spanning forest, 463, 504 Rooted spanning subgraph, 462 Rooted spanning tree, 461, 518, 650 Rounding scheme, 409, 410, 442, 451 Row generation technique, 372 Row operations, 54 Row rank, 61 Row vector, 45 Row zero, 126 Saturated arc, 594, 665 Scan eligible list, 628 Scalar multiplication: of matrix, 52 of vector, 46 Scaling, 219 Scaling method, 617, 618 Schwartz inequality, 47 Self-dual algorithm, 333 Sensitivity analysis: addition: new activity, 301 new constraint, 302 bounded variables case, 332 change in: constraint matrix, 298 cost vector, 296 right-hand-side vector, 297

tolerance approach, 308

Set: bounded, 20, 75 convex, 64 operations, 29 Shadow prices, 271, 273 under degeneracy, 273 right-hand/left-hand, 275 via parametric analysis, 318 Sharp labels, 630 Shortest path: algorithm: arbitrary costs, 625, 630, 633, 635 nonnegative costs, 620 approach-dependent, 639, 679 arborescence, 622 bicriteria. 679 complexity analysis, 622, 630, 633 dynamic problems, 679 dynamic stochastic problems, 639, 679 extensions, 639 flow augmentations, 679 interpretation of primal simplex, 622, 632 label-constrained, 639, 679 multi-criteria, 679 partitioned method, 635 polynomial-time algorithms, 635 problem, 547, 600, 617, 679 reverse path problem, 679 robust problem, 679 stochastic, 639, 679 time-dependent, 639, 679 time-restricted reverse problem, 680 threshold partitioned method, 637, 679 tree, 622, 637, 679 Signature algorithm, 565 Simple path, chain, circuit, cycle, 456 Simplex method: bounded, 220, 230 column method, 250 complexity, 397 dual, 279 finite convergence, 122, 181, 285 implementation remarks, 180, 219 initial solution, 129, 151, 293, 475, 489, 522 interpretation through KKT conditions, 242 network, 466 optimality criterion, 104, 225, 280

pivoting, 127 polynomial-time, 512 primal, 108, 121 primal-dual, 288 revised, 202 tableau format, 125, 129 transportation, 522 Simplex multipliers, 121, 267 Simplex path, 107 Simplex set: definition, 107 volume, 437 Simplex tableau: bounded, 225 dual, 279 interpretation of entries, 131 network, 481 primal, 125 transportation, 535 Simultaneous equations, see System of linear equations Single artificial constraint technique, 293 Single artificial variable technique, 173, 198 Single commodity flow problems, 639 Single node ascent step, 605 Single node breakthrough, 594 Singular matrix, 56 Sink, 454 Size of an instance, 394 Skew-symmetric matrix, 53, 335 Slack variable, 4 Sliding objective method, 424 Solution: basic feasible, 62, 95 efficient, 8 feasible, 2 optimal, 18 Pareto-optimal, 8 space, 18 Solvers, commercial, 257 Source, 454 Space: Euclidean, 48 requirement, 22, 23, 25 solution, 18 Spanning: forest, 457 set, 49 subgraph, 456 tree, 456, 518 Sparse, 206, 219 Special structures, 339

Spikes, 219 Stabilized column generation, 344, 374, 391, 392 Stage, 181, 491 Staircase structure, 384 Stalling: definition, 175, 180, 181 in networks, 488, 493 prevention rules, 491 stages, 181, 491 Standard form: of dual, 260 of linear program, 5, 6 State variable, 9 Steepest edge selection, 219, 256 Stepping stone method, 564 Street distance, 30 Strict complementary slackness property, 336 Strict convex combination, 64 Stroke encoding, 396, 617 Strong duality, 266 Strongly feasible basic partition, 182, 229, 488, 489 Strongly feasible trees, 489, 491, 564 Strongly (genuinely) polynomial, 396, 450, 617 Strong theorem of complementary slackness, 336 Structural: constraints. 2 variables, 2 Subgraph: definition, 456 induced by node set, 456 maximal connected, 456 proper, 456 spanning, 456 Submatrix, 53 Suboptimization, 220, 256 Subproblem, 339, 342, 356, 363, 372 Subtree rooted at a node, 482 Successive linear approximation, 4 Successive shortest path algorithm, 546, 562 Successor nodes, 482 Sum vector, 46 Supervisor's principle, 268 Supporting hyperplane, 88 Surplus variable, 4 Symmetric matrix, 53 Synthesis problem, 607, 654, 680 System of linear equations: basic solution, 62

dependent, 61 Gaussian reduction, 56, 63 Gauss-Jordan reduction, 56, 62, 212 general solution, 62 number of solutions, 62 redundant, 61 solving, 55 Tableau: assignment, 538 bounded simplex, 225 dual simplex, 279 primal-dual, 290 revised simplex, 202 simplex, 125, 481, 535 transportation, 514 two-phase, 164 Tangential approximation method, 374 Tangential support, 374 Tanker scheduling problem, 13 Technological coefficients and constraints, 2 Termination criterion: infeasibility, 21, 22, 24, 155, 169, 170, 280, 288 optimality, 18, 19, 114, 169, 242, 280, 288 unboundedness, 21, 27, 92, 117, 169, 231, 280, 288 Theorems of the alternative, 235 Thread index, 482 Threshold partitioned shortest path algorithm, 637, 679 Tie breaking rule, 178 Tight constraint, binding, active, 71 Time-space network representation, 638 Tolerance sensitivity approach, 308 To-node, 455 Totally unimodular matrix, 463, 464, 517 Tourism problem, 332 Traffic assignment problem, 37, 675 Transposition of matrix, 53 Transportation problem: algorithm, 522 balanced, 514 characterization of basis for, 518 corners of cycle in tableau, 517, 520 definition, 11, 513 degeneracy in, 528, 534 properties of constraint matrix, 516

## Index

rank of matrix, 517 representation of nonbasic vector, 520 simplex tableau associated with, 535 starting solution, 522, 558 tableau, 514 Transshipment: node, 454 problem, 551, 562 Traveling salesman problem, 501 Tree: correspondence to basis in network flows, 461, 463, 518 definition, 456 dominant requirement, 655, 656 end node, 457, 518 equivalent characterizations, 458 maximum spanning tree, 656 one-, 458 properties, 457, 458 rooted, 461, 518, 650 spanning, 456, 518, 650 strongly feasible, 489, 491, 564 uniform requirement, 661 Triangularity of basis in network flows, 463, 518 Triangularization, 212 Triangular matrix, 53 Two-person zero-sum game, 324 Two-phase method: analysis, 157 comparison with big-M method, 168 description, 154 Two-stage stochastic program with recourse, 39 Unary encoding, 396, 617 Unbounded: optimal value, 21, 27, 92, 117, 169, 231, 265, 267, 280, 288 polyhedral set, 21, 76 subproblem region in decomposition algorithms, 354 Uncapacitated problem, 454 Undirected graph, 455, 654 Uniform requirement tree, 661 Unimodularity, 517 Unique: optimal solution, 20, 114 solution. 62 Unit vector, 46 Unrestricted variables, 4, 147

Updated: basis inverse, 208, 307 column vector, 209, 342 LU factors, 217 network list structures, 485 tableau, 128, 227, 228, 307 Upper bounds on variables, 220, 478 Upper Hessenberg matrix, 218 Upper tree, 488 Upper triangular, 53 Valid cut, 304 Valid inequality, 304 Variable: artificial, 153, 198, 522 basic, 95 blocking, 106, 112 bounded, 220, 478 definition, 2 dual, 239, 260, 269 entering basis, 106, 121, 178, 225, 493 flow, 454 integer, 304 leaving basis, 112, 121, 178, 479, 527 legitimate, 153 nonbasic, 95 slack, 4 surplus, 4 unrestricted, 4, 147 Variable splitting technique, 511 Variable upper bounding, 257 Vector: basic, 49 definition, 45 dependent, 49 direction, 66, 71 eta, 208 Euclidean space, 48 independent, 48 lexicographically nonnegative, 182 lexicographically positive, 182 norm, 47 normal, 48, 67 operations, 46 sum, 46 unit, 46 zero, 46 Vertex, 72 Vertex of ray, 66, 118 Vogel's approximation method, 524, 558 Volume of simplex, 437

Warehouse location problem, 388 Weak duality, 264 Weak theorem of complementary slackness, 268 Weighted average, 64 What–if analysis, 295 Working basis, 221

Zero: matrix, 52 vector, 46 Zero–arcs, 545 Zero–sum game, 324