## PROSPECT

**English for Schools** 

3

Student Book



## 1,4

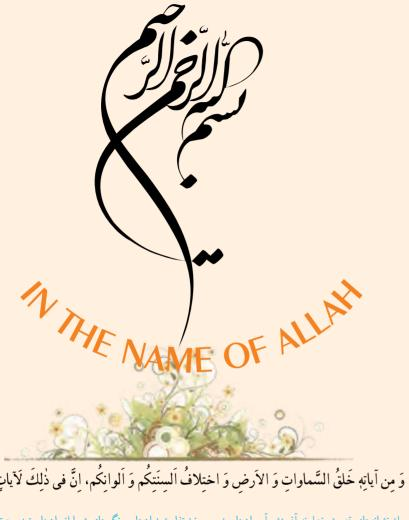
دورة اوّل متوسّطه ۱۳۹۴



**برنامهریزی محتوا و نظارت بر تألیف** : دفتر تألیف کتابهای درسی ابتدایی و متوسطه نظری نام كتاب: انگليسي پايهٔ نهم دورهٔ اوّل متوسطه ـ ۱۴۰ اعضای شورای تخصصی برنامه درسی زبان های خارجی (به ترتیب حروف الفبا): رضاخیر آبادی، فرهاد قربان دوردي نژاد، سيّد محمّد علوي، سيّد بهنام علوي مقدّم، محمّد رضا عناني سراب سرگروه تأليف: سيّد بهنام علوى مقدّم مؤلَّفان : سیّد بهنام علوی مقدّم، رضا خیر آبادی، مهرک رحیمی، سیّده محدّثه علوی ويراستارعلمي وادبي: سيّد محمّد علوي، مريم مشكوة آماده سازی و نظارت برچاپ و توزیع : ادارهٔ کل نظارت بر نشر و توزیع مواد آموزشی تهران : خیابان ایرانشهر شمالی-ساختمان شمارهٔ ۴ آموزش و پرورش(شهید موسوی) تلفن : ۹\_۸۸۸۳۱۱۶۱ ، دورنگار : ۹۲۶۶ ، ۸۸۳ ، کدیستی : ۱۵۸۴۷۴۷۳۵۹ وب سایت: www.chap.sch.ir مدير امورفتي و چاپ : ليدا نيکروش مدير هنري: مجيد ذاكري يونسي طرّاح گرافیک، طرّاح جلد و صفحه آرا: محمّدمهدی ذبیحی فرد عكاس: آزاده امينيان، محمدمهدي ذبيحي فرد امور آماده سازی خبر: بهرام پرچمی امور فنّى رايانه اي: احمد رضا اميني، حميد ثابت كلاچاهي ناشر : شرکت چاپ و نشر کتابهای درسی ایران تهران: كيلومتر ١٧ جادّة مخصوص كرج ـ خيابان ٤١ ( داروپخش ) تلفن : ۵ ـ ۴۴۹۸۵۱۶۱، دورنگار : ۴۴۹۸۵۱۶۰، صندوق پستی : ۱۳۹ـ۳۷۵۱۵ چاپخانه : شرکت چاپ و نشر کتابهای درسی ایران «سهامی خاص» سال انتشار و نوبت چاپ : چاپ اوّل ۱۳۹۴

شابک ۱SBN 978-964-05-2424-4 ۹۷۸-۹۶۴-۵-۲۴۲۴-۴ شابک

حق چاپ محفوظ است.




وَ مِن آياتِهٖ خَلقُ السَّماواتِ وَ الأرضِ وَ اختِلافُ السِّنتِكُم وَ الوانِكُم، إنَّ في ذٰلِكَ لآياتٍ لِلعالِمينَ

و از نشانههای قدرت خداوند آفرینش آسمانها و زمین و نیز تفاوت زبانها و رنگهای شما انسانهاست؛ و به تحقیق در همه اينها نشانههايي از حكمت الهي براي دانشمندان نهفته است.

And of Allah's Sign of Power is the creation of the heavens and the earth and also the variation of the languages and the color of you people; verily, in all these are Signs for men of knowledge. ( برگرفته از ترجمهٔ مرحومه دکتر طاهره صفّارزاده )





پیشتر به زبان (خارجی) احتیاج نبود. امروز احتیاج است. باید زبانهای زندهٔ دنیا جزءِ برنامهٔ تبلیغات مدارس باشد... . امروز مثل دیروز نیست که صدای ما از ایران بیرون نمی رفت. امروز ما می توانیم در ایران باشیم و در همه جای دنیا با زبان دیگری تبلیغ کنیم. امام خميني (رحمة الله عليه)

#### بسمه تعالى

#### مقدمه

با استعانت از پروردگار متعال و در سایهٔ عنایات حضرت ولی عصر(عج الله تعالی فرجه الشریف)، سومین کتاب از مجموعه کتابهای آموزش زبان انگلیسی با نام Prospect 3 برای آموزش در پایهٔ نهم تحصیلی تألیف گردید و هم اکنون پیش روی شماست.

برای آشنایی بیشتر با ویژگیهای کلی مجموعه و کتاب حاضر، ضمن دعوت از مخاطبان به مطالعه مقدمهٔ کتابهای پایهٔ هفتم و هشتم، نکات ذیل نیز به عنوان ویژگیهای خاص کتاب زبان انگلیسی پایهٔ نهم معرفی می گردد:

- کتاب Prospect 3 دارای شش درس است که همانند کتابهای پایهٔ هفتم و هشتم، هر درس حول یک مضمون (Theme) و یک یا چند کنش ارتباطی (Function) سازمان بندی و تألیف شده است. در این کتاب مضامین درسها به تدریج از حیطه شخصی خارج گردیده و با افزایش سطح زبانی دانش آموزان، موقعیت ها و بافتهای اجتماعی و زبانی پیشرفته تری در هر درس ارائه گردیده است.

- در ادامه منطقی فرایند سواد آموزی که در کتاب Prospect 1 با سطح آموزش الفبا آغاز گردید و در کتاب Prospect 2 با آموزش دو نویسهها (diagraphs) و زنجیره های تلفیقی (Prospect 2 با آموزش لحن بیان جملات (Intonation) مورد توجه قرار گرفته است و ادامه یافت، در کتاب حاضر، آموزش لحن بیان جملات (Intonation) مورد توجه قرار گرفته است بخش Language Melody به کتاب افزوده شده است. در این بخش دانش آموزان با لحن بیان جملات پرکاربرد زبان انگلیسی به طور کلی و اجمالی آشنا می شوند. شایان ذکر است هدف و برنامهٔ کتاب جملات پرکاربرد زبان انگلیسی به طور کلی و اجمالی آشنا می شوند. شایان ذکر است هدف و برنامهٔ کتاب نوشتن «واژه» (word) منتهی می گردد و در کتاب Prospect 2 نیز دانش آموزان پس از آشنایی بیشتر با زنجیره های متداول تلفیقی الفبای زبان انگلیسی در خواندن و نوشتن واژه ها مهارت و تسلط بیشتری پیدا میکنند. همچنین کتاب Prospect 2 سطح «گروه» (Phrase) را در بخش خواندن و نوشتن به عنوان هدف آموزشی خود در نظر گرفته است. در کتاب Prospect 3 این گستره به سطح «جمله» افزایش می یابد و از دانش آموزان انتظار می رود بتوانند جملات پایه زبان انگلیسی را با لحن صحیح خوانده و آنها را بنویسند.

- در کتاب حاضر، بخش مستقلی برای آموزش دستور زبان اختصاص یافته است که در هر درس به آموزش یک نکته گرامری اصلی و یک نکته آموزشی جنبی در قالب بخش See also می پردازد. نکات گرامری انتخاب شده برای بخش گرامر از بین پر بسامد ترین ساختارهای زبان انگلیسی انتخاب شده که در عین حال تمامی این نکات به صورت ضمنی در کتابهای پایهٔ هفتم و هشتم مورد استفاده قرار گرفته و برای دانش آموزان آشنا می باشند. شیوه آموزش گرامر در این کتاب منطبق با فضا و اهداف رویکرد ارتباطی تنظیم شده است و دبیران گرامی می توانند با مراجعه به راهنمای معلم این پایه با فرایند دقیق آن آشنا شوند.

همچون گذشته به دبیران گرامی توصیه می شود در این کتاب نیز روند آموزش خود را منطبق با شیوه تدریس طرح شده در کتاب راهنمای معلم تنظیم نمایند. همچنین ذکر این نکته ضروری است که مجموعه کتابهای سه جلدی Prospect که برای آموزش دوره متوسطهٔ اقل تدوین گردیده اند به لحاظ محتوا و صورت، مجموعه ای منسجم و به هم پیوسته هستند و این مجموعه خود زیربنای آموزش زبان انگلیسی در مقطع متوسطه دوم (کتابهای Vision) می باشد، لذا اظهار نظر و نقد هریک از این کتابها هنگامی مفیدتر و کاراتر است که با نگاهی به کلیت مجموعههای تدوین شده برای این دوره مجموعاً شش ساله انجام شود.

ارزشیابی بسته آموزشی این پایه نیز از هر چهار مهارت به صورت مستمر و پایانی صورت میگیرد. شیوه نامهٔ ارزشیابی در وبگاه گروه زبانهای خارجی دفتر تالیف کتابهای درسی قابل مشاهده است.

در خاتمه مجدداً یادآور می شود که بستهٔ آموزشی حاضر نیز با حاکمیت رویکرد ارتباطی فعال و خودباورانه، جنبههای متنوع نیازهای آموزشی دانش آموزان را در نظر داشته و در کنار کتاب دانش آموز با ارائهٔ کتاب کار، کتاب راهنمای معلم، لوح فشردهٔ صوتی و فلش کارت آموزشی مخصوص دبیران و همچنین لوح فشردهٔ آموزش معلمان، مجموعه کاملی را در اختیار فراگیران قرار داده است، لذا معرفی و استفاده از کتابها و بستههای کمک آموزشی موازی که درطرح سامان بخشی کتابهای کمک آموزشی دفتر تکنولوژی و انتشارات کمک آموزشی سازمان پژوهش و برنامهریزی آموزشی به تصویب نرسیده اند و در اکثر موارد انطباق چندانی با برنامه درسی ملی و اهداف بستهٔ آموزشی حاضر ندارند، هیچ گونه ضرورتی ندارند.

بی شک تحقق اهداف مورد نظر این بستهٔ آموزشی نیازمند حمایتهای همه جانبه و ارزشمند همکاران گرامی است که در سراسر ایران اسلامی با دلسوزی و تلاش فراوان، زمینهٔ رشد و بالندگی آیندهسازان میهن عزیزمان را فراهم می آوردند، مؤلفان، این تلاش ارزشمند را ارج نهاده و آرزومند اعتلای روزافزون نام مقدس جمهوری اسلامی ایران در تمامی عرصه ها هستند.

گروه زبانهای خارجی دفتر تألیف کتابهای درسی ابتدایی و متوسطه نظری eng-dept.talif.sch.ir

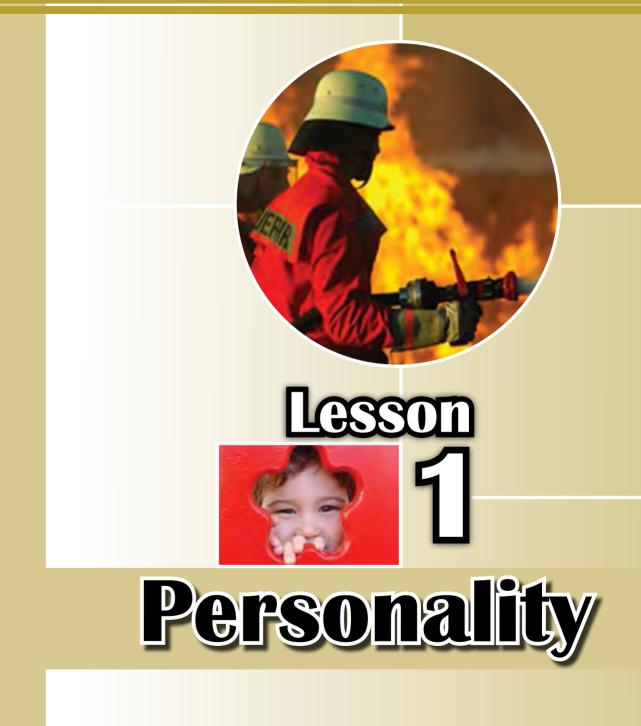
## Map of Prospect 3

Theme and Function	Vocabulary	Language Melody	Grammar	See also	Key Language
Lesson Personality  Talking about Personality  15-27	Personality (shy, angry, brave,)	Falling Intonation (to be statements)	Simple Present Tense (to be)	Contraction of "to be" Verbs	Expressions - Are you hard-working? - Yes, I am What's your friend like? - He's very funny Let me check it in the dictionary.
Lesson 2 Travel  Talking about Travel 29-41	Travel (tickets,fill out, receptionist,)	Rising Intonation (to be questions)	Present Continuous Tense	Possessive ('s and of)	Expressions - Are you visiting Tehran? - Yes, I am Who is speaking English now? - Sara I'm interested in, How about you?
Review 1	Lessons 1-2				

Theme and Function	Vocabulary	Language Melody	Grammar	See also	Key Language
Lesson 3 Festivals and Ceremonies  Talking about Festivals and Ceremonies 49-61	Festivals and Ceremonies (fireworks, national anthem,)	Rising Intonation (do/does questions)	Simple Present Tense (do/does)	Possessive Adjectives	Expressions  - Do you buy new clothes for the new year?  - Yes, I do.  - Does he recite the Holy Quran at the turn of the year?  - Yes, he does.  - Wish you a great holiday.  - Happy New Year.
Lesson Service  Talking about Services  63-75	Services (hire,recharge, emergency,)	Falling Intonation (wh questions)	Wh Questions (do/does)	Adverbs of Frequency	Expressions - What's her job? - She's an employee What time does it open? - It opens at 8 in the morning I'd like to know your home address.
Review 2	Lessons 3-4				

Theme and Function	Vocabulary	Language Melody	Grammar	See also	Key Language
Lesson 5 Media  Talking about Media  81-93	Media (connect, interview, online,)	Rising Intonation (surprises)	Past Tense (Regular)	Past Tense of "to be"	Expressions - Did the girls listen to the radio? - Yes, they did Who watched the movie last night? - My sister Could you please give it to me?
Lesson 6 Health and Injuries  Talking about Health and Injuries 95-107	Health and Injuries (bruise, plaster, hurt ,)	Review	Past Tense (Irregular)	Object Pronouns	Expressions - Did Mina have an accident? - Yes, she did Who had an accident? - Reza Do you need help?
Review 3	Lessons 5-6				





## **\* Lesson 1: Personality**

#### Conversation

Listen to the conversation between two cousins.

Ehsan: Who is your best friend at school?

Parham: Reza.

Ehsan: What's he like?

Parham: Oh, he is really great! He's clever and kind.

Ehsan: Is he hard-working too?

Parham: Yes! And he's always very helpful.

Ehsan: How?

Parham: He always helps me

with my lessons.



## Practice 1 ⇒ Talking about personality (1)

Listen to the examples. Then ask and answer with a friend.



- Are you hard-working?
- Is he clever?
- Is Zahra talkative?
- Are they neat?
- Are they upset?

Yes, I am.

Yes, he is.

No, she isn't.

Yes, they are.

No, they're not.



Listen to the examples. Then ask and answer with a friend.



- What's your friend like?
- What's your mother like?
- What's he like?
- What's she like?
- What are you like?
- What are they like?

He's very funny.

She's very kind and patient.

He is quiet.

She is clever.

I'm a bit serious.

They are very kind.



Lesson





#### Language Melody

Listen to the conversation and pay attention to the intonations of "affirmative" sentences.

Teacher: Farzaneh is a clever student. Everybody likes her.

Samira: Yes. I know. She is also very helpful.

Teacher: Well, you can ask her for help.

Samira: Ok, I'll ask her to help me with my English.

Listen to the sentences below and then practice.



- 1. He's very kind.-
- 2. She's very patient.
- 3. You are very clever.
- 4. Everybody likes her.-
- 5. I do my homework.
- 6. She works for a company.





Let me check it in the dictionary.



• Look at the tables below and listen to your teacher's explanations.

Affirmative				
I	am			
He She	is	hanny		
We You They	are	һарру.		

Question					
Am	I				
Is	he she	careful?			
Are	we you they	Carefui			

I am not talkative. = I'm not talkative.

He is not shy. = He's not shy. = He isn't shy.

They are not rude. = They're not rude. = They aren't rude.

		an	eraser	
	is	is a com		
There	are	two three many some	students	in the classroom.

## See also

I am a teacher. = I'm a teacher.

He is polite. = He's polite.

It is cold. = It's cold.

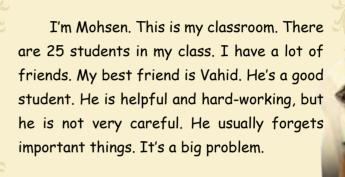
We are Iranian, = We're Iranian,

You are students. = You're students.

They are hard-working. = They're hard working.

#### Find it

Find and underline "to be" verbs in the passage below.



#### **Tell Your Classmates**

Tell your classmates five things about you and your family members.

Example: My sister is really kind.

- 1.
- 2.
- 3.
- 4.
- 5.

#### Listening, Reading and Writing



A

Listen to the conversation and fill out the table below.



E

Listen to the audio and answer the questions below.

1. What's Iran like?

Iran is a ...... country.

2. What are Iranian people like?

Iranian people are..... and ...... and ......



#### Reading, Speaking, Listening and Writing



Read the following questions on card (A). Then ask your classmates and write their answers on card (B).

Card A Question What's your father like? Who is friendly? Who is brave? Is your brother talkative? Is your father kind? Are your family members neat?




#### **Role Play**



Talk with your classmates about the personality of your friends/classmates/teachers/relatives.





## **★ Lesson 2: Travel**

## 0

#### Conversation

Listen to the conversation between a tourist and a receptionist.

Receptionist: Welcome to our hotel sir, how can I help you?

Tourist: My name is Paul Kress. I'm from Germany. I have a

reservation here.

Receptionist: I see! Are you staying here for two nights?

Tourist: Yes, my wife and I are visiting Tehran for three

days.

Receptionist: Where is she now? I need to check her passport.

Tourist: She's standing over there, by the gift shop. Here

is her passport.

Receptionist: Thank you. This is your key. It's room 213. Hope

you enjoy your stay in Tehran.



## Practice 1 ⇒ Talking about Travel (1)

Listen to the examples. Then ask and answer with a friend.



- Are you visiting Tehran?
- Are they traveling around

the world?

- Is Paul booking a room?
- Is Kate checking the map?

Yes, I am.

No, they aren't.

Yes, he is.

No, she's reading the

guide book.

## Practice 2 ⇒ Talking about Travel (2)

Listen to the examples. Then ask and answer with a friend.



- Who is speaking English now?
- What is he doing?
- Where is Ali going?
- What are you doing?
- How are they traveling?

Sara.

He is buying a ticket.

He's going to Mehrabad Airport.

I'm filling out the reservation form.

They are traveling by train.

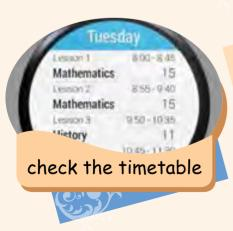
- T 2222 7

sson 2























#### Language Melody



Listen to the conversation and pay attention to the intonation of "Yes/No questions" (to be).

Kiana: Are you working with the computer now?

Sara: Yes, I'm searching for a hotel in Sanandaj.

Kiana: Is it possible to book it online?

Sara: Yes, of course!

Listen to the questions below and then practice.



- 1. Is it a beautiful country?
- 2. Is he a tourist?
- 3. Are you staying here?
- 4. Is she searching for a hotel?
- 5. Are you travelling to Shiraz?
- 6. Are they checking out?





I am interested in ..., How about you?



4 Look at the tables below and listen to your teachers' explanations.

	Affirmative					
I	am					
Не	is	speaking	Persian. English. Arabic.			
They	are	speaking	French. German.			

I am not speaking Persian. I'm not speaking Persian.

She is not writing a letter. She's not writing a letter. She isn't writing a letter. You are not reading a book.
You're not reading a book.
You aren't reading a book.

Yes/No Questions					
Am	I		a novel		
Is	he	reading	short stories newspapers		
Are	they		a poem		

Is Sara booking online?

Are you visiting Iran?

# Where where they where w

What is she playing?
Who is speaking to the teacher?

## See also

Kate's scarf
Jack's shirt
Teachers' office

The wheels of the car The legs of the chair The door of the room.



#### Find it

Find and underline "present continuous tense" in the passage below.

This is Paul. He is a tourist from Germany. He's going into a gift shop with his wife. They are opening the door of the shop. Now, they're talking to the shopkeeper to find suitable gifts for their daughters. Paul's daughters are living in Spain now.



Tell your classmates five things you guess your family members are doing now.

Example: I guess my brother is praying now.

- 1.
- 2.
- 3.
- 4.
- 5.

#### Listening, Reading and Writing



Listen to the conversation and answer the questions below.


1. Where is Brenda from?

She is from .....

2. What's Brenda doing?

She ..... the website.

3. What is her problem?



Listen to the audio and answer the questions below.

1. Where is Mehmet from?

He is from.....

2. Where is Mehmet going to?

He's .....

3. What's he asking about?



#### Reading, Speaking, Listening and Writing



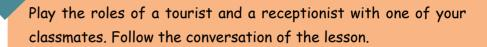
Read the following questions on card (A).

Then ask your classmates and write their answers on card (B).

Card A Question What are you doing now? What is he/she doing? Who is brave? What's our teacher doing? What is your best friend doing? Who is doing his/her homework?



#### **Role Play**





## Review 1 Lessons 1-2



#### Check if

- a) You can talk about people's personalities.
  - 1. My teacher is ... .
  - 2. Your father is ....
  - 3. They ... .
- b) You can ask about personality.
  - 1. What's ... like?
  - 2. What are ...?

#### **Talking about Travel**

#### Check if

- a) You can ask about travel.
  - 1. Are you traveling?
  - 2. Is ...?
- b) You can ask about travel.
  - 1. Who is traveling to ...?
  - 2.Where is ...?
  - 3. How ...?
  - 4. What...?

#### **Language Melody**

#### Check if

- a) You can produce some sentences with falling and rising intonations.
  - 1. He is funny.
  - 2. Is he funny?
- b) You can write some sentences with falling and rising intonations.
  - 1. .....?
  - 2, .....
  - 3. ......?

#### Vocabulary

#### Check if

a)You can write some words related to personality and travel.


b) You can write the relevant word(s) for each picture (personality and travel).











#### Grammar

#### Check if

a) You can change the sentences below.

1. She is talkative.

Contracted form:

Question: Is ?

Negative: .....

2. There are some cars in the street.

Question: Are ?

Negative:

Review 1

b) You can change the sentences below.

1. John is reading a short story.

Contracted form:

Question: Is .....?

Negative:

2. Minoo is traveling to Gorgan by plane.

Who is \_\_\_\_\_?

Where ?

How ......?





## \*\* Lesson3: Festivals and Ceremonies

## •

#### Conversation

Listen to the conversation between two friends.

Elham: I just love New Year holidays!

Nasrin: Oh, yes, me too. It's really great.

Elham: We normally visit our relatives in Norooz. It's fun!

Nasrin: Do you get New Year gifts too?

Elham: Sure! We usually get money. I really like it.

Nasrin: Well..., We always go to my grandparents' houses.

Elham: That's nice! Does your grandmother cook the New

Year meal?

Nasrin: Actually, she doesn't. My mother makes it.



## Practice 1

#### Practice 1 ⊃ Talking about Festivals and Ceremonies (1)

Listen to the examples. Then ask and answer with a friend.



- Do you buy new clothes for the New Year?
- Do you and your cousins set the Haft Seen table?
- Do young children color the eggs?
- Do Chinese people buy gold fish for the New Year?

Yes, I do.

No, we don't.

Yes, they usually color them.

No, they don't buy gold fish.



#### Practice 2 Talking about Festivals and Ceremonies (2)

Listen to the examples. Then ask and answer with a friend.



- Does he recite the Holy Quran at the turn of the year?
- Does your father give you New Year gifts?
- Does she have many friends?
- Does your mom make a special food for Norooz?

Yes, he does.

No, he doesn't.

Yes, she has many friends.

No, she doesn't make a special food.



Lesson 3

S uossa























#### Language Melody

Listen to the conversation and pay attention to the rising intonation of "Yes/No questions" (do/does).

Sam: Shayan, do you like spring?

Shayan: Yes, I like spring a lot.

Sam: Do you like rainy weather?

Shayan: Oh yes! But not on Nature Day.

Sam: Why not?

Shayan: Because we always go out on 13 of Farvardin.

Listen to the questions below and then practice.



- 1. Do you like rainy weather?
- 2. Does it rain a lot in Tehran?
- 3. Does she cook lunch?
- 4. Do you tell stories?
- 5. Does he like spring?
- 6. Does she eat nuts?



- Wish you a great holiday!
- Happy New Year!



Look at the tables below and listen to your teacher's explanations.

	Affirmative					
I We You They	like	New Year holidays.				
He She	likes					

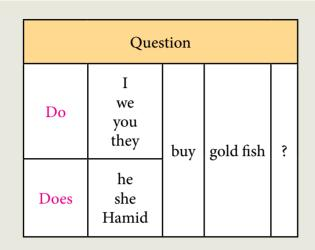
Ali read<mark>s</mark> a newspaper.

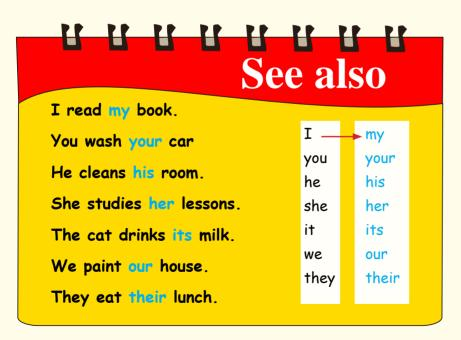
Mina and Zahra study their lessons.

Negative						
I We You They	do	not	buy	new clothes.		
He She	does		,			

I don't play tennis.

Zahra doesn't wash the dishes.





Find and underline "simple present tense" in the passage below. Then find and underline "possessive adjectives".

Ahmed is from Turkey and he lives in Istanbul. Fitr Eid is an important religious holiday in his country. He likes this day a lot. It's on the first day of Shawwal. On Fitr Eid, Muslims don't fast. They say their Eid prayers before noon. In all Muslim countries people hold the same ceremony.

**Tell Your Classmates** 

Tell your classmates five things about Festivals and Ceremonies.

Example: I really like Fajr Film Festival.

1.

2.

3.

4.

5.

#### Listening, Reading and Writing

Listen to the conversation and answer the questions below.

1. What do they eat?

They eat ..... and .....

2. What do they listen to?

They listen to .....

3. Do they stay home at Yalda night?

Listen to the audio and answer the questions below.

1. Does the New Year start in March?

No, it starts in ..... or .....

2. Does it change every year?

Yes, it ......

3. What does everyone wear?

4. What do older people give to children?





#### Reading, Speaking, Listening and Writing



Read the following questions on card (A).

Then ask your classmates and write their answers on card (B).

Question

Does your grandparent tell you stories?

Do you wear special clothes on New Year holidays?

Do you visit other people?

Do you get gifts?


Does your father work on holidays?




#### **Role Play**



Talk with your classmates about national and international festivals.





## \*\* Lesson 4: Services



Listen to the conversation between Pedram and a tourist.

Tourist: Excuse me sir! Can you help me please?

Pedram: What can I do for you?

Tourist: I want a postcard, an envelope and a stamp.

Pedram: Umm..., you can get them from a post office.

Tourist: Where is the post office?

Pedram: Actually it's near here. It's just round the corner.

Tourist: Good! Thank you. What time does it open?

Pedram: It opens at 8.

Tourist: Thanks a lot!

## Practice 1 ⊃ Talking about Services (1)

Listen to the examples. Then ask and answer with a friend.



- What is her job?
- Where is the post office?
- Who's that man?
- When is the break?

She's an employee.

It's over there.

He is a postman.

It's at 9:30.



#### Practice 2 ⊃ Talking about Services (2)

Listen to the examples. Then ask and answer with a friend.



- What time does it open?
- When do they work?
- Who helps lost children?
- Where does she buy stamps?
- Why does he go to work by bus?
- How do you come to school?

It opens at 8 in the morning.

They work from Saturday to Wednesday.

The police help them.

She buys them from a post office.

Because it's fast and cheap.

I take a bus.



4 nossa























#### Language Melody

Listen to the conversation and pay attention to the falling intonation of "Wh questions".

Clara: Excuse me sir! I'm lost.

Police officer: Don't worry. What's your name?

Clara: My name's Clara. Police officer: Where do you live?

Clara: On Main Street, near the gas station.

Police officer: Don't worry. I can take you home.

Clara: Thank you sir.

Listen to these questions and then practice.



- 1. What's your name?-
- 2. How old are you?
- 3. Where do you live?
- 4. Why are you here?
- 5. When does it open?
- 6. Who is that man?



I'd like to know about ....

## Grammar

Look at the tables below and listen to your teacher's explanations.

Wh Questions				
What Where	is	that	2	
	are	those	•	

Who is your best friend?

Wh Questions					
When Where Why How	do	I you we they	go	?	
	does	he she			

What do you study?

Where do you live?

What does your father do?

When does she wake up?

Who helps children?



They never come late. She always studies hard. I always wake up at 5:30. He often plays outside.

#### Find it

Find and underline "Wh questions" in the conversation below.

Parsa: What's your favorite job?

Hamid: I like to be a firefighter.

Parsa: What does a firefighter do?

Hamid: He puts out fire and saves people's lives.

Parsa: And is it an easy job?!

Hamid: No! Actually it's very hard.

Parsa: When does a firefighter go to work?

Hamid: I think he goes to work on shifts.

Parsa: Oh! Where does he work?

Hamid: At a fire station.

Parsa: Is there a fire station near here?

Hamid: Yes, there's one over there.



#### **Tell Your Classmates**

Tell your classmates five things about services.

Example: I recharge my E-ticket every week.

1.

2.

3.

4

5.

#### Listening, Reading and Writing



A

Listen to the conversation and answer the questions below.

1. What does he do?

He is .....

2. Where does he work?

He ......

3. When does his work start?



B

Listen to the audio and answer the questions below.

1. What does Amir do?

He is a ......

2. Where does he work?

He works at .....

3. When does he go to work?

He goes .....

4. What time does he work?

.....



#### Reading, Speaking, Listening and Writing



Read the following questions on card (A).

Then ask your classmates and write their answers on card (B).

Card A Question What's your name? What do you do? How old are you? Where do you live? What time do you wake up? Why do you learn English? When does your school start?



#### **Role Play**



Talk with your classmates about services in your city. Follow the conversation of the lesson.



## Review 2 Lessons 3-4

#### **Talking about Festivals and Ceremonies**

#### Check if

- a) You can talk about festival activities.
  - 1. We wear ....
  - 2. Iranians ....
  - 3. She ... .
- b) You can ask about festival activities.
  - 1. Do you celebrate...?
  - 2. Do ... ?
  - 3. Does ... ?

#### **Talking about Services**

#### Check if

- a) You can talk about services.
  - 1. Banks open at ... .
  - 2. Fire fighters ....
  - 3. Police ... .
- b) You can ask about services.
  - 1. What time do ...?
  - 2. Where ...?
  - 3. What ... ?
  - 4. Why ... ?

#### **Language Melody**

#### Check if

- a) You can produce some sentences with falling and rising intonations.
  - 1. Do they eat nuts?
  - 2. What do they eat?
- b) You can write some sentences with falling and rising intonations.
  - 1, ......?
- 2, .....
- 3. .....
- 4. .....

#### Vocabulary

#### Check if

- a)You can write some words related to festivals and services.
- .....

#### b) You can write the relevant word(s) for each picture.





















#### Grammar

#### Check if

What

1. Mary enjoys New Year holidays.
Question: Does she
Negative:

2. Alex helps his mother a lot.	
Question: Does	2

Manatival	
Negative.	

#### b) You can write correct questions.

a) You can change the sentences below.

	·	
What does he		Ş

1. Mike studies his lessons in the afternoons.

When	?
Who	?

How does	?
Where?	

#### c. You can rewrite these sentences correctly.

Jack and Jill have a househouse is really big.
Phillip's car is new car is very fast.
My brother and I go to Shahid-e-Gomnaam Schoolschoo
has 12 classes.

#### d. You can write some sentences with adverbs of frequency.

She always helps	
	•



## Lesson 55 Media

### **<b><b>% Lesson 5: Media**

### 0

#### Conversation

🗼 Listen to the conversation between Mina and Mahsa over the phone.

Mina: Did you enjoy your weekend?

Mahsa: Yes, it was wonderful! I attended Fajr International

Film Festival.

Mina: Really? I am also interested in its events and movies.

Mahsa: Oh, did you watch the reports on TV last night?

Mina: Yes, I did, but I like to read about them.

Mahsa: Well, you can surf its website if you like. There are

many interesting things there.

Mina: That's great! Could you please give me the website

address?

Mahsa: Why not! Just a moment. Umm... I just texted it.

Mina: Thanks a lot.



#### Practice 1 ⇒ Talking about Media (1)

Listen to the examples. Then ask and answer with a friend.



- Did the girls listen to the radio?
- Did Mina surf the Internet?
- Did you watch the cartoon?
- Did Amir work with his computer?

Yes, they did.

No, she didn't.

Yes, we watched it.

No, he worked with his mobile.



Listen to the examples. Then ask and answer with a friend.



- Who watched the movie last night?
- What did you do last week?
- What did Ali receive?
- When did they download the book?
- Where did she connect to the Internet?

My sister.

I attended Fajr International Film Festival.

He received an email.

They downloaded it yesterday.

She connected to the Internet at school.























#### Language Melody

0

Listen to the conversation and pay attention to the rising intonation of sentences with surprises.

Mahdi: There is a football match on TV tonight.

Sam: That's great news! When?

Mahdi: Around 7, I think.

Sam: Really?! I get home at 6. We can watch it together.

Mahdi: It's excellent! Please buy some fruits.

Sam: Ok. That'll be all fun!

Listen to these questions and then practice.



- 1. How fantastic!
- 2. That's great!
- 3. That's really nice!
- 4. It's brilliant!
- 5. Well done!
- 6. It's amazing!
- 7. What a wonderful day!
- 8. What a beautiful flower! 🦯



Could you please give it to me?



Look at the tables below and listen to your teacher's explanations.

Affirmative				
I				
You We They	watched	TV	yesterday. last night. last week.	
He She			two days ago.	

	Negative			
I				
You We They	did not/ didn't	download	the book.	
He She				

Yes/No Question				
	I			
Did	you we they	search	the Internet	?
	he she			

Who listened to the poem?

What did she do?

What did Amir update?

When did they connect to the Internet?

Where did you watch the movie?

### See also

#### Past tense of "To Be"

I <b>am</b> happy.	I was happy yesterday.
He <b>is</b> happy.	He was happy last week.
She <b>is</b> happy.	She was happy last month.
They <b>are</b> happy.	They were happy last winter.
You <b>are</b> happy.	You were happy yesterday.
I <b>am</b> not happy.	I was not/ wasn't happy.

#### Find it

Find and underline "simple past tense" in the passage below.

Last weekend, something happened to our TV. It didn't work. At first, we were upset. But then we talked about our day. It was really fun! Later, we helped our mother and cleaned the house. In the afternoon, my grandfather showed us how to play an old game. We enjoyed it a lot. All day we were busy doing different things. At night, we all were happy. No one talked about TV!



Tell your classmates five things you did yesterday.

Example: I watched TV yesterday.

- 1.
- 2.
- 3.
- 4.
- 5.


#### Listening, Reading and Writing





Listen to the conversation and answer the questions.

1. How was Behnam's summer?
It was
2. What did he learn?  He for doing his homework.
3. Did he learn to use the Internet for his English classes?



B

Listen to the audio and answer the questions below.



#### Reading, Speaking, Listening and Writing

Read the following questions on card (A).

Then ask your classmates and write their answers on card (B).

# Question Question

Did you use the Internet yesterday?

Did you call your grandmother lastnight?

What did your teacher do yesterday?

Where did you watch your favorite movie?

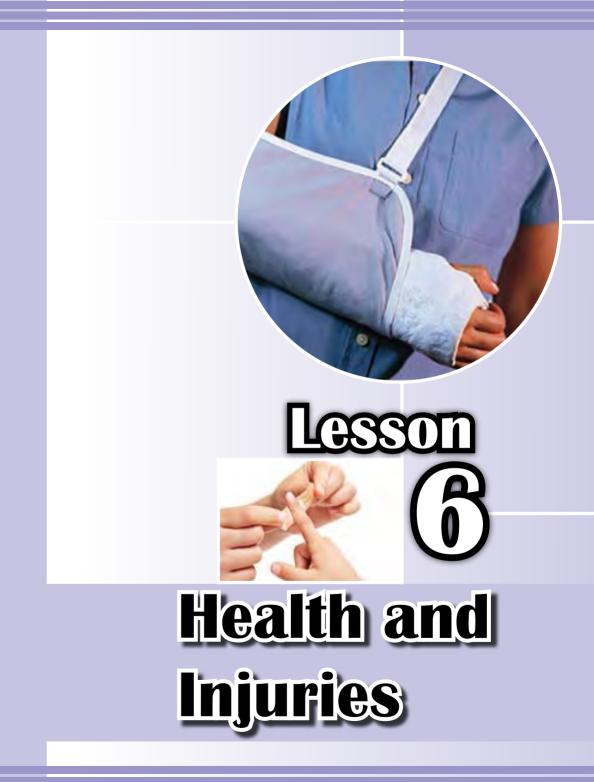


#### **Role Play**



Play the roles of two friends talking about the media they usually use.





### Lesson 6: Health and Injuries

### Conversation

Listen to the conversation between two friends.

Reza: We plan to go to the lake. Do you want to come?

Ehsan: I don't think so. I don't like school trips. Last

summer I fell and broke my leg.

Reza: It sometimes happens. I twisted my ankle last

winter. I stayed home for two weeks!

Ehsan: That's too bad! I didn't know that.

Reza: Yeah..., but after that, I participated in

Helal-e-Ahmar first aid classes. I learnt how to

take care of myself.

Ehsan: I like that. Can you give me some advice?



### Practice 1 Talking about Health and Injuries (1)

Listen to the examples. Then ask and answer with a friend.



- Did Mina have an accident?
- Did Ali cut his finger?
- Did you break your leg?
- Did you hurt your back?

Yes, she did.

No, he didn't.

Yes, I broke my leg.

No, I didn't hurt my back.



Listen to the examples. Then ask and answer with a friend.



- Who had an accident?
- Where did she break her leg?
- When did Reza take care of his mother?
- How did Amir hurt his head?
- Why did they have an accident?

Reza

She broke her leg in the park.

He took care of his mother last week.

He hit his head on the door.

Because they drove fast.



Lesson 6





















#### Language Melody

Listen to the conversation and pay attention to rising and falling intonations.

Student 1: Excuse me teacher! Hamid cut his finger.

Teacher: What?! Let me see. Oh, does anyone have a

plaster?

Student 2: I think I have one. Just a second!

Teacher: Please hurry up! It's bleeding.

Student 2: I found it. Here you are.

Listen to these sentences and then practice.

Rising 1

Is he clever?

Are they playing football?

Does he like summer?

Do they have their lunch at school?

It is fantastic!

What a beautiful flower!



Falling

There is a cat in the yard.

We had an accident.

We live in Isfahan.

Where is my coat?

What do you study?

When did they go to school?



Do you need help?

**Grammar** 

Look at the tables below and listen to your teacher's explanations

Affirmative			
I			
You We They	spoke	English	two days ago. yesterday. last night.
He She			last week.

	Negative			
I				
You We They	did not/ didn't	speak	English	two days ago. yesterday. last night.
He She				last week.

Yes/No Question				
	I			
Did	you we they	speak	English	?
	he she			

Who ate the cake?

What did she write?

What did Amir buy?

When did they read the book?

Where did you break your leg?

#### See also

He called me.	I → me
I am talking to you.	you → you
Mina looked at Zahra/ her.	he → him
They saw Ali/him in the park.	she → her
You hurt the cat/it.	it → it
She read the books/ them.	we us
They invited us.	they —→ them

#### Find it

Find and underline "simple past tense" in the passage below.

My mom just baked some cookies. She put them on the table. My little brother Reza was hungry. He wanted a cookie. He climbed a chair to take it. He fell down and hurt his head. He climbed the chair again. He took one this time. The cookie was hot. He burnt his hand and started crying.

#### **Tell Your Classmates**

Tell your classmates about five injuries you had in the last five years.

Example: I cut my finger last week.

1.

2.

3.

4.

5.

#### Listening, Reading and Writing





Listen to the conversation and answer the questions below.

1. Why did the girl fall down?
--------------------------------

Because she didn't see .....

2. How did she break her leg?

She .....

3. What did her mother do?

.....



B

Listen to the audio and answer the questions below.

1. Who was in the fire?

2. How did Omid hurt his back?

.....

3. Where is Omid now?

.....



#### Reading, Speaking, Listening and Writing



Read the following questions on card (A).

Then ask your classmates and write their answers on card (B).

Question

What was your last accident?

Where did it happen?

What did you do?

When did it happen?


Who helped you?



#### **Role Play**



Play the roles of two friends talking about their injuries. Follow the conversation of the lesson.



**↓ 106** 

### Review 3 Lessons 5-6

#### **Talking about Media**

#### Check if

- a) You can talk about media.
  - 1. I received a(n) ....
  - 2. My mother ... .
  - 3. He.....
- b) You can ask about media.
  - 1. Did you use your computer this morning?
  - 2. Did she ... ?
  - 3. Did they ... ?

#### **Talking about Health and Injuries**

#### Check if

- a)You can talk about injuries.
  - 1. I cut my ... .
  - 2. My grandmother ... .
  - 3. The children....
- b) You can ask about injuries.
  - 1. When did the workers hurt ...?
  - 2. Where... ?
  - 3. Who...?

#### **Language Melody**

#### Check if

- a) You can produce some sentences with falling and rising intonations.
  - 1. It's wonderful!
  - 2. That's great!
  - 3. I like it.
  - 4. She burnt her hand.
- b) You can write some sentences with falling and rising intonations.
  - 1, .....
  - 2, ......
- 3. .....?
- 4. .....

#### **Vocabulary**

#### Check if

a)You can write some words about media.



#### Grammar

### Check if

a) You can change the sentences below.	
<ol> <li>Mina texted a message to her sister.</li> </ol>	
Question: Did?	
Negative:	
2. My father listened to the radio this morning.	
Question: Does	•
Negative:	
b) You can write correct questions.	
1. The firefighter hurt his hand last week.	
When did?	
Who?	
What?	
2. My brother had an accident on Azadi Street y	esterday.
Who?	
When?	
Where ?	
c. You can write some sentences with 'was' and 'were'.	
There were	
He/ She was	
d. Rewrite the sentences using objective pronouns.	
1. Zahra saw Mina at school.	
2. Amir played with his toys at home.	
3. The old woman hurt her back.	



#### **Lesson 1 Personality**





a brave soldier





a careless man

a cruel boy






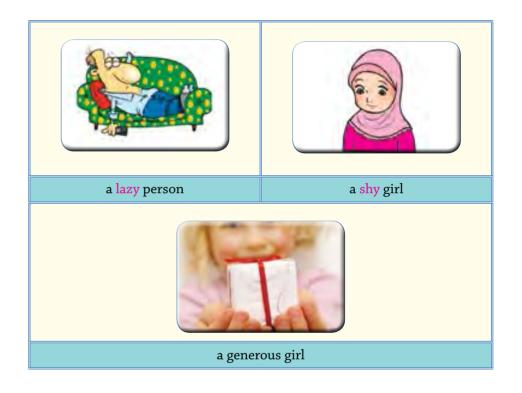
a funny story

a neat person

Photo Dictionary







#### **Lesson 2 Travel**





buy a ticket

check the passport





check in

check the timetable





take off

exchange money





fill out a form

book a hotel





Pack for a trip

talk to a receptionist






weigh the baggage

baggage reclaim

#### Lesson 3 **Festivals & Ceremonies**











#### **Lesson 4 Services**





get on a bus

get off a bus





take out money from an ATM

send an e-mail





hire a taxi

open an account





put out fire

recharge your E-ticket





call the emergency(115)

ask the information desk





donate blood

do voluntary work

#### **Lesson 5** Media



text a message



interview somebody





update a blog



receive an email



participate in an online course

connect to the internet

\* ER: Emergency Room

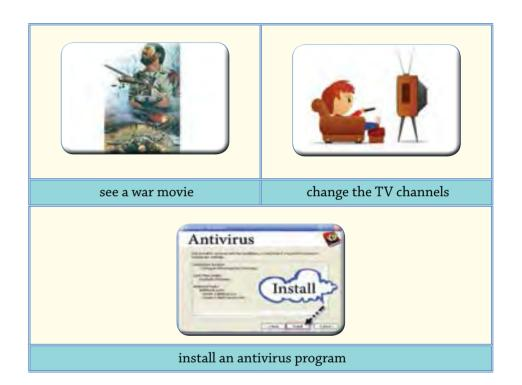
help charity

keep the city clean


bring to the ER\*

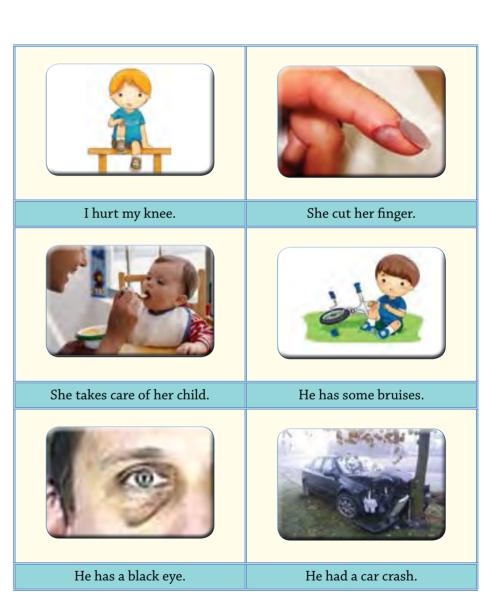






#### **Lesson 6 Health and Injuries**





### **Irregular Verbs**

Past simple was/were

> became bled

> > broke

brought burnt built

bought

chose

came cut did drew

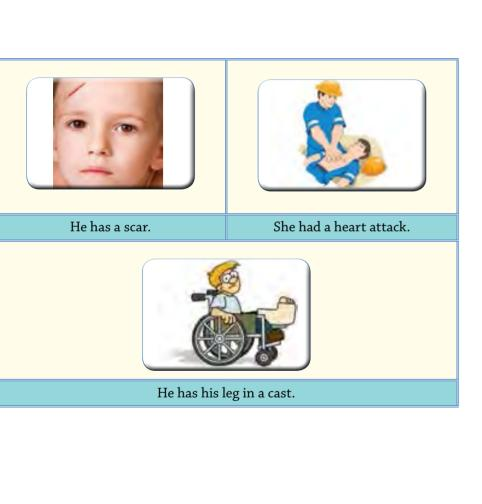
drank

drove

ate fell fed

felt found

forgot



Verb
be
becom
bleed
break
bring
burn
build
buy
choos
come
cut
do
draw
drink
drive
eat
fall
feed
feel
find

forget

Verb

get

give

go

have

hear hit

hurt

keep

Past simple

got

gave went

had

heard

hit

hurt

kept

knew left

lost

made

met

paid

put read /red/

rode

ran said

saw

set

sold

sent

sang

sat

slept

stand stood stick stuck stuck swim swam take tool take off took take off teach taughtell told think though understand understand wake work wear work	Verb	Past sin
stick stuck swim swan take tool take off took of teach taug tell told think thoug understand underst wake work wear work	speak	spok
swim take tool take off took teach teach tell think thoug understand wake work wear wor	stand	stoo
take tool take off took teach taug tell told think thoug understand unders wake wok wear wor	stick	stuc
take off took of teach taug  tell told think thoug understand understand wake wok wear wor	swim	swai
teach taug  tell told  think thoug  understand unders  wake wok  wear wor	take	tool
tell told think thoug understand unders wake wok wear wor	take off	took
think thought understand understand wake woke work	teach	taug
understand unders wake wok wear wor	tell	tolo
wake wok wear wor	think	thoug
wear wor	understand	underst
	wake	wok
write wro	wear	wor
	write	wrot

Verb	Past simple
speak	spoke
stand	stood
stick	stuck
swim	swam
take	took
take off	took off
teach	taught
tell	told
think	thought
understand	understood
wake	woke
wear	wore
write	wrote



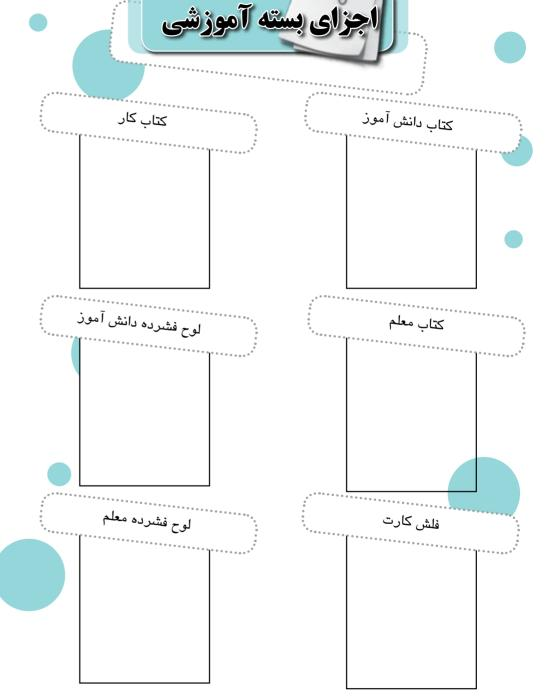


Ministry of Education of Islamic Republic of Iran
Organization for Educational Research and Planning (OERP)

#### **Authors:**

- Seyyed Behnam Alavi Moghaddam
- Reza Kheirabadi
- Mehrak Rahimi
- Seyyedeh Mohadeseh Alavi

2015



معلّمان محترم، صاحب نظران، دانش آموزان عزیز و اولیای آمان می توانند نظر اصلاحی خود را دربارهٔ مطالب این کتاب از طریق نامه به بنت نی تهران صندوق پتی ۶۳ ۸۵۸۵۵ کروه درسی مربوط و یا پیام نخار (Email) این کتاب از طریق نامه به بنت نی تهران عضدوق بتی ۶۳ ۸۵۸۵۵، کروه درسی مربوط و یا پیام نخار (Email) دری ابتدایی ومتوط نظری دری ابتدایی ومتوط نظری